

Global Commercial Bar Supplies Market Growth (Status and Outlook) 2024-2030

https://marketpublishers.com/r/G3C0B9D70895EN.html

Date: November 2024

Pages: 113

Price: US\$ 3,660.00 (Single User License)

ID: G3C0B9D70895EN

Abstracts

The report requires updating with new data and is sent in 48 hours after order is placed.

Commercial Bar Supplies refer to the wide range of equipment, tools, and consumables needed to operate a bar efficiently in a commercial setting, such as in restaurants, pubs, nightclubs, and hotels. These supplies include items like glassware, cocktail shakers, bottle openers, bar mats, dispensers, ice machines, refrigeration units, and beverage storage solutions. Additionally, they encompass cleaning supplies, bar furniture, and accessories necessary for the day-to-day operations of a bar. High-quality bar supplies are essential for ensuring smooth service, maintaining hygiene standards, and providing a great customer experience.

The global Commercial Bar Supplies market size is projected to grow from US\$ 22910 million in 2024 to US\$ 32520 million in 2030; it is expected to grow at a CAGR of 6.0% from 2024 to 2030.

LPI (LP Information)' newest research report, the "Commercial Bar Supplies Industry Forecast" looks at past sales and reviews total world Commercial Bar Supplies sales in 2022, providing a comprehensive analysis by region and market sector of projected Commercial Bar Supplies sales for 2023 through 2029. With Commercial Bar Supplies sales broken down by region, market sector and sub-sector, this report provides a detailed analysis in US\$ millions of the world Commercial Bar Supplies industry.

This Insight Report provides a comprehensive analysis of the global Commercial Bar Supplies landscape and highlights key trends related to product segmentation, company formation, revenue, and market share, latest development, and M&A activity. This report also analyses the strategies of leading global companies with a focus on Commercial



Bar Supplies portfolios and capabilities, market entry strategies, market positions, and geographic footprints, to better understand these firms' unique position in an accelerating global Commercial Bar Supplies market.

This Insight Report evaluates the key market trends, drivers, and affecting factors shaping the global outlook for Commercial Bar Supplies and breaks down the forecast by Type, by Application, geography, and market size to highlight emerging pockets of opportunity. With a transparent methodology based on hundreds of bottom-up qualitative and quantitative market inputs, this study forecast offers a highly nuanced view of the current state and future trajectory in the global Commercial Bar Supplies.

United States market for Commercial Bar Supplies is estimated to increase from US\$ million in 2023 to US\$ million by 2030, at a CAGR of % from 2024 through 2030.

China market for Commercial Bar Supplies is estimated to increase from US\$ million in 2023 to US\$ million by 2030, at a CAGR of % from 2024 through 2030.

Europe market for Commercial Bar Supplies is estimated to increase from US\$ million in 2023 to US\$ million by 2030, at a CAGR of % from 2024 through 2030.

Global key Commercial Bar Supplies players cover T&S Brass, Perlick Corporation, Krowne Metal Corporation, Advance Tabco, American Beverage Equipment Company LLC., etc. In terms of revenue, the global two largest companies occupied for a share nearly % in 2023.

This report presents a comprehensive overview, market shares, and growth opportunities of Commercial Bar Supplies market by product type, application, key players and key regions and countries.

Segmentation by Type:

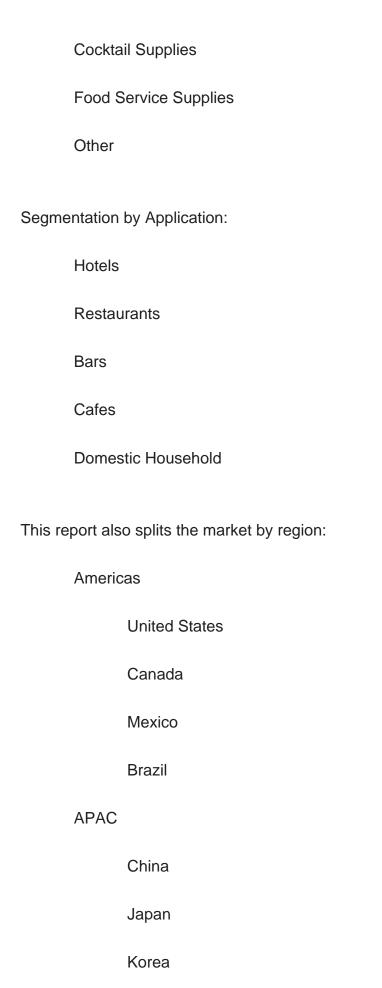
Beverage Service Supplies

Bar Glassware and Drinkware Supplies

Metal Bar Equipment Supplies

Ice Supplies







	Southeast Asia
	India
	Australia
Europe	;
	Germany
	France
	UK
	Italy
	Russia
Middle	East & Africa
	Egypt
	South Africa
	Israel
	Turkey
	GCC Countries
entation	by Type:

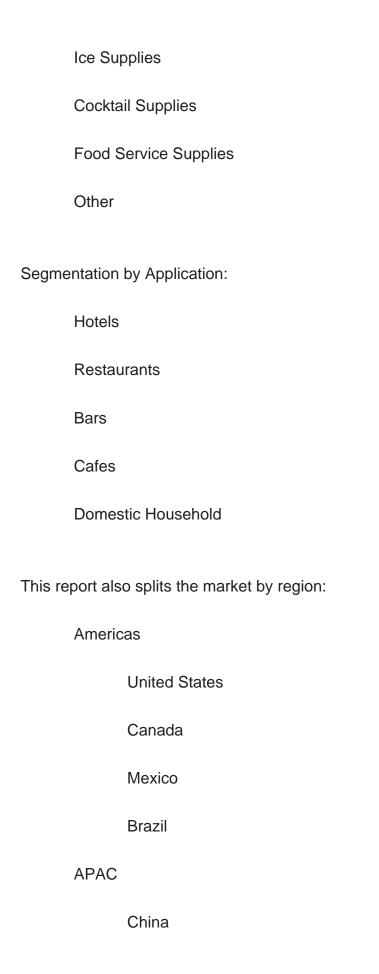
Segme

Beverage Service Supplies

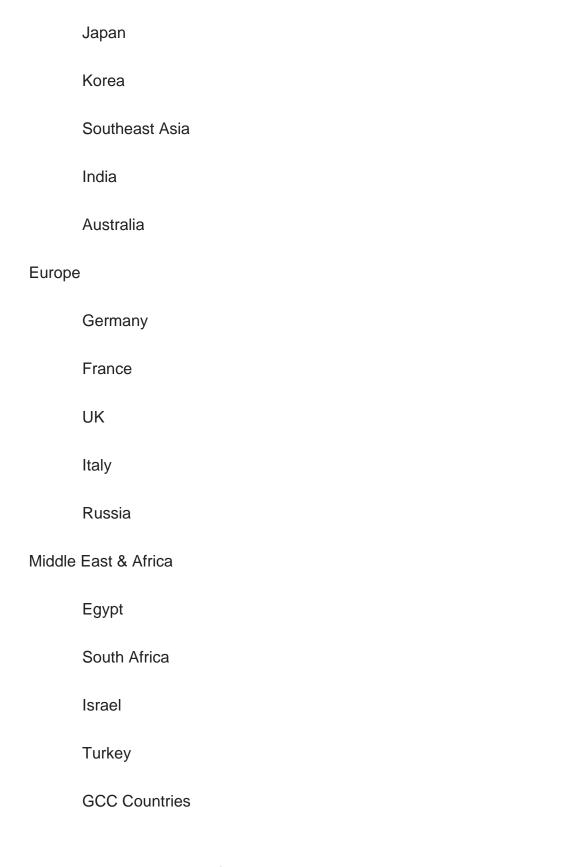
Bar Glassware and Drinkware Supplies

Metal Bar Equipment Supplies









The below companies that are profiled have been selected based on inputs gathered from primary experts and analyzing the company's coverage, product portfolio, its market penetration.



T&S Brass	
Perlick Corporation	
Krowne Metal Corporation	
Advance Tabco	
American Beverage Equipment Company LLC.	
John Boos & Company.	
Carlisle Products	
Cocktail Kingdom LLC	
Cresimo	
Viski	
Norpro Inc.	
OXO	
SAHM	
Vacu Vin	
Rabbit and Juliska	



Contents

1 SCOPE OF THE REPORT

- 1.1 Market Introduction
- 1.2 Years Considered
- 1.3 Research Objectives
- 1.4 Market Research Methodology
- 1.5 Research Process and Data Source
- 1.6 Economic Indicators
- 1.7 Currency Considered
- 1.8 Market Estimation Caveats

2 EXECUTIVE SUMMARY

- 2.1 World Market Overview
 - 2.1.1 Global Commercial Bar Supplies Market Size 2019-2030
- 2.1.2 Commercial Bar Supplies Market Size CAGR by Region (2019 VS 2023 VS 2030)
 - 2.1.3 World Current & Future Analysis for Commercial Bar Supplies by

Country/Region, 2019, 2023 & 2030

- 2.2 Commercial Bar Supplies Segment by Type
 - 2.2.1 Beverage Service Supplies
 - 2.2.2 Bar Glassware and Drinkware Supplies
 - 2.2.3 Metal Bar Equipment Supplies
 - 2.2.4 Ice Supplies
 - 2.2.5 Cocktail Supplies
 - 2.2.6 Food Service Supplies
 - 2.2.7 Other
- 2.3 Commercial Bar Supplies Market Size by Type
 - 2.3.1 Commercial Bar Supplies Market Size CAGR by Type (2019 VS 2023 VS 2030)
 - 2.3.2 Global Commercial Bar Supplies Market Size Market Share by Type (2019-2024)
- 2.4 Commercial Bar Supplies Segment by Application
 - 2.4.1 Hotels
 - 2.4.2 Restaurants
 - 2.4.3 Bars
 - 2.4.4 Cafes
 - 2.4.5 Domestic Household
- 2.5 Commercial Bar Supplies Market Size by Application



- 2.5.1 Commercial Bar Supplies Market Size CAGR by Application (2019 VS 2023 VS 2030)
- 2.5.2 Global Commercial Bar Supplies Market Size Market Share by Application (2019-2024)

3 COMMERCIAL BAR SUPPLIES MARKET SIZE BY PLAYER

- 3.1 Commercial Bar Supplies Market Size Market Share by Player
 - 3.1.1 Global Commercial Bar Supplies Revenue by Player (2019-2024)
 - 3.1.2 Global Commercial Bar Supplies Revenue Market Share by Player (2019-2024)
- 3.2 Global Commercial Bar Supplies Key Players Head office and Products Offered
- 3.3 Market Concentration Rate Analysis
 - 3.3.1 Competition Landscape Analysis
 - 3.3.2 Concentration Ratio (CR3, CR5 and CR10) & (2022-2024)
- 3.4 New Products and Potential Entrants
- 3.5 Mergers & Acquisitions, Expansion

4 COMMERCIAL BAR SUPPLIES BY REGION

- 4.1 Commercial Bar Supplies Market Size by Region (2019-2024)
- 4.2 Global Commercial Bar Supplies Annual Revenue by Country/Region (2019-2024)
- 4.3 Americas Commercial Bar Supplies Market Size Growth (2019-2024)
- 4.4 APAC Commercial Bar Supplies Market Size Growth (2019-2024)
- 4.5 Europe Commercial Bar Supplies Market Size Growth (2019-2024)
- 4.6 Middle East & Africa Commercial Bar Supplies Market Size Growth (2019-2024)

5 AMERICAS

- 5.1 Americas Commercial Bar Supplies Market Size by Country (2019-2024)
- 5.2 Americas Commercial Bar Supplies Market Size by Type (2019-2024)
- 5.3 Americas Commercial Bar Supplies Market Size by Application (2019-2024)
- 5.4 United States
- 5.5 Canada
- 5.6 Mexico
- 5.7 Brazil

6 APAC

6.1 APAC Commercial Bar Supplies Market Size by Region (2019-2024)



- 6.2 APAC Commercial Bar Supplies Market Size by Type (2019-2024)
- 6.3 APAC Commercial Bar Supplies Market Size by Application (2019-2024)
- 6.4 China
- 6.5 Japan
- 6.6 South Korea
- 6.7 Southeast Asia
- 6.8 India
- 6.9 Australia

7 EUROPE

- 7.1 Europe Commercial Bar Supplies Market Size by Country (2019-2024)
- 7.2 Europe Commercial Bar Supplies Market Size by Type (2019-2024)
- 7.3 Europe Commercial Bar Supplies Market Size by Application (2019-2024)
- 7.4 Germany
- 7.5 France
- 7.6 UK
- 7.7 Italy
- 7.8 Russia

8 MIDDLE EAST & AFRICA

- 8.1 Middle East & Africa Commercial Bar Supplies by Region (2019-2024)
- 8.2 Middle East & Africa Commercial Bar Supplies Market Size by Type (2019-2024)
- 8.3 Middle East & Africa Commercial Bar Supplies Market Size by Application (2019-2024)
- 8.4 Egypt
- 8.5 South Africa
- 8.6 Israel
- 8.7 Turkey
- 8.8 GCC Countries

9 MARKET DRIVERS, CHALLENGES AND TRENDS

- 9.1 Market Drivers & Growth Opportunities
- 9.2 Market Challenges & Risks
- 9.3 Industry Trends

10 GLOBAL COMMERCIAL BAR SUPPLIES MARKET FORECAST



- 10.1 Global Commercial Bar Supplies Forecast by Region (2025-2030)
 - 10.1.1 Global Commercial Bar Supplies Forecast by Region (2025-2030)
 - 10.1.2 Americas Commercial Bar Supplies Forecast
 - 10.1.3 APAC Commercial Bar Supplies Forecast
 - 10.1.4 Europe Commercial Bar Supplies Forecast
 - 10.1.5 Middle East & Africa Commercial Bar Supplies Forecast
- 10.2 Americas Commercial Bar Supplies Forecast by Country (2025-2030)
- 10.2.1 United States Market Commercial Bar Supplies Forecast
- 10.2.2 Canada Market Commercial Bar Supplies Forecast
- 10.2.3 Mexico Market Commercial Bar Supplies Forecast
- 10.2.4 Brazil Market Commercial Bar Supplies Forecast
- 10.3 APAC Commercial Bar Supplies Forecast by Region (2025-2030)
 - 10.3.1 China Commercial Bar Supplies Market Forecast
 - 10.3.2 Japan Market Commercial Bar Supplies Forecast
- 10.3.3 Korea Market Commercial Bar Supplies Forecast
- 10.3.4 Southeast Asia Market Commercial Bar Supplies Forecast
- 10.3.5 India Market Commercial Bar Supplies Forecast
- 10.3.6 Australia Market Commercial Bar Supplies Forecast
- 10.4 Europe Commercial Bar Supplies Forecast by Country (2025-2030)
 - 10.4.1 Germany Market Commercial Bar Supplies Forecast
 - 10.4.2 France Market Commercial Bar Supplies Forecast
 - 10.4.3 UK Market Commercial Bar Supplies Forecast
 - 10.4.4 Italy Market Commercial Bar Supplies Forecast
 - 10.4.5 Russia Market Commercial Bar Supplies Forecast
- 10.5 Middle East & Africa Commercial Bar Supplies Forecast by Region (2025-2030)
 - 10.5.1 Egypt Market Commercial Bar Supplies Forecast
 - 10.5.2 South Africa Market Commercial Bar Supplies Forecast
 - 10.5.3 Israel Market Commercial Bar Supplies Forecast
 - 10.5.4 Turkey Market Commercial Bar Supplies Forecast
- 10.6 Global Commercial Bar Supplies Forecast by Type (2025-2030)
- 10.7 Global Commercial Bar Supplies Forecast by Application (2025-2030)
 - 10.7.1 GCC Countries Market Commercial Bar Supplies Forecast

11 KEY PLAYERS ANALYSIS

- 11.1 T&S Brass
 - 11.1.1 T&S Brass Company Information
 - 11.1.2 T&S Brass Commercial Bar Supplies Product Offered



- 11.1.3 T&S Brass Commercial Bar Supplies Revenue, Gross Margin and Market Share (2019-2024)
 - 11.1.4 T&S Brass Main Business Overview
 - 11.1.5 T&S Brass Latest Developments
- 11.2 Perlick Corporation
 - 11.2.1 Perlick Corporation Company Information
 - 11.2.2 Perlick Corporation Commercial Bar Supplies Product Offered
- 11.2.3 Perlick Corporation Commercial Bar Supplies Revenue, Gross Margin and Market Share (2019-2024)
 - 11.2.4 Perlick Corporation Main Business Overview
 - 11.2.5 Perlick Corporation Latest Developments
- 11.3 Krowne Metal Corporation
- 11.3.1 Krowne Metal Corporation Company Information
- 11.3.2 Krowne Metal Corporation Commercial Bar Supplies Product Offered
- 11.3.3 Krowne Metal Corporation Commercial Bar Supplies Revenue, Gross Margin and Market Share (2019-2024)
 - 11.3.4 Krowne Metal Corporation Main Business Overview
 - 11.3.5 Krowne Metal Corporation Latest Developments
- 11.4 Advance Tabco
 - 11.4.1 Advance Tabco Company Information
 - 11.4.2 Advance Tabco Commercial Bar Supplies Product Offered
- 11.4.3 Advance Tabco Commercial Bar Supplies Revenue, Gross Margin and Market Share (2019-2024)
 - 11.4.4 Advance Tabco Main Business Overview
 - 11.4.5 Advance Tabco Latest Developments
- 11.5 American Beverage Equipment Company LLC.
 - 11.5.1 American Beverage Equipment Company LLC. Company Information
- 11.5.2 American Beverage Equipment Company LLC. Commercial Bar Supplies Product Offered
- 11.5.3 American Beverage Equipment Company LLC. Commercial Bar Supplies Revenue, Gross Margin and Market Share (2019-2024)
 - 11.5.4 American Beverage Equipment Company LLC. Main Business Overview
- 11.5.5 American Beverage Equipment Company LLC. Latest Developments
- 11.6 John Boos & Company.
 - 11.6.1 John Boos & Company. Company Information
 - 11.6.2 John Boos & Company. Commercial Bar Supplies Product Offered
- 11.6.3 John Boos & Company. Commercial Bar Supplies Revenue, Gross Margin and Market Share (2019-2024)
 - 11.6.4 John Boos & Company. Main Business Overview



- 11.6.5 John Boos & Company. Latest Developments
- 11.7 Carlisle Products
- 11.7.1 Carlisle Products Company Information
- 11.7.2 Carlisle Products Commercial Bar Supplies Product Offered
- 11.7.3 Carlisle Products Commercial Bar Supplies Revenue, Gross Margin and Market Share (2019-2024)
 - 11.7.4 Carlisle Products Main Business Overview
 - 11.7.5 Carlisle Products Latest Developments
- 11.8 Cocktail Kingdom LLC
 - 11.8.1 Cocktail Kingdom LLC Company Information
 - 11.8.2 Cocktail Kingdom LLC Commercial Bar Supplies Product Offered
- 11.8.3 Cocktail Kingdom LLC Commercial Bar Supplies Revenue, Gross Margin and Market Share (2019-2024)
 - 11.8.4 Cocktail Kingdom LLC Main Business Overview
 - 11.8.5 Cocktail Kingdom LLC Latest Developments
- 11.9 Cresimo
 - 11.9.1 Cresimo Company Information
 - 11.9.2 Cresimo Commercial Bar Supplies Product Offered
- 11.9.3 Cresimo Commercial Bar Supplies Revenue, Gross Margin and Market Share (2019-2024)
 - 11.9.4 Cresimo Main Business Overview
 - 11.9.5 Cresimo Latest Developments
- 11.10 Viski
 - 11.10.1 Viski Company Information
 - 11.10.2 Viski Commercial Bar Supplies Product Offered
- 11.10.3 Viski Commercial Bar Supplies Revenue, Gross Margin and Market Share (2019-2024)
 - 11.10.4 Viski Main Business Overview
 - 11.10.5 Viski Latest Developments
- 11.11 Norpro Inc.
 - 11.11.1 Norpro Inc. Company Information
 - 11.11.2 Norpro Inc. Commercial Bar Supplies Product Offered
- 11.11.3 Norpro Inc. Commercial Bar Supplies Revenue, Gross Margin and Market Share (2019-2024)
 - 11.11.4 Norpro Inc. Main Business Overview
 - 11.11.5 Norpro Inc. Latest Developments
- 11.12 OXO
- 11.12.1 OXO Company Information
- 11.12.2 OXO Commercial Bar Supplies Product Offered



- 11.12.3 OXO Commercial Bar Supplies Revenue, Gross Margin and Market Share (2019-2024)
 - 11.12.4 OXO Main Business Overview
 - 11.12.5 OXO Latest Developments
- 11.13 SAHM
 - 11.13.1 SAHM Company Information
 - 11.13.2 SAHM Commercial Bar Supplies Product Offered
- 11.13.3 SAHM Commercial Bar Supplies Revenue, Gross Margin and Market Share (2019-2024)
 - 11.13.4 SAHM Main Business Overview
 - 11.13.5 SAHM Latest Developments
- 11.14 Vacu Vin
 - 11.14.1 Vacu Vin Company Information
- 11.14.2 Vacu Vin Commercial Bar Supplies Product Offered
- 11.14.3 Vacu Vin Commercial Bar Supplies Revenue, Gross Margin and Market Share (2019-2024)
 - 11.14.4 Vacu Vin Main Business Overview
 - 11.14.5 Vacu Vin Latest Developments
- 11.15 Rabbit and Juliska
 - 11.15.1 Rabbit and Juliska Company Information
 - 11.15.2 Rabbit and Juliska Commercial Bar Supplies Product Offered
- 11.15.3 Rabbit and Juliska Commercial Bar Supplies Revenue, Gross Margin and Market Share (2019-2024)
 - 11.15.4 Rabbit and Juliska Main Business Overview
 - 11.15.5 Rabbit and Juliska Latest Developments

12 RESEARCH FINDINGS AND CONCLUSION

LIST OFTABLES

- Table 1. Commercial Bar Supplies Market Size CAGR by Region (2019 VS 2023 VS
- 2030) & (\$ millions)
- Table 2. Commercial Bar Supplies Annual Sales CAGR by Country/Region (2019, 2023
- & 2030) & (\$ millions)
- Table 3. Major Players of Beverage Service Supplies
- Table 4. Major Players of Bar Glassware and Drinkware Supplies
- Table 5. Major Players of Metal Bar Equipment Supplies
- Table 6. Major Players of Ice Supplies



- Table 7. Major Players of Cocktail Supplies
- Table 8. Major Players of Food Service Supplies
- Table 9. Major Players of Other
- Table 10. Commercial Bar Supplies Market Size CAGR byType (2019 VS 2023 VS 2030) & (\$ millions)
- Table 11. Global Commercial Bar Supplies Market Size byType (2019-2024) & (\$ millions)
- Table 12. Global Commercial Bar Supplies Market Size Market Share byType (2019-2024)
- Table 13. Commercial Bar Supplies Market Size CAGR by Application (2019 VS 2023 VS 2030) & (\$ millions)
- Table 14. Global Commercial Bar Supplies Market Size by Application (2019-2024) & (\$ millions)
- Table 15. Global Commercial Bar Supplies Market Size Market Share by Application (2019-2024)
- Table 16. Global Commercial Bar Supplies Revenue by Player (2019-2024) & (\$ millions)
- Table 17. Global Commercial Bar Supplies Revenue Market Share by Player (2019-2024)
- Table 18. Commercial Bar Supplies Key Players Head office and Products Offered
- Table 19. Commercial Bar Supplies Concentration Ratio (CR3, CR5 and CR10) & (2022-2024)
- Table 20. New Products and Potential Entrants
- Table 21. Mergers & Acquisitions, Expansion
- Table 22. Global Commercial Bar Supplies Market Size by Region (2019-2024) & (\$ millions)
- Table 23. Global Commercial Bar Supplies Market Size Market Share by Region (2019-2024)
- Table 24. Global Commercial Bar Supplies Revenue by Country/Region (2019-2024) & (\$ millions)
- Table 25. Global Commercial Bar Supplies Revenue Market Share by Country/Region (2019-2024)
- Table 26. Americas Commercial Bar Supplies Market Size by Country (2019-2024) & (\$ millions)
- Table 27. Americas Commercial Bar Supplies Market Size Market Share by Country (2019-2024)
- Table 28. Americas Commercial Bar Supplies Market Size byType (2019-2024) & (\$ millions)
- Table 29. Americas Commercial Bar Supplies Market Size Market Share by Type



(2019-2024)

Table 30. Americas Commercial Bar Supplies Market Size by Application (2019-2024) & (\$ millions)

Table 31. Americas Commercial Bar Supplies Market Size Market Share by Application (2019-2024)

Table 32. APAC Commercial Bar Supplies Market Size by Region (2019-2024) & (\$ millions)

Table 33. APAC Commercial Bar Supplies Market Size Market Share by Region (2019-2024)

Table 34. APAC Commercial Bar Supplies Market Size byType (2019-2024) & (\$ millions)

Table 35. APAC Commercial Bar Supplies Market Size by Application (2019-2024) & (\$ millions)

Table 36. Europe Commercial Bar Supplies Market Size by Country (2019-2024) & (\$ millions)

Table 37. Europe Commercial Bar Supplies Market Size Market Share by Country (2019-2024)

Table 38. Europe Commercial Bar Supplies Market Size byType (2019-2024) & (\$ millions)

Table 39. Europe Commercial Bar Supplies Market Size by Application (2019-2024) & (\$ millions)

Table 40. Middle East & Africa Commercial Bar Supplies Market Size by Region (2019-2024) & (\$ millions)

Table 41. Middle East & Africa Commercial Bar Supplies Market Size byType (2019-2024) & (\$ millions)

Table 42. Middle East & Africa Commercial Bar Supplies Market Size by Application (2019-2024) & (\$ millions)

Table 43. Key Market Drivers & Growth Opportunities of Commercial Bar Supplies

Table 44. Key Market Challenges & Risks of Commercial Bar Supplies

Table 45. Key IndustryTrends of Commercial Bar Supplies

Table 46. Global Commercial Bar Supplies Market SizeForecast by Region (2025-2030) & (\$ millions)

Table 47. Global Commercial Bar Supplies Market Size Market ShareForecast by Region (2025-2030)

Table 48. Global Commercial Bar Supplies Market SizeForecast byType (2025-2030) & (\$ millions)

Table 49. Global Commercial Bar Supplies Market SizeForecast by Application (2025-2030) & (\$ millions)

Table 50.T&S Brass Details, CompanyType, Commercial Bar Supplies Area Served and



Its Competitors

Table 51.T&S Brass Commercial Bar Supplies Product Offered

Table 52.T&S Brass Commercial Bar Supplies Revenue (\$ million), Gross Margin and Market Share (2019-2024)

Table 53.T&S Brass Main Business

Table 54.T&S Brass Latest Developments

Table 55. Perlick Corporation Details, CompanyType, Commercial Bar Supplies Area Served and Its Competitors

Table 56. Perlick Corporation Commercial Bar Supplies Product Offered

Table 57. Perlick Corporation Commercial Bar Supplies Revenue (\$ million), Gross Margin and Market Share (2019-2024)

Table 58. Perlick Corporation Main Business

Table 59. Perlick Corporation Latest Developments

Table 60. Krowne Metal Corporation Details, CompanyType, Commercial Bar Supplies Area Served and Its Competitors

Table 61. Krowne Metal Corporation Commercial Bar Supplies Product Offered

Table 62. Krowne Metal Corporation Commercial Bar Supplies Revenue (\$ million),

Gross Margin and Market Share (2019-2024)

Table 63. Krowne Metal Corporation Main Business

Table 64. Krowne Metal Corporation Latest Developments

Table 65. AdvanceTabco Details, CompanyType, Commercial Bar Supplies Area Served and Its Competitors

Table 66. AdvanceTabco Commercial Bar Supplies Product Offered

Table 67. AdvanceTabco Commercial Bar Supplies Revenue (\$ million), Gross Margin and Market Share (2019-2024)

Table 68. AdvanceTabco Main Business

Table 69. AdvanceTabco Latest Developments

Table 70. American Beverage Equipment Company LLC. Details, CompanyType,

Commercial Bar Supplies Area Served and Its Competitors

Table 71. American Beverage Equipment Company LLC. Commercial Bar Supplies Product Offered

Table 72. American Beverage Equipment Company LLC. Commercial Bar Supplies

Revenue (\$ million), Gross Margin and Market Share (2019-2024)

Table 73. American Beverage Equipment Company LLC. Main Business

Table 74. American Beverage Equipment Company LLC. Latest Developments

Table 75. John Boos & Company. Details, CompanyType, Commercial Bar Supplies Area Served and Its Competitors

Table 76. John Boos & Company. Commercial Bar Supplies Product Offered

Table 77. John Boos & Company. Commercial Bar Supplies Revenue (\$ million), Gross



Margin and Market Share (2019-2024)

Table 78. John Boos & Company. Main Business

Table 79. John Boos & Company. Latest Developments

Table 80. Carlisle Products Details, CompanyType, Commercial Bar Supplies Area Served and Its Competitors

Table 81. Carlisle Products Commercial Bar Supplies Product Offered

Table 82. Carlisle Products Commercial Bar Supplies Revenue (\$ million), Gross

Margin and Market Share (2019-2024)

Table 83. Carlisle Products Main Business

Table 84. Carlisle Products Latest Developments

Table 85. Cocktail Kingdom LLC Details, CompanyType, Commercial Bar Supplies Area Served and Its Competitors

Table 86. Cocktail Kingdom LLC Commercial Bar Supplies Product Offered

Table 87. Cocktail Kingdom LLC Commercial Bar Supplies Revenue (\$ million), Gross Margin and Market Share (2019-2024)

Table 88. Cocktail Kingdom LLC Main Business

Table 89. Cocktail Kingdom LLC Latest Developments

Table 90. Cresimo Details, CompanyType, Commercial Bar Supplies Area Served and Its Competitors

Table 91. Cresimo Commercial Bar Supplies Product Offered

Table 92. Cresimo Commercial Bar Supplies Revenue (\$ million), Gross Margin and Market Share (2019-2024)

Table 93. Cresimo Main Business

Table 94. Cresimo Latest Developments

Table 95. Viski Details, CompanyType, Commercial Bar Supplies Area Served and Its Competitors

Table 96. Viski Commercial Bar Supplies Product Offered

Table 97. Viski Commercial Bar Supplies Revenue (\$ million), Gross Margin and Market Share (2019-2024)

Table 98. Viski Main Business

Table 99. Viski Latest Developments

Table 100. Norpro Inc. Details, CompanyType, Commercial Bar Supplies Area Served and Its Competitors

Table 101. Norpro Inc. Commercial Bar Supplies Product Offered

Table 102. Norpro Inc. Commercial Bar Supplies Revenue (\$ million), Gross Margin and Market Share (2019-2024)

Table 103. Norpro Inc. Main Business

Table 104. Norpro Inc. Latest Developments

Table 105. OXO Details, CompanyType, Commercial Bar Supplies Area Served and Its



Competitors

Table 106. OXO Commercial Bar Supplies Product Offered

Table 107. OXO Commercial Bar Supplies Revenue (\$ million), Gross Margin and Market Share (2019-2024)

Table 108. OXO Main Business

Table 109. OXO Latest Developments

Table 110. SAHM Details, CompanyType, Commercial Bar Supplies Area Served and Its Competitors

Table 111. SAHM Commercial Bar Supplies Product Offered

Table 112. SAHM Commercial Bar Supplies Revenue (\$ million), Gross Margin and Market Share (2019-2024)

Table 113. SAHM Main Business

Table 114. SAHM Latest Developments

Table 115. Vacu Vin Details, CompanyType, Commercial Bar Supplies Area Served and Its Competitors

Table 116. Vacu Vin Commercial Bar Supplies Product Offered

Table 117. Vacu Vin Commercial Bar Supplies Revenue (\$ million), Gross Margin and Market Share (2019-2024)

Table 118. Vacu Vin Main Business

Table 119. Vacu Vin Latest Developments

Table 120. Rabbit and Juliska Details, CompanyType, Commercial Bar Supplies Area Served and Its Competitors

Table 121. Rabbit and Juliska Commercial Bar Supplies Product Offered

Table 122. Rabbit and Juliska Commercial Bar Supplies Revenue (\$ million), Gross Margin and Market Share (2019-2024)

Table 123. Rabbit and Juliska Main Business

Table 124. Rabbit and Juliska Latest Developments

LIST OFFIGURES

- Figure 1. Commercial Bar Supplies Report Years Considered
- Figure 2. Research Objectives
- Figure 3. Research Methodology
- Figure 4. Research Process and Data Source
- Figure 5. Global Commercial Bar Supplies Market Size Growth Rate 2019-2030 (\$ millions)
- Figure 6. Commercial Bar Supplies Sales by Geographic Region (2019, 2023 & 2030) &



(\$ millions)

- Figure 7. Commercial Bar Supplies Sales Market Share by Country/Region (2023)
- Figure 8. Commercial Bar Supplies Sales Market Share by Country/Region (2019, 2023 & 2030)
- Figure 9. Global Commercial Bar Supplies Market Size Market Share by Type in 2023
- Figure 10. Commercial Bar Supplies in Hotels
- Figure 11. Global Commercial Bar Supplies Market: Hotels (2019-2024) & (\$ millions)
- Figure 12. Commercial Bar Supplies in Restaurants
- Figure 13. Global Commercial Bar Supplies Market: Restaurants (2019-2024) & (\$ millions)
- Figure 14. Commercial Bar Supplies in Bars
- Figure 15. Global Commercial Bar Supplies Market: Bars (2019-2024) & (\$ millions)
- Figure 16. Commercial Bar Supplies in Cafes
- Figure 17. Global Commercial Bar Supplies Market: Cafes (2019-2024) & (\$ millions)
- Figure 18. Commercial Bar Supplies in Domestic Household
- Figure 19. Global Commercial Bar Supplies Market: Domestic Household (2019-2024) & (\$ millions)
- Figure 20. Global Commercial Bar Supplies Market Size Market Share by Application in 2023
- Figure 21. Global Commercial Bar Supplies Revenue Market Share by Player in 2023
- Figure 22. Global Commercial Bar Supplies Market Size Market Share by Region (2019-2024)
- Figure 23. Americas Commercial Bar Supplies Market Size 2019-2024 (\$ millions)
- Figure 24. APAC Commercial Bar Supplies Market Size 2019-2024 (\$ millions)
- Figure 25. Europe Commercial Bar Supplies Market Size 2019-2024 (\$ millions)
- Figure 26. Middle East & Africa Commercial Bar Supplies Market Size 2019-2024 (\$ millions)
- Figure 27. Americas Commercial Bar Supplies Value Market Share by Country in 2023
- Figure 28. United States Commercial Bar Supplies Market Size Growth 2019-2024 (\$ millions)
- Figure 29. Canada Commercial Bar Supplies Market Size Growth 2019-2024 (\$ millions)
- Figure 30. Mexico Commercial Bar Supplies Market Size Growth 2019-2024 (\$ millions)
- Figure 31. Brazil Commercial Bar Supplies Market Size Growth 2019-2024 (\$ millions)
- Figure 32. APAC Commercial Bar Supplies Market Size Market Share by Region in 2023
- Figure 33. APAC Commercial Bar Supplies Market Size Market Share byType (2019-2024)
- Figure 34. APAC Commercial Bar Supplies Market Size Market Share by Application



(2019-2024)

- Figure 35. China Commercial Bar Supplies Market Size Growth 2019-2024 (\$ millions)
- Figure 36. Japan Commercial Bar Supplies Market Size Growth 2019-2024 (\$ millions)
- Figure 37. South Korea Commercial Bar Supplies Market Size Growth 2019-2024 (\$ millions)
- Figure 38. Southeast Asia Commercial Bar Supplies Market Size Growth 2019-2024 (\$ millions)
- Figure 39. India Commercial Bar Supplies Market Size Growth 2019-2024 (\$ millions)
- Figure 40. Australia Commercial Bar Supplies Market Size Growth 2019-2024 (\$ millions)
- Figure 41. Europe Commercial Bar Supplies Market Size Market Share by Country in 2023
- Figure 42. Europe Commercial Bar Supplies Market Size Market Share byType (2019-2024)
- Figure 43. Europe Commercial Bar Supplies Market Size Market Share by Application (2019-2024)
- Figure 44. Germany Commercial Bar Supplies Market Size Growth 2019-2024 (\$ millions)
- Figure 45.France Commercial Bar Supplies Market Size Growth 2019-2024 (\$ millions)
- Figure 46. UK Commercial Bar Supplies Market Size Growth 2019-2024 (\$ millions)
- Figure 47. Italy Commercial Bar Supplies Market Size Growth 2019-2024 (\$ millions)
- Figure 48. Russia Commercial Bar Supplies Market Size Growth 2019-2024 (\$ millions)
- Figure 49. Middle East & Africa Commercial Bar Supplies Market Size Market Share by Region (2019-2024)
- Figure 50. Middle East & Africa Commercial Bar Supplies Market Size Market Share byType (2019-2024)
- Figure 51. Middle East & Africa Commercial Bar Supplies Market Size Market Share by Application (2019-2024)
- Figure 52. Egypt Commercial Bar Supplies Market Size Growth 2019-2024 (\$ millions)
- Figure 53. South Africa Commercial Bar Supplies Market Size Growth 2019-2024 (\$ millions)
- Figure 54. Israel Commercial Bar Supplies Market Size Growth 2019-2024 (\$ millions)
- Figure 55. Turkey Commercial Bar Supplies Market Size Growth 2019-2024 (\$ millions)
- Figure 56. GCC Countries Commercial Bar Supplies Market Size Growth 2019-2024 (\$ millions)
- Figure 57. Americas Commercial Bar Supplies Market Size 2025-2030 (\$ millions)
- Figure 58. APAC Commercial Bar Supplies Market Size 2025-2030 (\$ millions)
- Figure 59. Europe Commercial Bar Supplies Market Size 2025-2030 (\$ millions)
- Figure 60. Middle East & Africa Commercial Bar Supplies Market Size 2025-2030 (\$



millions)

- Figure 61. United States Commercial Bar Supplies Market Size 2025-2030 (\$ millions)
- Figure 62. Canada Commercial Bar Supplies Market Size 2025-2030 (\$ millions)
- Figure 63. Mexico Commercial Bar Supplies Market Size 2025-2030 (\$ millions)
- Figure 64. Brazil Commercial Bar Supplies Market Size 2025-2030 (\$ millions)
- Figure 65. China Commercial Bar Supplies Market Size 2025-2030 (\$ millions)
- Figure 66. Japan Commercial Bar Supplies Market Size 2025-2030 (\$ millions)
- Figure 67. Korea Commercial Bar Supplies Market Size 2025-2030 (\$ millions)
- Figure 68. Southeast Asia Commercial Bar Supplies Market Size 2025-2030 (\$ millions)
- Figure 69. India Commercial Bar Supplies Market Size 2025-2030 (\$ millions)
- Figure 70. Australia Commercial Bar Supplies Market Size 2025-2030 (\$ millions)
- Figure 71. Germany Commercial Bar Supplies Market Size 2025-2030 (\$ millions)
- Figure 72. France Commercial Bar Supplies Market Size 2025-2030 (\$ millions)
- Figure 73. UK Commercial Bar Supplies Market Size 2025-2030 (\$ millions)
- Figure 74. Italy Commercial Bar Supplies Market Size 2025-2030 (\$ millions)
- Figure 75. Russia Commercial Bar Supplies Market Size 2025-2030 (\$ millions)
- Figure 76. Egypt Commercial Bar Supplies Market Size 2025-2030 (\$ millions)
- Figure 77. South Africa Commercial Bar Supplies Market Size 2025-2030 (\$ millions)
- Figure 78. Israel Commercial Bar Supplies Market Size 2025-2030 (\$ millions)
- Figure 79. Turkey Commercial Bar Supplies Market Size 2025-2030 (\$ millions)
- Figure 80. GCC Countries Commercial Bar Supplies Market Size 2025-2030 (\$ millions)
- Figure 81. Global Commercial Bar Supplies Market Size Market ShareForecast byType (2025-2030)
- Figure 82. Global Commercial Bar Supplies Market Size Market ShareForecast by Application (2025-2030)



I would like to order

Product name: Global Commercial Bar Supplies Market Growth (Status and Outlook) 2024-2030

Product link: https://marketpublishers.com/r/G3C0B9D70895EN.html

Price: US\$ 3,660.00 (Single User License / Electronic Delivery)

If you want to order Corporate License or Hard Copy, please, contact our Customer

Service:

info@marketpublishers.com

Payment

To pay by Credit Card (Visa, MasterCard, American Express, PayPal), please, click button on product page https://marketpublishers.com/r/G3C0B9D70895EN.html

To pay by Wire Transfer, please, fill in your contact details in the form below:

First name:	
Last name:	
Email:	
Company:	
Address:	
City:	
Zip code:	
Country:	
Tel:	
Fax:	
Your message:	
	**All fields are required
	Custumer signature

Please, note that by ordering from marketpublishers.com you are agreeing to our Terms & Conditions at https://marketpublishers.com/docs/terms.html

To place an order via fax simply print this form, fill in the information below and fax the completed form to +44 20 7900 3970