

## Global Cold Rolled Channel Market Growth 2023-2029

https://marketpublishers.com/r/GD84F29686B8EN.html

Date: August 2023

Pages: 102

Price: US\$ 3,660.00 (Single User License)

ID: GD84F29686B8EN

## **Abstracts**

The report requires updating with new data and is sent in 48 hours after order is placed.

According to our (LP Info Research) latest study, the global Cold Rolled Channel market size was valued at US\$ million in 2022. With growing demand in downstream market and recovery from influence of COVID-19 and the Russia-Ukraine War, the Cold Rolled Channel is forecast to a readjusted size of US\$ million by 2029 with a CAGR of % during review period.

The research report highlights the growth potential of the global Cold Rolled Channel market. With recovery from influence of COVID-19 and the Russia-Ukraine War, Cold Rolled Channel are expected to show stable growth in the future market. However, product differentiation, reducing costs, and supply chain optimization remain crucial for the widespread adoption of Cold Rolled Channel. Market players need to invest in research and development, forge strategic partnerships, and align their offerings with evolving consumer preferences to capitalize on the immense opportunities presented by the Cold Rolled Channel market.

#### Key Features:

The report on Cold Rolled Channel market reflects various aspects and provide valuable insights into the industry.

Market Size and Growth: The research report provide an overview of the current size and growth of the Cold Rolled Channel market. It may include historical data, market segmentation by Type (e.g., Stainless Steel, Low-Carbon Steel), and regional breakdowns.

Market Drivers and Challenges: The report can identify and analyse the factors driving



the growth of the Cold Rolled Channel market, such as government regulations, environmental concerns, technological advancements, and changing consumer preferences. It can also highlight the challenges faced by the industry, including infrastructure limitations, range anxiety, and high upfront costs.

Competitive Landscape: The research report provides analysis of the competitive landscape within the Cold Rolled Channel market. It includes profiles of key players, their market share, strategies, and product offerings. The report can also highlight emerging players and their potential impact on the market.

Technological Developments: The research report can delve into the latest technological developments in the Cold Rolled Channel industry. This include advancements in Cold Rolled Channel technology, Cold Rolled Channel new entrants, Cold Rolled Channel new investment, and other innovations that are shaping the future of Cold Rolled Channel.

Downstream Procumbent Preference: The report can shed light on customer procumbent behaviour and adoption trends in the Cold Rolled Channel market. It includes factors influencing customer 'purchasing decisions, preferences for Cold Rolled Channel product.

Government Policies and Incentives: The research report analyse the impact of government policies and incentives on the Cold Rolled Channel market. This may include an assessment of regulatory frameworks, subsidies, tax incentives, and other measures aimed at promoting Cold Rolled Channel market. The report also evaluates the effectiveness of these policies in driving market growth.

Environmental Impact and Sustainability: The research report assess the environmental impact and sustainability aspects of the Cold Rolled Channel market.

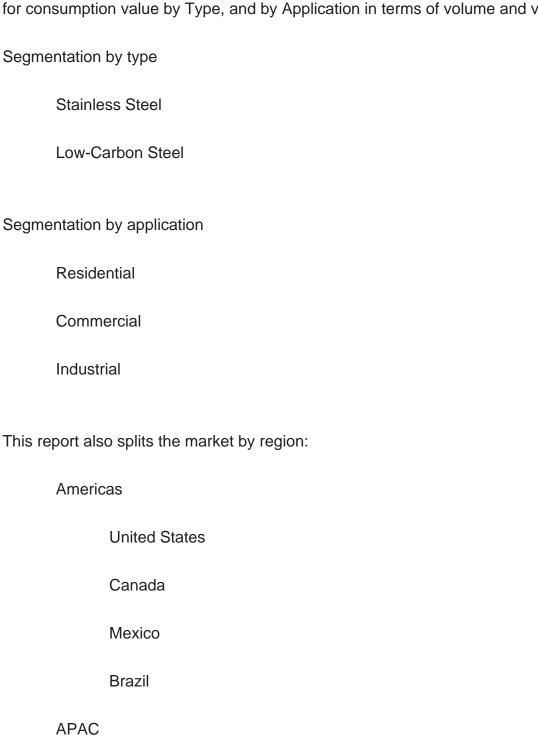
Market Forecasts and Future Outlook: Based on the analysis conducted, the research report provide market forecasts and outlook for the Cold Rolled Channel industry. This includes projections of market size, growth rates, regional trends, and predictions on technological advancements and policy developments.

Recommendations and Opportunities: The report conclude with recommendations for industry stakeholders, policymakers, and investors. It highlights potential opportunities for market players to capitalize on emerging trends, overcome challenges, and contribute to the growth and development of the Cold Rolled Channel market.



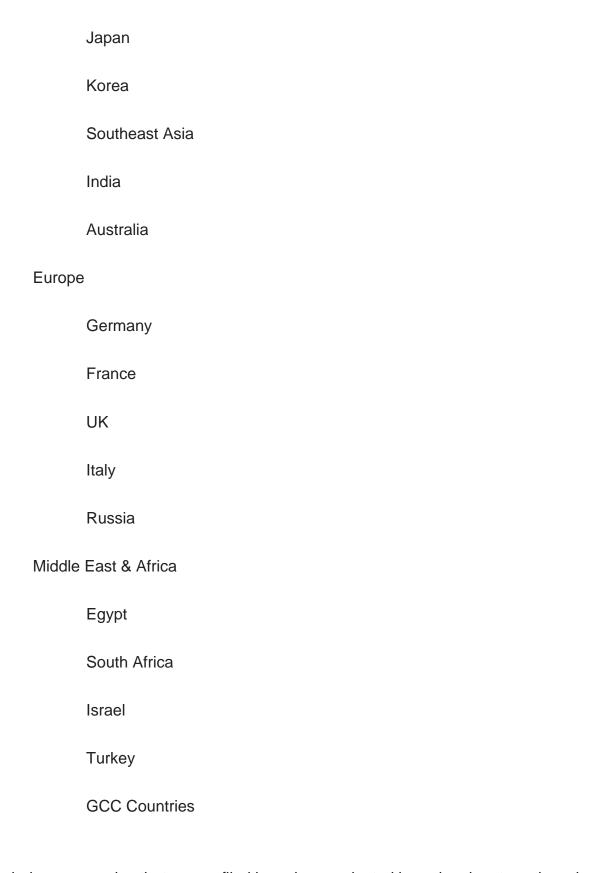
## Market Segmentation:

Cold Rolled Channel market is split by Type and by Application. For the period 2018-2029, the growth among segments provides accurate calculations and forecasts for consumption value by Type, and by Application in terms of volume and value.



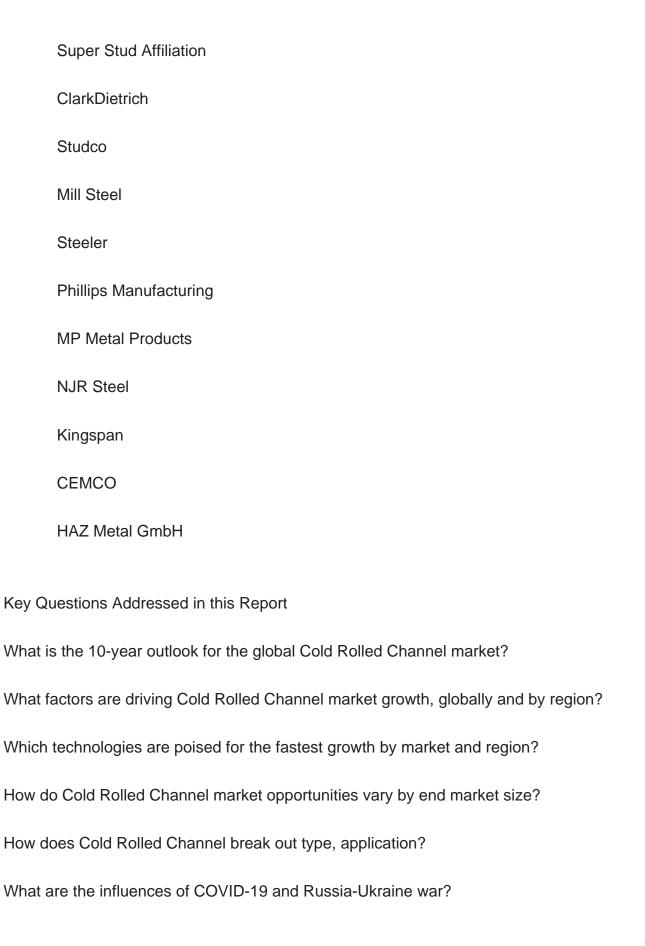
China





The below companies that are profiled have been selected based on inputs gathered from primary experts and analyzing the company's coverage, product portfolio, its market penetration.







## **Contents**

#### 1 SCOPE OF THE REPORT

- 1.1 Market Introduction
- 1.2 Years Considered
- 1.3 Research Objectives
- 1.4 Market Research Methodology
- 1.5 Research Process and Data Source
- 1.6 Economic Indicators
- 1.7 Currency Considered
- 1.8 Market Estimation Caveats

#### **2 EXECUTIVE SUMMARY**

- 2.1 World Market Overview
  - 2.1.1 Global Cold Rolled Channel Annual Sales 2018-2029
- 2.1.2 World Current & Future Analysis for Cold Rolled Channel by Geographic Region, 2018, 2022 & 2029
- 2.1.3 World Current & Future Analysis for Cold Rolled Channel by Country/Region, 2018, 2022 & 2029
- 2.2 Cold Rolled Channel Segment by Type
  - 2.2.1 Stainless Steel
  - 2.2.2 Low-Carbon Steel
- 2.3 Cold Rolled Channel Sales by Type
  - 2.3.1 Global Cold Rolled Channel Sales Market Share by Type (2018-2023)
  - 2.3.2 Global Cold Rolled Channel Revenue and Market Share by Type (2018-2023)
  - 2.3.3 Global Cold Rolled Channel Sale Price by Type (2018-2023)
- 2.4 Cold Rolled Channel Segment by Application
  - 2.4.1 Residential
  - 2.4.2 Commercial
  - 2.4.3 Industrial
- 2.5 Cold Rolled Channel Sales by Application
  - 2.5.1 Global Cold Rolled Channel Sale Market Share by Application (2018-2023)
- 2.5.2 Global Cold Rolled Channel Revenue and Market Share by Application (2018-2023)
  - 2.5.3 Global Cold Rolled Channel Sale Price by Application (2018-2023)

#### 3 GLOBAL COLD ROLLED CHANNEL BY COMPANY



- 3.1 Global Cold Rolled Channel Breakdown Data by Company
  - 3.1.1 Global Cold Rolled Channel Annual Sales by Company (2018-2023)
  - 3.1.2 Global Cold Rolled Channel Sales Market Share by Company (2018-2023)
- 3.2 Global Cold Rolled Channel Annual Revenue by Company (2018-2023)
  - 3.2.1 Global Cold Rolled Channel Revenue by Company (2018-2023)
  - 3.2.2 Global Cold Rolled Channel Revenue Market Share by Company (2018-2023)
- 3.3 Global Cold Rolled Channel Sale Price by Company
- 3.4 Key Manufacturers Cold Rolled Channel Producing Area Distribution, Sales Area, Product Type
  - 3.4.1 Key Manufacturers Cold Rolled Channel Product Location Distribution
  - 3.4.2 Players Cold Rolled Channel Products Offered
- 3.5 Market Concentration Rate Analysis
  - 3.5.1 Competition Landscape Analysis
  - 3.5.2 Concentration Ratio (CR3, CR5 and CR10) & (2018-2023)
- 3.6 New Products and Potential Entrants
- 3.7 Mergers & Acquisitions, Expansion

# 4 WORLD HISTORIC REVIEW FOR COLD ROLLED CHANNEL BY GEOGRAPHIC REGION

- 4.1 World Historic Cold Rolled Channel Market Size by Geographic Region (2018-2023)
  - 4.1.1 Global Cold Rolled Channel Annual Sales by Geographic Region (2018-2023)
- 4.1.2 Global Cold Rolled Channel Annual Revenue by Geographic Region (2018-2023)
- 4.2 World Historic Cold Rolled Channel Market Size by Country/Region (2018-2023)
  - 4.2.1 Global Cold Rolled Channel Annual Sales by Country/Region (2018-2023)
  - 4.2.2 Global Cold Rolled Channel Annual Revenue by Country/Region (2018-2023)
- 4.3 Americas Cold Rolled Channel Sales Growth
- 4.4 APAC Cold Rolled Channel Sales Growth
- 4.5 Europe Cold Rolled Channel Sales Growth
- 4.6 Middle East & Africa Cold Rolled Channel Sales Growth

#### **5 AMERICAS**

- 5.1 Americas Cold Rolled Channel Sales by Country
  - 5.1.1 Americas Cold Rolled Channel Sales by Country (2018-2023)
  - 5.1.2 Americas Cold Rolled Channel Revenue by Country (2018-2023)
- 5.2 Americas Cold Rolled Channel Sales by Type



- 5.3 Americas Cold Rolled Channel Sales by Application
- 5.4 United States
- 5.5 Canada
- 5.6 Mexico
- 5.7 Brazil

#### 6 APAC

- 6.1 APAC Cold Rolled Channel Sales by Region
  - 6.1.1 APAC Cold Rolled Channel Sales by Region (2018-2023)
  - 6.1.2 APAC Cold Rolled Channel Revenue by Region (2018-2023)
- 6.2 APAC Cold Rolled Channel Sales by Type
- 6.3 APAC Cold Rolled Channel Sales by Application
- 6.4 China
- 6.5 Japan
- 6.6 South Korea
- 6.7 Southeast Asia
- 6.8 India
- 6.9 Australia
- 6.10 China Taiwan

#### **7 EUROPE**

- 7.1 Europe Cold Rolled Channel by Country
  - 7.1.1 Europe Cold Rolled Channel Sales by Country (2018-2023)
  - 7.1.2 Europe Cold Rolled Channel Revenue by Country (2018-2023)
- 7.2 Europe Cold Rolled Channel Sales by Type
- 7.3 Europe Cold Rolled Channel Sales by Application
- 7.4 Germany
- 7.5 France
- 7.6 UK
- 7.7 Italy
- 7.8 Russia

### **8 MIDDLE EAST & AFRICA**

- 8.1 Middle East & Africa Cold Rolled Channel by Country
- 8.1.1 Middle East & Africa Cold Rolled Channel Sales by Country (2018-2023)
- 8.1.2 Middle East & Africa Cold Rolled Channel Revenue by Country (2018-2023)



- 8.2 Middle East & Africa Cold Rolled Channel Sales by Type
- 8.3 Middle East & Africa Cold Rolled Channel Sales by Application
- 8.4 Egypt
- 8.5 South Africa
- 8.6 Israel
- 8.7 Turkey
- 8.8 GCC Countries

#### 9 MARKET DRIVERS, CHALLENGES AND TRENDS

- 9.1 Market Drivers & Growth Opportunities
- 9.2 Market Challenges & Risks
- 9.3 Industry Trends

#### 10 MANUFACTURING COST STRUCTURE ANALYSIS

- 10.1 Raw Material and Suppliers
- 10.2 Manufacturing Cost Structure Analysis of Cold Rolled Channel
- 10.3 Manufacturing Process Analysis of Cold Rolled Channel
- 10.4 Industry Chain Structure of Cold Rolled Channel

#### 11 MARKETING, DISTRIBUTORS AND CUSTOMER

- 11.1 Sales Channel
  - 11.1.1 Direct Channels
  - 11.1.2 Indirect Channels
- 11.2 Cold Rolled Channel Distributors
- 11.3 Cold Rolled Channel Customer

# 12 WORLD FORECAST REVIEW FOR COLD ROLLED CHANNEL BY GEOGRAPHIC REGION

- 12.1 Global Cold Rolled Channel Market Size Forecast by Region
- 12.1.1 Global Cold Rolled Channel Forecast by Region (2024-2029)
- 12.1.2 Global Cold Rolled Channel Annual Revenue Forecast by Region (2024-2029)
- 12.2 Americas Forecast by Country
- 12.3 APAC Forecast by Region
- 12.4 Europe Forecast by Country
- 12.5 Middle East & Africa Forecast by Country



- 12.6 Global Cold Rolled Channel Forecast by Type
- 12.7 Global Cold Rolled Channel Forecast by Application

#### 13 KEY PLAYERS ANALYSIS

- 13.1 Super Stud Affiliation
  - 13.1.1 Super Stud Affiliation Company Information
- 13.1.2 Super Stud Affiliation Cold Rolled Channel Product Portfolios and Specifications
- 13.1.3 Super Stud Affiliation Cold Rolled Channel Sales, Revenue, Price and Gross Margin (2018-2023)
  - 13.1.4 Super Stud Affiliation Main Business Overview
  - 13.1.5 Super Stud Affiliation Latest Developments
- 13.2 ClarkDietrich
  - 13.2.1 ClarkDietrich Company Information
  - 13.2.2 ClarkDietrich Cold Rolled Channel Product Portfolios and Specifications
- 13.2.3 ClarkDietrich Cold Rolled Channel Sales, Revenue, Price and Gross Margin (2018-2023)
  - 13.2.4 ClarkDietrich Main Business Overview
  - 13.2.5 ClarkDietrich Latest Developments
- 13.3 Studco
  - 13.3.1 Studeo Company Information
  - 13.3.2 Studco Cold Rolled Channel Product Portfolios and Specifications
- 13.3.3 Studco Cold Rolled Channel Sales, Revenue, Price and Gross Margin (2018-2023)
  - 13.3.4 Studco Main Business Overview
  - 13.3.5 Studco Latest Developments
- 13.4 Mill Steel
- 13.4.1 Mill Steel Company Information
- 13.4.2 Mill Steel Cold Rolled Channel Product Portfolios and Specifications
- 13.4.3 Mill Steel Cold Rolled Channel Sales, Revenue, Price and Gross Margin (2018-2023)
  - 13.4.4 Mill Steel Main Business Overview
  - 13.4.5 Mill Steel Latest Developments
- 13.5 Steeler
  - 13.5.1 Steeler Company Information
  - 13.5.2 Steeler Cold Rolled Channel Product Portfolios and Specifications
- 13.5.3 Steeler Cold Rolled Channel Sales, Revenue, Price and Gross Margin (2018-2023)
  - 13.5.4 Steeler Main Business Overview



- 13.5.5 Steeler Latest Developments
- 13.6 Phillips Manufacturing
  - 13.6.1 Phillips Manufacturing Company Information
- 13.6.2 Phillips Manufacturing Cold Rolled Channel Product Portfolios and Specifications
- 13.6.3 Phillips Manufacturing Cold Rolled Channel Sales, Revenue, Price and Gross Margin (2018-2023)
  - 13.6.4 Phillips Manufacturing Main Business Overview
  - 13.6.5 Phillips Manufacturing Latest Developments
- 13.7 MP Metal Products
- 13.7.1 MP Metal Products Company Information
- 13.7.2 MP Metal Products Cold Rolled Channel Product Portfolios and Specifications
- 13.7.3 MP Metal Products Cold Rolled Channel Sales, Revenue, Price and Gross Margin (2018-2023)
  - 13.7.4 MP Metal Products Main Business Overview
  - 13.7.5 MP Metal Products Latest Developments
- 13.8 NJR Steel
  - 13.8.1 NJR Steel Company Information
  - 13.8.2 NJR Steel Cold Rolled Channel Product Portfolios and Specifications
- 13.8.3 NJR Steel Cold Rolled Channel Sales, Revenue, Price and Gross Margin (2018-2023)
  - 13.8.4 NJR Steel Main Business Overview
  - 13.8.5 NJR Steel Latest Developments
- 13.9 Kingspan
  - 13.9.1 Kingspan Company Information
  - 13.9.2 Kingspan Cold Rolled Channel Product Portfolios and Specifications
- 13.9.3 Kingspan Cold Rolled Channel Sales, Revenue, Price and Gross Margin (2018-2023)
  - 13.9.4 Kingspan Main Business Overview
  - 13.9.5 Kingspan Latest Developments
- 13.10 CEMCO
  - 13.10.1 CEMCO Company Information
  - 13.10.2 CEMCO Cold Rolled Channel Product Portfolios and Specifications
- 13.10.3 CEMCO Cold Rolled Channel Sales, Revenue, Price and Gross Margin (2018-2023)
  - 13.10.4 CEMCO Main Business Overview
  - 13.10.5 CEMCO Latest Developments
- 13.11 HAZ Metal GmbH
- 13.11.1 HAZ Metal GmbH Company Information



13.11.2 HAZ Metal GmbH Cold Rolled Channel Product Portfolios and Specifications 13.11.3 HAZ Metal GmbH Cold Rolled Channel Sales, Revenue, Price and Gross Margin (2018-2023)

13.11.4 HAZ Metal GmbH Main Business Overview

13.11.5 HAZ Metal GmbH Latest Developments

### 14 RESEARCH FINDINGS AND CONCLUSION



## **List Of Tables**

#### LIST OF TABLES

- Table 1. Cold Rolled Channel Annual Sales CAGR by Geographic Region (2018, 2022
- & 2029) & (\$ millions)
- Table 2. Cold Rolled Channel Annual Sales CAGR by Country/Region (2018, 2022 &
- 2029) & (\$ millions)
- Table 3. Major Players of Stainless Steel
- Table 4. Major Players of Low-Carbon Steel
- Table 5. Global Cold Rolled Channel Sales by Type (2018-2023) & (Tons)
- Table 6. Global Cold Rolled Channel Sales Market Share by Type (2018-2023)
- Table 7. Global Cold Rolled Channel Revenue by Type (2018-2023) & (\$ million)
- Table 8. Global Cold Rolled Channel Revenue Market Share by Type (2018-2023)
- Table 9. Global Cold Rolled Channel Sale Price by Type (2018-2023) & (US\$/Ton)
- Table 10. Global Cold Rolled Channel Sales by Application (2018-2023) & (Tons)
- Table 11. Global Cold Rolled Channel Sales Market Share by Application (2018-2023)
- Table 12. Global Cold Rolled Channel Revenue by Application (2018-2023)
- Table 13. Global Cold Rolled Channel Revenue Market Share by Application (2018-2023)
- Table 14. Global Cold Rolled Channel Sale Price by Application (2018-2023) & (US\$/Ton)
- Table 15. Global Cold Rolled Channel Sales by Company (2018-2023) & (Tons)
- Table 16. Global Cold Rolled Channel Sales Market Share by Company (2018-2023)
- Table 17. Global Cold Rolled Channel Revenue by Company (2018-2023) (\$ Millions)
- Table 18. Global Cold Rolled Channel Revenue Market Share by Company (2018-2023)
- Table 19. Global Cold Rolled Channel Sale Price by Company (2018-2023) & (US\$/Ton)
- Table 20. Key Manufacturers Cold Rolled Channel Producing Area Distribution and Sales Area
- Table 21. Players Cold Rolled Channel Products Offered
- Table 22. Cold Rolled Channel Concentration Ratio (CR3, CR5 and CR10) & (2018-2023)
- Table 23. New Products and Potential Entrants
- Table 24. Mergers & Acquisitions, Expansion
- Table 25. Global Cold Rolled Channel Sales by Geographic Region (2018-2023) & (Tons)
- Table 26. Global Cold Rolled Channel Sales Market Share Geographic Region (2018-2023)



- Table 27. Global Cold Rolled Channel Revenue by Geographic Region (2018-2023) & (\$ millions)
- Table 28. Global Cold Rolled Channel Revenue Market Share by Geographic Region (2018-2023)
- Table 29. Global Cold Rolled Channel Sales by Country/Region (2018-2023) & (Tons)
- Table 30. Global Cold Rolled Channel Sales Market Share by Country/Region (2018-2023)
- Table 31. Global Cold Rolled Channel Revenue by Country/Region (2018-2023) & (\$ millions)
- Table 32. Global Cold Rolled Channel Revenue Market Share by Country/Region (2018-2023)
- Table 33. Americas Cold Rolled Channel Sales by Country (2018-2023) & (Tons)
- Table 34. Americas Cold Rolled Channel Sales Market Share by Country (2018-2023)
- Table 35. Americas Cold Rolled Channel Revenue by Country (2018-2023) & (\$ Millions)
- Table 36. Americas Cold Rolled Channel Revenue Market Share by Country (2018-2023)
- Table 37. Americas Cold Rolled Channel Sales by Type (2018-2023) & (Tons)
- Table 38. Americas Cold Rolled Channel Sales by Application (2018-2023) & (Tons)
- Table 39. APAC Cold Rolled Channel Sales by Region (2018-2023) & (Tons)
- Table 40. APAC Cold Rolled Channel Sales Market Share by Region (2018-2023)
- Table 41. APAC Cold Rolled Channel Revenue by Region (2018-2023) & (\$ Millions)
- Table 42. APAC Cold Rolled Channel Revenue Market Share by Region (2018-2023)
- Table 43. APAC Cold Rolled Channel Sales by Type (2018-2023) & (Tons)
- Table 44. APAC Cold Rolled Channel Sales by Application (2018-2023) & (Tons)
- Table 45. Europe Cold Rolled Channel Sales by Country (2018-2023) & (Tons)
- Table 46. Europe Cold Rolled Channel Sales Market Share by Country (2018-2023)
- Table 47. Europe Cold Rolled Channel Revenue by Country (2018-2023) & (\$ Millions)
- Table 48. Europe Cold Rolled Channel Revenue Market Share by Country (2018-2023)
- Table 49. Europe Cold Rolled Channel Sales by Type (2018-2023) & (Tons)
- Table 50. Europe Cold Rolled Channel Sales by Application (2018-2023) & (Tons)
- Table 51. Middle East & Africa Cold Rolled Channel Sales by Country (2018-2023) & (Tons)
- Table 52. Middle East & Africa Cold Rolled Channel Sales Market Share by Country (2018-2023)
- Table 53. Middle East & Africa Cold Rolled Channel Revenue by Country (2018-2023) & (\$ Millions)
- Table 54. Middle East & Africa Cold Rolled Channel Revenue Market Share by Country (2018-2023)



- Table 55. Middle East & Africa Cold Rolled Channel Sales by Type (2018-2023) & (Tons)
- Table 56. Middle East & Africa Cold Rolled Channel Sales by Application (2018-2023) & (Tons)
- Table 57. Key Market Drivers & Growth Opportunities of Cold Rolled Channel
- Table 58. Key Market Challenges & Risks of Cold Rolled Channel
- Table 59. Key Industry Trends of Cold Rolled Channel
- Table 60. Cold Rolled Channel Raw Material
- Table 61. Key Suppliers of Raw Materials
- Table 62. Cold Rolled Channel Distributors List
- Table 63. Cold Rolled Channel Customer List
- Table 64. Global Cold Rolled Channel Sales Forecast by Region (2024-2029) & (Tons)
- Table 65. Global Cold Rolled Channel Revenue Forecast by Region (2024-2029) & (\$ millions)
- Table 66. Americas Cold Rolled Channel Sales Forecast by Country (2024-2029) & (Tons)
- Table 67. Americas Cold Rolled Channel Revenue Forecast by Country (2024-2029) & (\$ millions)
- Table 68. APAC Cold Rolled Channel Sales Forecast by Region (2024-2029) & (Tons)
- Table 69. APAC Cold Rolled Channel Revenue Forecast by Region (2024-2029) & (\$ millions)
- Table 70. Europe Cold Rolled Channel Sales Forecast by Country (2024-2029) & (Tons)
- Table 71. Europe Cold Rolled Channel Revenue Forecast by Country (2024-2029) & (\$ millions)
- Table 72. Middle East & Africa Cold Rolled Channel Sales Forecast by Country (2024-2029) & (Tons)
- Table 73. Middle East & Africa Cold Rolled Channel Revenue Forecast by Country (2024-2029) & (\$ millions)
- Table 74. Global Cold Rolled Channel Sales Forecast by Type (2024-2029) & (Tons)
- Table 75. Global Cold Rolled Channel Revenue Forecast by Type (2024-2029) & (\$ Millions)
- Table 76. Global Cold Rolled Channel Sales Forecast by Application (2024-2029) & (Tons)
- Table 77. Global Cold Rolled Channel Revenue Forecast by Application (2024-2029) & (\$ Millions)
- Table 78. Super Stud Affiliation Basic Information, Cold Rolled Channel Manufacturing Base, Sales Area and Its Competitors
- Table 79. Super Stud Affiliation Cold Rolled Channel Product Portfolios and



## **Specifications**

Table 80. Super Stud Affiliation Cold Rolled Channel Sales (Tons), Revenue (\$ Million),

Price (US\$/Ton) and Gross Margin (2018-2023)

Table 81. Super Stud Affiliation Main Business

Table 82. Super Stud Affiliation Latest Developments

Table 83. ClarkDietrich Basic Information, Cold Rolled Channel Manufacturing Base,

Sales Area and Its Competitors

Table 84. ClarkDietrich Cold Rolled Channel Product Portfolios and Specifications

Table 85. ClarkDietrich Cold Rolled Channel Sales (Tons), Revenue (\$ Million), Price

(US\$/Ton) and Gross Margin (2018-2023)

Table 86. ClarkDietrich Main Business

Table 87. ClarkDietrich Latest Developments

Table 88. Studco Basic Information, Cold Rolled Channel Manufacturing Base, Sales

Area and Its Competitors

Table 89. Studco Cold Rolled Channel Product Portfolios and Specifications

Table 90. Studeo Cold Rolled Channel Sales (Tons), Revenue (\$ Million), Price

(US\$/Ton) and Gross Margin (2018-2023)

Table 91. Studco Main Business

Table 92. Studco Latest Developments

Table 93. Mill Steel Basic Information, Cold Rolled Channel Manufacturing Base, Sales

Area and Its Competitors

Table 94. Mill Steel Cold Rolled Channel Product Portfolios and Specifications

Table 95. Mill Steel Cold Rolled Channel Sales (Tons), Revenue (\$ Million), Price

(US\$/Ton) and Gross Margin (2018-2023)

Table 96. Mill Steel Main Business

Table 97. Mill Steel Latest Developments

Table 98. Steeler Basic Information, Cold Rolled Channel Manufacturing Base, Sales

Area and Its Competitors

Table 99. Steeler Cold Rolled Channel Product Portfolios and Specifications

Table 100. Steeler Cold Rolled Channel Sales (Tons), Revenue (\$ Million), Price

(US\$/Ton) and Gross Margin (2018-2023)

Table 101. Steeler Main Business

Table 102. Steeler Latest Developments

Table 103. Phillips Manufacturing Basic Information, Cold Rolled Channel

Manufacturing Base, Sales Area and Its Competitors

Table 104. Phillips Manufacturing Cold Rolled Channel Product Portfolios and

**Specifications** 

Table 105. Phillips Manufacturing Cold Rolled Channel Sales (Tons), Revenue (\$

Million), Price (US\$/Ton) and Gross Margin (2018-2023)



Table 106. Phillips Manufacturing Main Business

Table 107. Phillips Manufacturing Latest Developments

Table 108. MP Metal Products Basic Information, Cold Rolled Channel Manufacturing

Base, Sales Area and Its Competitors

Table 109. MP Metal Products Cold Rolled Channel Product Portfolios and Specifications

Table 110. MP Metal Products Cold Rolled Channel Sales (Tons), Revenue (\$ Million),

Price (US\$/Ton) and Gross Margin (2018-2023)

Table 111. MP Metal Products Main Business

Table 112. MP Metal Products Latest Developments

Table 113. NJR Steel Basic Information, Cold Rolled Channel Manufacturing Base,

Sales Area and Its Competitors

Table 114. NJR Steel Cold Rolled Channel Product Portfolios and Specifications

Table 115. NJR Steel Cold Rolled Channel Sales (Tons), Revenue (\$ Million), Price

(US\$/Ton) and Gross Margin (2018-2023)

Table 116. NJR Steel Main Business

Table 117. NJR Steel Latest Developments

Table 118. Kingspan Basic Information, Cold Rolled Channel Manufacturing Base,

Sales Area and Its Competitors

Table 119. Kingspan Cold Rolled Channel Product Portfolios and Specifications

Table 120. Kingspan Cold Rolled Channel Sales (Tons), Revenue (\$ Million), Price

(US\$/Ton) and Gross Margin (2018-2023)

Table 121. Kingspan Main Business

Table 122. Kingspan Latest Developments

Table 123. CEMCO Basic Information, Cold Rolled Channel Manufacturing Base, Sales

Area and Its Competitors

Table 124. CEMCO Cold Rolled Channel Product Portfolios and Specifications

Table 125. CEMCO Cold Rolled Channel Sales (Tons), Revenue (\$ Million), Price

(US\$/Ton) and Gross Margin (2018-2023)

Table 126. CEMCO Main Business

Table 127. CEMCO Latest Developments

Table 128. HAZ Metal GmbH Basic Information, Cold Rolled Channel Manufacturing

Base, Sales Area and Its Competitors

Table 129. HAZ Metal GmbH Cold Rolled Channel Product Portfolios and Specifications

Table 130. HAZ Metal GmbH Cold Rolled Channel Sales (Tons), Revenue (\$ Million),

Price (US\$/Ton) and Gross Margin (2018-2023)

Table 131. HAZ Metal GmbH Main Business

Table 132. HAZ Metal GmbH Latest Developments

List of Figures



- Figure 1. Picture of Cold Rolled Channel
- Figure 2. Cold Rolled Channel Report Years Considered
- Figure 3. Research Objectives
- Figure 4. Research Methodology
- Figure 5. Research Process and Data Source
- Figure 6. Global Cold Rolled Channel Sales Growth Rate 2018-2029 (Tons)
- Figure 7. Global Cold Rolled Channel Revenue Growth Rate 2018-2029 (\$ Millions)
- Figure 8. Cold Rolled Channel Sales by Region (2018, 2022 & 2029) & (\$ Millions)
- Figure 9. Product Picture of Stainless Steel
- Figure 10. Product Picture of Low-Carbon Steel
- Figure 11. Global Cold Rolled Channel Sales Market Share by Type in 2022
- Figure 12. Global Cold Rolled Channel Revenue Market Share by Type (2018-2023)
- Figure 13. Cold Rolled Channel Consumed in Residential
- Figure 14. Global Cold Rolled Channel Market: Residential (2018-2023) & (Tons)
- Figure 15. Cold Rolled Channel Consumed in Commercial
- Figure 16. Global Cold Rolled Channel Market: Commercial (2018-2023) & (Tons)
- Figure 17. Cold Rolled Channel Consumed in Industrial
- Figure 18. Global Cold Rolled Channel Market: Industrial (2018-2023) & (Tons)
- Figure 19. Global Cold Rolled Channel Sales Market Share by Application (2022)
- Figure 20. Global Cold Rolled Channel Revenue Market Share by Application in 2022
- Figure 21. Cold Rolled Channel Sales Market by Company in 2022 (Tons)
- Figure 22. Global Cold Rolled Channel Sales Market Share by Company in 2022
- Figure 23. Cold Rolled Channel Revenue Market by Company in 2022 (\$ Million)
- Figure 24. Global Cold Rolled Channel Revenue Market Share by Company in 2022
- Figure 25. Global Cold Rolled Channel Sales Market Share by Geographic Region (2018-2023)
- Figure 26. Global Cold Rolled Channel Revenue Market Share by Geographic Region in 2022
- Figure 27. Americas Cold Rolled Channel Sales 2018-2023 (Tons)
- Figure 28. Americas Cold Rolled Channel Revenue 2018-2023 (\$ Millions)
- Figure 29. APAC Cold Rolled Channel Sales 2018-2023 (Tons)
- Figure 30. APAC Cold Rolled Channel Revenue 2018-2023 (\$ Millions)
- Figure 31. Europe Cold Rolled Channel Sales 2018-2023 (Tons)
- Figure 32. Europe Cold Rolled Channel Revenue 2018-2023 (\$ Millions)
- Figure 33. Middle East & Africa Cold Rolled Channel Sales 2018-2023 (Tons)
- Figure 34. Middle East & Africa Cold Rolled Channel Revenue 2018-2023 (\$ Millions)
- Figure 35. Americas Cold Rolled Channel Sales Market Share by Country in 2022
- Figure 36. Americas Cold Rolled Channel Revenue Market Share by Country in 2022
- Figure 37. Americas Cold Rolled Channel Sales Market Share by Type (2018-2023)



- Figure 38. Americas Cold Rolled Channel Sales Market Share by Application (2018-2023)
- Figure 39. United States Cold Rolled Channel Revenue Growth 2018-2023 (\$ Millions)
- Figure 40. Canada Cold Rolled Channel Revenue Growth 2018-2023 (\$ Millions)
- Figure 41. Mexico Cold Rolled Channel Revenue Growth 2018-2023 (\$ Millions)
- Figure 42. Brazil Cold Rolled Channel Revenue Growth 2018-2023 (\$ Millions)
- Figure 43. APAC Cold Rolled Channel Sales Market Share by Region in 2022
- Figure 44. APAC Cold Rolled Channel Revenue Market Share by Regions in 2022
- Figure 45. APAC Cold Rolled Channel Sales Market Share by Type (2018-2023)
- Figure 46. APAC Cold Rolled Channel Sales Market Share by Application (2018-2023)
- Figure 47. China Cold Rolled Channel Revenue Growth 2018-2023 (\$ Millions)
- Figure 48. Japan Cold Rolled Channel Revenue Growth 2018-2023 (\$ Millions)
- Figure 49. South Korea Cold Rolled Channel Revenue Growth 2018-2023 (\$ Millions)
- Figure 50. Southeast Asia Cold Rolled Channel Revenue Growth 2018-2023 (\$ Millions)
- Figure 51. India Cold Rolled Channel Revenue Growth 2018-2023 (\$ Millions)
- Figure 52. Australia Cold Rolled Channel Revenue Growth 2018-2023 (\$ Millions)
- Figure 53. China Taiwan Cold Rolled Channel Revenue Growth 2018-2023 (\$ Millions)
- Figure 54. Europe Cold Rolled Channel Sales Market Share by Country in 2022
- Figure 55. Europe Cold Rolled Channel Revenue Market Share by Country in 2022
- Figure 56. Europe Cold Rolled Channel Sales Market Share by Type (2018-2023)
- Figure 57. Europe Cold Rolled Channel Sales Market Share by Application (2018-2023)
- Figure 58. Germany Cold Rolled Channel Revenue Growth 2018-2023 (\$ Millions)
- Figure 59. France Cold Rolled Channel Revenue Growth 2018-2023 (\$ Millions)
- Figure 60. UK Cold Rolled Channel Revenue Growth 2018-2023 (\$ Millions)
- Figure 61. Italy Cold Rolled Channel Revenue Growth 2018-2023 (\$ Millions)
- Figure 62. Russia Cold Rolled Channel Revenue Growth 2018-2023 (\$ Millions)
- Figure 63. Middle East & Africa Cold Rolled Channel Sales Market Share by Country in 2022
- Figure 64. Middle East & Africa Cold Rolled Channel Revenue Market Share by Country in 2022
- Figure 65. Middle East & Africa Cold Rolled Channel Sales Market Share by Type (2018-2023)
- Figure 66. Middle East & Africa Cold Rolled Channel Sales Market Share by Application (2018-2023)
- Figure 67. Egypt Cold Rolled Channel Revenue Growth 2018-2023 (\$ Millions)
- Figure 68. South Africa Cold Rolled Channel Revenue Growth 2018-2023 (\$ Millions)
- Figure 69. Israel Cold Rolled Channel Revenue Growth 2018-2023 (\$ Millions)
- Figure 70. Turkey Cold Rolled Channel Revenue Growth 2018-2023 (\$ Millions)
- Figure 71. GCC Country Cold Rolled Channel Revenue Growth 2018-2023 (\$ Millions)



- Figure 72. Manufacturing Cost Structure Analysis of Cold Rolled Channel in 2022
- Figure 73. Manufacturing Process Analysis of Cold Rolled Channel
- Figure 74. Industry Chain Structure of Cold Rolled Channel
- Figure 75. Channels of Distribution
- Figure 76. Global Cold Rolled Channel Sales Market Forecast by Region (2024-2029)
- Figure 77. Global Cold Rolled Channel Revenue Market Share Forecast by Region (2024-2029)
- Figure 78. Global Cold Rolled Channel Sales Market Share Forecast by Type (2024-2029)
- Figure 79. Global Cold Rolled Channel Revenue Market Share Forecast by Type (2024-2029)
- Figure 80. Global Cold Rolled Channel Sales Market Share Forecast by Application (2024-2029)
- Figure 81. Global Cold Rolled Channel Revenue Market Share Forecast by Application (2024-2029)



#### I would like to order

Product name: Global Cold Rolled Channel Market Growth 2023-2029
Product link: <a href="https://marketpublishers.com/r/GD84F29686B8EN.html">https://marketpublishers.com/r/GD84F29686B8EN.html</a>

Price: US\$ 3,660.00 (Single User License / Electronic Delivery)

If you want to order Corporate License or Hard Copy, please, contact our Customer

Service:

info@marketpublishers.com

## **Payment**

To pay by Credit Card (Visa, MasterCard, American Express, PayPal), please, click button on product page <a href="https://marketpublishers.com/r/GD84F29686B8EN.html">https://marketpublishers.com/r/GD84F29686B8EN.html</a>

To pay by Wire Transfer, please, fill in your contact details in the form below:

First name:	
Last name:	
Email:	
Company:	
Address:	
City:	
Zip code:	
Country:	
Tel:	
Fax:	
Your message:	
	**All fields are required
	Custumer signature

Please, note that by ordering from marketpublishers.com you are agreeing to our Terms & Conditions at <a href="https://marketpublishers.com/docs/terms.html">https://marketpublishers.com/docs/terms.html</a>

To place an order via fax simply print this form, fill in the information below and fax the completed form to +44 20 7900 3970