

Global Cold Pressed Carrot Juice Market Growth 2023-2029

https://marketpublishers.com/r/G09B274561C6EN.html

Date: February 2023

Pages: 115

Price: US\$ 3,660.00 (Single User License)

ID: G09B274561C6EN

Abstracts

The report requires updating with new data and is sent in 48 hours after order is placed.

Cold-pressed vegetable juice is juice squeezed from various vegetables. In addition to making delicious vegetables, fruits and vegetables can also be made into fruit and vegetable juice drinks rich in antioxidants. Because fresh fruit and vegetable juice can effectively supplement vitamins and mineral nutrients such as calcium, phosphorus, potassium, and magnesium, it can adjust the coordination of human functions, enhance cell vitality and gastrointestinal function, promote the secretion of digestive juice, and eliminate fatigue.

LPI (LP Information)' newest research report, the "Cold Pressed Carrot Juice Industry Forecast" looks at past sales and reviews total world Cold Pressed Carrot Juice sales in 2022, providing a comprehensive analysis by region and market sector of projected Cold Pressed Carrot Juice sales for 2023 through 2029. With Cold Pressed Carrot Juice sales broken down by region, market sector and sub-sector, this report provides a detailed analysis in US\$ millions of the world Cold Pressed Carrot Juice industry.

This Insight Report provides a comprehensive analysis of the global Cold Pressed Carrot Juice landscape and highlights key trends related to product segmentation, company formation, revenue, and market share, latest development, and M&A activity. This report also analyzes the strategies of leading global companies with a focus on Cold Pressed Carrot Juice portfolios and capabilities, market entry strategies, market positions, and geographic footprints, to better understand these firms' unique position in an accelerating global Cold Pressed Carrot Juice market.

This Insight Report evaluates the key market trends, drivers, and affecting factors



shaping the global outlook for Cold Pressed Carrot Juice and breaks down the forecast by type, by application, geography, and market size to highlight emerging pockets of opportunity. With a transparent methodology based on hundreds of bottom-up qualitative and quantitative market inputs, this study forecast offers a highly nuanced view of the current state and future trajectory in the global Cold Pressed Carrot Juice.

The global Cold Pressed Carrot Juice market size is projected to grow from US\$ million in 2022 to US\$ million in 2029; it is expected to grow at a CAGR of % from 2023 to 2029.

United States market for Cold Pressed Carrot Juice is estimated to increase from US\$ million in 2022 to US\$ million by 2029, at a CAGR of % from 2023 through 2029.

China market for Cold Pressed Carrot Juice is estimated to increase from US\$ million in 2022 to US\$ million by 2029, at a CAGR of % from 2023 through 2029.

Europe market for Cold Pressed Carrot Juice is estimated to increase from US\$ million in 2022 to US\$ million by 2029, at a CAGR of % from 2023 through 2029.

Global key Cold Pressed Carrot Juice players cover The Naked Juice, Hain BluePrint, Evolution Fresh, Suja, Liquiteria, Hoogesteger, Juice Generation, Pressed Juicery and Rakyan Beverages, etc. In terms of revenue, the global two largest companies occupied for a share nearly % in 2022.

This report presents a comprehensive overview, market shares, and growth opportunities of Cold Pressed Carrot Juice market by product type, application, key manufacturers and key regions and countries.

Market Segmentation:

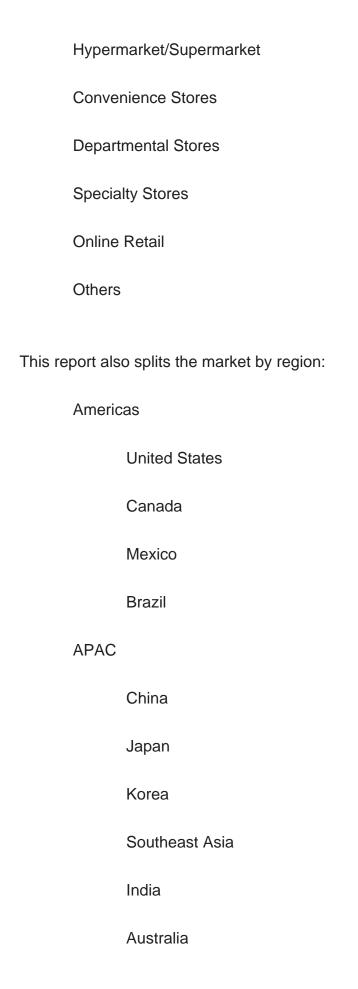
Segmentation by type

Organic Juices

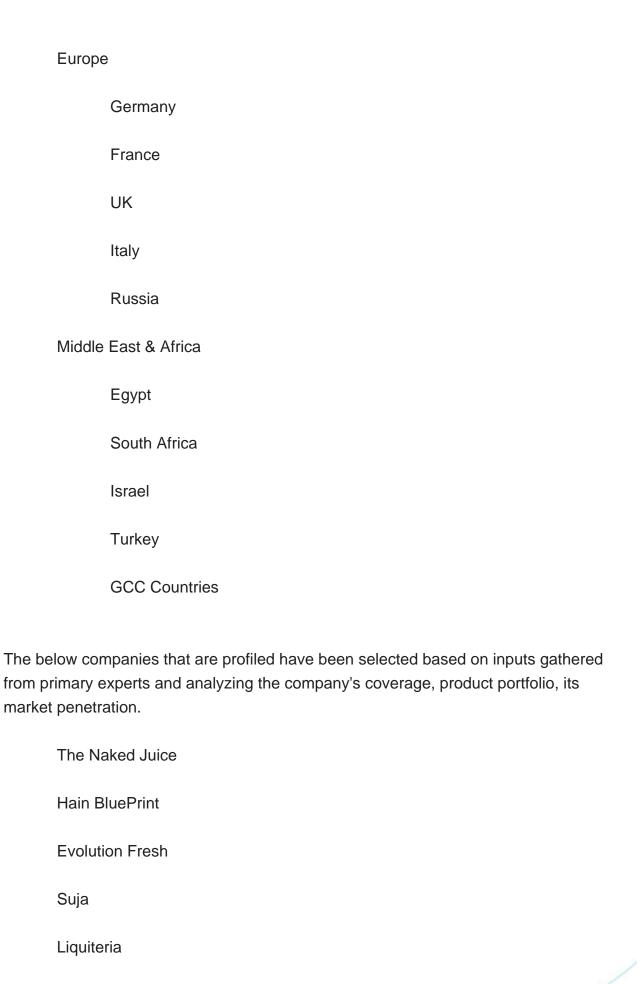
Conventional Juices

Segmentation by application

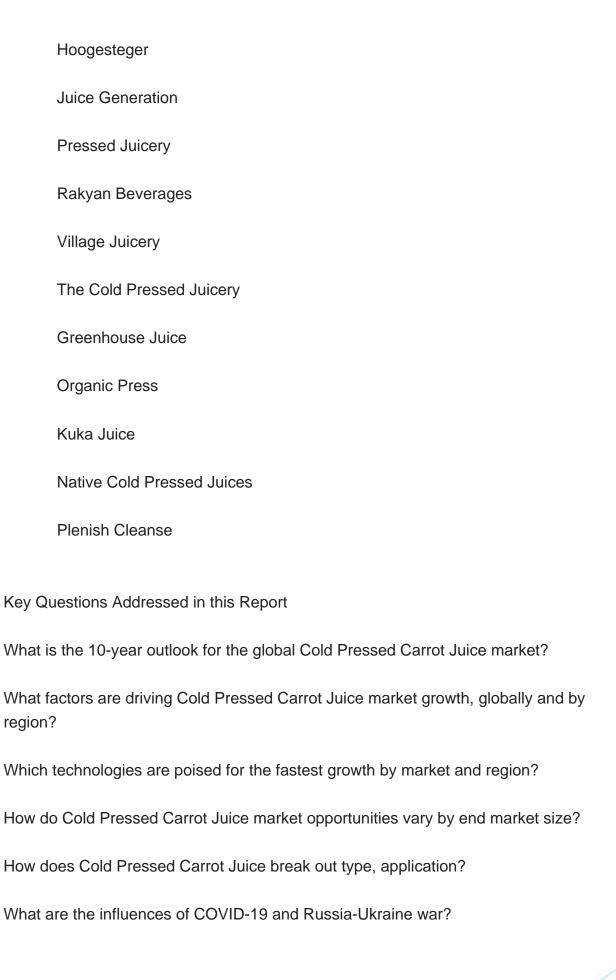














Contents

1 SCOPE OF THE REPORT

- 1.1 Market Introduction
- 1.2 Years Considered
- 1.3 Research Objectives
- 1.4 Market Research Methodology
- 1.5 Research Process and Data Source
- 1.6 Economic Indicators
- 1.7 Currency Considered
- 1.8 Market Estimation Caveats

2 EXECUTIVE SUMMARY

- 2.1 World Market Overview
 - 2.1.1 Global Cold Pressed Carrot Juice Annual Sales 2018-2029
- 2.1.2 World Current & Future Analysis for Cold Pressed Carrot Juice by Geographic Region, 2018, 2022 & 2029
- 2.1.3 World Current & Future Analysis for Cold Pressed Carrot Juice by Country/Region, 2018, 2022 & 2029
- 2.2 Cold Pressed Carrot Juice Segment by Type
 - 2.2.1 Organic Juices
- 2.2.2 Conventional Juices
- 2.3 Cold Pressed Carrot Juice Sales by Type
 - 2.3.1 Global Cold Pressed Carrot Juice Sales Market Share by Type (2018-2023)
- 2.3.2 Global Cold Pressed Carrot Juice Revenue and Market Share by Type (2018-2023)
- 2.3.3 Global Cold Pressed Carrot Juice Sale Price by Type (2018-2023)
- 2.4 Cold Pressed Carrot Juice Segment by Application
 - 2.4.1 Hypermarket/Supermarket
 - 2.4.2 Convenience Stores
 - 2.4.3 Departmental Stores
 - 2.4.4 Specialty Stores
 - 2.4.5 Online Retail
 - 2.4.6 Others
- 2.5 Cold Pressed Carrot Juice Sales by Application
- 2.5.1 Global Cold Pressed Carrot Juice Sale Market Share by Application (2018-2023)
- 2.5.2 Global Cold Pressed Carrot Juice Revenue and Market Share by Application



(2018-2023)

2.5.3 Global Cold Pressed Carrot Juice Sale Price by Application (2018-2023)

3 GLOBAL COLD PRESSED CARROT JUICE BY COMPANY

- 3.1 Global Cold Pressed Carrot Juice Breakdown Data by Company
- 3.1.1 Global Cold Pressed Carrot Juice Annual Sales by Company (2018-2023)
- 3.1.2 Global Cold Pressed Carrot Juice Sales Market Share by Company (2018-2023)
- 3.2 Global Cold Pressed Carrot Juice Annual Revenue by Company (2018-2023)
 - 3.2.1 Global Cold Pressed Carrot Juice Revenue by Company (2018-2023)
- 3.2.2 Global Cold Pressed Carrot Juice Revenue Market Share by Company (2018-2023)
- 3.3 Global Cold Pressed Carrot Juice Sale Price by Company
- 3.4 Key Manufacturers Cold Pressed Carrot Juice Producing Area Distribution, Sales Area, Product Type
- 3.4.1 Key Manufacturers Cold Pressed Carrot Juice Product Location Distribution
- 3.4.2 Players Cold Pressed Carrot Juice Products Offered
- 3.5 Market Concentration Rate Analysis
 - 3.5.1 Competition Landscape Analysis
 - 3.5.2 Concentration Ratio (CR3, CR5 and CR10) & (2018-2023)
- 3.6 New Products and Potential Entrants
- 3.7 Mergers & Acquisitions, Expansion

4 WORLD HISTORIC REVIEW FOR COLD PRESSED CARROT JUICE BY GEOGRAPHIC REGION

- 4.1 World Historic Cold Pressed Carrot Juice Market Size by Geographic Region (2018-2023)
- 4.1.1 Global Cold Pressed Carrot Juice Annual Sales by Geographic Region (2018-2023)
- 4.1.2 Global Cold Pressed Carrot Juice Annual Revenue by Geographic Region (2018-2023)
- 4.2 World Historic Cold Pressed Carrot Juice Market Size by Country/Region (2018-2023)
 - 4.2.1 Global Cold Pressed Carrot Juice Annual Sales by Country/Region (2018-2023)
- 4.2.2 Global Cold Pressed Carrot Juice Annual Revenue by Country/Region (2018-2023)
- 4.3 Americas Cold Pressed Carrot Juice Sales Growth
- 4.4 APAC Cold Pressed Carrot Juice Sales Growth



- 4.5 Europe Cold Pressed Carrot Juice Sales Growth
- 4.6 Middle East & Africa Cold Pressed Carrot Juice Sales Growth

5 AMERICAS

- 5.1 Americas Cold Pressed Carrot Juice Sales by Country
 - 5.1.1 Americas Cold Pressed Carrot Juice Sales by Country (2018-2023)
 - 5.1.2 Americas Cold Pressed Carrot Juice Revenue by Country (2018-2023)
- 5.2 Americas Cold Pressed Carrot Juice Sales by Type
- 5.3 Americas Cold Pressed Carrot Juice Sales by Application
- 5.4 United States
- 5.5 Canada
- 5.6 Mexico
- 5.7 Brazil

6 APAC

- 6.1 APAC Cold Pressed Carrot Juice Sales by Region
 - 6.1.1 APAC Cold Pressed Carrot Juice Sales by Region (2018-2023)
 - 6.1.2 APAC Cold Pressed Carrot Juice Revenue by Region (2018-2023)
- 6.2 APAC Cold Pressed Carrot Juice Sales by Type
- 6.3 APAC Cold Pressed Carrot Juice Sales by Application
- 6.4 China
- 6.5 Japan
- 6.6 South Korea
- 6.7 Southeast Asia
- 6.8 India
- 6.9 Australia
- 6.10 China Taiwan

7 EUROPE

- 7.1 Europe Cold Pressed Carrot Juice by Country
- 7.1.1 Europe Cold Pressed Carrot Juice Sales by Country (2018-2023)
- 7.1.2 Europe Cold Pressed Carrot Juice Revenue by Country (2018-2023)
- 7.2 Europe Cold Pressed Carrot Juice Sales by Type
- 7.3 Europe Cold Pressed Carrot Juice Sales by Application
- 7.4 Germany
- 7.5 France



- 7.6 UK
- 7.7 Italy
- 7.8 Russia

8 MIDDLE EAST & AFRICA

- 8.1 Middle East & Africa Cold Pressed Carrot Juice by Country
 - 8.1.1 Middle East & Africa Cold Pressed Carrot Juice Sales by Country (2018-2023)
- 8.1.2 Middle East & Africa Cold Pressed Carrot Juice Revenue by Country (2018-2023)
- 8.2 Middle East & Africa Cold Pressed Carrot Juice Sales by Type
- 8.3 Middle East & Africa Cold Pressed Carrot Juice Sales by Application
- 8.4 Egypt
- 8.5 South Africa
- 8.6 Israel
- 8.7 Turkey
- 8.8 GCC Countries

9 MARKET DRIVERS, CHALLENGES AND TRENDS

- 9.1 Market Drivers & Growth Opportunities
- 9.2 Market Challenges & Risks
- 9.3 Industry Trends

10 MANUFACTURING COST STRUCTURE ANALYSIS

- 10.1 Raw Material and Suppliers
- 10.2 Manufacturing Cost Structure Analysis of Cold Pressed Carrot Juice
- 10.3 Manufacturing Process Analysis of Cold Pressed Carrot Juice
- 10.4 Industry Chain Structure of Cold Pressed Carrot Juice

11 MARKETING, DISTRIBUTORS AND CUSTOMER

- 11.1 Sales Channel
 - 11.1.1 Direct Channels
 - 11.1.2 Indirect Channels
- 11.2 Cold Pressed Carrot Juice Distributors
- 11.3 Cold Pressed Carrot Juice Customer



12 WORLD FORECAST REVIEW FOR COLD PRESSED CARROT JUICE BY GEOGRAPHIC REGION

- 12.1 Global Cold Pressed Carrot Juice Market Size Forecast by Region
 - 12.1.1 Global Cold Pressed Carrot Juice Forecast by Region (2024-2029)
- 12.1.2 Global Cold Pressed Carrot Juice Annual Revenue Forecast by Region (2024-2029)
- 12.2 Americas Forecast by Country
- 12.3 APAC Forecast by Region
- 12.4 Europe Forecast by Country
- 12.5 Middle East & Africa Forecast by Country
- 12.6 Global Cold Pressed Carrot Juice Forecast by Type
- 12.7 Global Cold Pressed Carrot Juice Forecast by Application

13 KEY PLAYERS ANALYSIS

- 13.1 The Naked Juice
 - 13.1.1 The Naked Juice Company Information
- 13.1.2 The Naked Juice Cold Pressed Carrot Juice Product Portfolios and Specifications
- 13.1.3 The Naked Juice Cold Pressed Carrot Juice Sales, Revenue, Price and Gross Margin (2018-2023)
 - 13.1.4 The Naked Juice Main Business Overview
 - 13.1.5 The Naked Juice Latest Developments
- 13.2 Hain BluePrint
 - 13.2.1 Hain BluePrint Company Information
 - 13.2.2 Hain BluePrint Cold Pressed Carrot Juice Product Portfolios and Specifications
- 13.2.3 Hain BluePrint Cold Pressed Carrot Juice Sales, Revenue, Price and Gross Margin (2018-2023)
 - 13.2.4 Hain BluePrint Main Business Overview
 - 13.2.5 Hain BluePrint Latest Developments
- 13.3 Evolution Fresh
 - 13.3.1 Evolution Fresh Company Information
- 13.3.2 Evolution Fresh Cold Pressed Carrot Juice Product Portfolios and Specifications
- 13.3.3 Evolution Fresh Cold Pressed Carrot Juice Sales, Revenue, Price and Gross Margin (2018-2023)
 - 13.3.4 Evolution Fresh Main Business Overview
 - 13.3.5 Evolution Fresh Latest Developments



- 13.4 Suja
- 13.4.1 Suja Company Information
- 13.4.2 Suja Cold Pressed Carrot Juice Product Portfolios and Specifications
- 13.4.3 Suja Cold Pressed Carrot Juice Sales, Revenue, Price and Gross Margin (2018-2023)
 - 13.4.4 Suja Main Business Overview
 - 13.4.5 Suja Latest Developments
- 13.5 Liquiteria
 - 13.5.1 Liquiteria Company Information
 - 13.5.2 Liquiteria Cold Pressed Carrot Juice Product Portfolios and Specifications
- 13.5.3 Liquiteria Cold Pressed Carrot Juice Sales, Revenue, Price and Gross Margin (2018-2023)
 - 13.5.4 Liquiteria Main Business Overview
 - 13.5.5 Liquiteria Latest Developments
- 13.6 Hoogesteger
 - 13.6.1 Hoogesteger Company Information
- 13.6.2 Hoogesteger Cold Pressed Carrot Juice Product Portfolios and Specifications
- 13.6.3 Hoogesteger Cold Pressed Carrot Juice Sales, Revenue, Price and Gross Margin (2018-2023)
 - 13.6.4 Hoogesteger Main Business Overview
 - 13.6.5 Hoogesteger Latest Developments
- 13.7 Juice Generation
 - 13.7.1 Juice Generation Company Information
- 13.7.2 Juice Generation Cold Pressed Carrot Juice Product Portfolios and

Specifications

- 13.7.3 Juice Generation Cold Pressed Carrot Juice Sales, Revenue, Price and Gross Margin (2018-2023)
 - 13.7.4 Juice Generation Main Business Overview
 - 13.7.5 Juice Generation Latest Developments
- 13.8 Pressed Juicery
 - 13.8.1 Pressed Juicery Company Information
 - 13.8.2 Pressed Juicery Cold Pressed Carrot Juice Product Portfolios and

Specifications

- 13.8.3 Pressed Juicery Cold Pressed Carrot Juice Sales, Revenue, Price and Gross Margin (2018-2023)
 - 13.8.4 Pressed Juicery Main Business Overview
 - 13.8.5 Pressed Juicery Latest Developments
- 13.9 Rakyan Beverages
 - 13.9.1 Rakyan Beverages Company Information



- 13.9.2 Rakyan Beverages Cold Pressed Carrot Juice Product Portfolios and Specifications
- 13.9.3 Rakyan Beverages Cold Pressed Carrot Juice Sales, Revenue, Price and Gross Margin (2018-2023)
 - 13.9.4 Rakyan Beverages Main Business Overview
 - 13.9.5 Rakyan Beverages Latest Developments
- 13.10 Village Juicery
 - 13.10.1 Village Juicery Company Information
- 13.10.2 Village Juicery Cold Pressed Carrot Juice Product Portfolios and Specifications
- 13.10.3 Village Juicery Cold Pressed Carrot Juice Sales, Revenue, Price and Gross Margin (2018-2023)
 - 13.10.4 Village Juicery Main Business Overview
 - 13.10.5 Village Juicery Latest Developments
- 13.11 The Cold Pressed Juicery
 - 13.11.1 The Cold Pressed Juicery Company Information
- 13.11.2 The Cold Pressed Juicery Cold Pressed Carrot Juice Product Portfolios and Specifications
- 13.11.3 The Cold Pressed Juicery Cold Pressed Carrot Juice Sales, Revenue, Price and Gross Margin (2018-2023)
 - 13.11.4 The Cold Pressed Juicery Main Business Overview
 - 13.11.5 The Cold Pressed Juicery Latest Developments
- 13.12 Greenhouse Juice
 - 13.12.1 Greenhouse Juice Company Information
- 13.12.2 Greenhouse Juice Cold Pressed Carrot Juice Product Portfolios and Specifications
- 13.12.3 Greenhouse Juice Cold Pressed Carrot Juice Sales, Revenue, Price and Gross Margin (2018-2023)
 - 13.12.4 Greenhouse Juice Main Business Overview
 - 13.12.5 Greenhouse Juice Latest Developments
- 13.13 Organic Press
 - 13.13.1 Organic Press Company Information
- 13.13.2 Organic Press Cold Pressed Carrot Juice Product Portfolios and Specifications
- 13.13.3 Organic Press Cold Pressed Carrot Juice Sales, Revenue, Price and Gross Margin (2018-2023)
 - 13.13.4 Organic Press Main Business Overview
 - 13.13.5 Organic Press Latest Developments
- 13.14 Kuka Juice



- 13.14.1 Kuka Juice Company Information
- 13.14.2 Kuka Juice Cold Pressed Carrot Juice Product Portfolios and Specifications
- 13.14.3 Kuka Juice Cold Pressed Carrot Juice Sales, Revenue, Price and Gross Margin (2018-2023)
 - 13.14.4 Kuka Juice Main Business Overview
 - 13.14.5 Kuka Juice Latest Developments
- 13.15 Native Cold Pressed Juices
 - 13.15.1 Native Cold Pressed Juices Company Information
- 13.15.2 Native Cold Pressed Juices Cold Pressed Carrot Juice Product Portfolios and Specifications
- 13.15.3 Native Cold Pressed Juices Cold Pressed Carrot Juice Sales, Revenue, Price and Gross Margin (2018-2023)
 - 13.15.4 Native Cold Pressed Juices Main Business Overview
 - 13.15.5 Native Cold Pressed Juices Latest Developments
- 13.16 Plenish Cleanse
 - 13.16.1 Plenish Cleanse Company Information
- 13.16.2 Plenish Cleanse Cold Pressed Carrot Juice Product Portfolios and Specifications
- 13.16.3 Plenish Cleanse Cold Pressed Carrot Juice Sales, Revenue, Price and Gross Margin (2018-2023)
 - 13.16.4 Plenish Cleanse Main Business Overview
 - 13.16.5 Plenish Cleanse Latest Developments

14 RESEARCH FINDINGS AND CONCLUSION



List Of Tables

LIST OF TABLES

- Table 1. Cold Pressed Carrot Juice Annual Sales CAGR by Geographic Region (2018, 2022 & 2029) & (\$ millions)
- Table 2. Cold Pressed Carrot Juice Annual Sales CAGR by Country/Region (2018, 2022 & 2029) & (\$ millions)
- Table 3. Major Players of Organic Juices
- Table 4. Major Players of Conventional Juices
- Table 5. Global Cold Pressed Carrot Juice Sales by Type (2018-2023) & (K MT)
- Table 6. Global Cold Pressed Carrot Juice Sales Market Share by Type (2018-2023)
- Table 7. Global Cold Pressed Carrot Juice Revenue by Type (2018-2023) & (\$ million)
- Table 8. Global Cold Pressed Carrot Juice Revenue Market Share by Type (2018-2023)
- Table 9. Global Cold Pressed Carrot Juice Sale Price by Type (2018-2023) & (USD/MT)
- Table 10. Global Cold Pressed Carrot Juice Sales by Application (2018-2023) & (K MT)
- Table 11. Global Cold Pressed Carrot Juice Sales Market Share by Application (2018-2023)
- Table 12. Global Cold Pressed Carrot Juice Revenue by Application (2018-2023)
- Table 13. Global Cold Pressed Carrot Juice Revenue Market Share by Application (2018-2023)
- Table 14. Global Cold Pressed Carrot Juice Sale Price by Application (2018-2023) & (USD/MT)
- Table 15. Global Cold Pressed Carrot Juice Sales by Company (2018-2023) & (K MT)
- Table 16. Global Cold Pressed Carrot Juice Sales Market Share by Company (2018-2023)
- Table 17. Global Cold Pressed Carrot Juice Revenue by Company (2018-2023) (\$ Millions)
- Table 18. Global Cold Pressed Carrot Juice Revenue Market Share by Company (2018-2023)
- Table 19. Global Cold Pressed Carrot Juice Sale Price by Company (2018-2023) & (USD/MT)
- Table 20. Key Manufacturers Cold Pressed Carrot Juice Producing Area Distribution and Sales Area
- Table 21. Players Cold Pressed Carrot Juice Products Offered
- Table 22. Cold Pressed Carrot Juice Concentration Ratio (CR3, CR5 and CR10) & (2018-2023)
- Table 23. New Products and Potential Entrants
- Table 24. Mergers & Acquisitions, Expansion



- Table 25. Global Cold Pressed Carrot Juice Sales by Geographic Region (2018-2023) & (K MT)
- Table 26. Global Cold Pressed Carrot Juice Sales Market Share Geographic Region (2018-2023)
- Table 27. Global Cold Pressed Carrot Juice Revenue by Geographic Region (2018-2023) & (\$ millions)
- Table 28. Global Cold Pressed Carrot Juice Revenue Market Share by Geographic Region (2018-2023)
- Table 29. Global Cold Pressed Carrot Juice Sales by Country/Region (2018-2023) & (K MT)
- Table 30. Global Cold Pressed Carrot Juice Sales Market Share by Country/Region (2018-2023)
- Table 31. Global Cold Pressed Carrot Juice Revenue by Country/Region (2018-2023) & (\$ millions)
- Table 32. Global Cold Pressed Carrot Juice Revenue Market Share by Country/Region (2018-2023)
- Table 33. Americas Cold Pressed Carrot Juice Sales by Country (2018-2023) & (K MT)
- Table 34. Americas Cold Pressed Carrot Juice Sales Market Share by Country (2018-2023)
- Table 35. Americas Cold Pressed Carrot Juice Revenue by Country (2018-2023) & (\$ Millions)
- Table 36. Americas Cold Pressed Carrot Juice Revenue Market Share by Country (2018-2023)
- Table 37. Americas Cold Pressed Carrot Juice Sales by Type (2018-2023) & (K MT)
- Table 38. Americas Cold Pressed Carrot Juice Sales by Application (2018-2023) & (K MT)
- Table 39. APAC Cold Pressed Carrot Juice Sales by Region (2018-2023) & (K MT)
- Table 40. APAC Cold Pressed Carrot Juice Sales Market Share by Region (2018-2023)
- Table 41. APAC Cold Pressed Carrot Juice Revenue by Region (2018-2023) & (\$ Millions)
- Table 42. APAC Cold Pressed Carrot Juice Revenue Market Share by Region (2018-2023)
- Table 43. APAC Cold Pressed Carrot Juice Sales by Type (2018-2023) & (K MT)
- Table 44. APAC Cold Pressed Carrot Juice Sales by Application (2018-2023) & (K MT)
- Table 45. Europe Cold Pressed Carrot Juice Sales by Country (2018-2023) & (K MT)
- Table 46. Europe Cold Pressed Carrot Juice Sales Market Share by Country (2018-2023)
- Table 47. Europe Cold Pressed Carrot Juice Revenue by Country (2018-2023) & (\$ Millions)



Table 48. Europe Cold Pressed Carrot Juice Revenue Market Share by Country (2018-2023)

Table 49. Europe Cold Pressed Carrot Juice Sales by Type (2018-2023) & (K MT)

Table 50. Europe Cold Pressed Carrot Juice Sales by Application (2018-2023) & (K MT)

Table 51. Middle East & Africa Cold Pressed Carrot Juice Sales by Country (2018-2023) & (K MT)

Table 52. Middle East & Africa Cold Pressed Carrot Juice Sales Market Share by Country (2018-2023)

Table 53. Middle East & Africa Cold Pressed Carrot Juice Revenue by Country (2018-2023) & (\$ Millions)

Table 54. Middle East & Africa Cold Pressed Carrot Juice Revenue Market Share by Country (2018-2023)

Table 55. Middle East & Africa Cold Pressed Carrot Juice Sales by Type (2018-2023) & (K MT)

Table 56. Middle East & Africa Cold Pressed Carrot Juice Sales by Application (2018-2023) & (K MT)

Table 57. Key Market Drivers & Growth Opportunities of Cold Pressed Carrot Juice

Table 58. Key Market Challenges & Risks of Cold Pressed Carrot Juice

Table 59. Key Industry Trends of Cold Pressed Carrot Juice

Table 60. Cold Pressed Carrot Juice Raw Material

Table 61. Key Suppliers of Raw Materials

Table 62. Cold Pressed Carrot Juice Distributors List

Table 63. Cold Pressed Carrot Juice Customer List

Table 64. Global Cold Pressed Carrot Juice Sales Forecast by Region (2024-2029) & (K MT)

Table 65. Global Cold Pressed Carrot Juice Revenue Forecast by Region (2024-2029) & (\$ millions)

Table 66. Americas Cold Pressed Carrot Juice Sales Forecast by Country (2024-2029) & (K MT)

Table 67. Americas Cold Pressed Carrot Juice Revenue Forecast by Country (2024-2029) & (\$ millions)

Table 68. APAC Cold Pressed Carrot Juice Sales Forecast by Region (2024-2029) & (K MT)

Table 69. APAC Cold Pressed Carrot Juice Revenue Forecast by Region (2024-2029) & (\$ millions)

Table 70. Europe Cold Pressed Carrot Juice Sales Forecast by Country (2024-2029) & (K MT)

Table 71. Europe Cold Pressed Carrot Juice Revenue Forecast by Country (2024-2029) & (\$ millions)



Table 72. Middle East & Africa Cold Pressed Carrot Juice Sales Forecast by Country (2024-2029) & (K MT)

Table 73. Middle East & Africa Cold Pressed Carrot Juice Revenue Forecast by Country (2024-2029) & (\$ millions)

Table 74. Global Cold Pressed Carrot Juice Sales Forecast by Type (2024-2029) & (K MT)

Table 75. Global Cold Pressed Carrot Juice Revenue Forecast by Type (2024-2029) & (\$ Millions)

Table 76. Global Cold Pressed Carrot Juice Sales Forecast by Application (2024-2029) & (K MT)

Table 77. Global Cold Pressed Carrot Juice Revenue Forecast by Application (2024-2029) & (\$ Millions)

Table 78. The Naked Juice Basic Information, Cold Pressed Carrot Juice Manufacturing Base, Sales Area and Its Competitors

Table 79. The Naked Juice Cold Pressed Carrot Juice Product Portfolios and Specifications

Table 80. The Naked Juice Cold Pressed Carrot Juice Sales (K MT), Revenue (\$ Million), Price (USD/MT) and Gross Margin (2018-2023)

Table 81. The Naked Juice Main Business

Table 82. The Naked Juice Latest Developments

Table 83. Hain BluePrint Basic Information, Cold Pressed Carrot Juice Manufacturing Base, Sales Area and Its Competitors

Table 84. Hain BluePrint Cold Pressed Carrot Juice Product Portfolios and Specifications

Table 85. Hain BluePrint Cold Pressed Carrot Juice Sales (K MT), Revenue (\$ Million), Price (USD/MT) and Gross Margin (2018-2023)

Table 86. Hain BluePrint Main Business

Table 87. Hain BluePrint Latest Developments

Table 88. Evolution Fresh Basic Information, Cold Pressed Carrot Juice Manufacturing Base, Sales Area and Its Competitors

Table 89. Evolution Fresh Cold Pressed Carrot Juice Product Portfolios and Specifications

Table 90. Evolution Fresh Cold Pressed Carrot Juice Sales (K MT), Revenue (\$ Million), Price (USD/MT) and Gross Margin (2018-2023)

Table 91. Evolution Fresh Main Business

Table 92. Evolution Fresh Latest Developments

Table 93. Suja Basic Information, Cold Pressed Carrot Juice Manufacturing Base, Sales Area and Its Competitors

Table 94. Suja Cold Pressed Carrot Juice Product Portfolios and Specifications



Table 95. Suja Cold Pressed Carrot Juice Sales (K MT), Revenue (\$ Million), Price (USD/MT) and Gross Margin (2018-2023)

Table 96. Suja Main Business

Table 97. Suja Latest Developments

Table 98. Liquiteria Basic Information, Cold Pressed Carrot Juice Manufacturing Base, Sales Area and Its Competitors

Table 99. Liquiteria Cold Pressed Carrot Juice Product Portfolios and Specifications

Table 100. Liquiteria Cold Pressed Carrot Juice Sales (K MT), Revenue (\$ Million),

Price (USD/MT) and Gross Margin (2018-2023)

Table 101. Liquiteria Main Business

Table 102. Liquiteria Latest Developments

Table 103. Hoogesteger Basic Information, Cold Pressed Carrot Juice Manufacturing

Base, Sales Area and Its Competitors

Table 104. Hoogesteger Cold Pressed Carrot Juice Product Portfolios and Specifications

Table 105. Hoogesteger Cold Pressed Carrot Juice Sales (K MT), Revenue (\$ Million),

Price (USD/MT) and Gross Margin (2018-2023)

Table 106. Hoogesteger Main Business

Table 107. Hoogesteger Latest Developments

Table 108. Juice Generation Basic Information, Cold Pressed Carrot Juice

Manufacturing Base, Sales Area and Its Competitors

Table 109. Juice Generation Cold Pressed Carrot Juice Product Portfolios and Specifications

Table 110. Juice Generation Cold Pressed Carrot Juice Sales (K MT), Revenue (\$

Million), Price (USD/MT) and Gross Margin (2018-2023)

Table 111. Juice Generation Main Business

Table 112. Juice Generation Latest Developments

Table 113. Pressed Juicery Basic Information, Cold Pressed Carrot Juice Manufacturing

Base, Sales Area and Its Competitors

Table 114. Pressed Juicery Cold Pressed Carrot Juice Product Portfolios and Specifications

Table 115. Pressed Juicery Cold Pressed Carrot Juice Sales (K MT), Revenue (\$

Million), Price (USD/MT) and Gross Margin (2018-2023)

Table 116. Pressed Juicery Main Business

Table 117. Pressed Juicery Latest Developments

Table 118. Rakyan Beverages Basic Information, Cold Pressed Carrot Juice

Manufacturing Base, Sales Area and Its Competitors

Table 119. Rakyan Beverages Cold Pressed Carrot Juice Product Portfolios and Specifications



Table 120. Rakyan Beverages Cold Pressed Carrot Juice Sales (K MT), Revenue (\$

Million), Price (USD/MT) and Gross Margin (2018-2023)

Table 121. Rakyan Beverages Main Business

Table 122. Rakyan Beverages Latest Developments

Table 123. Village Juicery Basic Information, Cold Pressed Carrot Juice Manufacturing

Base, Sales Area and Its Competitors

Table 124. Village Juicery Cold Pressed Carrot Juice Product Portfolios and

Specifications

Table 125. Village Juicery Cold Pressed Carrot Juice Sales (K MT), Revenue (\$ Million),

Price (USD/MT) and Gross Margin (2018-2023)

Table 126. Village Juicery Main Business

Table 127. Village Juicery Latest Developments

Table 128. The Cold Pressed Juicery Basic Information, Cold Pressed Carrot Juice

Manufacturing Base, Sales Area and Its Competitors

Table 129. The Cold Pressed Juicery Cold Pressed Carrot Juice Product Portfolios and

Specifications

Table 130. The Cold Pressed Juicery Cold Pressed Carrot Juice Sales (K MT),

Revenue (\$ Million), Price (USD/MT) and Gross Margin (2018-2023)

Table 131. The Cold Pressed Juicery Main Business

Table 132. The Cold Pressed Juicery Latest Developments

Table 133. Greenhouse Juice Basic Information, Cold Pressed Carrot Juice

Manufacturing Base, Sales Area and Its Competitors

Table 134. Greenhouse Juice Cold Pressed Carrot Juice Product Portfolios and

Specifications

Table 135. Greenhouse Juice Cold Pressed Carrot Juice Sales (K MT), Revenue (\$

Million), Price (USD/MT) and Gross Margin (2018-2023)

Table 136. Greenhouse Juice Main Business

Table 137. Greenhouse Juice Latest Developments

Table 138. Organic Press Basic Information, Cold Pressed Carrot Juice Manufacturing

Base, Sales Area and Its Competitors

Table 139. Organic Press Cold Pressed Carrot Juice Product Portfolios and

Specifications

Table 140. Organic Press Cold Pressed Carrot Juice Sales (K MT), Revenue (\$ Million),

Price (USD/MT) and Gross Margin (2018-2023)

Table 141. Organic Press Main Business

Table 142. Organic Press Latest Developments

Table 143. Kuka Juice Basic Information, Cold Pressed Carrot Juice Manufacturing

Base, Sales Area and Its Competitors

Table 144. Kuka Juice Cold Pressed Carrot Juice Product Portfolios and Specifications



Table 145. Kuka Juice Cold Pressed Carrot Juice Sales (K MT), Revenue (\$ Million), Price (USD/MT) and Gross Margin (2018-2023)

Table 146. Kuka Juice Main Business

Table 147. Kuka Juice Latest Developments

Table 148. Native Cold Pressed Juices Basic Information, Cold Pressed Carrot Juice Manufacturing Base, Sales Area and Its Competitors

Table 149. Native Cold Pressed Juices Cold Pressed Carrot Juice Product Portfolios and Specifications

Table 150. Native Cold Pressed Juices Cold Pressed Carrot Juice Sales (K MT),

Revenue (\$ Million), Price (USD/MT) and Gross Margin (2018-2023)

Table 151. Native Cold Pressed Juices Main Business

Table 152. Native Cold Pressed Juices Latest Developments

Table 153. Plenish Cleanse Basic Information, Cold Pressed Carrot Juice

Manufacturing Base, Sales Area and Its Competitors

Table 154. Plenish Cleanse Cold Pressed Carrot Juice Product Portfolios and Specifications

Table 155. Plenish Cleanse Cold Pressed Carrot Juice Sales (K MT), Revenue (\$ Million), Price (USD/MT) and Gross Margin (2018-2023)

Table 156. Plenish Cleanse Main Business

Table 157. Plenish Cleanse Latest Developments



List Of Figures

LIST OF FIGURES

- Figure 1. Picture of Cold Pressed Carrot Juice
- Figure 2. Cold Pressed Carrot Juice Report Years Considered
- Figure 3. Research Objectives
- Figure 4. Research Methodology
- Figure 5. Research Process and Data Source
- Figure 6. Global Cold Pressed Carrot Juice Sales Growth Rate 2018-2029 (K MT)
- Figure 7. Global Cold Pressed Carrot Juice Revenue Growth Rate 2018-2029 (\$ Millions)
- Figure 8. Cold Pressed Carrot Juice Sales by Region (2018, 2022 & 2029) & (\$ Millions)
- Figure 9. Product Picture of Organic Juices
- Figure 10. Product Picture of Conventional Juices
- Figure 11. Global Cold Pressed Carrot Juice Sales Market Share by Type in 2022
- Figure 12. Global Cold Pressed Carrot Juice Revenue Market Share by Type (2018-2023)
- Figure 13. Cold Pressed Carrot Juice Consumed in Hypermarket/Supermarket
- Figure 14. Global Cold Pressed Carrot Juice Market: Hypermarket/Supermarket (2018-2023) & (K MT)
- Figure 15. Cold Pressed Carrot Juice Consumed in Convenience Stores
- Figure 16. Global Cold Pressed Carrot Juice Market: Convenience Stores (2018-2023) & (K MT)
- Figure 17. Cold Pressed Carrot Juice Consumed in Departmental Stores
- Figure 18. Global Cold Pressed Carrot Juice Market: Departmental Stores (2018-2023) & (K MT)
- Figure 19. Cold Pressed Carrot Juice Consumed in Specialty Stores
- Figure 20. Global Cold Pressed Carrot Juice Market: Specialty Stores (2018-2023) & (K MT)
- Figure 21. Cold Pressed Carrot Juice Consumed in Online Retail
- Figure 22. Global Cold Pressed Carrot Juice Market: Online Retail (2018-2023) & (K MT)
- Figure 23. Cold Pressed Carrot Juice Consumed in Others
- Figure 24. Global Cold Pressed Carrot Juice Market: Others (2018-2023) & (K MT)
- Figure 25. Global Cold Pressed Carrot Juice Sales Market Share by Application (2022)
- Figure 26. Global Cold Pressed Carrot Juice Revenue Market Share by Application in 2022
- Figure 27. Cold Pressed Carrot Juice Sales Market by Company in 2022 (K MT)



- Figure 28. Global Cold Pressed Carrot Juice Sales Market Share by Company in 2022
- Figure 29. Cold Pressed Carrot Juice Revenue Market by Company in 2022 (\$ Million)
- Figure 30. Global Cold Pressed Carrot Juice Revenue Market Share by Company in 2022
- Figure 31. Global Cold Pressed Carrot Juice Sales Market Share by Geographic Region (2018-2023)
- Figure 32. Global Cold Pressed Carrot Juice Revenue Market Share by Geographic Region in 2022
- Figure 33. Americas Cold Pressed Carrot Juice Sales 2018-2023 (K MT)
- Figure 34. Americas Cold Pressed Carrot Juice Revenue 2018-2023 (\$ Millions)
- Figure 35. APAC Cold Pressed Carrot Juice Sales 2018-2023 (K MT)
- Figure 36. APAC Cold Pressed Carrot Juice Revenue 2018-2023 (\$ Millions)
- Figure 37. Europe Cold Pressed Carrot Juice Sales 2018-2023 (K MT)
- Figure 38. Europe Cold Pressed Carrot Juice Revenue 2018-2023 (\$ Millions)
- Figure 39. Middle East & Africa Cold Pressed Carrot Juice Sales 2018-2023 (K MT)
- Figure 40. Middle East & Africa Cold Pressed Carrot Juice Revenue 2018-2023 (\$ Millions)
- Figure 41. Americas Cold Pressed Carrot Juice Sales Market Share by Country in 2022
- Figure 42. Americas Cold Pressed Carrot Juice Revenue Market Share by Country in 2022
- Figure 43. Americas Cold Pressed Carrot Juice Sales Market Share by Type (2018-2023)
- Figure 44. Americas Cold Pressed Carrot Juice Sales Market Share by Application (2018-2023)
- Figure 45. United States Cold Pressed Carrot Juice Revenue Growth 2018-2023 (\$ Millions)
- Figure 46. Canada Cold Pressed Carrot Juice Revenue Growth 2018-2023 (\$ Millions)
- Figure 47. Mexico Cold Pressed Carrot Juice Revenue Growth 2018-2023 (\$ Millions)
- Figure 48. Brazil Cold Pressed Carrot Juice Revenue Growth 2018-2023 (\$ Millions)
- Figure 49. APAC Cold Pressed Carrot Juice Sales Market Share by Region in 2022
- Figure 50. APAC Cold Pressed Carrot Juice Revenue Market Share by Regions in 2022
- Figure 51. APAC Cold Pressed Carrot Juice Sales Market Share by Type (2018-2023)
- Figure 52. APAC Cold Pressed Carrot Juice Sales Market Share by Application (2018-2023)
- Figure 53. China Cold Pressed Carrot Juice Revenue Growth 2018-2023 (\$ Millions)
- Figure 54. Japan Cold Pressed Carrot Juice Revenue Growth 2018-2023 (\$ Millions)
- Figure 55. South Korea Cold Pressed Carrot Juice Revenue Growth 2018-2023 (\$ Millions)
- Figure 56. Southeast Asia Cold Pressed Carrot Juice Revenue Growth 2018-2023 (\$



Millions)

- Figure 57. India Cold Pressed Carrot Juice Revenue Growth 2018-2023 (\$ Millions)
- Figure 58. Australia Cold Pressed Carrot Juice Revenue Growth 2018-2023 (\$ Millions)
- Figure 59. China Taiwan Cold Pressed Carrot Juice Revenue Growth 2018-2023 (\$ Millions)
- Figure 60. Europe Cold Pressed Carrot Juice Sales Market Share by Country in 2022
- Figure 61. Europe Cold Pressed Carrot Juice Revenue Market Share by Country in 2022
- Figure 62. Europe Cold Pressed Carrot Juice Sales Market Share by Type (2018-2023)
- Figure 63. Europe Cold Pressed Carrot Juice Sales Market Share by Application (2018-2023)
- Figure 64. Germany Cold Pressed Carrot Juice Revenue Growth 2018-2023 (\$ Millions)
- Figure 65. France Cold Pressed Carrot Juice Revenue Growth 2018-2023 (\$ Millions)
- Figure 66. UK Cold Pressed Carrot Juice Revenue Growth 2018-2023 (\$ Millions)
- Figure 67. Italy Cold Pressed Carrot Juice Revenue Growth 2018-2023 (\$ Millions)
- Figure 68. Russia Cold Pressed Carrot Juice Revenue Growth 2018-2023 (\$ Millions)
- Figure 69. Middle East & Africa Cold Pressed Carrot Juice Sales Market Share by Country in 2022
- Figure 70. Middle East & Africa Cold Pressed Carrot Juice Revenue Market Share by Country in 2022
- Figure 71. Middle East & Africa Cold Pressed Carrot Juice Sales Market Share by Type (2018-2023)
- Figure 72. Middle East & Africa Cold Pressed Carrot Juice Sales Market Share by Application (2018-2023)
- Figure 73. Egypt Cold Pressed Carrot Juice Revenue Growth 2018-2023 (\$ Millions)
- Figure 74. South Africa Cold Pressed Carrot Juice Revenue Growth 2018-2023 (\$ Millions)
- Figure 75. Israel Cold Pressed Carrot Juice Revenue Growth 2018-2023 (\$ Millions)
- Figure 76. Turkey Cold Pressed Carrot Juice Revenue Growth 2018-2023 (\$ Millions)
- Figure 77. GCC Country Cold Pressed Carrot Juice Revenue Growth 2018-2023 (\$ Millions)
- Figure 78. Manufacturing Cost Structure Analysis of Cold Pressed Carrot Juice in 2022
- Figure 79. Manufacturing Process Analysis of Cold Pressed Carrot Juice
- Figure 80. Industry Chain Structure of Cold Pressed Carrot Juice
- Figure 81. Channels of Distribution
- Figure 82. Global Cold Pressed Carrot Juice Sales Market Forecast by Region (2024-2029)
- Figure 83. Global Cold Pressed Carrot Juice Revenue Market Share Forecast by Region (2024-2029)



Figure 84. Global Cold Pressed Carrot Juice Sales Market Share Forecast by Type (2024-2029)

Figure 85. Global Cold Pressed Carrot Juice Revenue Market Share Forecast by Type (2024-2029)

Figure 86. Global Cold Pressed Carrot Juice Sales Market Share Forecast by Application (2024-2029)

Figure 87. Global Cold Pressed Carrot Juice Revenue Market Share Forecast by Application (2024-2029)



I would like to order

Product name: Global Cold Pressed Carrot Juice Market Growth 2023-2029

Product link: https://marketpublishers.com/r/G09B274561C6EN.html

Price: US\$ 3,660.00 (Single User License / Electronic Delivery)

If you want to order Corporate License or Hard Copy, please, contact our Customer

Service:

info@marketpublishers.com

Payment

To pay by Credit Card (Visa, MasterCard, American Express, PayPal), please, click button on product page https://marketpublishers.com/r/G09B274561C6EN.html

To pay by Wire Transfer, please, fill in your contact details in the form below:

First name:	
Last name:	
Email:	
Company:	
Address:	
City:	
Zip code:	
Country:	
Tel:	
Fax:	
Your message:	
	**All fields are required
	Custumer signature

Please, note that by ordering from marketpublishers.com you are agreeing to our Terms & Conditions at https://marketpublishers.com/docs/terms.html

To place an order via fax simply print this form, fill in the information below and fax the completed form to +44 20 7900 3970