

Global Cocoa Extracts Market Growth 2022-2028

https://marketpublishers.com/r/G6DEEADF7EE9EN.html

Date: January 2022

Pages: 95

Price: US\$ 3,660.00 (Single User License)

ID: G6DEEADF7EE9EN

Abstracts

The report requires updating with new data and is sent in 48 hours after order is placed.

As the global economy mends, the 2021 growth of Cocoa Extracts will have significant change from previous year. According to our (LP Information) latest study, the global Cocoa Extracts market size is USD million in 2022 from USD million in 2021, with a change of % between 2021 and 2022. The global Cocoa Extracts market size will reach USD million in 2028, growing at a CAGR of % over the analysis period.

The United States Cocoa Extracts market is expected at value of US\$ million in 2021 and grow at approximately % CAGR during review period. China constitutes a % market for the global Cocoa Extracts market, reaching US\$ million by the year 2028. As for the Europe Cocoa Extracts landscape, Germany is projected to reach US\$ million by 2028 trailing a CAGR of % over the forecast period. In APAC, the growth rates of other notable markets (Japan and South Korea) are projected to be at % and % respectively for the next 5-year period.

Global main Cocoa Extracts players cover Phytoextract Pvt.Ltd, Bioriginal Food & Science Corporation, CPC Ingredients, and Tharakan and Company, etc. In terms of revenue, the global largest two companies occupy a share nearly % in 2021.

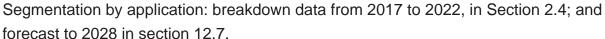
This report presents a comprehensive overview, market shares, and growth opportunities of Cocoa Extracts market by product type, application, key manufacturers and key regions and countries.

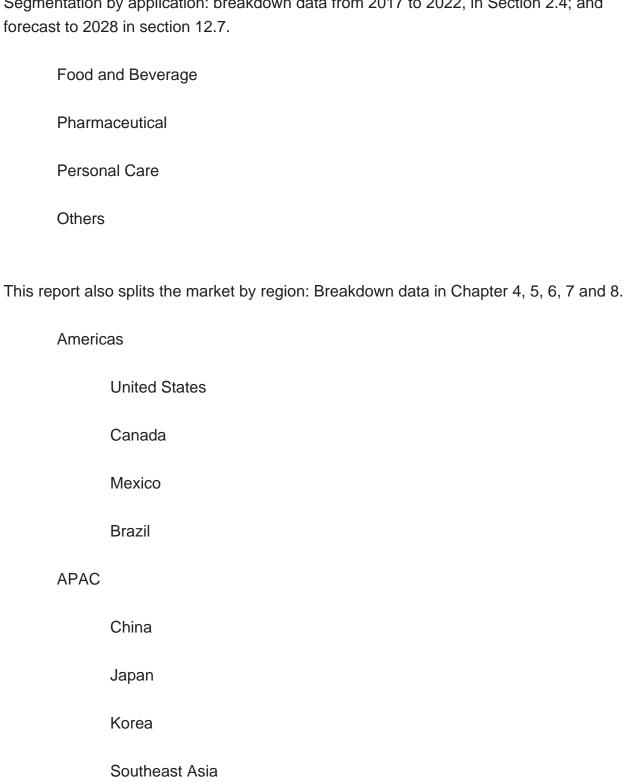
Segmentation by type: breakdown data from 2017 to 2022, in Section 2.3; and forecast to 2028 in section 12.6

Powder



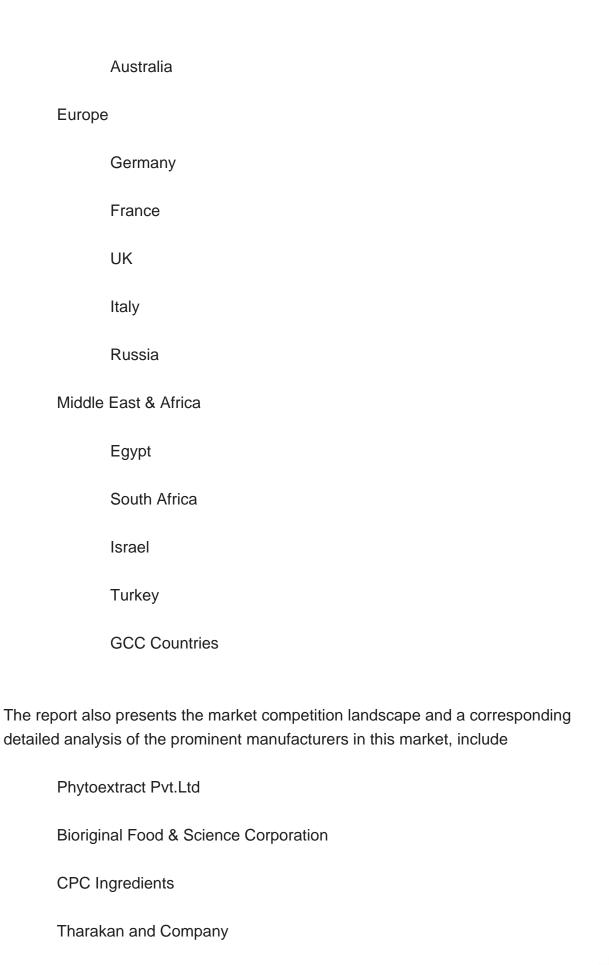
Liquid





India









van Aroma	Van	Aroma
-----------	-----	-------

The Green Labs

Cyvex Nutrition

John Aromas

Haldin



Contents

1 SCOPE OF THE REPORT

- 1.1 Market Introduction
- 1.2 Years Considered
- 1.3 Research Objectives
- 1.4 Market Research Methodology
- 1.5 Research Process and Data Source
- 1.6 Economic Indicators
- 1.7 Currency Considered

2 EXECUTIVE SUMMARY

- 2.1 World Market Overview
 - 2.1.1 Global Cocoa Extracts Annual Sales 2017-2028
- 2.1.2 World Current & Future Analysis for Cocoa Extracts by Geographic Region,
- 2017, 2022 & 2028
- 2.1.3 World Current & Future Analysis for Cocoa Extracts by Country/Region, 2017, 2022 & 2028
- 2.2 Cocoa Extracts Segment by Type
 - 2.2.1 Powder
 - 2.2.2 Liquid
- 2.3 Cocoa Extracts Sales by Type
 - 2.3.1 Global Cocoa Extracts Sales Market Share by Type (2017-2022)
 - 2.3.2 Global Cocoa Extracts Revenue and Market Share by Type (2017-2022)
 - 2.3.3 Global Cocoa Extracts Sale Price by Type (2017-2022)
- 2.4 Cocoa Extracts Segment by Application
 - 2.4.1 Food and Beverage
 - 2.4.2 Pharmaceutical
 - 2.4.3 Personal Care
 - 2.4.4 Others
- 2.5 Cocoa Extracts Sales by Application
 - 2.5.1 Global Cocoa Extracts Sale Market Share by Application (2017-2022)
 - 2.5.2 Global Cocoa Extracts Revenue and Market Share by Application (2017-2022)
 - 2.5.3 Global Cocoa Extracts Sale Price by Application (2017-2022)

3 GLOBAL COCOA EXTRACTS BY COMPANY



- 3.1 Global Cocoa Extracts Breakdown Data by Company
 - 3.1.1 Global Cocoa Extracts Annual Sales by Company (2020-2022)
 - 3.1.2 Global Cocoa Extracts Sales Market Share by Company (2020-2022)
- 3.2 Global Cocoa Extracts Annual Revenue by Company (2020-2022)
 - 3.2.1 Global Cocoa Extracts Revenue by Company (2020-2022)
 - 3.2.2 Global Cocoa Extracts Revenue Market Share by Company (2020-2022)
- 3.3 Global Cocoa Extracts Sale Price by Company
- 3.4 Key Manufacturers Cocoa Extracts Producing Area Distribution, Sales Area, Product Type
 - 3.4.1 Key Manufacturers Cocoa Extracts Product Location Distribution
 - 3.4.2 Players Cocoa Extracts Products Offered
- 3.5 Market Concentration Rate Analysis
 - 3.5.1 Competition Landscape Analysis
 - 3.5.2 Concentration Ratio (CR3, CR5 and CR10) & (2020-2022)
- 3.6 New Products and Potential Entrants
- 3.7 Mergers & Acquisitions, Expansion

4 WORLD HISTORIC REVIEW FOR COCOA EXTRACTS BY GEOGRAPHIC REGION

- 4.1 World Historic Cocoa Extracts Market Size by Geographic Region (2017-2022)
 - 4.1.1 Global Cocoa Extracts Annual Sales by Geographic Region (2017-2022)
 - 4.1.2 Global Cocoa Extracts Annual Revenue by Geographic Region
- 4.2 World Historic Cocoa Extracts Market Size by Country/Region (2017-2022)
- 4.2.1 Global Cocoa Extracts Annual Sales by Country/Region (2017-2022)
- 4.2.2 Global Cocoa Extracts Annual Revenue by Country/Region
- 4.3 Americas Cocoa Extracts Sales Growth
- 4.4 APAC Cocoa Extracts Sales Growth
- 4.5 Europe Cocoa Extracts Sales Growth
- 4.6 Middle East & Africa Cocoa Extracts Sales Growth

5 AMERICAS

- 5.1 Americas Cocoa Extracts Sales by Country
 - 5.1.1 Americas Cocoa Extracts Sales by Country (2017-2022)
 - 5.1.2 Americas Cocoa Extracts Revenue by Country (2017-2022)
- 5.2 Americas Cocoa Extracts Sales by Type
- 5.3 Americas Cocoa Extracts Sales by Application
- 5.4 United States
- 5.5 Canada



- 5.6 Mexico
- 5.7 Brazil

6 APAC

- 6.1 APAC Cocoa Extracts Sales by Region
 - 6.1.1 APAC Cocoa Extracts Sales by Region (2017-2022)
 - 6.1.2 APAC Cocoa Extracts Revenue by Region (2017-2022)
- 6.2 APAC Cocoa Extracts Sales by Type
- 6.3 APAC Cocoa Extracts Sales by Application
- 6.4 China
- 6.5 Japan
- 6.6 South Korea
- 6.7 Southeast Asia
- 6.8 India
- 6.9 Australia
- 6.10 China Taiwan

7 EUROPE

- 7.1 Europe Cocoa Extracts by Country
 - 7.1.1 Europe Cocoa Extracts Sales by Country (2017-2022)
 - 7.1.2 Europe Cocoa Extracts Revenue by Country (2017-2022)
- 7.2 Europe Cocoa Extracts Sales by Type
- 7.3 Europe Cocoa Extracts Sales by Application
- 7.4 Germany
- 7.5 France
- 7.6 UK
- 7.7 Italy
- 7.8 Russia

8 MIDDLE EAST & AFRICA

- 8.1 Middle East & Africa Cocoa Extracts by Country
 - 8.1.1 Middle East & Africa Cocoa Extracts Sales by Country (2017-2022)
 - 8.1.2 Middle East & Africa Cocoa Extracts Revenue by Country (2017-2022)
- 8.2 Middle East & Africa Cocoa Extracts Sales by Type
- 8.3 Middle East & Africa Cocoa Extracts Sales by Application
- 8.4 Egypt



- 8.5 South Africa
- 8.6 Israel
- 8.7 Turkey
- 8.8 GCC Countries

9 MARKET DRIVERS, CHALLENGES AND TRENDS

- 9.1 Market Drivers & Growth Opportunities
- 9.2 Market Challenges & Risks
- 9.3 Industry Trends

10 MANUFACTURING COST STRUCTURE ANALYSIS

- 10.1 Raw Material and Suppliers
- 10.2 Manufacturing Cost Structure Analysis of Cocoa Extracts
- 10.3 Manufacturing Process Analysis of Cocoa Extracts
- 10.4 Industry Chain Structure of Cocoa Extracts

11 MARKETING, DISTRIBUTORS AND CUSTOMER

- 11.1 Sales Channel
 - 11.1.1 Direct Channels
 - 11.1.2 Indirect Channels
- 11.2 Cocoa Extracts Distributors
- 11.3 Cocoa Extracts Customer

12 WORLD FORECAST REVIEW FOR COCOA EXTRACTS BY GEOGRAPHIC REGION

- 12.1 Global Cocoa Extracts Market Size Forecast by Region
 - 12.1.1 Global Cocoa Extracts Forecast by Region (2023-2028)
- 12.1.2 Global Cocoa Extracts Annual Revenue Forecast by Region (2023-2028)
- 12.2 Americas Forecast by Country
- 12.3 APAC Forecast by Region
- 12.4 Europe Forecast by Country
- 12.5 Middle East & Africa Forecast by Country
- 12.6 Global Cocoa Extracts Forecast by Type
- 12.7 Global Cocoa Extracts Forecast by Application



13 KEY PLAYERS ANALYSIS

- 13.1 Phytoextract Pvt.Ltd
 - 13.1.1 Phytoextract Pvt.Ltd Company Information
 - 13.1.2 Phytoextract Pvt.Ltd Cocoa Extracts Product Offered
- 13.1.3 Phytoextract Pvt.Ltd Cocoa Extracts Sales, Revenue, Price and Gross Margin (2020-2022)
 - 13.1.4 Phytoextract Pvt.Ltd Main Business Overview
 - 13.1.5 Phytoextract Pvt.Ltd Latest Developments
- 13.2 Bioriginal Food & Science Corporation
- 13.2.1 Bioriginal Food & Science Corporation Company Information
- 13.2.2 Bioriginal Food & Science Corporation Cocoa Extracts Product Offered
- 13.2.3 Bioriginal Food & Science Corporation Cocoa Extracts Sales, Revenue, Price and Gross Margin (2020-2022)
 - 13.2.4 Bioriginal Food & Science Corporation Main Business Overview
 - 13.2.5 Bioriginal Food & Science Corporation Latest Developments
- 13.3 CPC Ingredients
 - 13.3.1 CPC Ingredients Company Information
 - 13.3.2 CPC Ingredients Cocoa Extracts Product Offered
- 13.3.3 CPC Ingredients Cocoa Extracts Sales, Revenue, Price and Gross Margin (2020-2022)
 - 13.3.4 CPC Ingredients Main Business Overview
 - 13.3.5 CPC Ingredients Latest Developments
- 13.4 Tharakan and Company
 - 13.4.1 Tharakan and Company Company Information
 - 13.4.2 Tharakan and Company Cocoa Extracts Product Offered
- 13.4.3 Tharakan and Company Cocoa Extracts Sales, Revenue, Price and Gross Margin (2020-2022)
 - 13.4.4 Tharakan and Company Main Business Overview
 - 13.4.5 Tharakan and Company Latest Developments
- 13.5 Van Aroma
 - 13.5.1 Van Aroma Company Information
 - 13.5.2 Van Aroma Cocoa Extracts Product Offered
- 13.5.3 Van Aroma Cocoa Extracts Sales, Revenue, Price and Gross Margin (2020-2022)
 - 13.5.4 Van Aroma Main Business Overview
 - 13.5.5 Van Aroma Latest Developments
- 13.6 The Green Labs
- 13.6.1 The Green Labs Company Information



- 13.6.2 The Green Labs Cocoa Extracts Product Offered
- 13.6.3 The Green Labs Cocoa Extracts Sales, Revenue, Price and Gross Margin (2020-2022)
 - 13.6.4 The Green Labs Main Business Overview
 - 13.6.5 The Green Labs Latest Developments
- 13.7 Cyvex Nutrition
 - 13.7.1 Cyvex Nutrition Company Information
 - 13.7.2 Cyvex Nutrition Cocoa Extracts Product Offered
- 13.7.3 Cyvex Nutrition Cocoa Extracts Sales, Revenue, Price and Gross Margin (2020-2022)
 - 13.7.4 Cyvex Nutrition Main Business Overview
- 13.7.5 Cyvex Nutrition Latest Developments
- 13.8 John Aromas
 - 13.8.1 John Aromas Company Information
 - 13.8.2 John Aromas Cocoa Extracts Product Offered
- 13.8.3 John Aromas Cocoa Extracts Sales, Revenue, Price and Gross Margin (2020-2022)
 - 13.8.4 John Aromas Main Business Overview
 - 13.8.5 John Aromas Latest Developments
- 13.9 Haldin
 - 13.9.1 Haldin Company Information
 - 13.9.2 Haldin Cocoa Extracts Product Offered
 - 13.9.3 Haldin Cocoa Extracts Sales, Revenue, Price and Gross Margin (2020-2022)
 - 13.9.4 Haldin Main Business Overview
 - 13.9.5 Haldin Latest Developments

14 RESEARCH FINDINGS AND CONCLUSION



List Of Tables

LIST OF TABLES

- Table 1. Cocoa Extracts Annual Sales CAGR by Geographic Region (2017, 2022 &
- 2028) & (\$ millions)
- Table 2. Cocoa Extracts Annual Sales CAGR by Country/Region (2017, 2022 & 2028) & (\$ millions)
- Table 3. Major Players of Powder
- Table 4. Major Players of Liquid
- Table 5. Global Cocoa Extracts Sales by Type (2017-2022) & (Kiloton)
- Table 6. Global Cocoa Extracts Sales Market Share by Type (2017-2022)
- Table 7. Global Cocoa Extracts Revenue by Type (2017-2022) & (\$ million)
- Table 8. Global Cocoa Extracts Revenue Market Share by Type (2017-2022)
- Table 9. Global Cocoa Extracts Sale Price by Type (2017-2022) & (US\$/Ton)
- Table 10. Global Cocoa Extracts Sales by Application (2017-2022) & (Kiloton)
- Table 11. Global Cocoa Extracts Sales Market Share by Application (2017-2022)
- Table 12. Global Cocoa Extracts Revenue by Application (2017-2022)
- Table 13. Global Cocoa Extracts Revenue Market Share by Application (2017-2022)
- Table 14. Global Cocoa Extracts Sale Price by Application (2017-2022) & (US\$/Ton)
- Table 15. Global Cocoa Extracts Sales by Company (2020-2022) & (Kiloton)
- Table 16. Global Cocoa Extracts Sales Market Share by Company (2020-2022)
- Table 17. Global Cocoa Extracts Revenue by Company (2020-2022) (\$ Millions)
- Table 18. Global Cocoa Extracts Revenue Market Share by Company (2020-2022)
- Table 19. Global Cocoa Extracts Sale Price by Company (2020-2022) & (US\$/Ton)
- Table 20. Key Manufacturers Cocoa Extracts Producing Area Distribution and Sales Area
- Table 21. Players Cocoa Extracts Products Offered
- Table 22. Cocoa Extracts Concentration Ratio (CR3, CR5 and CR10) & (2020-2022)
- Table 23. New Products and Potential Entrants
- Table 24. Mergers & Acquisitions, Expansion
- Table 25. Global Cocoa Extracts Sales by Geographic Region (2017-2022) & (Kiloton)
- Table 26. Global Cocoa Extracts Sales Market Share Geographic Region (2017-2022)
- Table 27. Global Cocoa Extracts Revenue by Geographic Region (2017-2022) & (\$ millions)
- Table 28. Global Cocoa Extracts Revenue Market Share by Geographic Region (2017-2022)
- Table 29. Global Cocoa Extracts Sales by Country/Region (2017-2022) & (Kiloton)
- Table 30. Global Cocoa Extracts Sales Market Share by Country/Region (2017-2022)



- Table 31. Global Cocoa Extracts Revenue by Country/Region (2017-2022) & (\$ millions)
- Table 32. Global Cocoa Extracts Revenue Market Share by Country/Region (2017-2022)
- Table 33. Americas Cocoa Extracts Sales by Country (2017-2022) & (Kiloton)
- Table 34. Americas Cocoa Extracts Sales Market Share by Country (2017-2022)
- Table 35. Americas Cocoa Extracts Revenue by Country (2017-2022) & (\$ Millions)
- Table 36. Americas Cocoa Extracts Revenue Market Share by Country (2017-2022)
- Table 37. Americas Cocoa Extracts Sales by Type (2017-2022) & (Kiloton)
- Table 38. Americas Cocoa Extracts Sales Market Share by Type (2017-2022)
- Table 39. Americas Cocoa Extracts Sales by Application (2017-2022) & (Kiloton)
- Table 40. Americas Cocoa Extracts Sales Market Share by Application (2017-2022)
- Table 41. APAC Cocoa Extracts Sales by Region (2017-2022) & (Kiloton)
- Table 42. APAC Cocoa Extracts Sales Market Share by Region (2017-2022)
- Table 43. APAC Cocoa Extracts Revenue by Region (2017-2022) & (\$ Millions)
- Table 44. APAC Cocoa Extracts Revenue Market Share by Region (2017-2022)
- Table 45. APAC Cocoa Extracts Sales by Type (2017-2022) & (Kiloton)
- Table 46. APAC Cocoa Extracts Sales Market Share by Type (2017-2022)
- Table 47. APAC Cocoa Extracts Sales by Application (2017-2022) & (Kiloton)
- Table 48. APAC Cocoa Extracts Sales Market Share by Application (2017-2022)
- Table 49. Europe Cocoa Extracts Sales by Country (2017-2022) & (Kiloton)
- Table 50. Europe Cocoa Extracts Sales Market Share by Country (2017-2022)
- Table 51. Europe Cocoa Extracts Revenue by Country (2017-2022) & (\$ Millions)
- Table 52. Europe Cocoa Extracts Revenue Market Share by Country (2017-2022)
- Table 53. Europe Cocoa Extracts Sales by Type (2017-2022) & (Kiloton)
- Table 54. Europe Cocoa Extracts Sales Market Share by Type (2017-2022)
- Table 55. Europe Cocoa Extracts Sales by Application (2017-2022) & (Kiloton)
- Table 56. Europe Cocoa Extracts Sales Market Share by Application (2017-2022)
- Table 57. Middle East & Africa Cocoa Extracts Sales by Country (2017-2022) & (Kiloton)
- Table 58. Middle East & Africa Cocoa Extracts Sales Market Share by Country (2017-2022)
- Table 59. Middle East & Africa Cocoa Extracts Revenue by Country (2017-2022) & (\$ Millions)
- Table 60. Middle East & Africa Cocoa Extracts Revenue Market Share by Country (2017-2022)
- Table 61. Middle East & Africa Cocoa Extracts Sales by Type (2017-2022) & (Kiloton)
- Table 62. Middle East & Africa Cocoa Extracts Sales Market Share by Type (2017-2022)



- Table 63. Middle East & Africa Cocoa Extracts Sales by Application (2017-2022) & (Kiloton)
- Table 64. Middle East & Africa Cocoa Extracts Sales Market Share by Application (2017-2022)
- Table 65. Key Market Drivers & Growth Opportunities of Cocoa Extracts
- Table 66. Key Market Challenges & Risks of Cocoa Extracts
- Table 67. Key Industry Trends of Cocoa Extracts
- Table 68. Cocoa Extracts Raw Material
- Table 69. Key Suppliers of Raw Materials
- Table 70. Cocoa Extracts Distributors List
- Table 71. Cocoa Extracts Customer List
- Table 72. Global Cocoa Extracts Sales Forecast by Region (2023-2028) & (Kiloton)
- Table 73. Global Cocoa Extracts Sales Market Forecast by Region
- Table 74. Global Cocoa Extracts Revenue Forecast by Region (2023-2028) & (\$ millions)
- Table 75. Global Cocoa Extracts Revenue Market Share Forecast by Region (2023-2028)
- Table 76. Americas Cocoa Extracts Sales Forecast by Country (2023-2028) & (Kiloton)
- Table 77. Americas Cocoa Extracts Revenue Forecast by Country (2023-2028) & (\$ millions)
- Table 78. APAC Cocoa Extracts Sales Forecast by Region (2023-2028) & (Kiloton)
- Table 79. APAC Cocoa Extracts Revenue Forecast by Region (2023-2028) & (\$ millions)
- Table 80. Europe Cocoa Extracts Sales Forecast by Country (2023-2028) & (Kiloton)
- Table 81. Europe Cocoa Extracts Revenue Forecast by Country (2023-2028) & (\$ millions)
- Table 82. Middle East & Africa Cocoa Extracts Sales Forecast by Country (2023-2028) & (Kiloton)
- Table 83. Middle East & Africa Cocoa Extracts Revenue Forecast by Country (2023-2028) & (\$ millions)
- Table 84. Global Cocoa Extracts Sales Forecast by Type (2023-2028) & (Kiloton)
- Table 85. Global Cocoa Extracts Sales Market Share Forecast by Type (2023-2028)
- Table 86. Global Cocoa Extracts Revenue Forecast by Type (2023-2028) & (\$ Millions)
- Table 87. Global Cocoa Extracts Revenue Market Share Forecast by Type (2023-2028)
- Table 88. Global Cocoa Extracts Sales Forecast by Application (2023-2028) & (Kiloton)
- Table 89. Global Cocoa Extracts Sales Market Share Forecast by Application (2023-2028)
- Table 90. Global Cocoa Extracts Revenue Forecast by Application (2023-2028) & (\$ Millions)



Table 91. Global Cocoa Extracts Revenue Market Share Forecast by Application (2023-2028)

Table 92. Phytoextract Pvt.Ltd Basic Information, Cocoa Extracts Manufacturing Base,

Sales Area and Its Competitors

Table 93. Phytoextract Pvt.Ltd Cocoa Extracts Product Offered

Table 94. Phytoextract Pvt.Ltd Cocoa Extracts Sales (Kiloton), Revenue (\$ Million),

Price (US\$/Ton) and Gross Margin (2020-2022)

Table 95. Phytoextract Pvt.Ltd Main Business

Table 96. Phytoextract Pvt.Ltd Latest Developments

Table 97. Bioriginal Food & Science Corporation Basic Information, Cocoa Extracts

Manufacturing Base, Sales Area and Its Competitors

Table 98. Bioriginal Food & Science Corporation Cocoa Extracts Product Offered

Table 99. Bioriginal Food & Science Corporation Cocoa Extracts Sales (Kiloton),

Revenue (\$ Million), Price (US\$/Ton) and Gross Margin (2020-2022)

Table 100. Bioriginal Food & Science Corporation Main Business

Table 101. Bioriginal Food & Science Corporation Latest Developments

Table 102. CPC Ingredients Basic Information, Cocoa Extracts Manufacturing Base,

Sales Area and Its Competitors

Table 103. CPC Ingredients Cocoa Extracts Product Offered

Table 104. CPC Ingredients Cocoa Extracts Sales (Kiloton), Revenue (\$ Million), Price

(US\$/Ton) and Gross Margin (2020-2022)

Table 105. CPC Ingredients Main Business

Table 106. CPC Ingredients Latest Developments

Table 107. Tharakan and Company Basic Information, Cocoa Extracts Manufacturing

Base, Sales Area and Its Competitors

Table 108. Tharakan and Company Cocoa Extracts Product Offered

Table 109. Tharakan and Company Cocoa Extracts Sales (Kiloton), Revenue (\$

Million), Price (US\$/Ton) and Gross Margin (2020-2022)

Table 110. Tharakan and Company Main Business

Table 111. Tharakan and Company Latest Developments

Table 112. Van Aroma Basic Information, Cocoa Extracts Manufacturing Base, Sales

Area and Its Competitors

Table 113. Van Aroma Cocoa Extracts Product Offered

Table 114. Van Aroma Cocoa Extracts Sales (Kiloton), Revenue (\$ Million), Price

(US\$/Ton) and Gross Margin (2020-2022)

Table 115. Van Aroma Main Business

Table 116. Van Aroma Latest Developments

Table 117. The Green Labs Basic Information, Cocoa Extracts Manufacturing Base,

Sales Area and Its Competitors



Table 118. The Green Labs Cocoa Extracts Product Offered

Table 119. The Green Labs Cocoa Extracts Sales (Kiloton), Revenue (\$ Million), Price

(US\$/Ton) and Gross Margin (2020-2022)

Table 120. The Green Labs Main Business

Table 121. The Green Labs Latest Developments

Table 122. Cyvex Nutrition Basic Information, Cocoa Extracts Manufacturing Base,

Sales Area and Its Competitors

Table 123. Cyvex Nutrition Cocoa Extracts Product Offered

Table 124. Cyvex Nutrition Cocoa Extracts Sales (Kiloton), Revenue (\$ Million), Price

(US\$/Ton) and Gross Margin (2020-2022)

Table 125. Cyvex Nutrition Main Business

Table 126. Cyvex Nutrition Latest Developments

Table 127. John Aromas Basic Information, Cocoa Extracts Manufacturing Base, Sales

Area and Its Competitors

Table 128. John Aromas Cocoa Extracts Product Offered

Table 129. John Aromas Cocoa Extracts Sales (Kiloton), Revenue (\$ Million), Price

(US\$/Ton) and Gross Margin (2020-2022)

Table 130. John Aromas Main Business

Table 131. John Aromas Latest Developments

Table 132. Haldin Basic Information, Cocoa Extracts Manufacturing Base, Sales Area

and Its Competitors

Table 133. Haldin Cocoa Extracts Product Offered

Table 134. Haldin Cocoa Extracts Sales (Kiloton), Revenue (\$ Million), Price (US\$/Ton)

and Gross Margin (2020-2022)

Table 135. Haldin Main Business

Table 136. Haldin Latest Developments



List Of Figures

LIST OF FIGURES

- Figure 1. Picture of Cocoa Extracts
- Figure 2. Cocoa Extracts Report Years Considered
- Figure 3. Research Objectives
- Figure 4. Research Methodology
- Figure 5. Research Process and Data Source
- Figure 6. Global Cocoa Extracts Sales Growth Rate 2017-2028 (Kiloton)
- Figure 7. Global Cocoa Extracts Revenue Growth Rate 2017-2028 (\$ Millions)
- Figure 8. Cocoa Extracts Sales by Region (2021 & 2028) & (\$ millions)
- Figure 9. Product Picture of Powder
- Figure 10. Product Picture of Liquid
- Figure 11. Global Cocoa Extracts Sales Market Share by Type in 2021
- Figure 12. Global Cocoa Extracts Revenue Market Share by Type (2017-2022)
- Figure 13. Cocoa Extracts Consumed in Food and Beverage
- Figure 14. Global Cocoa Extracts Market: Food and Beverage (2017-2022) & (Kiloton)
- Figure 15. Cocoa Extracts Consumed in Pharmaceutical
- Figure 16. Global Cocoa Extracts Market: Pharmaceutical (2017-2022) & (Kiloton)
- Figure 17. Cocoa Extracts Consumed in Personal Care
- Figure 18. Global Cocoa Extracts Market: Personal Care (2017-2022) & (Kiloton)
- Figure 19. Cocoa Extracts Consumed in Others
- Figure 20. Global Cocoa Extracts Market: Others (2017-2022) & (Kiloton)
- Figure 21. Global Cocoa Extracts Sales Market Share by Application (2017-2022)
- Figure 22. Global Cocoa Extracts Revenue Market Share by Application in 2021
- Figure 23. Cocoa Extracts Revenue Market by Company in 2021 (\$ Million)
- Figure 24. Global Cocoa Extracts Revenue Market Share by Company in 2021
- Figure 25. Global Cocoa Extracts Sales Market Share by Geographic Region (2017-2022)
- Figure 26. Global Cocoa Extracts Revenue Market Share by Geographic Region in 2021
- Figure 27. Global Cocoa Extracts Sales Market Share by Region (2017-2022)
- Figure 28. Global Cocoa Extracts Revenue Market Share by Country/Region in 2021
- Figure 29. Americas Cocoa Extracts Sales 2017-2022 (Kiloton)
- Figure 30. Americas Cocoa Extracts Revenue 2017-2022 (\$ Millions)
- Figure 31. APAC Cocoa Extracts Sales 2017-2022 (Kiloton)
- Figure 32. APAC Cocoa Extracts Revenue 2017-2022 (\$ Millions)
- Figure 33. Europe Cocoa Extracts Sales 2017-2022 (Kiloton)



- Figure 34. Europe Cocoa Extracts Revenue 2017-2022 (\$ Millions)
- Figure 35. Middle East & Africa Cocoa Extracts Sales 2017-2022 (Kiloton)
- Figure 36. Middle East & Africa Cocoa Extracts Revenue 2017-2022 (\$ Millions)
- Figure 37. Americas Cocoa Extracts Sales Market Share by Country in 2021
- Figure 38. Americas Cocoa Extracts Revenue Market Share by Country in 2021
- Figure 39. United States Cocoa Extracts Revenue Growth 2017-2022 (\$ Millions)
- Figure 40. Canada Cocoa Extracts Revenue Growth 2017-2022 (\$ Millions)
- Figure 41. Mexico Cocoa Extracts Revenue Growth 2017-2022 (\$ Millions)
- Figure 42. Brazil Cocoa Extracts Revenue Growth 2017-2022 (\$ Millions)
- Figure 43. APAC Cocoa Extracts Sales Market Share by Region in 2021
- Figure 44. APAC Cocoa Extracts Revenue Market Share by Regions in 2021
- Figure 45. China Cocoa Extracts Revenue Growth 2017-2022 (\$ Millions)
- Figure 46. Japan Cocoa Extracts Revenue Growth 2017-2022 (\$ Millions)
- Figure 47. South Korea Cocoa Extracts Revenue Growth 2017-2022 (\$ Millions)
- Figure 48. Southeast Asia Cocoa Extracts Revenue Growth 2017-2022 (\$ Millions)
- Figure 49. India Cocoa Extracts Revenue Growth 2017-2022 (\$ Millions)
- Figure 50. Australia Cocoa Extracts Revenue Growth 2017-2022 (\$ Millions)
- Figure 51. Europe Cocoa Extracts Sales Market Share by Country in 2021
- Figure 52. Europe Cocoa Extracts Revenue Market Share by Country in 2021
- Figure 53. Germany Cocoa Extracts Revenue Growth 2017-2022 (\$ Millions)
- Figure 54. France Cocoa Extracts Revenue Growth 2017-2022 (\$ Millions)
- Figure 55. UK Cocoa Extracts Revenue Growth 2017-2022 (\$ Millions)
- Figure 56. Italy Cocoa Extracts Revenue Growth 2017-2022 (\$ Millions)
- Figure 57. Russia Cocoa Extracts Revenue Growth 2017-2022 (\$ Millions)
- Figure 58. Middle East & Africa Cocoa Extracts Sales Market Share by Country in 2021
- Figure 59. Middle East & Africa Cocoa Extracts Revenue Market Share by Country in 2021
- Figure 60. Egypt Cocoa Extracts Revenue Growth 2017-2022 (\$ Millions)
- Figure 61. South Africa Cocoa Extracts Revenue Growth 2017-2022 (\$ Millions)
- Figure 62. Israel Cocoa Extracts Revenue Growth 2017-2022 (\$ Millions)
- Figure 63. Turkey Cocoa Extracts Revenue Growth 2017-2022 (\$ Millions)
- Figure 64. GCC Country Cocoa Extracts Revenue Growth 2017-2022 (\$ Millions)
- Figure 65. Manufacturing Cost Structure Analysis of Cocoa Extracts in 2021
- Figure 66. Manufacturing Process Analysis of Cocoa Extracts
- Figure 67. Industry Chain Structure of Cocoa Extracts
- Figure 68. Channels of Distribution
- Figure 69. Distributors Profiles



I would like to order

Product name: Global Cocoa Extracts Market Growth 2022-2028

Product link: https://marketpublishers.com/r/G6DEEADF7EE9EN.html

Price: US\$ 3,660.00 (Single User License / Electronic Delivery)

If you want to order Corporate License or Hard Copy, please, contact our Customer

Service:

info@marketpublishers.com

Payment

To pay by Credit Card (Visa, MasterCard, American Express, PayPal), please, click button on product page https://marketpublishers.com/r/G6DEEADF7EE9EN.html

To pay by Wire Transfer, please, fill in your contact details in the form below:

First name:	
Last name:	
Email:	
Company:	
Address:	
City:	
Zip code:	
Country:	
Tel:	
Fax:	
Your message:	
	**All fields are required
	Custumer signature

To place an order via fax simply print this form, fill in the information below and fax the completed form to +44 20 7900 3970

& Conditions at https://marketpublishers.com/docs/terms.html

Please, note that by ordering from marketpublishers.com you are agreeing to our Terms