

# Global CO2 Removal Membrane Market Growth 2023-2029

https://marketpublishers.com/r/G7C7070275F1EN.html

Date: November 2023

Pages: 137

Price: US\$ 3,660.00 (Single User License)

ID: G7C7070275F1EN

# **Abstracts**

The report requires updating with new data and is sent in 48 hours after order is placed.

According to our LPI (LP Information) latest study, the global CO2 Removal Membrane market size was valued at US\$ million in 2022. With growing demand in downstream market, the CO2 Removal Membrane is forecast to a readjusted size of US\$ million by 2029 with a CAGR of % during review period.

The research report highlights the growth potential of the global CO2 Removal Membrane market. CO2 Removal Membrane are expected to show stable growth in the future market. However, product differentiation, reducing costs, and supply chain optimization remain crucial for the widespread adoption of CO2 Removal Membrane. Market players need to invest in research and development, forge strategic partnerships, and align their offerings with evolving consumer preferences to capitalize on the immense opportunities presented by the CO2 Removal Membrane market.

CO2 removal membranes, also known as carbon dioxide separation or gas separation membranes, are specialized materials designed to selectively remove carbon dioxide (CO2) from gas mixtures.

# Key Features:

The report on CO2 Removal Membrane market reflects various aspects and provide valuable insights into the industry.

Market Size and Growth: The research report provide an overview of the current size and growth of the CO2 Removal Membrane market. It may include historical data,



market segmentation by Type (e.g., Polymer Membrane, Ceramic Membrane), and regional breakdowns.

Market Drivers and Challenges: The report can identify and analyse the factors driving the growth of the CO2 Removal Membrane market, such as government regulations, environmental concerns, technological advancements, and changing consumer preferences. It can also highlight the challenges faced by the industry, including infrastructure limitations, range anxiety, and high upfront costs.

Competitive Landscape: The research report provides analysis of the competitive landscape within the CO2 Removal Membrane market. It includes profiles of key players, their market share, strategies, and product offerings. The report can also highlight emerging players and their potential impact on the market.

Technological Developments: The research report can delve into the latest technological developments in the CO2 Removal Membrane industry. This include advancements in CO2 Removal Membrane technology, CO2 Removal Membrane new entrants, CO2 Removal Membrane new investment, and other innovations that are shaping the future of CO2 Removal Membrane.

Downstream Procumbent Preference: The report can shed light on customer procumbent behaviour and adoption trends in the CO2 Removal Membrane market. It includes factors influencing customer 'purchasing decisions, preferences for CO2 Removal Membrane product.

Government Policies and Incentives: The research report analyse the impact of government policies and incentives on the CO2 Removal Membrane market. This may include an assessment of regulatory frameworks, subsidies, tax incentives, and other measures aimed at promoting CO2 Removal Membrane market. The report also evaluates the effectiveness of these policies in driving market growth.

Environmental Impact and Sustainability: The research report assess the environmental impact and sustainability aspects of the CO2 Removal Membrane market.

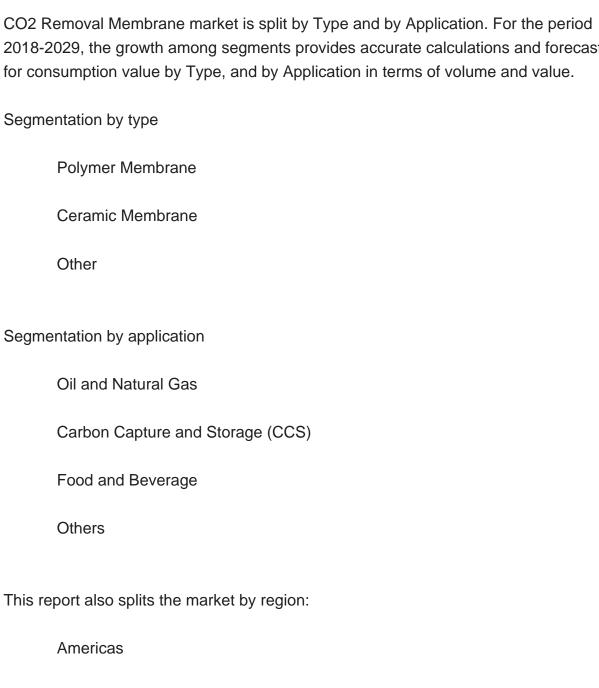
Market Forecasts and Future Outlook: Based on the analysis conducted, the research report provide market forecasts and outlook for the CO2 Removal Membrane industry. This includes projections of market size, growth rates, regional trends, and predictions on technological advancements and policy developments.



Recommendations and Opportunities: The report conclude with recommendations for industry stakeholders, policymakers, and investors. It highlights potential opportunities for market players to capitalize on emerging trends, overcome challenges, and contribute to the growth and development of the CO2 Removal Membrane market.

Market Segmentation:

2018-2029, the growth among segments provides accurate calculations and forecasts



**United States** 

Canada



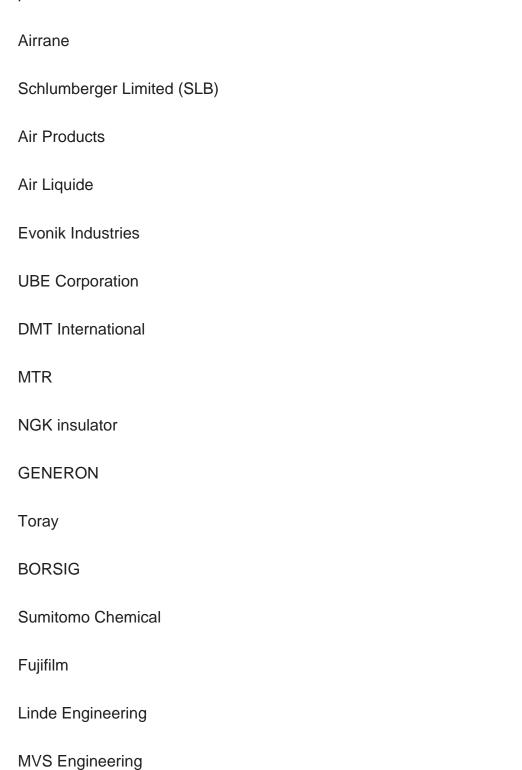
	Mexico
	Brazil
APAC	
	China
	Japan
	Korea
	Southeast Asia
	India
	Australia
Europe	
	Germany
	France
	UK
	Italy
	Russia
Middle	East & Africa
	Egypt
	South Africa
	Israel

Turkey



# **GCC** Countries

The below companies that are profiled have been selected based on inputs gathered from primary experts and analyzing the company's coverage, product portfolio, its market penetration.





# Grasys

Key Questions Addressed in this Report

What is the 10-year outlook for the global CO2 Removal Membrane market?

What factors are driving CO2 Removal Membrane market growth, globally and by region?

Which technologies are poised for the fastest growth by market and region?

How do CO2 Removal Membrane market opportunities vary by end market size?

How does CO2 Removal Membrane break out type, application?



# **Contents**

The report requires updating with new data and is sent in 48 hours after order is placed.

According to our LPI (LP Information) latest study, the global CO2 Removal Membrane market size was valued at US\$ million in 2022. With growing demand in downstream market, the CO2 Removal Membrane is forecast to a readjusted size of US\$ million by 2029 with a CAGR of % during review period.

The research report highlights the growth potential of the global CO2 Removal Membrane market. CO2 Removal Membrane are expected to show stable growth in the future market. However, product differentiation, reducing costs, and supply chain optimization remain crucial for the widespread adoption of CO2 Removal Membrane. Market players need to invest in research and development, forge strategic partnerships, and align their offerings with evolving consumer preferences to capitalize on the immense opportunities presented by the CO2 Removal Membrane market.

CO2 removal membranes, also known as carbon dioxide separation or gas separation membranes, are specialized materials designed to selectively remove carbon dioxide (CO2) from gas mixtures.

#### Key Features:

The report on CO2 Removal Membrane market reflects various aspects and provide valuable insights into the industry.

Market Size and Growth: The research report provide an overview of the current size and growth of the CO2 Removal Membrane market. It may include historical data, market segmentation by Type (e.g., Polymer Membrane, Ceramic Membrane), and regional breakdowns.

Market Drivers and Challenges: The report can identify and analyse the factors driving the growth of the CO2 Removal Membrane market, such as government regulations, environmental concerns, technological advancements, and changing consumer preferences. It can also highlight the challenges faced by the industry, including infrastructure limitations, range anxiety, and high upfront costs.

Competitive Landscape: The research report provides analysis of the competitive



landscape within the CO2 Removal Membrane market. It includes profiles of key players, their market share, strategies, and product offerings. The report can also highlight emerging players and their potential impact on the market.

Technological Developments: The research report can delve into the latest technological developments in the CO2 Removal Membrane industry. This include advancements in CO2 Removal Membrane technology, CO2 Removal Membrane new entrants, CO2 Removal Membrane new investment, and other innovations that are shaping the future of CO2 Removal Membrane.

Downstream Procumbent Preference: The report can shed light on customer procumbent behaviour and adoption trends in the CO2 Removal Membrane market. It includes factors influencing customer 'purchasing decisions, preferences for CO2 Removal Membrane product.

Government Policies and Incentives: The research report analyse the impact of government policies and incentives on the CO2 Removal Membrane market. This may include an assessment of regulatory frameworks, subsidies, tax incentives, and other measures aimed at promoting CO2 Removal Membrane market. The report also evaluates the effectiveness of these policies in driving market growth.

Environmental Impact and Sustainability: The research report assess the environmental impact and sustainability aspects of the CO2 Removal Membrane market.

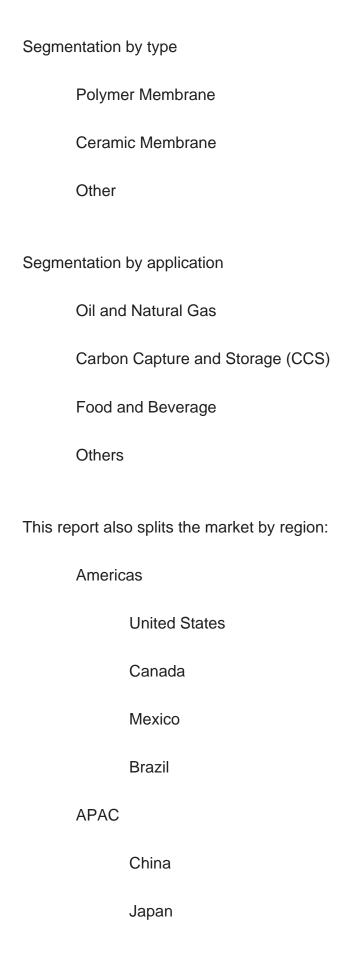
Market Forecasts and Future Outlook: Based on the analysis conducted, the research report provide market forecasts and outlook for the CO2 Removal Membrane industry. This includes projections of market size, growth rates, regional trends, and predictions on technological advancements and policy developments.

Recommendations and Opportunities: The report conclude with recommendations for industry stakeholders, policymakers, and investors. It highlights potential opportunities for market players to capitalize on emerging trends, overcome challenges, and contribute to the growth and development of the CO2 Removal Membrane market.

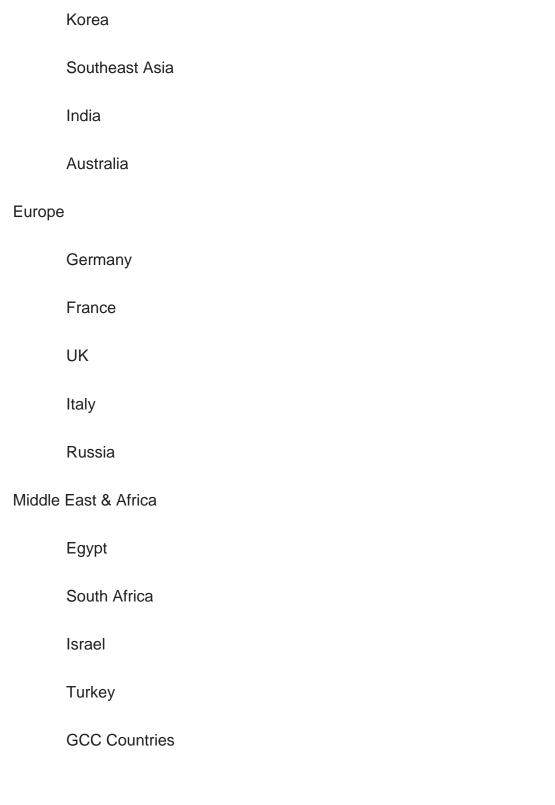
#### Market Segmentation:

CO2 Removal Membrane market is split by Type and by Application. For the period 2018-2029, the growth among segments provides accurate calculations and forecasts for consumption value by Type, and by Application in terms of volume and value.





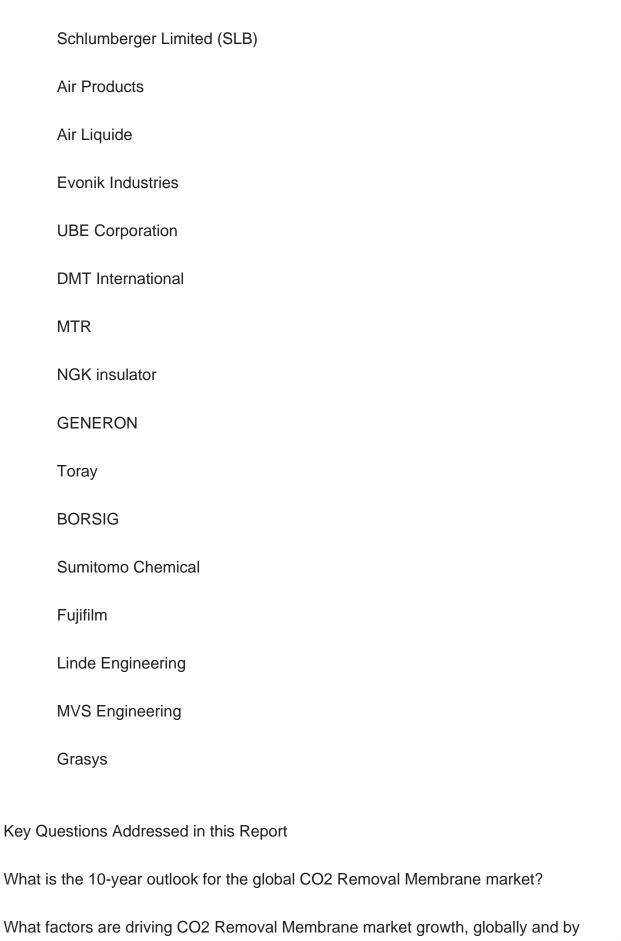




The below companies that are profiled have been selected based on inputs gathered from primary experts and analyzing the company's coverage, product portfolio, its market penetration.

Airrane





region?



Which technologies are poised for the fastest growth by market and region?

How do CO2 Removal Membrane market opportunities vary by end market size?

How does CO2 Removal Membrane break out type, application?



# **List Of Tables**

#### LIST OF TABLES

- Table 1. CO2 Removal Membrane Annual Sales CAGR by Geographic Region (2018, 2022 & 2029) & (\$ millions)
- Table 2. CO2 Removal Membrane Annual Sales CAGR by Country/Region (2018, 2022 & 2029) & (\$ millions)
- Table 3. Major Players of Polymer Membrane
- Table 4. Major Players of Ceramic Membrane
- Table 5. Major Players of Other
- Table 6. Global CO2 Removal Membrane Sales by Type (2018-2023) & (K Units)
- Table 7. Global CO2 Removal Membrane Sales Market Share by Type (2018-2023)
- Table 8. Global CO2 Removal Membrane Revenue by Type (2018-2023) & (\$ million)
- Table 9. Global CO2 Removal Membrane Revenue Market Share by Type (2018-2023)
- Table 10. Global CO2 Removal Membrane Sale Price by Type (2018-2023) & (US\$/Unit)
- Table 11. Global CO2 Removal Membrane Sales by Application (2018-2023) & (K Units)
- Table 12. Global CO2 Removal Membrane Sales Market Share by Application (2018-2023)
- Table 13. Global CO2 Removal Membrane Revenue by Application (2018-2023)
- Table 14. Global CO2 Removal Membrane Revenue Market Share by Application (2018-2023)
- Table 15. Global CO2 Removal Membrane Sale Price by Application (2018-2023) & (US\$/Unit)
- Table 16. Global CO2 Removal Membrane Sales by Company (2018-2023) & (K Units)
- Table 17. Global CO2 Removal Membrane Sales Market Share by Company (2018-2023)
- Table 18. Global CO2 Removal Membrane Revenue by Company (2018-2023) (\$ Millions)
- Table 19. Global CO2 Removal Membrane Revenue Market Share by Company (2018-2023)
- Table 20. Global CO2 Removal Membrane Sale Price by Company (2018-2023) & (US\$/Unit)
- Table 21. Key Manufacturers CO2 Removal Membrane Producing Area Distribution and Sales Area
- Table 22. Players CO2 Removal Membrane Products Offered
- Table 23. CO2 Removal Membrane Concentration Ratio (CR3, CR5 and CR10) &



- (2018-2023)
- Table 24. New Products and Potential Entrants
- Table 25. Mergers & Acquisitions, Expansion
- Table 26. Global CO2 Removal Membrane Sales by Geographic Region (2018-2023) & (K Units)
- Table 27. Global CO2 Removal Membrane Sales Market Share Geographic Region (2018-2023)
- Table 28. Global CO2 Removal Membrane Revenue by Geographic Region (2018-2023) & (\$ millions)
- Table 29. Global CO2 Removal Membrane Revenue Market Share by Geographic Region (2018-2023)
- Table 30. Global CO2 Removal Membrane Sales by Country/Region (2018-2023) & (K Units)
- Table 31. Global CO2 Removal Membrane Sales Market Share by Country/Region (2018-2023)
- Table 32. Global CO2 Removal Membrane Revenue by Country/Region (2018-2023) & (\$ millions)
- Table 33. Global CO2 Removal Membrane Revenue Market Share by Country/Region (2018-2023)
- Table 34. Americas CO2 Removal Membrane Sales by Country (2018-2023) & (K Units)
- Table 35. Americas CO2 Removal Membrane Sales Market Share by Country (2018-2023)
- Table 36. Americas CO2 Removal Membrane Revenue by Country (2018-2023) & (\$ Millions)
- Table 37. Americas CO2 Removal Membrane Revenue Market Share by Country (2018-2023)
- Table 38. Americas CO2 Removal Membrane Sales by Type (2018-2023) & (K Units)
- Table 39. Americas CO2 Removal Membrane Sales by Application (2018-2023) & (K Units)
- Table 40. APAC CO2 Removal Membrane Sales by Region (2018-2023) & (K Units)
- Table 41. APAC CO2 Removal Membrane Sales Market Share by Region (2018-2023)
- Table 42. APAC CO2 Removal Membrane Revenue by Region (2018-2023) & (\$ Millions)
- Table 43. APAC CO2 Removal Membrane Revenue Market Share by Region (2018-2023)
- Table 44. APAC CO2 Removal Membrane Sales by Type (2018-2023) & (K Units)
- Table 45. APAC CO2 Removal Membrane Sales by Application (2018-2023) & (K Units)
- Table 46. Europe CO2 Removal Membrane Sales by Country (2018-2023) & (K Units)
- Table 47. Europe CO2 Removal Membrane Sales Market Share by Country



(2018-2023)

Table 48. Europe CO2 Removal Membrane Revenue by Country (2018-2023) & (\$ Millions)

Table 49. Europe CO2 Removal Membrane Revenue Market Share by Country (2018-2023)

Table 50. Europe CO2 Removal Membrane Sales by Type (2018-2023) & (K Units)

Table 51. Europe CO2 Removal Membrane Sales by Application (2018-2023) & (K Units)

Table 52. Middle East & Africa CO2 Removal Membrane Sales by Country (2018-2023) & (K Units)

Table 53. Middle East & Africa CO2 Removal Membrane Sales Market Share by Country (2018-2023)

Table 54. Middle East & Africa CO2 Removal Membrane Revenue by Country (2018-2023) & (\$ Millions)

Table 55. Middle East & Africa CO2 Removal Membrane Revenue Market Share by Country (2018-2023)

Table 56. Middle East & Africa CO2 Removal Membrane Sales by Type (2018-2023) & (K Units)

Table 57. Middle East & Africa CO2 Removal Membrane Sales by Application (2018-2023) & (K Units)

Table 58. Key Market Drivers & Growth Opportunities of CO2 Removal Membrane

Table 59. Key Market Challenges & Risks of CO2 Removal Membrane

Table 60. Key Industry Trends of CO2 Removal Membrane

Table 61. CO2 Removal Membrane Raw Material

Table 62. Key Suppliers of Raw Materials

Table 63. CO2 Removal Membrane Distributors List

Table 64. CO2 Removal Membrane Customer List

Table 65. Global CO2 Removal Membrane Sales Forecast by Region (2024-2029) & (K Units)

Table 66. Global CO2 Removal Membrane Revenue Forecast by Region (2024-2029) & (\$ millions)

Table 67. Americas CO2 Removal Membrane Sales Forecast by Country (2024-2029) & (K Units)

Table 68. Americas CO2 Removal Membrane Revenue Forecast by Country (2024-2029) & (\$ millions)

Table 69. APAC CO2 Removal Membrane Sales Forecast by Region (2024-2029) & (K Units)

Table 70. APAC CO2 Removal Membrane Revenue Forecast by Region (2024-2029) & (\$ millions)



Table 71. Europe CO2 Removal Membrane Sales Forecast by Country (2024-2029) & (K Units)

Table 72. Europe CO2 Removal Membrane Revenue Forecast by Country (2024-2029) & (\$ millions)

Table 73. Middle East & Africa CO2 Removal Membrane Sales Forecast by Country (2024-2029) & (K Units)

Table 74. Middle East & Africa CO2 Removal Membrane Revenue Forecast by Country (2024-2029) & (\$ millions)

Table 75. Global CO2 Removal Membrane Sales Forecast by Type (2024-2029) & (K Units)

Table 76. Global CO2 Removal Membrane Revenue Forecast by Type (2024-2029) & (\$ Millions)

Table 77. Global CO2 Removal Membrane Sales Forecast by Application (2024-2029) & (K Units)

Table 78. Global CO2 Removal Membrane Revenue Forecast by Application (2024-2029) & (\$ Millions)

Table 79. Airrane Basic Information, CO2 Removal Membrane Manufacturing Base, Sales Area and Its Competitors

Table 80. Airrane CO2 Removal Membrane Product Portfolios and Specifications

Table 81. Airrane CO2 Removal Membrane Sales (K Units), Revenue (\$ Million), Price (US\$/Unit) and Gross Margin (2018-2023)

Table 82. Airrane Main Business

Table 83. Airrane Latest Developments

Table 84. Schlumberger Limited (SLB) Basic Information, CO2 Removal Membrane Manufacturing Base, Sales Area and Its Competitors

Table 85. Schlumberger Limited (SLB) CO2 Removal Membrane Product Portfolios and Specifications

Table 86. Schlumberger Limited (SLB) CO2 Removal Membrane Sales (K Units),

Revenue (\$ Million), Price (US\$/Unit) and Gross Margin (2018-2023)

Table 87. Schlumberger Limited (SLB) Main Business

Table 88. Schlumberger Limited (SLB) Latest Developments

Table 89. Air Products Basic Information, CO2 Removal Membrane Manufacturing

Base, Sales Area and Its Competitors

Table 90. Air Products CO2 Removal Membrane Product Portfolios and Specifications

Table 91. Air Products CO2 Removal Membrane Sales (K Units), Revenue (\$ Million),

Price (US\$/Unit) and Gross Margin (2018-2023)

Table 92. Air Products Main Business

Table 93. Air Products Latest Developments

Table 94. Air Liquide Basic Information, CO2 Removal Membrane Manufacturing Base,



Sales Area and Its Competitors

Table 95. Air Liquide CO2 Removal Membrane Product Portfolios and Specifications

Table 96. Air Liquide CO2 Removal Membrane Sales (K Units), Revenue (\$ Million),

Price (US\$/Unit) and Gross Margin (2018-2023)

Table 97. Air Liquide Main Business

Table 98. Air Liquide Latest Developments

Table 99. Evonik Industries Basic Information, CO2 Removal Membrane Manufacturing

Base, Sales Area and Its Competitors

Table 100. Evonik Industries CO2 Removal Membrane Product Portfolios and

Specifications

Table 101. Evonik Industries CO2 Removal Membrane Sales (K Units), Revenue (\$

Million), Price (US\$/Unit) and Gross Margin (2018-2023)

Table 102. Evonik Industries Main Business

Table 103. Evonik Industries Latest Developments

Table 104. UBE Corporation Basic Information, CO2 Removal Membrane

Manufacturing Base, Sales Area and Its Competitors

Table 105. UBE Corporation CO2 Removal Membrane Product Portfolios and Specifications

Table 106. UBE Corporation CO2 Removal Membrane Sales (K Units), Revenue (\$

Million), Price (US\$/Unit) and Gross Margin (2018-2023)

Table 107. UBE Corporation Main Business

Table 108. UBE Corporation Latest Developments

Table 109. DMT International Basic Information, CO2 Removal Membrane

Manufacturing Base, Sales Area and Its Competitors

Table 110. DMT International CO2 Removal Membrane Product Portfolios and Specifications

Table 111. DMT International CO2 Removal Membrane Sales (K Units), Revenue (\$

Million), Price (US\$/Unit) and Gross Margin (2018-2023)

Table 112. DMT International Main Business

Table 113. DMT International Latest Developments

Table 114. MTR Basic Information, CO2 Removal Membrane Manufacturing Base,

Sales Area and Its Competitors

Table 115. MTR CO2 Removal Membrane Product Portfolios and Specifications

Table 116. MTR CO2 Removal Membrane Sales (K Units), Revenue (\$ Million), Price

(US\$/Unit) and Gross Margin (2018-2023)

Table 117. MTR Main Business

Table 118. MTR Latest Developments

Table 119. NGK insulator Basic Information, CO2 Removal Membrane Manufacturing

Base, Sales Area and Its Competitors



Table 120. NGK insulator CO2 Removal Membrane Product Portfolios and Specifications

Table 121. NGK insulator CO2 Removal Membrane Sales (K Units), Revenue (\$

Million), Price (US\$/Unit) and Gross Margin (2018-2023)

Table 122. NGK insulator Main Business

Table 123. NGK insulator Latest Developments

Table 124. GENERON Basic Information, CO2 Removal Membrane Manufacturing

Base, Sales Area and Its Competitors

Table 125. GENERON CO2 Removal Membrane Product Portfolios and Specifications

Table 126. GENERON CO2 Removal Membrane Sales (K Units), Revenue (\$ Million),

Price (US\$/Unit) and Gross Margin (2018-2023)

Table 127, GENERON Main Business

Table 128. GENERON Latest Developments

Table 129. Toray Basic Information, CO2 Removal Membrane Manufacturing Base,

Sales Area and Its Competitors

Table 130. Toray CO2 Removal Membrane Product Portfolios and Specifications

Table 131. Toray CO2 Removal Membrane Sales (K Units), Revenue (\$ Million), Price

(US\$/Unit) and Gross Margin (2018-2023)

Table 132. Toray Main Business

Table 133. Toray Latest Developments

Table 134. BORSIG Basic Information, CO2 Removal Membrane Manufacturing Base,

Sales Area and Its Competitors

Table 135. BORSIG CO2 Removal Membrane Product Portfolios and Specifications

Table 136. BORSIG CO2 Removal Membrane Sales (K Units), Revenue (\$ Million),

Price (US\$/Unit) and Gross Margin (2018-2023)

Table 137. BORSIG Main Business

Table 138. BORSIG Latest Developments

Table 139. Sumitomo Chemical Basic Information, CO2 Removal Membrane

Manufacturing Base, Sales Area and Its Competitors

Table 140. Sumitomo Chemical CO2 Removal Membrane Product Portfolios and Specifications

Table 141. Sumitomo Chemical CO2 Removal Membrane Sales (K Units), Revenue (\$

Million), Price (US\$/Unit) and Gross Margin (2018-2023)

Table 142. Sumitomo Chemical Main Business

Table 143. Sumitomo Chemical Latest Developments

Table 144. Fujifilm Basic Information, CO2 Removal Membrane Manufacturing Base,

Sales Area and Its Competitors

Table 145. Fujifilm CO2 Removal Membrane Product Portfolios and Specifications

Table 146. Fujifilm CO2 Removal Membrane Sales (K Units), Revenue (\$ Million), Price



(US\$/Unit) and Gross Margin (2018-2023)

Table 147. Fujifilm Main Business

Table 148. Fujifilm Latest Developments

Table 149. Linde Engineering Basic Information, CO2 Removal Membrane

Manufacturing Base, Sales Area and Its Competitors

Table 150. Linde Engineering CO2 Removal Membrane Product Portfolios and Specifications

Table 151. Linde Engineering CO2 Removal Membrane Sales (K Units), Revenue (\$

Million), Price (US\$/Unit) and Gross Margin (2018-2023)

Table 152. Linde Engineering Main Business

Table 153. Linde Engineering Latest Developments

Table 154. MVS Engineering Basic Information, CO2 Removal Membrane

Manufacturing Base, Sales Area and Its Competitors

Table 155. MVS Engineering CO2 Removal Membrane Product Portfolios and Specifications

Table 156. MVS Engineering CO2 Removal Membrane Sales (K Units), Revenue (\$

Million), Price (US\$/Unit) and Gross Margin (2018-2023)

Table 157. MVS Engineering Main Business

Table 158. MVS Engineering Latest Developments

Table 159. Grasys Basic Information, CO2 Removal Membrane Manufacturing Base,

Sales Area and Its Competitors

Table 160. Grasys CO2 Removal Membrane Product Portfolios and Specifications

Table 161. Grasys CO2 Removal Membrane Sales (K Units), Revenue (\$ Million), Price

(US\$/Unit) and Gross Margin (2018-2023)

Table 162. Grasys Main Business

Table 163. Grasys Latest Developments



# **List Of Figures**

#### **LIST OF FIGURES**

- Figure 1. Picture of CO2 Removal Membrane
- Figure 2. CO2 Removal Membrane Report Years Considered
- Figure 3. Research Objectives
- Figure 4. Research Methodology
- Figure 5. Research Process and Data Source
- Figure 6. Global CO2 Removal Membrane Sales Growth Rate 2018-2029 (K Units)
- Figure 7. Global CO2 Removal Membrane Revenue Growth Rate 2018-2029 (\$ Millions)
- Figure 8. CO2 Removal Membrane Sales by Region (2018, 2022 & 2029) & (\$ Millions)
- Figure 9. Product Picture of Polymer Membrane
- Figure 10. Product Picture of Ceramic Membrane
- Figure 11. Product Picture of Other
- Figure 12. Global CO2 Removal Membrane Sales Market Share by Type in 2022
- Figure 13. Global CO2 Removal Membrane Revenue Market Share by Type (2018-2023)
- Figure 14. CO2 Removal Membrane Consumed in Oil and Natural Gas
- Figure 15. Global CO2 Removal Membrane Market: Oil and Natural Gas (2018-2023) & (K Units)
- Figure 16. CO2 Removal Membrane Consumed in Carbon Capture and Storage (CCS)
- Figure 17. Global CO2 Removal Membrane Market: Carbon Capture and Storage (CCS) (2018-2023) & (K Units)
- Figure 18. CO2 Removal Membrane Consumed in Food and Beverage
- Figure 19. Global CO2 Removal Membrane Market: Food and Beverage (2018-2023) & (K Units)
- Figure 20. CO2 Removal Membrane Consumed in Others
- Figure 21. Global CO2 Removal Membrane Market: Others (2018-2023) & (K Units)
- Figure 22. Global CO2 Removal Membrane Sales Market Share by Application (2022)
- Figure 23. Global CO2 Removal Membrane Revenue Market Share by Application in 2022
- Figure 24. CO2 Removal Membrane Sales Market by Company in 2022 (K Units)
- Figure 25. Global CO2 Removal Membrane Sales Market Share by Company in 2022
- Figure 26. CO2 Removal Membrane Revenue Market by Company in 2022 (\$ Million)
- Figure 27. Global CO2 Removal Membrane Revenue Market Share by Company in 2022
- Figure 28. Global CO2 Removal Membrane Sales Market Share by Geographic Region



# (2018-2023)

- Figure 29. Global CO2 Removal Membrane Revenue Market Share by Geographic Region in 2022
- Figure 30. Americas CO2 Removal Membrane Sales 2018-2023 (K Units)
- Figure 31. Americas CO2 Removal Membrane Revenue 2018-2023 (\$ Millions)
- Figure 32. APAC CO2 Removal Membrane Sales 2018-2023 (K Units)
- Figure 33. APAC CO2 Removal Membrane Revenue 2018-2023 (\$ Millions)
- Figure 34. Europe CO2 Removal Membrane Sales 2018-2023 (K Units)
- Figure 35. Europe CO2 Removal Membrane Revenue 2018-2023 (\$ Millions)
- Figure 36. Middle East & Africa CO2 Removal Membrane Sales 2018-2023 (K Units)
- Figure 37. Middle East & Africa CO2 Removal Membrane Revenue 2018-2023 (\$ Millions)
- Figure 38. Americas CO2 Removal Membrane Sales Market Share by Country in 2022
- Figure 39. Americas CO2 Removal Membrane Revenue Market Share by Country in 2022
- Figure 40. Americas CO2 Removal Membrane Sales Market Share by Type (2018-2023)
- Figure 41. Americas CO2 Removal Membrane Sales Market Share by Application (2018-2023)
- Figure 42. United States CO2 Removal Membrane Revenue Growth 2018-2023 (\$ Millions)
- Figure 43. Canada CO2 Removal Membrane Revenue Growth 2018-2023 (\$ Millions)
- Figure 44. Mexico CO2 Removal Membrane Revenue Growth 2018-2023 (\$ Millions)
- Figure 45. Brazil CO2 Removal Membrane Revenue Growth 2018-2023 (\$ Millions)
- Figure 46. APAC CO2 Removal Membrane Sales Market Share by Region in 2022
- Figure 47. APAC CO2 Removal Membrane Revenue Market Share by Regions in 2022
- Figure 48. APAC CO2 Removal Membrane Sales Market Share by Type (2018-2023)
- Figure 49. APAC CO2 Removal Membrane Sales Market Share by Application (2018-2023)
- Figure 50. China CO2 Removal Membrane Revenue Growth 2018-2023 (\$ Millions)
- Figure 51. Japan CO2 Removal Membrane Revenue Growth 2018-2023 (\$ Millions)
- Figure 52. South Korea CO2 Removal Membrane Revenue Growth 2018-2023 (\$ Millions)
- Figure 53. Southeast Asia CO2 Removal Membrane Revenue Growth 2018-2023 (\$ Millions)
- Figure 54. India CO2 Removal Membrane Revenue Growth 2018-2023 (\$ Millions)
- Figure 55. Australia CO2 Removal Membrane Revenue Growth 2018-2023 (\$ Millions)
- Figure 56. China Taiwan CO2 Removal Membrane Revenue Growth 2018-2023 (\$ Millions)



- Figure 57. Europe CO2 Removal Membrane Sales Market Share by Country in 2022
- Figure 58. Europe CO2 Removal Membrane Revenue Market Share by Country in 2022
- Figure 59. Europe CO2 Removal Membrane Sales Market Share by Type (2018-2023)
- Figure 60. Europe CO2 Removal Membrane Sales Market Share by Application (2018-2023)
- Figure 61. Germany CO2 Removal Membrane Revenue Growth 2018-2023 (\$ Millions)
- Figure 62. France CO2 Removal Membrane Revenue Growth 2018-2023 (\$ Millions)
- Figure 63. UK CO2 Removal Membrane Revenue Growth 2018-2023 (\$ Millions)
- Figure 64. Italy CO2 Removal Membrane Revenue Growth 2018-2023 (\$ Millions)
- Figure 65. Russia CO2 Removal Membrane Revenue Growth 2018-2023 (\$ Millions)
- Figure 66. Middle East & Africa CO2 Removal Membrane Sales Market Share by Country in 2022
- Figure 67. Middle East & Africa CO2 Removal Membrane Revenue Market Share by Country in 2022
- Figure 68. Middle East & Africa CO2 Removal Membrane Sales Market Share by Type (2018-2023)
- Figure 69. Middle East & Africa CO2 Removal Membrane Sales Market Share by Application (2018-2023)
- Figure 70. Egypt CO2 Removal Membrane Revenue Growth 2018-2023 (\$ Millions)
- Figure 71. South Africa CO2 Removal Membrane Revenue Growth 2018-2023 (\$ Millions)
- Figure 72. Israel CO2 Removal Membrane Revenue Growth 2018-2023 (\$ Millions)
- Figure 73. Turkey CO2 Removal Membrane Revenue Growth 2018-2023 (\$ Millions)
- Figure 74. GCC Country CO2 Removal Membrane Revenue Growth 2018-2023 (\$ Millions)
- Figure 75. Manufacturing Cost Structure Analysis of CO2 Removal Membrane in 2022
- Figure 76. Manufacturing Process Analysis of CO2 Removal Membrane
- Figure 77. Industry Chain Structure of CO2 Removal Membrane
- Figure 78. Channels of Distribution
- Figure 79. Global CO2 Removal Membrane Sales Market Forecast by Region (2024-2029)
- Figure 80. Global CO2 Removal Membrane Revenue Market Share Forecast by Region (2024-2029)
- Figure 81. Global CO2 Removal Membrane Sales Market Share Forecast by Type (2024-2029)
- Figure 82. Global CO2 Removal Membrane Revenue Market Share Forecast by Type (2024-2029)
- Figure 83. Global CO2 Removal Membrane Sales Market Share Forecast by Application (2024-2029)



Figure 84. Global CO2 Removal Membrane Revenue Market Share Forecast by Application (2024-2029)



# I would like to order

Product name: Global CO2 Removal Membrane Market Growth 2023-2029

Product link: <a href="https://marketpublishers.com/r/G7C7070275F1EN.html">https://marketpublishers.com/r/G7C7070275F1EN.html</a>

Price: US\$ 3,660.00 (Single User License / Electronic Delivery)

If you want to order Corporate License or Hard Copy, please, contact our Customer

Service:

info@marketpublishers.com

# **Payment**

First name:

To pay by Credit Card (Visa, MasterCard, American Express, PayPal), please, click button on product page <a href="https://marketpublishers.com/r/G7C7070275F1EN.html">https://marketpublishers.com/r/G7C7070275F1EN.html</a>

To pay by Wire Transfer, please, fill in your contact details in the form below:

Last name:	
Email:	
Company:	
Address:	
City:	
Zip code:	
Country:	
Tel:	
Fax:	
Your message:	
	**All fields are required
	Custumer signature

To place an order via fax simply print this form, fill in the information below and fax the completed form to  $+44\ 20\ 7900\ 3970$ 

& Conditions at https://marketpublishers.com/docs/terms.html

Please, note that by ordering from marketpublishers.com you are agreeing to our Terms