

# Global CO2 Fractional Laser System Market Growth 2023-2029

https://marketpublishers.com/r/G6AEEB1AD265EN.html

Date: November 2023

Pages: 109

Price: US\$ 3,660.00 (Single User License)

ID: G6AEEB1AD265EN

# **Abstracts**

The report requires updating with new data and is sent in 48 hours after order is placed.

According to our LPI (LP Information) latest study, the global CO2 Fractional Laser System market size was valued at US\$ million in 2022. With growing demand in downstream market, the CO2 Fractional Laser System is forecast to a readjusted size of US\$ million by 2029 with a CAGR of % during review period.

The research report highlights the growth potential of the global CO2 Fractional Laser System market. CO2 Fractional Laser System are expected to show stable growth in the future market. However, product differentiation, reducing costs, and supply chain optimization remain crucial for the widespread adoption of CO2 Fractional Laser System. Market players need to invest in research and development, forge strategic partnerships, and align their offerings with evolving consumer preferences to capitalize on the immense opportunities presented by the CO2 Fractional Laser System market.

The CO2 Fractional Laser System is a medical device used for various dermatological procedures. It uses a carbon dioxide (CO2) laser to deliver precise and controlled beams of light energy to the skin. This laser technology can be used for skin resurfacing, scar revision, wrinkle reduction, and other cosmetic treatments.

## Key Features:

The report on CO2 Fractional Laser System market reflects various aspects and provide valuable insights into the industry.

Market Size and Growth: The research report provide an overview of the current size



and growth of the CO2 Fractional Laser System market. It may include historical data, market segmentation by Type (e.g., Air-cooled, Water-cooled), and regional breakdowns.

Market Drivers and Challenges: The report can identify and analyse the factors driving the growth of the CO2 Fractional Laser System market, such as government regulations, environmental concerns, technological advancements, and changing consumer preferences. It can also highlight the challenges faced by the industry, including infrastructure limitations, range anxiety, and high upfront costs.

Competitive Landscape: The research report provides analysis of the competitive landscape within the CO2 Fractional Laser System market. It includes profiles of key players, their market share, strategies, and product offerings. The report can also highlight emerging players and their potential impact on the market.

Technological Developments: The research report can delve into the latest technological developments in the CO2 Fractional Laser System industry. This include advancements in CO2 Fractional Laser System technology, CO2 Fractional Laser System new entrants, CO2 Fractional Laser System new investment, and other innovations that are shaping the future of CO2 Fractional Laser System.

Downstream Procumbent Preference: The report can shed light on customer procumbent behaviour and adoption trends in the CO2 Fractional Laser System market. It includes factors influencing customer 'purchasing decisions, preferences for CO2 Fractional Laser System product.

Government Policies and Incentives: The research report analyse the impact of government policies and incentives on the CO2 Fractional Laser System market. This may include an assessment of regulatory frameworks, subsidies, tax incentives, and other measures aimed at promoting CO2 Fractional Laser System market. The report also evaluates the effectiveness of these policies in driving market growth.

Environmental Impact and Sustainability: The research report assess the environmental impact and sustainability aspects of the CO2 Fractional Laser System market.

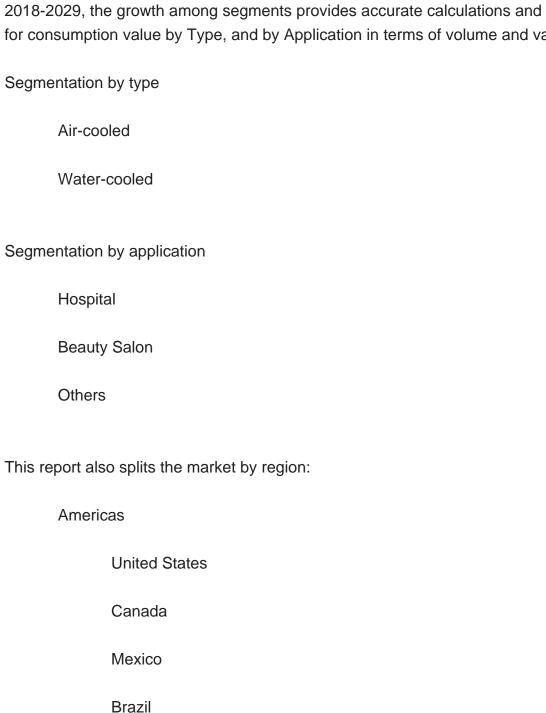
Market Forecasts and Future Outlook: Based on the analysis conducted, the research report provide market forecasts and outlook for the CO2 Fractional Laser System industry. This includes projections of market size, growth rates, regional trends, and predictions on technological advancements and policy developments.



Recommendations and Opportunities: The report conclude with recommendations for industry stakeholders, policymakers, and investors. It highlights potential opportunities for market players to capitalize on emerging trends, overcome challenges, and contribute to the growth and development of the CO2 Fractional Laser System market.

# Market Segmentation:

CO2 Fractional Laser System market is split by Type and by Application. For the period 2018-2029, the growth among segments provides accurate calculations and forecasts for consumption value by Type, and by Application in terms of volume and value.

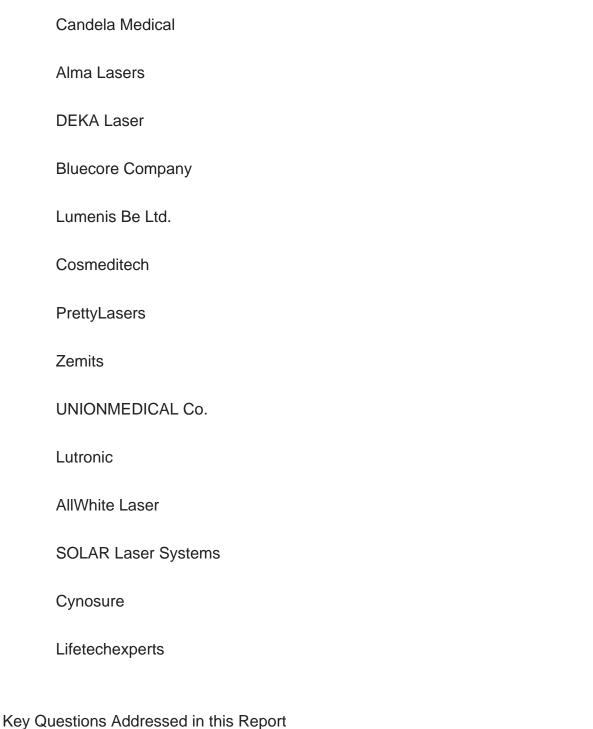




APAC	
	China
	Japan
	Korea
	Southeast Asia
	India
	Australia
Europe	
	Germany
	France
	UK
	Italy
	Russia
Middle East & Africa	
	Egypt
	South Africa
	Israel
	Turkey
	GCC Countries



The below companies that are profiled have been selected based on inputs gathered from primary experts and analyzing the company's coverage, product portfolio, its market penetration.



What is the 10-year outlook for the global CO2 Fractional Laser System market?

What factors are driving CO2 Fractional Laser System market growth, globally and by region?



Which technologies are poised for the fastest growth by market and region?

How do CO2 Fractional Laser System market opportunities vary by end market size?

How does CO2 Fractional Laser System break out type, application?



# **Contents**

The report requires updating with new data and is sent in 48 hours after order is placed.

According to our LPI (LP Information) latest study, the global CO2 Fractional Laser System market size was valued at US\$ million in 2022. With growing demand in downstream market, the CO2 Fractional Laser System is forecast to a readjusted size of US\$ million by 2029 with a CAGR of % during review period.

The research report highlights the growth potential of the global CO2 Fractional Laser System market. CO2 Fractional Laser System are expected to show stable growth in the future market. However, product differentiation, reducing costs, and supply chain optimization remain crucial for the widespread adoption of CO2 Fractional Laser System. Market players need to invest in research and development, forge strategic partnerships, and align their offerings with evolving consumer preferences to capitalize on the immense opportunities presented by the CO2 Fractional Laser System market.

The CO2 Fractional Laser System is a medical device used for various dermatological procedures. It uses a carbon dioxide (CO2) laser to deliver precise and controlled beams of light energy to the skin. This laser technology can be used for skin resurfacing, scar revision, wrinkle reduction, and other cosmetic treatments.

## Key Features:

The report on CO2 Fractional Laser System market reflects various aspects and provide valuable insights into the industry.

Market Size and Growth: The research report provide an overview of the current size and growth of the CO2 Fractional Laser System market. It may include historical data, market segmentation by Type (e.g., Air-cooled, Water-cooled), and regional breakdowns.

Market Drivers and Challenges: The report can identify and analyse the factors driving the growth of the CO2 Fractional Laser System market, such as government regulations, environmental concerns, technological advancements, and changing consumer preferences. It can also highlight the challenges faced by the industry, including infrastructure limitations, range anxiety, and high upfront costs.



Competitive Landscape: The research report provides analysis of the competitive landscape within the CO2 Fractional Laser System market. It includes profiles of key players, their market share, strategies, and product offerings. The report can also highlight emerging players and their potential impact on the market.

Technological Developments: The research report can delve into the latest technological developments in the CO2 Fractional Laser System industry. This include advancements in CO2 Fractional Laser System technology, CO2 Fractional Laser System new entrants, CO2 Fractional Laser System new investment, and other innovations that are shaping the future of CO2 Fractional Laser System.

Downstream Procumbent Preference: The report can shed light on customer procumbent behaviour and adoption trends in the CO2 Fractional Laser System market. It includes factors influencing customer 'purchasing decisions, preferences for CO2 Fractional Laser System product.

Government Policies and Incentives: The research report analyse the impact of government policies and incentives on the CO2 Fractional Laser System market. This may include an assessment of regulatory frameworks, subsidies, tax incentives, and other measures aimed at promoting CO2 Fractional Laser System market. The report also evaluates the effectiveness of these policies in driving market growth.

Environmental Impact and Sustainability: The research report assess the environmental impact and sustainability aspects of the CO2 Fractional Laser System market.

Market Forecasts and Future Outlook: Based on the analysis conducted, the research report provide market forecasts and outlook for the CO2 Fractional Laser System industry. This includes projections of market size, growth rates, regional trends, and predictions on technological advancements and policy developments.

Recommendations and Opportunities: The report conclude with recommendations for industry stakeholders, policymakers, and investors. It highlights potential opportunities for market players to capitalize on emerging trends, overcome challenges, and contribute to the growth and development of the CO2 Fractional Laser System market.

## Market Segmentation:

CO2 Fractional Laser System market is split by Type and by Application. For the period 2018-2029, the growth among segments provides accurate calculations and forecasts




for consumption value by Type, and by Application in terms of volume and value.

by type	
led	
cooled	
by application	
Hospital	
Beauty Salon	
o splits the market by region:	
as	
United States	
Canada	
Mexico	
Brazil	
China	
Japan	
Korea	

Southeast Asia





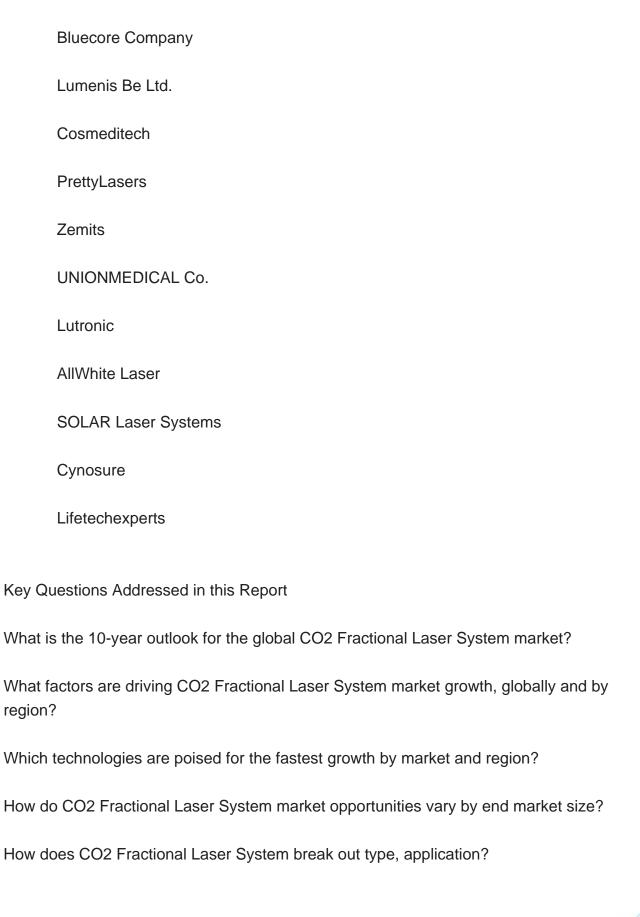
The below companies that are profiled have been selected based on inputs gathered from primary experts and analyzing the company's coverage, product portfolio, its market penetration.

Candela Medical

Alma Lasers

**DEKA Laser** 







# **List Of Tables**

#### LIST OF TABLES

- Table 1. CO2 Fractional Laser System Annual Sales CAGR by Geographic Region (2018, 2022 & 2029) & (\$ millions)
- Table 2. CO2 Fractional Laser System Annual Sales CAGR by Country/Region (2018, 2022 & 2029) & (\$ millions)
- Table 3. Major Players of Air-cooled
- Table 4. Major Players of Water-cooled
- Table 5. Global CO2 Fractional Laser System Sales by Type (2018-2023) & (K Units)
- Table 6. Global CO2 Fractional Laser System Sales Market Share by Type (2018-2023)
- Table 7. Global CO2 Fractional Laser System Revenue by Type (2018-2023) & (\$ million)
- Table 8. Global CO2 Fractional Laser System Revenue Market Share by Type (2018-2023)
- Table 9. Global CO2 Fractional Laser System Sale Price by Type (2018-2023) & (US\$/Unit)
- Table 10. Global CO2 Fractional Laser System Sales by Application (2018-2023) & (K Units)
- Table 11. Global CO2 Fractional Laser System Sales Market Share by Application (2018-2023)
- Table 12. Global CO2 Fractional Laser System Revenue by Application (2018-2023)
- Table 13. Global CO2 Fractional Laser System Revenue Market Share by Application (2018-2023)
- Table 14. Global CO2 Fractional Laser System Sale Price by Application (2018-2023) & (US\$/Unit)
- Table 15. Global CO2 Fractional Laser System Sales by Company (2018-2023) & (K Units)
- Table 16. Global CO2 Fractional Laser System Sales Market Share by Company (2018-2023)
- Table 17. Global CO2 Fractional Laser System Revenue by Company (2018-2023) (\$ Millions)
- Table 18. Global CO2 Fractional Laser System Revenue Market Share by Company (2018-2023)
- Table 19. Global CO2 Fractional Laser System Sale Price by Company (2018-2023) & (US\$/Unit)
- Table 20. Key Manufacturers CO2 Fractional Laser System Producing Area Distribution and Sales Area



- Table 21. Players CO2 Fractional Laser System Products Offered
- Table 22. CO2 Fractional Laser System Concentration Ratio (CR3, CR5 and CR10) & (2018-2023)
- Table 23. New Products and Potential Entrants
- Table 24. Mergers & Acquisitions, Expansion
- Table 25. Global CO2 Fractional Laser System Sales by Geographic Region (2018-2023) & (K Units)
- Table 26. Global CO2 Fractional Laser System Sales Market Share Geographic Region (2018-2023)
- Table 27. Global CO2 Fractional Laser System Revenue by Geographic Region (2018-2023) & (\$ millions)
- Table 28. Global CO2 Fractional Laser System Revenue Market Share by Geographic Region (2018-2023)
- Table 29. Global CO2 Fractional Laser System Sales by Country/Region (2018-2023) & (K Units)
- Table 30. Global CO2 Fractional Laser System Sales Market Share by Country/Region (2018-2023)
- Table 31. Global CO2 Fractional Laser System Revenue by Country/Region (2018-2023) & (\$ millions)
- Table 32. Global CO2 Fractional Laser System Revenue Market Share by Country/Region (2018-2023)
- Table 33. Americas CO2 Fractional Laser System Sales by Country (2018-2023) & (K Units)
- Table 34. Americas CO2 Fractional Laser System Sales Market Share by Country (2018-2023)
- Table 35. Americas CO2 Fractional Laser System Revenue by Country (2018-2023) & (\$ Millions)
- Table 36. Americas CO2 Fractional Laser System Revenue Market Share by Country (2018-2023)
- Table 37. Americas CO2 Fractional Laser System Sales by Type (2018-2023) & (K Units)
- Table 38. Americas CO2 Fractional Laser System Sales by Application (2018-2023) & (K Units)
- Table 39. APAC CO2 Fractional Laser System Sales by Region (2018-2023) & (K Units)
- Table 40. APAC CO2 Fractional Laser System Sales Market Share by Region (2018-2023)
- Table 41. APAC CO2 Fractional Laser System Revenue by Region (2018-2023) & (\$ Millions)
- Table 42. APAC CO2 Fractional Laser System Revenue Market Share by Region



(2018-2023)

Table 43. APAC CO2 Fractional Laser System Sales by Type (2018-2023) & (K Units)

Table 44. APAC CO2 Fractional Laser System Sales by Application (2018-2023) & (K Units)

Table 45. Europe CO2 Fractional Laser System Sales by Country (2018-2023) & (K Units)

Table 46. Europe CO2 Fractional Laser System Sales Market Share by Country (2018-2023)

Table 47. Europe CO2 Fractional Laser System Revenue by Country (2018-2023) & (\$ Millions)

Table 48. Europe CO2 Fractional Laser System Revenue Market Share by Country (2018-2023)

Table 49. Europe CO2 Fractional Laser System Sales by Type (2018-2023) & (K Units)

Table 50. Europe CO2 Fractional Laser System Sales by Application (2018-2023) & (K Units)

Table 51. Middle East & Africa CO2 Fractional Laser System Sales by Country (2018-2023) & (K Units)

Table 52. Middle East & Africa CO2 Fractional Laser System Sales Market Share by Country (2018-2023)

Table 53. Middle East & Africa CO2 Fractional Laser System Revenue by Country (2018-2023) & (\$ Millions)

Table 54. Middle East & Africa CO2 Fractional Laser System Revenue Market Share by Country (2018-2023)

Table 55. Middle East & Africa CO2 Fractional Laser System Sales by Type (2018-2023) & (K Units)

Table 56. Middle East & Africa CO2 Fractional Laser System Sales by Application (2018-2023) & (K Units)

Table 57. Key Market Drivers & Growth Opportunities of CO2 Fractional Laser System

Table 58. Key Market Challenges & Risks of CO2 Fractional Laser System

Table 59. Key Industry Trends of CO2 Fractional Laser System

Table 60. CO2 Fractional Laser System Raw Material

Table 61. Key Suppliers of Raw Materials

Table 62. CO2 Fractional Laser System Distributors List

Table 63. CO2 Fractional Laser System Customer List

Table 64. Global CO2 Fractional Laser System Sales Forecast by Region (2024-2029) & (K Units)

Table 65. Global CO2 Fractional Laser System Revenue Forecast by Region (2024-2029) & (\$ millions)

Table 66. Americas CO2 Fractional Laser System Sales Forecast by Country



(2024-2029) & (K Units)

Table 67. Americas CO2 Fractional Laser System Revenue Forecast by Country (2024-2029) & (\$ millions)

Table 68. APAC CO2 Fractional Laser System Sales Forecast by Region (2024-2029) & (K Units)

Table 69. APAC CO2 Fractional Laser System Revenue Forecast by Region (2024-2029) & (\$ millions)

Table 70. Europe CO2 Fractional Laser System Sales Forecast by Country (2024-2029) & (K Units)

Table 71. Europe CO2 Fractional Laser System Revenue Forecast by Country (2024-2029) & (\$ millions)

Table 72. Middle East & Africa CO2 Fractional Laser System Sales Forecast by Country (2024-2029) & (K Units)

Table 73. Middle East & Africa CO2 Fractional Laser System Revenue Forecast by Country (2024-2029) & (\$ millions)

Table 74. Global CO2 Fractional Laser System Sales Forecast by Type (2024-2029) & (K Units)

Table 75. Global CO2 Fractional Laser System Revenue Forecast by Type (2024-2029) & (\$ Millions)

Table 76. Global CO2 Fractional Laser System Sales Forecast by Application (2024-2029) & (K Units)

Table 77. Global CO2 Fractional Laser System Revenue Forecast by Application (2024-2029) & (\$ Millions)

Table 78. Candela Medical Basic Information, CO2 Fractional Laser System Manufacturing Base, Sales Area and Its Competitors

Table 79. Candela Medical CO2 Fractional Laser System Product Portfolios and Specifications

Table 80. Candela Medical CO2 Fractional Laser System Sales (K Units), Revenue (\$ Million), Price (US\$/Unit) and Gross Margin (2018-2023)

Table 81. Candela Medical Main Business

Table 82. Candela Medical Latest Developments

Table 83. Alma Lasers Basic Information, CO2 Fractional Laser System Manufacturing Base, Sales Area and Its Competitors

Table 84. Alma Lasers CO2 Fractional Laser System Product Portfolios and Specifications

Table 85. Alma Lasers CO2 Fractional Laser System Sales (K Units), Revenue (\$ Million), Price (US\$/Unit) and Gross Margin (2018-2023)

Table 86. Alma Lasers Main Business

Table 87. Alma Lasers Latest Developments



Table 88. DEKA Laser Basic Information, CO2 Fractional Laser System Manufacturing Base, Sales Area and Its Competitors

Table 89. DEKA Laser CO2 Fractional Laser System Product Portfolios and Specifications

Table 90. DEKA Laser CO2 Fractional Laser System Sales (K Units), Revenue (\$ Million), Price (US\$/Unit) and Gross Margin (2018-2023)

Table 91. DEKA Laser Main Business

Table 92. DEKA Laser Latest Developments

Table 93. Bluecore Company Basic Information, CO2 Fractional Laser System Manufacturing Base, Sales Area and Its Competitors

Table 94. Bluecore Company CO2 Fractional Laser System Product Portfolios and Specifications

Table 95. Bluecore Company CO2 Fractional Laser System Sales (K Units), Revenue (\$ Million), Price (US\$/Unit) and Gross Margin (2018-2023)

Table 96. Bluecore Company Main Business

Table 97. Bluecore Company Latest Developments

Table 98. Lumenis Be Ltd. Basic Information, CO2 Fractional Laser System

Manufacturing Base, Sales Area and Its Competitors

Table 99. Lumenis Be Ltd. CO2 Fractional Laser System Product Portfolios and Specifications

Table 100. Lumenis Be Ltd. CO2 Fractional Laser System Sales (K Units), Revenue (\$ Million), Price (US\$/Unit) and Gross Margin (2018-2023)

Table 101. Lumenis Be Ltd. Main Business

Table 102. Lumenis Be Ltd. Latest Developments

Table 103. Cosmeditech Basic Information, CO2 Fractional Laser System

Manufacturing Base, Sales Area and Its Competitors

Table 104. Cosmeditech CO2 Fractional Laser System Product Portfolios and Specifications

Table 105. Cosmeditech CO2 Fractional Laser System Sales (K Units), Revenue (\$ Million), Price (US\$/Unit) and Gross Margin (2018-2023)

Table 106. Cosmeditech Main Business

Table 107. Cosmeditech Latest Developments

Table 108. PrettyLasers Basic Information, CO2 Fractional Laser System Manufacturing Base, Sales Area and Its Competitors

Table 109. PrettyLasers CO2 Fractional Laser System Product Portfolios and Specifications

Table 110. PrettyLasers CO2 Fractional Laser System Sales (K Units), Revenue (\$ Million), Price (US\$/Unit) and Gross Margin (2018-2023)

Table 111. PrettyLasers Main Business



Table 112. PrettyLasers Latest Developments

Table 113. Zemits Basic Information, CO2 Fractional Laser System Manufacturing

Base, Sales Area and Its Competitors

Table 114. Zemits CO2 Fractional Laser System Product Portfolios and Specifications

Table 115. Zemits CO2 Fractional Laser System Sales (K Units), Revenue (\$ Million),

Price (US\$/Unit) and Gross Margin (2018-2023)

Table 116. Zemits Main Business

Table 117. Zemits Latest Developments

Table 118. UNIONMEDICAL Co. Basic Information, CO2 Fractional Laser System

Manufacturing Base, Sales Area and Its Competitors

Table 119. UNIONMEDICAL Co. CO2 Fractional Laser System Product Portfolios and Specifications

Table 120. UNIONMEDICAL Co. CO2 Fractional Laser System Sales (K Units),

Revenue (\$ Million), Price (US\$/Unit) and Gross Margin (2018-2023)

Table 121. UNIONMEDICAL Co. Main Business

Table 122. UNIONMEDICAL Co. Latest Developments

Table 123. Lutronic Basic Information, CO2 Fractional Laser System Manufacturing

Base, Sales Area and Its Competitors

Table 124. Lutronic CO2 Fractional Laser System Product Portfolios and Specifications

Table 125. Lutronic CO2 Fractional Laser System Sales (K Units), Revenue (\$ Million),

Price (US\$/Unit) and Gross Margin (2018-2023)

Table 126. Lutronic Main Business

Table 127. Lutronic Latest Developments

Table 128. AllWhite Laser Basic Information, CO2 Fractional Laser System

Manufacturing Base, Sales Area and Its Competitors

Table 129. AllWhite Laser CO2 Fractional Laser System Product Portfolios and Specifications

Table 130. AllWhite Laser CO2 Fractional Laser System Sales (K Units), Revenue (\$

Million), Price (US\$/Unit) and Gross Margin (2018-2023)

Table 131. AllWhite Laser Main Business

Table 132. AllWhite Laser Latest Developments

Table 133. SOLAR Laser Systems Basic Information, CO2 Fractional Laser System

Manufacturing Base, Sales Area and Its Competitors

Table 134. SOLAR Laser Systems CO2 Fractional Laser System Product Portfolios and Specifications

Table 135. SOLAR Laser Systems CO2 Fractional Laser System Sales (K Units),

Revenue (\$ Million), Price (US\$/Unit) and Gross Margin (2018-2023)

Table 136. SOLAR Laser Systems Main Business

Table 137. SOLAR Laser Systems Latest Developments



Table 138. Cynosure Basic Information, CO2 Fractional Laser System Manufacturing Base, Sales Area and Its Competitors

Table 139. Cynosure CO2 Fractional Laser System Product Portfolios and Specifications

Table 140. Cynosure CO2 Fractional Laser System Sales (K Units), Revenue (\$ Million), Price (US\$/Unit) and Gross Margin (2018-2023)

Table 141. Cynosure Main Business

Table 142. Cynosure Latest Developments

Table 143. Lifetechexperts Basic Information, CO2 Fractional Laser System

Manufacturing Base, Sales Area and Its Competitors

Table 144. Lifetechexperts CO2 Fractional Laser System Product Portfolios and Specifications

Table 145. Lifetechexperts CO2 Fractional Laser System Sales (K Units), Revenue (\$ Million), Price (US\$/Unit) and Gross Margin (2018-2023)

Table 146. Lifetechexperts Main Business

Table 147. Lifetechexperts Latest Developments



# **List Of Figures**

#### LIST OF FIGURES

- Figure 1. Picture of CO2 Fractional Laser System
- Figure 2. CO2 Fractional Laser System Report Years Considered
- Figure 3. Research Objectives
- Figure 4. Research Methodology
- Figure 5. Research Process and Data Source
- Figure 6. Global CO2 Fractional Laser System Sales Growth Rate 2018-2029 (K Units)
- Figure 7. Global CO2 Fractional Laser System Revenue Growth Rate 2018-2029 (\$ Millions)
- Figure 8. CO2 Fractional Laser System Sales by Region (2018, 2022 & 2029) & (\$ Millions)
- Figure 9. Product Picture of Air-cooled
- Figure 10. Product Picture of Water-cooled
- Figure 11. Global CO2 Fractional Laser System Sales Market Share by Type in 2022
- Figure 12. Global CO2 Fractional Laser System Revenue Market Share by Type (2018-2023)
- Figure 13. CO2 Fractional Laser System Consumed in Hospital
- Figure 14. Global CO2 Fractional Laser System Market: Hospital (2018-2023) & (K Units)
- Figure 15. CO2 Fractional Laser System Consumed in Beauty Salon
- Figure 16. Global CO2 Fractional Laser System Market: Beauty Salon (2018-2023) & (K Units)
- Figure 17. CO2 Fractional Laser System Consumed in Others
- Figure 18. Global CO2 Fractional Laser System Market: Others (2018-2023) & (K Units)
- Figure 19. Global CO2 Fractional Laser System Sales Market Share by Application (2022)
- Figure 20. Global CO2 Fractional Laser System Revenue Market Share by Application in 2022
- Figure 21. CO2 Fractional Laser System Sales Market by Company in 2022 (K Units)
- Figure 22. Global CO2 Fractional Laser System Sales Market Share by Company in 2022
- Figure 23. CO2 Fractional Laser System Revenue Market by Company in 2022 (\$ Million)
- Figure 24. Global CO2 Fractional Laser System Revenue Market Share by Company in 2022
- Figure 25. Global CO2 Fractional Laser System Sales Market Share by Geographic



Region (2018-2023)

Figure 26. Global CO2 Fractional Laser System Revenue Market Share by Geographic Region in 2022

Figure 27. Americas CO2 Fractional Laser System Sales 2018-2023 (K Units)

Figure 28. Americas CO2 Fractional Laser System Revenue 2018-2023 (\$ Millions)

Figure 29. APAC CO2 Fractional Laser System Sales 2018-2023 (K Units)

Figure 30. APAC CO2 Fractional Laser System Revenue 2018-2023 (\$ Millions)

Figure 31. Europe CO2 Fractional Laser System Sales 2018-2023 (K Units)

Figure 32. Europe CO2 Fractional Laser System Revenue 2018-2023 (\$ Millions)

Figure 33. Middle East & Africa CO2 Fractional Laser System Sales 2018-2023 (K Units)

Figure 34. Middle East & Africa CO2 Fractional Laser System Revenue 2018-2023 (\$ Millions)

Figure 35. Americas CO2 Fractional Laser System Sales Market Share by Country in 2022

Figure 36. Americas CO2 Fractional Laser System Revenue Market Share by Country in 2022

Figure 37. Americas CO2 Fractional Laser System Sales Market Share by Type (2018-2023)

Figure 38. Americas CO2 Fractional Laser System Sales Market Share by Application (2018-2023)

Figure 39. United States CO2 Fractional Laser System Revenue Growth 2018-2023 (\$ Millions)

Figure 40. Canada CO2 Fractional Laser System Revenue Growth 2018-2023 (\$ Millions)

Figure 41. Mexico CO2 Fractional Laser System Revenue Growth 2018-2023 (\$ Millions)

Figure 42. Brazil CO2 Fractional Laser System Revenue Growth 2018-2023 (\$ Millions)

Figure 43. APAC CO2 Fractional Laser System Sales Market Share by Region in 2022

Figure 44. APAC CO2 Fractional Laser System Revenue Market Share by Regions in 2022

Figure 45. APAC CO2 Fractional Laser System Sales Market Share by Type (2018-2023)

Figure 46. APAC CO2 Fractional Laser System Sales Market Share by Application (2018-2023)

Figure 47. China CO2 Fractional Laser System Revenue Growth 2018-2023 (\$ Millions)

Figure 48. Japan CO2 Fractional Laser System Revenue Growth 2018-2023 (\$ Millions)

Figure 49. South Korea CO2 Fractional Laser System Revenue Growth 2018-2023 (\$ Millions)



- Figure 50. Southeast Asia CO2 Fractional Laser System Revenue Growth 2018-2023 (\$ Millions)
- Figure 51. India CO2 Fractional Laser System Revenue Growth 2018-2023 (\$ Millions)
- Figure 52. Australia CO2 Fractional Laser System Revenue Growth 2018-2023 (\$ Millions)
- Figure 53. China Taiwan CO2 Fractional Laser System Revenue Growth 2018-2023 (\$ Millions)
- Figure 54. Europe CO2 Fractional Laser System Sales Market Share by Country in 2022
- Figure 55. Europe CO2 Fractional Laser System Revenue Market Share by Country in 2022
- Figure 56. Europe CO2 Fractional Laser System Sales Market Share by Type (2018-2023)
- Figure 57. Europe CO2 Fractional Laser System Sales Market Share by Application (2018-2023)
- Figure 58. Germany CO2 Fractional Laser System Revenue Growth 2018-2023 (\$ Millions)
- Figure 59. France CO2 Fractional Laser System Revenue Growth 2018-2023 (\$ Millions)
- Figure 60. UK CO2 Fractional Laser System Revenue Growth 2018-2023 (\$ Millions)
- Figure 61. Italy CO2 Fractional Laser System Revenue Growth 2018-2023 (\$ Millions)
- Figure 62. Russia CO2 Fractional Laser System Revenue Growth 2018-2023 (\$ Millions)
- Figure 63. Middle East & Africa CO2 Fractional Laser System Sales Market Share by Country in 2022
- Figure 64. Middle East & Africa CO2 Fractional Laser System Revenue Market Share by Country in 2022
- Figure 65. Middle East & Africa CO2 Fractional Laser System Sales Market Share by Type (2018-2023)
- Figure 66. Middle East & Africa CO2 Fractional Laser System Sales Market Share by Application (2018-2023)
- Figure 67. Egypt CO2 Fractional Laser System Revenue Growth 2018-2023 (\$ Millions)
- Figure 68. South Africa CO2 Fractional Laser System Revenue Growth 2018-2023 (\$ Millions)
- Figure 69. Israel CO2 Fractional Laser System Revenue Growth 2018-2023 (\$ Millions)
- Figure 70. Turkey CO2 Fractional Laser System Revenue Growth 2018-2023 (\$ Millions)
- Figure 71. GCC Country CO2 Fractional Laser System Revenue Growth 2018-2023 (\$ Millions)



Figure 72. Manufacturing Cost Structure Analysis of CO2 Fractional Laser System in 2022

Figure 73. Manufacturing Process Analysis of CO2 Fractional Laser System

Figure 74. Industry Chain Structure of CO2 Fractional Laser System

Figure 75. Channels of Distribution

Figure 76. Global CO2 Fractional Laser System Sales Market Forecast by Region (2024-2029)

Figure 77. Global CO2 Fractional Laser System Revenue Market Share Forecast by Region (2024-2029)

Figure 78. Global CO2 Fractional Laser System Sales Market Share Forecast by Type (2024-2029)

Figure 79. Global CO2 Fractional Laser System Revenue Market Share Forecast by Type (2024-2029)

Figure 80. Global CO2 Fractional Laser System Sales Market Share Forecast by Application (2024-2029)

Figure 81. Global CO2 Fractional Laser System Revenue Market Share Forecast by Application (2024-2029)



## I would like to order

Product name: Global CO2 Fractional Laser System Market Growth 2023-2029

Product link: <a href="https://marketpublishers.com/r/G6AEEB1AD265EN.html">https://marketpublishers.com/r/G6AEEB1AD265EN.html</a>

Price: US\$ 3,660.00 (Single User License / Electronic Delivery)

If you want to order Corporate License or Hard Copy, please, contact our Customer

Service:

info@marketpublishers.com

# **Payment**

To pay by Credit Card (Visa, MasterCard, American Express, PayPal), please, click button on product page <a href="https://marketpublishers.com/r/G6AEEB1AD265EN.html">https://marketpublishers.com/r/G6AEEB1AD265EN.html</a>

To pay by Wire Transfer, please, fill in your contact details in the form below:

First name:		
Last name:		
Email:		
Company:		
Address:		
City:		
Zip code:		
Country:		
Tel:		
Fax:		
Your message:		
	**All fields are required	
	Custumer signature	

& Conditions at <a href="https://marketpublishers.com/docs/terms.html">https://marketpublishers.com/docs/terms.html</a>

Please, note that by ordering from marketpublishers.com you are agreeing to our Terms

To place an order via fax simply print this form, fill in the information below and fax the completed form to +44 20 7900 3970