

Global Cloud Foundation Market Growth (Status and Outlook) 2024-2030

https://marketpublishers.com/r/G396D4805FC9EN.html

Date: June 2024

Pages: 115

Price: US\$ 3,660.00 (Single User License)

ID: G396D4805FC9EN

Abstracts

The report requires updating with new data and is sent in 48 hours after order is placed.

According to our LPI (LP Information) latest study, the global Cloud Foundation market size was valued at US\$ million in 2023. With growing demand in downstream market, the Cloud Foundation is forecast to a readjusted size of US\$ million by 2030 with a CAGR of % during review period.

The research report highlights the growth potential of the global Cloud Foundation market. Cloud Foundation are expected to show stable growth in the future market. However, product differentiation, reducing costs, and supply chain optimization remain crucial for the widespread adoption of Cloud Foundation. Market players need to invest in research and development, forge strategic partnerships, and align their offerings with evolving consumer preferences to capitalize on the immense opportunities presented by the Cloud Foundation market.

Key Features:

The report on Cloud Foundation market reflects various aspects and provide valuable insights into the industry.

Market Size and Growth: The research report provide an overview of the current size and growth of the Cloud Foundation market. It may include historical data, market segmentation by Type (e.g., Public Cloud, Private Cloud), and regional breakdowns.

Market Drivers and Challenges: The report can identify and analyse the factors driving the growth of the Cloud Foundation market, such as government regulations,



environmental concerns, technological advancements, and changing consumer preferences. It can also highlight the challenges faced by the industry, including infrastructure limitations, range anxiety, and high upfront costs.

Competitive Landscape: The research report provides analysis of the competitive landscape within the Cloud Foundation market. It includes profiles of key players, their market share, strategies, and product offerings. The report can also highlight emerging players and their potential impact on the market.

Technological Developments: The research report can delve into the latest technological developments in the Cloud Foundation industry. This include advancements in Cloud Foundation technology, Cloud Foundation new entrants, Cloud Foundation new investment, and other innovations that are shaping the future of Cloud Foundation.

Downstream Procumbent Preference: The report can shed light on customer procumbent behaviour and adoption trends in the Cloud Foundation market. It includes factors influencing customer 'purchasing decisions, preferences for Cloud Foundation product.

Government Policies and Incentives: The research report analyse the impact of government policies and incentives on the Cloud Foundation market. This may include an assessment of regulatory frameworks, subsidies, tax incentives, and other measures aimed at promoting Cloud Foundation market. The report also evaluates the effectiveness of these policies in driving market growth.

Environmental Impact and Sustainability: The research report assess the environmental impact and sustainability aspects of the Cloud Foundation market.

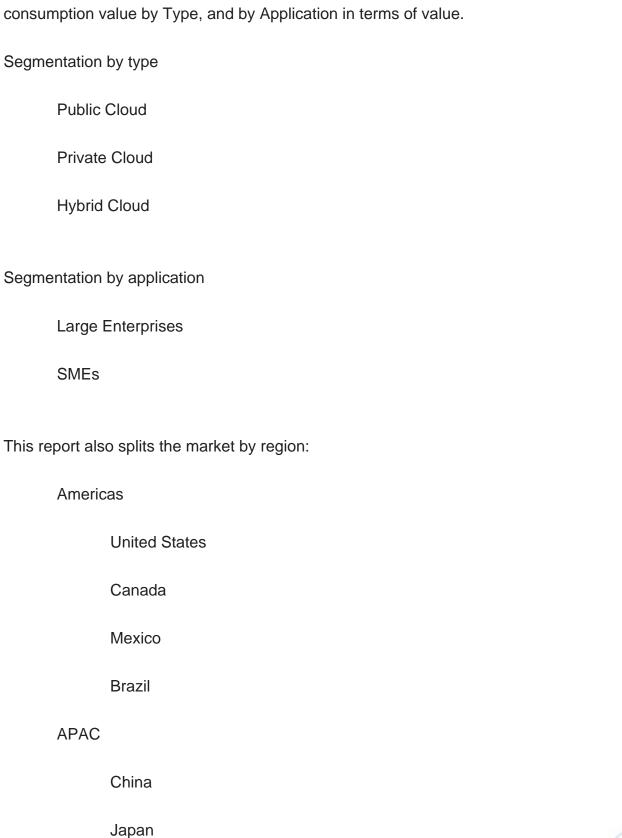
Market Forecasts and Future Outlook: Based on the analysis conducted, the research report provide market forecasts and outlook for the Cloud Foundation industry. This includes projections of market size, growth rates, regional trends, and predictions on technological advancements and policy developments.

Recommendations and Opportunities: The report conclude with recommendations for industry stakeholders, policymakers, and investors. It highlights potential opportunities for market players to capitalize on emerging trends, overcome challenges, and contribute to the growth and development of the Cloud Foundation market.

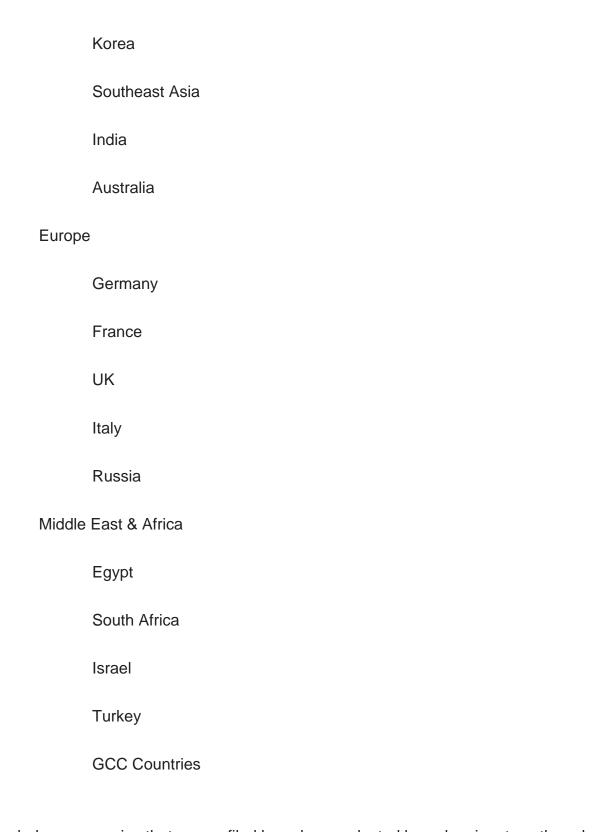


Market Segmentation:

Cloud Foundation market is split by Type and by Application. For the period 2019-2030, the growth among segments provides accurate calculations and forecasts for consumption value by Type, and by Application in terms of value.

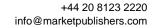






The below companies that are profiled have been selected based on inputs gathered from primary experts and analyzing the company's coverage, product portfolio, its market penetration.

VMware





NTT		
Google		
Amazon		
EXIN		
IBM		
DNX Solutions		
Microsoft		
phData		
Infosys		



Contents

1 SCOPE OF THE REPORT

- 1.1 Market Introduction
- 1.2 Years Considered
- 1.3 Research Objectives
- 1.4 Market Research Methodology
- 1.5 Research Process and Data Source
- 1.6 Economic Indicators
- 1.7 Currency Considered
- 1.8 Market Estimation Caveats

2 EXECUTIVE SUMMARY

- 2.1 World Market Overview
 - 2.1.1 Global Cloud Foundation Market Size 2019-2030
 - 2.1.2 Cloud Foundation Market Size CAGR by Region 2019 VS 2023 VS 2030
- 2.2 Cloud Foundation Segment by Type
 - 2.2.1 Public Cloud
 - 2.2.2 Private Cloud
 - 2.2.3 Hybrid Cloud
- 2.3 Cloud Foundation Market Size by Type
 - 2.3.1 Cloud Foundation Market Size CAGR by Type (2019 VS 2023 VS 2030)
 - 2.3.2 Global Cloud Foundation Market Size Market Share by Type (2019-2024)
- 2.4 Cloud Foundation Segment by Application
 - 2.4.1 Large Enterprises
 - 2.4.2 SMEs
- 2.5 Cloud Foundation Market Size by Application
 - 2.5.1 Cloud Foundation Market Size CAGR by Application (2019 VS 2023 VS 2030)
 - 2.5.2 Global Cloud Foundation Market Size Market Share by Application (2019-2024)

3 CLOUD FOUNDATION MARKET SIZE BY PLAYER

- 3.1 Cloud Foundation Market Size Market Share by Players
 - 3.1.1 Global Cloud Foundation Revenue by Players (2019-2024)
 - 3.1.2 Global Cloud Foundation Revenue Market Share by Players (2019-2024)
- 3.2 Global Cloud Foundation Key Players Head office and Products Offered
- 3.3 Market Concentration Rate Analysis



- 3.3.1 Competition Landscape Analysis
- 3.3.2 Concentration Ratio (CR3, CR5 and CR10) & (2022-2024)
- 3.4 New Products and Potential Entrants
- 3.5 Mergers & Acquisitions, Expansion

4 CLOUD FOUNDATION BY REGIONS

- 4.1 Cloud Foundation Market Size by Regions (2019-2024)
- 4.2 Americas Cloud Foundation Market Size Growth (2019-2024)
- 4.3 APAC Cloud Foundation Market Size Growth (2019-2024)
- 4.4 Europe Cloud Foundation Market Size Growth (2019-2024)
- 4.5 Middle East & Africa Cloud Foundation Market Size Growth (2019-2024)

5 AMERICAS

- 5.1 Americas Cloud Foundation Market Size by Country (2019-2024)
- 5.2 Americas Cloud Foundation Market Size by Type (2019-2024)
- 5.3 Americas Cloud Foundation Market Size by Application (2019-2024)
- 5.4 United States
- 5.5 Canada
- 5.6 Mexico
- 5.7 Brazil

6 APAC

- 6.1 APAC Cloud Foundation Market Size by Region (2019-2024)
- 6.2 APAC Cloud Foundation Market Size by Type (2019-2024)
- 6.3 APAC Cloud Foundation Market Size by Application (2019-2024)
- 6.4 China
- 6.5 Japan
- 6.6 Korea
- 6.7 Southeast Asia
- 6.8 India
- 6.9 Australia

7 EUROPE

- 7.1 Europe Cloud Foundation by Country (2019-2024)
- 7.2 Europe Cloud Foundation Market Size by Type (2019-2024)



- 7.3 Europe Cloud Foundation Market Size by Application (2019-2024)
- 7.4 Germany
- 7.5 France
- 7.6 UK
- 7.7 Italy
- 7.8 Russia

8 MIDDLE EAST & AFRICA

- 8.1 Middle East & Africa Cloud Foundation by Region (2019-2024)
- 8.2 Middle East & Africa Cloud Foundation Market Size by Type (2019-2024)
- 8.3 Middle East & Africa Cloud Foundation Market Size by Application (2019-2024)
- 8.4 Egypt
- 8.5 South Africa
- 8.6 Israel
- 8.7 Turkey
- 8.8 GCC Countries

9 MARKET DRIVERS, CHALLENGES AND TRENDS

- 9.1 Market Drivers & Growth Opportunities
- 9.2 Market Challenges & Risks
- 9.3 Industry Trends

10 GLOBAL CLOUD FOUNDATION MARKET FORECAST

- 10.1 Global Cloud Foundation Forecast by Regions (2025-2030)
 - 10.1.1 Global Cloud Foundation Forecast by Regions (2025-2030)
 - 10.1.2 Americas Cloud Foundation Forecast
 - 10.1.3 APAC Cloud Foundation Forecast
 - 10.1.4 Europe Cloud Foundation Forecast
- 10.1.5 Middle East & Africa Cloud Foundation Forecast
- 10.2 Americas Cloud Foundation Forecast by Country (2025-2030)
 - 10.2.1 United States Cloud Foundation Market Forecast
 - 10.2.2 Canada Cloud Foundation Market Forecast
 - 10.2.3 Mexico Cloud Foundation Market Forecast
 - 10.2.4 Brazil Cloud Foundation Market Forecast
- 10.3 APAC Cloud Foundation Forecast by Region (2025-2030)
 - 10.3.1 China Cloud Foundation Market Forecast



- 10.3.2 Japan Cloud Foundation Market Forecast
- 10.3.3 Korea Cloud Foundation Market Forecast
- 10.3.4 Southeast Asia Cloud Foundation Market Forecast
- 10.3.5 India Cloud Foundation Market Forecast
- 10.3.6 Australia Cloud Foundation Market Forecast
- 10.4 Europe Cloud Foundation Forecast by Country (2025-2030)
 - 10.4.1 Germany Cloud Foundation Market Forecast
 - 10.4.2 France Cloud Foundation Market Forecast
 - 10.4.3 UK Cloud Foundation Market Forecast
 - 10.4.4 Italy Cloud Foundation Market Forecast
 - 10.4.5 Russia Cloud Foundation Market Forecast
- 10.5 Middle East & Africa Cloud Foundation Forecast by Region (2025-2030)
 - 10.5.1 Egypt Cloud Foundation Market Forecast
 - 10.5.2 South Africa Cloud Foundation Market Forecast
 - 10.5.3 Israel Cloud Foundation Market Forecast
 - 10.5.4 Turkey Cloud Foundation Market Forecast
 - 10.5.5 GCC Countries Cloud Foundation Market Forecast
- 10.6 Global Cloud Foundation Forecast by Type (2025-2030)
- 10.7 Global Cloud Foundation Forecast by Application (2025-2030)

11 KEY PLAYERS ANALYSIS

- 11.1 VMware
 - 11.1.1 VMware Company Information
 - 11.1.2 VMware Cloud Foundation Product Offered
- 11.1.3 VMware Cloud Foundation Revenue, Gross Margin and Market Share (2019-2024)
 - 11.1.4 VMware Main Business Overview
 - 11.1.5 VMware Latest Developments
- 11.2 NTT
 - 11.2.1 NTT Company Information
 - 11.2.2 NTT Cloud Foundation Product Offered
 - 11.2.3 NTT Cloud Foundation Revenue, Gross Margin and Market Share (2019-2024)
 - 11.2.4 NTT Main Business Overview
 - 11.2.5 NTT Latest Developments
- 11.3 Google
- 11.3.1 Google Company Information
- 11.3.2 Google Cloud Foundation Product Offered
- 11.3.3 Google Cloud Foundation Revenue, Gross Margin and Market Share



(2019-2024)

- 11.3.4 Google Main Business Overview
- 11.3.5 Google Latest Developments
- 11.4 Amazon
 - 11.4.1 Amazon Company Information
 - 11.4.2 Amazon Cloud Foundation Product Offered
- 11.4.3 Amazon Cloud Foundation Revenue, Gross Margin and Market Share (2019-2024)
 - 11.4.4 Amazon Main Business Overview
 - 11.4.5 Amazon Latest Developments
- 11.5 EXIN
 - 11.5.1 EXIN Company Information
 - 11.5.2 EXIN Cloud Foundation Product Offered
 - 11.5.3 EXIN Cloud Foundation Revenue, Gross Margin and Market Share (2019-2024)
- 11.5.4 EXIN Main Business Overview
- 11.5.5 EXIN Latest Developments
- 11.6 IBM
- 11.6.1 IBM Company Information
- 11.6.2 IBM Cloud Foundation Product Offered
- 11.6.3 IBM Cloud Foundation Revenue, Gross Margin and Market Share (2019-2024)
- 11.6.4 IBM Main Business Overview
- 11.6.5 IBM Latest Developments
- 11.7 DNX Solutions
 - 11.7.1 DNX Solutions Company Information
 - 11.7.2 DNX Solutions Cloud Foundation Product Offered
- 11.7.3 DNX Solutions Cloud Foundation Revenue, Gross Margin and Market Share (2019-2024)
 - 11.7.4 DNX Solutions Main Business Overview
 - 11.7.5 DNX Solutions Latest Developments
- 11.8 Microsoft
 - 11.8.1 Microsoft Company Information
 - 11.8.2 Microsoft Cloud Foundation Product Offered
- 11.8.3 Microsoft Cloud Foundation Revenue, Gross Margin and Market Share (2019-2024)
 - 11.8.4 Microsoft Main Business Overview
 - 11.8.5 Microsoft Latest Developments
- 11.9 phData
 - 11.9.1 phData Company Information
 - 11.9.2 phData Cloud Foundation Product Offered



- 11.9.3 phData Cloud Foundation Revenue, Gross Margin and Market Share (2019-2024)
 - 11.9.4 phData Main Business Overview
 - 11.9.5 phData Latest Developments
- 11.10 Infosys
 - 11.10.1 Infosys Company Information
 - 11.10.2 Infosys Cloud Foundation Product Offered
- 11.10.3 Infosys Cloud Foundation Revenue, Gross Margin and Market Share (2019-2024)
 - 11.10.4 Infosys Main Business Overview
 - 11.10.5 Infosys Latest Developments

12 RESEARCH FINDINGS AND CONCLUSION



List Of Tables

LIST OF TABLES

- Table 1. Cloud Foundation Market Size CAGR by Region (2019 VS 2023 VS 2030) & (\$ Millions)
- Table 2. Major Players of Public Cloud
- Table 3. Major Players of Private Cloud
- Table 4. Major Players of Hybrid Cloud
- Table 5. Cloud Foundation Market Size CAGR by Type (2019 VS 2023 VS 2030) & (\$ Millions)
- Table 6. Global Cloud Foundation Market Size by Type (2019-2024) & (\$ Millions)
- Table 7. Global Cloud Foundation Market Size Market Share by Type (2019-2024)
- Table 8. Cloud Foundation Market Size CAGR by Application (2019 VS 2023 VS 2030) & (\$ Millions)
- Table 9. Global Cloud Foundation Market Size by Application (2019-2024) & (\$ Millions)
- Table 10. Global Cloud Foundation Market Size Market Share by Application (2019-2024)
- Table 11. Global Cloud Foundation Revenue by Players (2019-2024) & (\$ Millions)
- Table 12. Global Cloud Foundation Revenue Market Share by Player (2019-2024)
- Table 13. Cloud Foundation Key Players Head office and Products Offered
- Table 14. Cloud Foundation Concentration Ratio (CR3, CR5 and CR10) & (2022-2024)
- Table 15. New Products and Potential Entrants
- Table 16. Mergers & Acquisitions, Expansion
- Table 17. Global Cloud Foundation Market Size by Regions 2019-2024 & (\$ Millions)
- Table 18. Global Cloud Foundation Market Size Market Share by Regions (2019-2024)
- Table 19. Global Cloud Foundation Revenue by Country/Region (2019-2024) & (\$ millions)
- Table 20. Global Cloud Foundation Revenue Market Share by Country/Region (2019-2024)
- Table 21. Americas Cloud Foundation Market Size by Country (2019-2024) & (\$ Millions)
- Table 22. Americas Cloud Foundation Market Size Market Share by Country (2019-2024)
- Table 23. Americas Cloud Foundation Market Size by Type (2019-2024) & (\$ Millions)
- Table 24. Americas Cloud Foundation Market Size Market Share by Type (2019-2024)
- Table 25. Americas Cloud Foundation Market Size by Application (2019-2024) & (\$ Millions)
- Table 26. Americas Cloud Foundation Market Size Market Share by Application



(2019-2024)

- Table 27. APAC Cloud Foundation Market Size by Region (2019-2024) & (\$ Millions)
- Table 28. APAC Cloud Foundation Market Size Market Share by Region (2019-2024)
- Table 29. APAC Cloud Foundation Market Size by Type (2019-2024) & (\$ Millions)
- Table 30. APAC Cloud Foundation Market Size Market Share by Type (2019-2024)
- Table 31. APAC Cloud Foundation Market Size by Application (2019-2024) & (\$ Millions)
- Table 32. APAC Cloud Foundation Market Size Market Share by Application (2019-2024)
- Table 33. Europe Cloud Foundation Market Size by Country (2019-2024) & (\$ Millions)
- Table 34. Europe Cloud Foundation Market Size Market Share by Country (2019-2024)
- Table 35. Europe Cloud Foundation Market Size by Type (2019-2024) & (\$ Millions)
- Table 36. Europe Cloud Foundation Market Size Market Share by Type (2019-2024)
- Table 37. Europe Cloud Foundation Market Size by Application (2019-2024) & (\$ Millions)
- Table 38. Europe Cloud Foundation Market Size Market Share by Application (2019-2024)
- Table 39. Middle East & Africa Cloud Foundation Market Size by Region (2019-2024) & (\$ Millions)
- Table 40. Middle East & Africa Cloud Foundation Market Size Market Share by Region (2019-2024)
- Table 41. Middle East & Africa Cloud Foundation Market Size by Type (2019-2024) & (\$ Millions)
- Table 42. Middle East & Africa Cloud Foundation Market Size Market Share by Type (2019-2024)
- Table 43. Middle East & Africa Cloud Foundation Market Size by Application (2019-2024) & (\$ Millions)
- Table 44. Middle East & Africa Cloud Foundation Market Size Market Share by Application (2019-2024)
- Table 45. Key Market Drivers & Growth Opportunities of Cloud Foundation
- Table 46. Key Market Challenges & Risks of Cloud Foundation
- Table 47. Key Industry Trends of Cloud Foundation
- Table 48. Global Cloud Foundation Market Size Forecast by Regions (2025-2030) & (\$ Millions)
- Table 49. Global Cloud Foundation Market Size Market Share Forecast by Regions (2025-2030)
- Table 50. Global Cloud Foundation Market Size Forecast by Type (2025-2030) & (\$ Millions)
- Table 51. Global Cloud Foundation Market Size Forecast by Application (2025-2030) &



(\$ Millions)

Table 52. VMware Details, Company Type, Cloud Foundation Area Served and Its Competitors

Table 53. VMware Cloud Foundation Product Offered

Table 54. VMware Cloud Foundation Revenue (\$ million), Gross Margin and Market Share (2019-2024)

Table 55. VMware Main Business

Table 56. VMware Latest Developments

Table 57. NTT Details, Company Type, Cloud Foundation Area Served and Its Competitors

Table 58. NTT Cloud Foundation Product Offered

Table 59. NTT Main Business

Table 60. NTT Cloud Foundation Revenue (\$ million), Gross Margin and Market Share (2019-2024)

Table 61. NTT Latest Developments

Table 62. Google Details, Company Type, Cloud Foundation Area Served and Its Competitors

Table 63. Google Cloud Foundation Product Offered

Table 64. Google Main Business

Table 65. Google Cloud Foundation Revenue (\$ million), Gross Margin and Market Share (2019-2024)

Table 66. Google Latest Developments

Table 67. Amazon Details, Company Type, Cloud Foundation Area Served and Its Competitors

Table 68. Amazon Cloud Foundation Product Offered

Table 69. Amazon Main Business

Table 70. Amazon Cloud Foundation Revenue (\$ million), Gross Margin and Market Share (2019-2024)

Table 71. Amazon Latest Developments

Table 72. EXIN Details, Company Type, Cloud Foundation Area Served and Its Competitors

Table 73. EXIN Cloud Foundation Product Offered

Table 74. EXIN Main Business

Table 75. EXIN Cloud Foundation Revenue (\$ million), Gross Margin and Market Share (2019-2024)

Table 76. EXIN Latest Developments

Table 77. IBM Details, Company Type, Cloud Foundation Area Served and Its Competitors

Table 78. IBM Cloud Foundation Product Offered



Table 79. IBM Main Business

Table 80. IBM Cloud Foundation Revenue (\$ million), Gross Margin and Market Share (2019-2024)

Table 81. IBM Latest Developments

Table 82. DNX Solutions Details, Company Type, Cloud Foundation Area Served and Its Competitors

Table 83. DNX Solutions Cloud Foundation Product Offered

Table 84. DNX Solutions Main Business

Table 85. DNX Solutions Cloud Foundation Revenue (\$ million), Gross Margin and Market Share (2019-2024)

Table 86. DNX Solutions Latest Developments

Table 87. Microsoft Details, Company Type, Cloud Foundation Area Served and Its Competitors

Table 88. Microsoft Cloud Foundation Product Offered

Table 89. Microsoft Main Business

Table 90. Microsoft Cloud Foundation Revenue (\$ million), Gross Margin and Market Share (2019-2024)

Table 91. Microsoft Latest Developments

Table 92. phData Details, Company Type, Cloud Foundation Area Served and Its Competitors

Table 93. phData Cloud Foundation Product Offered

Table 94. phData Main Business

Table 95. phData Cloud Foundation Revenue (\$ million), Gross Margin and Market Share (2019-2024)

Table 96. phData Latest Developments

Table 97. Infosys Details, Company Type, Cloud Foundation Area Served and Its Competitors

Table 98. Infosys Cloud Foundation Product Offered

Table 99. Infosys Main Business

Table 100. Infosys Cloud Foundation Revenue (\$ million), Gross Margin and Market Share (2019-2024)

Table 101. Infosys Latest Developments



List Of Figures

LIST OF FIGURES

- Figure 1. Cloud Foundation Report Years Considered
- Figure 2. Research Objectives
- Figure 3. Research Methodology
- Figure 4. Research Process and Data Source
- Figure 5. Global Cloud Foundation Market Size Growth Rate 2019-2030 (\$ Millions)
- Figure 6. Cloud Foundation Sales by Geographic Region (2019, 2023 & 2030) & (\$ millions)
- Figure 7. Cloud Foundation Sales Market Share by Country/Region (2023)
- Figure 8. Cloud Foundation Sales Market Share by Country/Region (2019, 2023 & 2030)
- Figure 9. Global Cloud Foundation Market Size Market Share by Type in 2023
- Figure 10. Cloud Foundation in Large Enterprises
- Figure 11. Global Cloud Foundation Market: Large Enterprises (2019-2024) & (\$ Millions)
- Figure 12. Cloud Foundation in SMEs
- Figure 13. Global Cloud Foundation Market: SMEs (2019-2024) & (\$ Millions)
- Figure 14. Global Cloud Foundation Market Size Market Share by Application in 2023
- Figure 15. Global Cloud Foundation Revenue Market Share by Player in 2023
- Figure 16. Global Cloud Foundation Market Size Market Share by Regions (2019-2024)
- Figure 17. Americas Cloud Foundation Market Size 2019-2024 (\$ Millions)
- Figure 18. APAC Cloud Foundation Market Size 2019-2024 (\$ Millions)
- Figure 19. Europe Cloud Foundation Market Size 2019-2024 (\$ Millions)
- Figure 20. Middle East & Africa Cloud Foundation Market Size 2019-2024 (\$ Millions)
- Figure 21. Americas Cloud Foundation Value Market Share by Country in 2023
- Figure 22. United States Cloud Foundation Market Size Growth 2019-2024 (\$ Millions)
- Figure 23. Canada Cloud Foundation Market Size Growth 2019-2024 (\$ Millions)
- Figure 24. Mexico Cloud Foundation Market Size Growth 2019-2024 (\$ Millions)
- Figure 25. Brazil Cloud Foundation Market Size Growth 2019-2024 (\$ Millions)
- Figure 26. APAC Cloud Foundation Market Size Market Share by Region in 2023
- Figure 27. APAC Cloud Foundation Market Size Market Share by Type in 2023
- Figure 28. APAC Cloud Foundation Market Size Market Share by Application in 2023
- Figure 29. China Cloud Foundation Market Size Growth 2019-2024 (\$ Millions)
- Figure 30. Japan Cloud Foundation Market Size Growth 2019-2024 (\$ Millions)
- Figure 31. Korea Cloud Foundation Market Size Growth 2019-2024 (\$ Millions)
- Figure 32. Southeast Asia Cloud Foundation Market Size Growth 2019-2024 (\$ Millions)



- Figure 33. India Cloud Foundation Market Size Growth 2019-2024 (\$ Millions)
- Figure 34. Australia Cloud Foundation Market Size Growth 2019-2024 (\$ Millions)
- Figure 35. Europe Cloud Foundation Market Size Market Share by Country in 2023
- Figure 36. Europe Cloud Foundation Market Size Market Share by Type (2019-2024)
- Figure 37. Europe Cloud Foundation Market Size Market Share by Application (2019-2024)
- Figure 38. Germany Cloud Foundation Market Size Growth 2019-2024 (\$ Millions)
- Figure 39. France Cloud Foundation Market Size Growth 2019-2024 (\$ Millions)
- Figure 40. UK Cloud Foundation Market Size Growth 2019-2024 (\$ Millions)
- Figure 41. Italy Cloud Foundation Market Size Growth 2019-2024 (\$ Millions)
- Figure 42. Russia Cloud Foundation Market Size Growth 2019-2024 (\$ Millions)
- Figure 43. Middle East & Africa Cloud Foundation Market Size Market Share by Region (2019-2024)
- Figure 44. Middle East & Africa Cloud Foundation Market Size Market Share by Type (2019-2024)
- Figure 45. Middle East & Africa Cloud Foundation Market Size Market Share by Application (2019-2024)
- Figure 46. Egypt Cloud Foundation Market Size Growth 2019-2024 (\$ Millions)
- Figure 47. South Africa Cloud Foundation Market Size Growth 2019-2024 (\$ Millions)
- Figure 48. Israel Cloud Foundation Market Size Growth 2019-2024 (\$ Millions)
- Figure 49. Turkey Cloud Foundation Market Size Growth 2019-2024 (\$ Millions)
- Figure 50. GCC Country Cloud Foundation Market Size Growth 2019-2024 (\$ Millions)
- Figure 51. Americas Cloud Foundation Market Size 2025-2030 (\$ Millions)
- Figure 52. APAC Cloud Foundation Market Size 2025-2030 (\$ Millions)
- Figure 53. Europe Cloud Foundation Market Size 2025-2030 (\$ Millions)
- Figure 54. Middle East & Africa Cloud Foundation Market Size 2025-2030 (\$ Millions)
- Figure 55. United States Cloud Foundation Market Size 2025-2030 (\$ Millions)
- Figure 56. Canada Cloud Foundation Market Size 2025-2030 (\$ Millions)
- Figure 57. Mexico Cloud Foundation Market Size 2025-2030 (\$ Millions)
- Figure 58. Brazil Cloud Foundation Market Size 2025-2030 (\$ Millions)
- Figure 59. China Cloud Foundation Market Size 2025-2030 (\$ Millions)
- Figure 60. Japan Cloud Foundation Market Size 2025-2030 (\$ Millions)
- Figure 61. Korea Cloud Foundation Market Size 2025-2030 (\$ Millions)
- Figure 62. Southeast Asia Cloud Foundation Market Size 2025-2030 (\$ Millions)
- Figure 63. India Cloud Foundation Market Size 2025-2030 (\$ Millions)
- Figure 64. Australia Cloud Foundation Market Size 2025-2030 (\$ Millions)
- Figure 65. Germany Cloud Foundation Market Size 2025-2030 (\$ Millions)
- Figure 66. France Cloud Foundation Market Size 2025-2030 (\$ Millions)
- Figure 67. UK Cloud Foundation Market Size 2025-2030 (\$ Millions)



- Figure 68. Italy Cloud Foundation Market Size 2025-2030 (\$ Millions)
- Figure 69. Russia Cloud Foundation Market Size 2025-2030 (\$ Millions)
- Figure 70. Spain Cloud Foundation Market Size 2025-2030 (\$ Millions)
- Figure 71. Egypt Cloud Foundation Market Size 2025-2030 (\$ Millions)
- Figure 72. South Africa Cloud Foundation Market Size 2025-2030 (\$ Millions)
- Figure 73. Israel Cloud Foundation Market Size 2025-2030 (\$ Millions)
- Figure 74. Turkey Cloud Foundation Market Size 2025-2030 (\$ Millions)
- Figure 75. GCC Countries Cloud Foundation Market Size 2025-2030 (\$ Millions)
- Figure 76. Global Cloud Foundation Market Size Market Share Forecast by Type (2025-2030)
- Figure 77. Global Cloud Foundation Market Size Market Share Forecast by Application (2025-2030)



I would like to order

Product name: Global Cloud Foundation Market Growth (Status and Outlook) 2024-2030

Product link: https://marketpublishers.com/r/G396D4805FC9EN.html

Price: US\$ 3,660.00 (Single User License / Electronic Delivery)

If you want to order Corporate License or Hard Copy, please, contact our Customer

Service:

info@marketpublishers.com

Payment

To pay by Credit Card (Visa, MasterCard, American Express, PayPal), please, click button on product page https://marketpublishers.com/r/G396D4805FC9EN.html

To pay by Wire Transfer, please, fill in your contact details in the form below:

First name:	
Last name:	
Email:	
Company:	
Address:	
City:	
Zip code:	
Country:	
Tel:	
Fax:	
Your message:	
	**All fields are required
	Custumer signature

Please, note that by ordering from marketpublishers.com you are agreeing to our Terms & Conditions at https://marketpublishers.com/docs/terms.html

To place an order via fax simply print this form, fill in the information below and fax the completed form to +44 20 7900 3970