

Global Climbing Crack Gloves Market Growth 2023-2029

https://marketpublishers.com/r/GFCC14BF6945EN.html

Date: November 2023

Pages: 96

Price: US\$ 3,660.00 (Single User License)

ID: GFCC14BF6945EN

Abstracts

The report requires updating with new data and is sent in 48 hours after order is placed.

According to our LPI (LP Information) latest study, the global Climbing Crack Gloves market size was valued at US\$ million in 2022. With growing demand in downstream market, the Climbing Crack Gloves is forecast to a readjusted size of US\$ million by 2029 with a CAGR of % during review period.

The research report highlights the growth potential of the global Climbing Crack Gloves market. Climbing Crack Gloves are expected to show stable growth in the future market. However, product differentiation, reducing costs, and supply chain optimization remain crucial for the widespread adoption of Climbing Crack Gloves. Market players need to invest in research and development, forge strategic partnerships, and align their offerings with evolving consumer preferences to capitalize on the immense opportunities presented by the Climbing Crack Gloves market.

The climbing crack gloves that are built for crack climbing performance. Crack gloves are used to protect the hands when doing lots of belaying (especially on big wall climbing routes), and their construction from leather or other hard-wearing materials, generally improves grip with the rope, which lessens the risk of a failure of the belay system. The most important part of a crack glove to fit right is the back of the hand because it is the part that matters most often when jamming.

Key Features:

The report on Climbing Crack Gloves market reflects various aspects and provide valuable insights into the industry.



Market Size and Growth: The research report provide an overview of the current size and growth of the Climbing Crack Gloves market. It may include historical data, market segmentation by Type (e.g., Rubber, Synthetic Leather), and regional breakdowns.

Market Drivers and Challenges: The report can identify and analyse the factors driving the growth of the Climbing Crack Gloves market, such as government regulations, environmental concerns, technological advancements, and changing consumer preferences. It can also highlight the challenges faced by the industry, including infrastructure limitations, range anxiety, and high upfront costs.

Competitive Landscape: The research report provides analysis of the competitive landscape within the Climbing Crack Gloves market. It includes profiles of key players, their market share, strategies, and product offerings. The report can also highlight emerging players and their potential impact on the market.

Technological Developments: The research report can delve into the latest technological developments in the Climbing Crack Gloves industry. This include advancements in Climbing Crack Gloves technology, Climbing Crack Gloves new entrants, Climbing Crack Gloves new investment, and other innovations that are shaping the future of Climbing Crack Gloves.

Downstream Procumbent Preference: The report can shed light on customer procumbent behaviour and adoption trends in the Climbing Crack Gloves market. It includes factors influencing customer 'purchasing decisions, preferences for Climbing Crack Gloves product.

Government Policies and Incentives: The research report analyse the impact of government policies and incentives on the Climbing Crack Gloves market. This may include an assessment of regulatory frameworks, subsidies, tax incentives, and other measures aimed at promoting Climbing Crack Gloves market. The report also evaluates the effectiveness of these policies in driving market growth.

Environmental Impact and Sustainability: The research report assess the environmental impact and sustainability aspects of the Climbing Crack Gloves market.

Market Forecasts and Future Outlook: Based on the analysis conducted, the research report provide market forecasts and outlook for the Climbing Crack Gloves industry. This includes projections of market size, growth rates, regional trends, and predictions

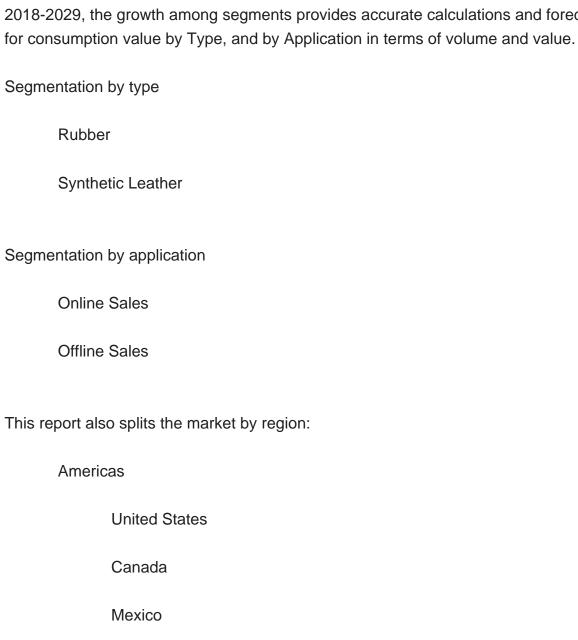


on technological advancements and policy developments.

Recommendations and Opportunities: The report conclude with recommendations for industry stakeholders, policymakers, and investors. It highlights potential opportunities for market players to capitalize on emerging trends, overcome challenges, and contribute to the growth and development of the Climbing Crack Gloves market.

Market Segmentation:

Climbing Crack Gloves market is split by Type and by Application. For the period 2018-2029, the growth among segments provides accurate calculations and forecasts



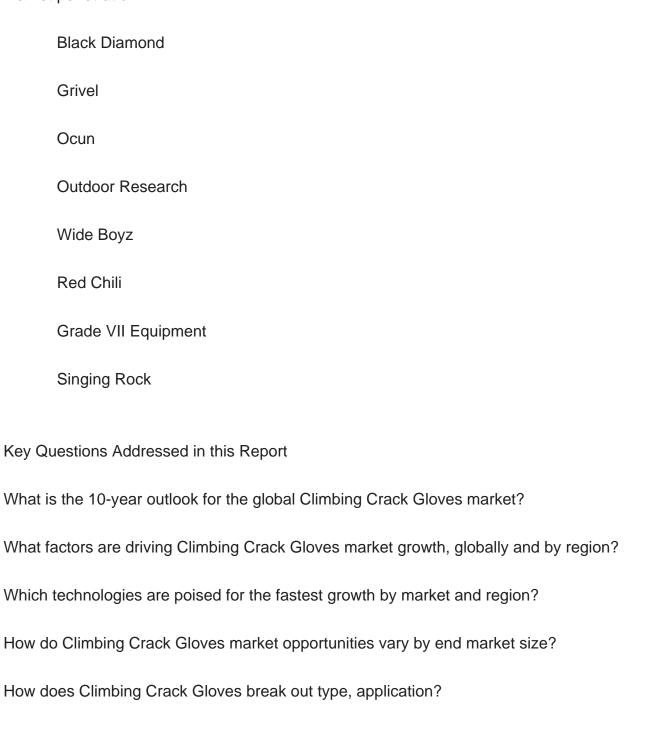
Brazil



APAC		
	China	
	Japan	
	Korea	
	Southeast Asia	
	India	
	Australia	
Europe		
	Germany	
	France	
	UK	
	Italy	
	Russia	
Middle East & Africa		
	Egypt	
	South Africa	
	Israel	
	Turkey	
	GCC Countries	



The below companies that are profiled have been selected based on inputs gathered from primary experts and analyzing the company's coverage, product portfolio, its market penetration.





Contents

The report requires updating with new data and is sent in 48 hours after order is placed.

According to our LPI (LP Information) latest study, the global Climbing Crack Gloves market size was valued at US\$ million in 2022. With growing demand in downstream market, the Climbing Crack Gloves is forecast to a readjusted size of US\$ million by 2029 with a CAGR of % during review period.

The research report highlights the growth potential of the global Climbing Crack Gloves market. Climbing Crack Gloves are expected to show stable growth in the future market. However, product differentiation, reducing costs, and supply chain optimization remain crucial for the widespread adoption of Climbing Crack Gloves. Market players need to invest in research and development, forge strategic partnerships, and align their offerings with evolving consumer preferences to capitalize on the immense opportunities presented by the Climbing Crack Gloves market.

The climbing crack gloves that are built for crack climbing performance. Crack gloves are used to protect the hands when doing lots of belaying (especially on big wall climbing routes), and their construction from leather or other hard-wearing materials, generally improves grip with the rope, which lessens the risk of a failure of the belay system. The most important part of a crack glove to fit right is the back of the hand because it is the part that matters most often when jamming.

Key Features:

The report on Climbing Crack Gloves market reflects various aspects and provide valuable insights into the industry.

Market Size and Growth: The research report provide an overview of the current size and growth of the Climbing Crack Gloves market. It may include historical data, market segmentation by Type (e.g., Rubber, Synthetic Leather), and regional breakdowns.

Market Drivers and Challenges: The report can identify and analyse the factors driving the growth of the Climbing Crack Gloves market, such as government regulations, environmental concerns, technological advancements, and changing consumer preferences. It can also highlight the challenges faced by the industry, including infrastructure limitations, range anxiety, and high upfront costs.



Competitive Landscape: The research report provides analysis of the competitive landscape within the Climbing Crack Gloves market. It includes profiles of key players, their market share, strategies, and product offerings. The report can also highlight emerging players and their potential impact on the market.

Technological Developments: The research report can delve into the latest technological developments in the Climbing Crack Gloves industry. This include advancements in Climbing Crack Gloves technology, Climbing Crack Gloves new entrants, Climbing Crack Gloves new investment, and other innovations that are shaping the future of Climbing Crack Gloves.

Downstream Procumbent Preference: The report can shed light on customer procumbent behaviour and adoption trends in the Climbing Crack Gloves market. It includes factors influencing customer 'purchasing decisions, preferences for Climbing Crack Gloves product.

Government Policies and Incentives: The research report analyse the impact of government policies and incentives on the Climbing Crack Gloves market. This may include an assessment of regulatory frameworks, subsidies, tax incentives, and other measures aimed at promoting Climbing Crack Gloves market. The report also evaluates the effectiveness of these policies in driving market growth.

Environmental Impact and Sustainability: The research report assess the environmental impact and sustainability aspects of the Climbing Crack Gloves market.

Market Forecasts and Future Outlook: Based on the analysis conducted, the research report provide market forecasts and outlook for the Climbing Crack Gloves industry. This includes projections of market size, growth rates, regional trends, and predictions on technological advancements and policy developments.

Recommendations and Opportunities: The report conclude with recommendations for industry stakeholders, policymakers, and investors. It highlights potential opportunities for market players to capitalize on emerging trends, overcome challenges, and contribute to the growth and development of the Climbing Crack Gloves market.

Market Segmentation:

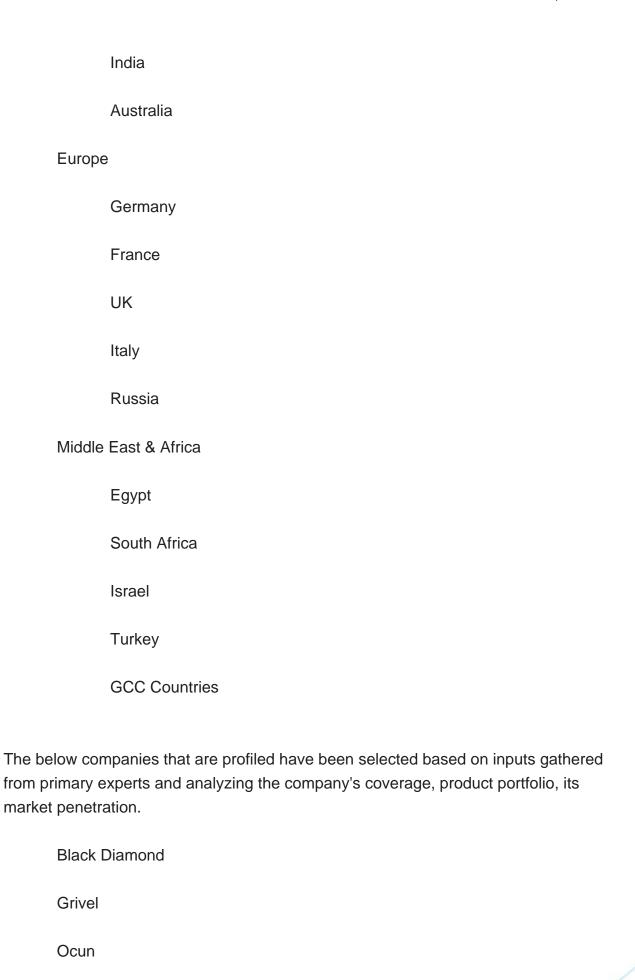
Climbing Crack Gloves market is split by Type and by Application. For the period



2018-2029, the growth among segments provides accurate calculations and forecasts for consumption value by Type, and by Application in terms of volume and value.

Segmentation by type		
F	Rubber	
Ş	Synthetic Leather	
Segmen	ntation by application	
(Online Sales	
(Offline Sales	
This rep	ort also splits the market by region:	
A	Americas	
	United States	
	Canada	
	Mexico	
	Brazil	
APAC		
	China	
	Japan	
	Korea	
	Southeast Asia	







Outdoor Research

Wide Boyz		
Red Chili		
Grade VII Equipment		
Singing Rock		
Key Questions Addressed in this Report		
What is the 10-year outlook for the global Climbing Crack Gloves market?		
What factors are driving Climbing Crack Gloves market growth, globally and by region?		
Which technologies are poised for the fastest growth by market and region?		
How do Climbing Crack Gloves market opportunities vary by end market size?		
How does Climbing Crack Gloves break out type, application?		



List Of Tables

LIST OF TABLES

- Table 1. Climbing Crack Gloves Annual Sales CAGR by Geographic Region (2018, 2022 & 2029) & (\$ millions)
- Table 2. Climbing Crack Gloves Annual Sales CAGR by Country/Region (2018, 2022 & 2029) & (\$ millions)
- Table 3. Major Players of Rubber
- Table 4. Major Players of Synthetic Leather
- Table 5. Global Climbing Crack Gloves Sales by Type (2018-2023) & (K Units)
- Table 6. Global Climbing Crack Gloves Sales Market Share by Type (2018-2023)
- Table 7. Global Climbing Crack Gloves Revenue by Type (2018-2023) & (\$ million)
- Table 8. Global Climbing Crack Gloves Revenue Market Share by Type (2018-2023)
- Table 9. Global Climbing Crack Gloves Sale Price by Type (2018-2023) & (US\$/Unit)
- Table 10. Global Climbing Crack Gloves Sales by Application (2018-2023) & (K Units)
- Table 11. Global Climbing Crack Gloves Sales Market Share by Application (2018-2023)
- Table 12. Global Climbing Crack Gloves Revenue by Application (2018-2023)
- Table 13. Global Climbing Crack Gloves Revenue Market Share by Application (2018-2023)
- Table 14. Global Climbing Crack Gloves Sale Price by Application (2018-2023) & (US\$/Unit)
- Table 15. Global Climbing Crack Gloves Sales by Company (2018-2023) & (K Units)
- Table 16. Global Climbing Crack Gloves Sales Market Share by Company (2018-2023)
- Table 17. Global Climbing Crack Gloves Revenue by Company (2018-2023) (\$ Millions)
- Table 18. Global Climbing Crack Gloves Revenue Market Share by Company (2018-2023)
- Table 19. Global Climbing Crack Gloves Sale Price by Company (2018-2023) & (US\$/Unit)
- Table 20. Key Manufacturers Climbing Crack Gloves Producing Area Distribution and Sales Area
- Table 21. Players Climbing Crack Gloves Products Offered
- Table 22. Climbing Crack Gloves Concentration Ratio (CR3, CR5 and CR10) & (2018-2023)
- Table 23. New Products and Potential Entrants
- Table 24. Mergers & Acquisitions, Expansion
- Table 25. Global Climbing Crack Gloves Sales by Geographic Region (2018-2023) & (K Units)



- Table 26. Global Climbing Crack Gloves Sales Market Share Geographic Region (2018-2023)
- Table 27. Global Climbing Crack Gloves Revenue by Geographic Region (2018-2023) & (\$ millions)
- Table 28. Global Climbing Crack Gloves Revenue Market Share by Geographic Region (2018-2023)
- Table 29. Global Climbing Crack Gloves Sales by Country/Region (2018-2023) & (K Units)
- Table 30. Global Climbing Crack Gloves Sales Market Share by Country/Region (2018-2023)
- Table 31. Global Climbing Crack Gloves Revenue by Country/Region (2018-2023) & (\$ millions)
- Table 32. Global Climbing Crack Gloves Revenue Market Share by Country/Region (2018-2023)
- Table 33. Americas Climbing Crack Gloves Sales by Country (2018-2023) & (K Units)
- Table 34. Americas Climbing Crack Gloves Sales Market Share by Country (2018-2023)
- Table 35. Americas Climbing Crack Gloves Revenue by Country (2018-2023) & (\$ Millions)
- Table 36. Americas Climbing Crack Gloves Revenue Market Share by Country (2018-2023)
- Table 37. Americas Climbing Crack Gloves Sales by Type (2018-2023) & (K Units)
- Table 38. Americas Climbing Crack Gloves Sales by Application (2018-2023) & (K Units)
- Table 39. APAC Climbing Crack Gloves Sales by Region (2018-2023) & (K Units)
- Table 40. APAC Climbing Crack Gloves Sales Market Share by Region (2018-2023)
- Table 41. APAC Climbing Crack Gloves Revenue by Region (2018-2023) & (\$ Millions)
- Table 42. APAC Climbing Crack Gloves Revenue Market Share by Region (2018-2023)
- Table 43. APAC Climbing Crack Gloves Sales by Type (2018-2023) & (K Units)
- Table 44. APAC Climbing Crack Gloves Sales by Application (2018-2023) & (K Units)
- Table 45. Europe Climbing Crack Gloves Sales by Country (2018-2023) & (K Units)
- Table 46. Europe Climbing Crack Gloves Sales Market Share by Country (2018-2023)
- Table 47. Europe Climbing Crack Gloves Revenue by Country (2018-2023) & (\$ Millions)
- Table 48. Europe Climbing Crack Gloves Revenue Market Share by Country (2018-2023)
- Table 49. Europe Climbing Crack Gloves Sales by Type (2018-2023) & (K Units)
- Table 50. Europe Climbing Crack Gloves Sales by Application (2018-2023) & (K Units)
- Table 51. Middle East & Africa Climbing Crack Gloves Sales by Country (2018-2023) & (K Units)



- Table 52. Middle East & Africa Climbing Crack Gloves Sales Market Share by Country (2018-2023)
- Table 53. Middle East & Africa Climbing Crack Gloves Revenue by Country (2018-2023) & (\$ Millions)
- Table 54. Middle East & Africa Climbing Crack Gloves Revenue Market Share by Country (2018-2023)
- Table 55. Middle East & Africa Climbing Crack Gloves Sales by Type (2018-2023) & (K Units)
- Table 56. Middle East & Africa Climbing Crack Gloves Sales by Application (2018-2023) & (K Units)
- Table 57. Key Market Drivers & Growth Opportunities of Climbing Crack Gloves
- Table 58. Key Market Challenges & Risks of Climbing Crack Gloves
- Table 59. Key Industry Trends of Climbing Crack Gloves
- Table 60. Climbing Crack Gloves Raw Material
- Table 61. Key Suppliers of Raw Materials
- Table 62. Climbing Crack Gloves Distributors List
- Table 63. Climbing Crack Gloves Customer List
- Table 64. Global Climbing Crack Gloves Sales Forecast by Region (2024-2029) & (K Units)
- Table 65. Global Climbing Crack Gloves Revenue Forecast by Region (2024-2029) & (\$ millions)
- Table 66. Americas Climbing Crack Gloves Sales Forecast by Country (2024-2029) & (K Units)
- Table 67. Americas Climbing Crack Gloves Revenue Forecast by Country (2024-2029) & (\$ millions)
- Table 68. APAC Climbing Crack Gloves Sales Forecast by Region (2024-2029) & (K Units)
- Table 69. APAC Climbing Crack Gloves Revenue Forecast by Region (2024-2029) & (\$ millions)
- Table 70. Europe Climbing Crack Gloves Sales Forecast by Country (2024-2029) & (K Units)
- Table 71. Europe Climbing Crack Gloves Revenue Forecast by Country (2024-2029) & (\$ millions)
- Table 72. Middle East & Africa Climbing Crack Gloves Sales Forecast by Country (2024-2029) & (K Units)
- Table 73. Middle East & Africa Climbing Crack Gloves Revenue Forecast by Country (2024-2029) & (\$ millions)
- Table 74. Global Climbing Crack Gloves Sales Forecast by Type (2024-2029) & (K Units)



Table 75. Global Climbing Crack Gloves Revenue Forecast by Type (2024-2029) & (\$ Millions)

Table 76. Global Climbing Crack Gloves Sales Forecast by Application (2024-2029) & (K Units)

Table 77. Global Climbing Crack Gloves Revenue Forecast by Application (2024-2029) & (\$ Millions)

Table 78. Black Diamond Basic Information, Climbing Crack Gloves Manufacturing Base, Sales Area and Its Competitors

Table 79. Black Diamond Climbing Crack Gloves Product Portfolios and Specifications

Table 80. Black Diamond Climbing Crack Gloves Sales (K Units), Revenue (\$ Million),

Price (US\$/Unit) and Gross Margin (2018-2023)

Table 81. Black Diamond Main Business

Table 82. Black Diamond Latest Developments

Table 83. Grivel Basic Information, Climbing Crack Gloves Manufacturing Base, Sales Area and Its Competitors

Table 84. Grivel Climbing Crack Gloves Product Portfolios and Specifications

Table 85. Grivel Climbing Crack Gloves Sales (K Units), Revenue (\$ Million), Price (US\$/Unit) and Gross Margin (2018-2023)

Table 86. Grivel Main Business

Table 87. Grivel Latest Developments

Table 88. Ocun Basic Information, Climbing Crack Gloves Manufacturing Base, Sales Area and Its Competitors

Table 89. Ocun Climbing Crack Gloves Product Portfolios and Specifications

Table 90. Ocun Climbing Crack Gloves Sales (K Units), Revenue (\$ Million), Price (US\$/Unit) and Gross Margin (2018-2023)

Table 91. Ocun Main Business

Table 92. Ocun Latest Developments

Table 93. Outdoor Research Basic Information, Climbing Crack Gloves Manufacturing Base, Sales Area and Its Competitors

Table 94. Outdoor Research Climbing Crack Gloves Product Portfolios and Specifications

Table 95. Outdoor Research Climbing Crack Gloves Sales (K Units), Revenue (\$ Million), Price (US\$/Unit) and Gross Margin (2018-2023)

Table 96. Outdoor Research Main Business

Table 97. Outdoor Research Latest Developments

Table 98. Wide Boyz Basic Information, Climbing Crack Gloves Manufacturing Base,

Sales Area and Its Competitors

Table 99. Wide Boyz Climbing Crack Gloves Product Portfolios and Specifications

Table 100. Wide Boyz Climbing Crack Gloves Sales (K Units), Revenue (\$ Million),



Price (US\$/Unit) and Gross Margin (2018-2023)

Table 101. Wide Boyz Main Business

Table 102. Wide Boyz Latest Developments

Table 103. Red Chili Basic Information, Climbing Crack Gloves Manufacturing Base,

Sales Area and Its Competitors

Table 104. Red Chili Climbing Crack Gloves Product Portfolios and Specifications

Table 105. Red Chili Climbing Crack Gloves Sales (K Units), Revenue (\$ Million), Price

(US\$/Unit) and Gross Margin (2018-2023)

Table 106. Red Chili Main Business

Table 107. Red Chili Latest Developments

Table 108. Grade VII Equipment Basic Information, Climbing Crack Gloves

Manufacturing Base, Sales Area and Its Competitors

Table 109. Grade VII Equipment Climbing Crack Gloves Product Portfolios and Specifications

Table 110. Grade VII Equipment Climbing Crack Gloves Sales (K Units), Revenue (\$

Million), Price (US\$/Unit) and Gross Margin (2018-2023)

Table 111. Grade VII Equipment Main Business

Table 112. Grade VII Equipment Latest Developments

Table 113. Singing Rock Basic Information, Climbing Crack Gloves Manufacturing

Base, Sales Area and Its Competitors

Table 114. Singing Rock Climbing Crack Gloves Product Portfolios and Specifications

Table 115. Singing Rock Climbing Crack Gloves Sales (K Units), Revenue (\$ Million),

Price (US\$/Unit) and Gross Margin (2018-2023)

Table 116. Singing Rock Main Business

Table 117. Singing Rock Latest Developments



List Of Figures

LIST OF FIGURES

- Figure 1. Picture of Climbing Crack Gloves
- Figure 2. Climbing Crack Gloves Report Years Considered
- Figure 3. Research Objectives
- Figure 4. Research Methodology
- Figure 5. Research Process and Data Source
- Figure 6. Global Climbing Crack Gloves Sales Growth Rate 2018-2029 (K Units)
- Figure 7. Global Climbing Crack Gloves Revenue Growth Rate 2018-2029 (\$ Millions)
- Figure 8. Climbing Crack Gloves Sales by Region (2018, 2022 & 2029) & (\$ Millions)
- Figure 9. Product Picture of Rubber
- Figure 10. Product Picture of Synthetic Leather
- Figure 11. Global Climbing Crack Gloves Sales Market Share by Type in 2022
- Figure 12. Global Climbing Crack Gloves Revenue Market Share by Type (2018-2023)
- Figure 13. Climbing Crack Gloves Consumed in Online Sales
- Figure 14. Global Climbing Crack Gloves Market: Online Sales (2018-2023) & (K Units)
- Figure 15. Climbing Crack Gloves Consumed in Offline Sales
- Figure 16. Global Climbing Crack Gloves Market: Offline Sales (2018-2023) & (K Units)
- Figure 17. Global Climbing Crack Gloves Sales Market Share by Application (2022)
- Figure 18. Global Climbing Crack Gloves Revenue Market Share by Application in 2022
- Figure 19. Climbing Crack Gloves Sales Market by Company in 2022 (K Units)
- Figure 20. Global Climbing Crack Gloves Sales Market Share by Company in 2022
- Figure 21. Climbing Crack Gloves Revenue Market by Company in 2022 (\$ Million)
- Figure 22. Global Climbing Crack Gloves Revenue Market Share by Company in 2022
- Figure 23. Global Climbing Crack Gloves Sales Market Share by Geographic Region (2018-2023)
- Figure 24. Global Climbing Crack Gloves Revenue Market Share by Geographic Region in 2022
- Figure 25. Americas Climbing Crack Gloves Sales 2018-2023 (K Units)
- Figure 26. Americas Climbing Crack Gloves Revenue 2018-2023 (\$ Millions)
- Figure 27. APAC Climbing Crack Gloves Sales 2018-2023 (K Units)
- Figure 28. APAC Climbing Crack Gloves Revenue 2018-2023 (\$ Millions)
- Figure 29. Europe Climbing Crack Gloves Sales 2018-2023 (K Units)
- Figure 30. Europe Climbing Crack Gloves Revenue 2018-2023 (\$ Millions)
- Figure 31. Middle East & Africa Climbing Crack Gloves Sales 2018-2023 (K Units)
- Figure 32. Middle East & Africa Climbing Crack Gloves Revenue 2018-2023 (\$ Millions)
- Figure 33. Americas Climbing Crack Gloves Sales Market Share by Country in 2022



- Figure 34. Americas Climbing Crack Gloves Revenue Market Share by Country in 2022
- Figure 35. Americas Climbing Crack Gloves Sales Market Share by Type (2018-2023)
- Figure 36. Americas Climbing Crack Gloves Sales Market Share by Application (2018-2023)
- Figure 37. United States Climbing Crack Gloves Revenue Growth 2018-2023 (\$ Millions)
- Figure 38. Canada Climbing Crack Gloves Revenue Growth 2018-2023 (\$ Millions)
- Figure 39. Mexico Climbing Crack Gloves Revenue Growth 2018-2023 (\$ Millions)
- Figure 40. Brazil Climbing Crack Gloves Revenue Growth 2018-2023 (\$ Millions)
- Figure 41. APAC Climbing Crack Gloves Sales Market Share by Region in 2022
- Figure 42. APAC Climbing Crack Gloves Revenue Market Share by Regions in 2022
- Figure 43. APAC Climbing Crack Gloves Sales Market Share by Type (2018-2023)
- Figure 44. APAC Climbing Crack Gloves Sales Market Share by Application (2018-2023)
- Figure 45. China Climbing Crack Gloves Revenue Growth 2018-2023 (\$ Millions)
- Figure 46. Japan Climbing Crack Gloves Revenue Growth 2018-2023 (\$ Millions)
- Figure 47. South Korea Climbing Crack Gloves Revenue Growth 2018-2023 (\$ Millions)
- Figure 48. Southeast Asia Climbing Crack Gloves Revenue Growth 2018-2023 (\$ Millions)
- Figure 49. India Climbing Crack Gloves Revenue Growth 2018-2023 (\$ Millions)
- Figure 50. Australia Climbing Crack Gloves Revenue Growth 2018-2023 (\$ Millions)
- Figure 51. China Taiwan Climbing Crack Gloves Revenue Growth 2018-2023 (\$ Millions)
- Figure 52. Europe Climbing Crack Gloves Sales Market Share by Country in 2022
- Figure 53. Europe Climbing Crack Gloves Revenue Market Share by Country in 2022
- Figure 54. Europe Climbing Crack Gloves Sales Market Share by Type (2018-2023)
- Figure 55. Europe Climbing Crack Gloves Sales Market Share by Application (2018-2023)
- Figure 56. Germany Climbing Crack Gloves Revenue Growth 2018-2023 (\$ Millions)
- Figure 57. France Climbing Crack Gloves Revenue Growth 2018-2023 (\$ Millions)
- Figure 58. UK Climbing Crack Gloves Revenue Growth 2018-2023 (\$ Millions)
- Figure 59. Italy Climbing Crack Gloves Revenue Growth 2018-2023 (\$ Millions)
- Figure 60. Russia Climbing Crack Gloves Revenue Growth 2018-2023 (\$ Millions)
- Figure 61. Middle East & Africa Climbing Crack Gloves Sales Market Share by Country in 2022
- Figure 62. Middle East & Africa Climbing Crack Gloves Revenue Market Share by Country in 2022
- Figure 63. Middle East & Africa Climbing Crack Gloves Sales Market Share by Type (2018-2023)



- Figure 64. Middle East & Africa Climbing Crack Gloves Sales Market Share by Application (2018-2023)
- Figure 65. Egypt Climbing Crack Gloves Revenue Growth 2018-2023 (\$ Millions)
- Figure 66. South Africa Climbing Crack Gloves Revenue Growth 2018-2023 (\$ Millions)
- Figure 67. Israel Climbing Crack Gloves Revenue Growth 2018-2023 (\$ Millions)
- Figure 68. Turkey Climbing Crack Gloves Revenue Growth 2018-2023 (\$ Millions)
- Figure 69. GCC Country Climbing Crack Gloves Revenue Growth 2018-2023 (\$ Millions)
- Figure 70. Manufacturing Cost Structure Analysis of Climbing Crack Gloves in 2022
- Figure 71. Manufacturing Process Analysis of Climbing Crack Gloves
- Figure 72. Industry Chain Structure of Climbing Crack Gloves
- Figure 73. Channels of Distribution
- Figure 74. Global Climbing Crack Gloves Sales Market Forecast by Region (2024-2029)
- Figure 75. Global Climbing Crack Gloves Revenue Market Share Forecast by Region (2024-2029)
- Figure 76. Global Climbing Crack Gloves Sales Market Share Forecast by Type (2024-2029)
- Figure 77. Global Climbing Crack Gloves Revenue Market Share Forecast by Type (2024-2029)
- Figure 78. Global Climbing Crack Gloves Sales Market Share Forecast by Application (2024-2029)
- Figure 79. Global Climbing Crack Gloves Revenue Market Share Forecast by Application (2024-2029)



I would like to order

Product name: Global Climbing Crack Gloves Market Growth 2023-2029
Product link: https://marketpublishers.com/r/GFCC14BF6945EN.html

Price: US\$ 3,660.00 (Single User License / Electronic Delivery)

If you want to order Corporate License or Hard Copy, please, contact our Customer

Service:

info@marketpublishers.com

Payment

First name: Last name:

To pay by Credit Card (Visa, MasterCard, American Express, PayPal), please, click button on product page https://marketpublishers.com/r/GFCC14BF6945EN.html

To pay by Wire Transfer, please, fill in your contact details in the form below:

Email:	
Company:	
Address:	
City:	
Zip code:	
Country:	
Tel:	
Fax:	
Your message:	
	**All fields are required
	Custumer signature

Please, note that by ordering from marketpublishers.com you are agreeing to our Terms & Conditions at https://marketpublishers.com/docs/terms.html

To place an order via fax simply print this form, fill in the information below and fax the completed form to +44 20 7900 3970