

Global Clean-in-Place (CIP) Market Growth 2024-2030

https://marketpublishers.com/r/G34B04868EBEN.html

Date: September 2024

Pages: 109

Price: US\$ 3,660.00 (Single User License)

ID: G34B04868EBEN

Abstracts

The report requires updating with new data and is sent in 48 hours after order is placed.

According to our LPI (LP Information) latest study, the global Clean-in-Place (CIP) market size was valued at US\$ 11000 million in 2023. With growing demand in downstream market, the Clean-in-Place (CIP) is forecast to a readjusted size of US\$ 25840 million by 2030 with a CAGR of 13.0% during review period.

The research report highlights the growth potential of the global Clean-in-Place (CIP) market. Clean-in-Place (CIP) are expected to show stable growth in the future market. However, product differentiation, reducing costs, and supply chain optimization remain crucial for the widespread adoption of Clean-in-Place (CIP). Market players need to invest in research and development, forge strategic partnerships, and align their offerings with evolving consumer preferences to capitalize on the immense opportunities presented by the Clean-in-Place (CIP) market.

Clean-in-place (CIP) is a method of cleaning the interior surfaces of pipes, vessels, process equipment, filters and associated fittings, without disassembly. Up to the 1950s, closed systems were disassembled and cleaned manually.

Key Features:

The report on Clean-in-Place (CIP) market reflects various aspects and provide valuable insights into the industry.

Market Size and Growth: The research report provide an overview of the current size and growth of the Clean-in-Place (CIP) market. It may include historical data, market segmentation by Type (e.g., Single-Use CIP, Reuse CIP), and regional breakdowns.



Market Drivers and Challenges: The report can identify and analyse the factors driving the growth of the Clean-in-Place (CIP) market, such as government regulations, environmental concerns, technological advancements, and changing consumer preferences. It can also highlight the challenges faced by the industry, including infrastructure limitations, range anxiety, and high upfront costs.

Competitive Landscape: The research report provides analysis of the competitive landscape within the Clean-in-Place (CIP) market. It includes profiles of key players, their market share, strategies, and product offerings. The report can also highlight emerging players and their potential impact on the market.

Technological Developments: The research report can delve into the latest technological developments in the Clean-in-Place (CIP) industry. This include advancements in Clean-in-Place (CIP) technology, Clean-in-Place (CIP) new entrants, Clean-in-Place (CIP) new investment, and other innovations that are shaping the future of Clean-in-Place (CIP).

Downstream Procumbent Preference: The report can shed light on customer procumbent behaviour and adoption trends in the Clean-in-Place (CIP) market. It includes factors influencing customer 'purchasing decisions, preferences for Clean-in-Place (CIP) product.

Government Policies and Incentives: The research report analyse the impact of government policies and incentives on the Clean-in-Place (CIP) market. This may include an assessment of regulatory frameworks, subsidies, tax incentives, and other measures aimed at promoting Clean-in-Place (CIP) market. The report also evaluates the effectiveness of these policies in driving market growth.

Environmental Impact and Sustainability: The research report assess the environmental impact and sustainability aspects of the Clean-in-Place (CIP) market.

Market Forecasts and Future Outlook: Based on the analysis conducted, the research report provide market forecasts and outlook for the Clean-in-Place (CIP) industry. This includes projections of market size, growth rates, regional trends, and predictions on technological advancements and policy developments.

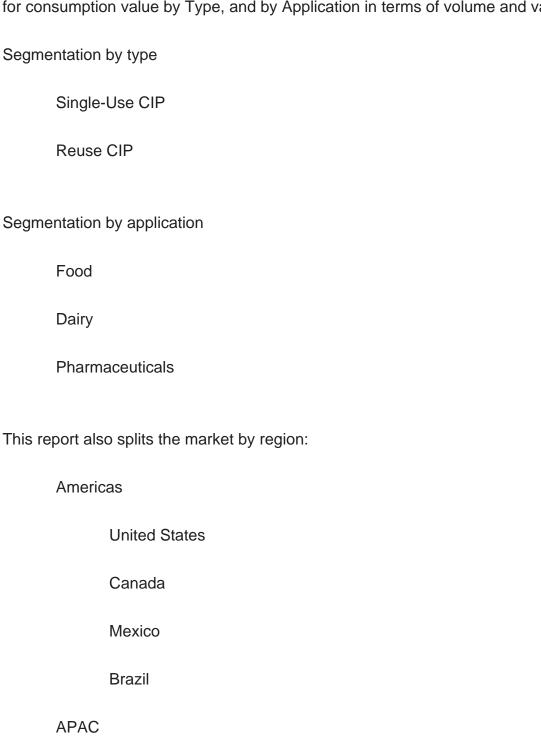
Recommendations and Opportunities: The report conclude with recommendations for industry stakeholders, policymakers, and investors. It highlights potential opportunities for market players to capitalize on emerging trends, overcome challenges, and



contribute to the growth and development of the Clean-in-Place (CIP) market.

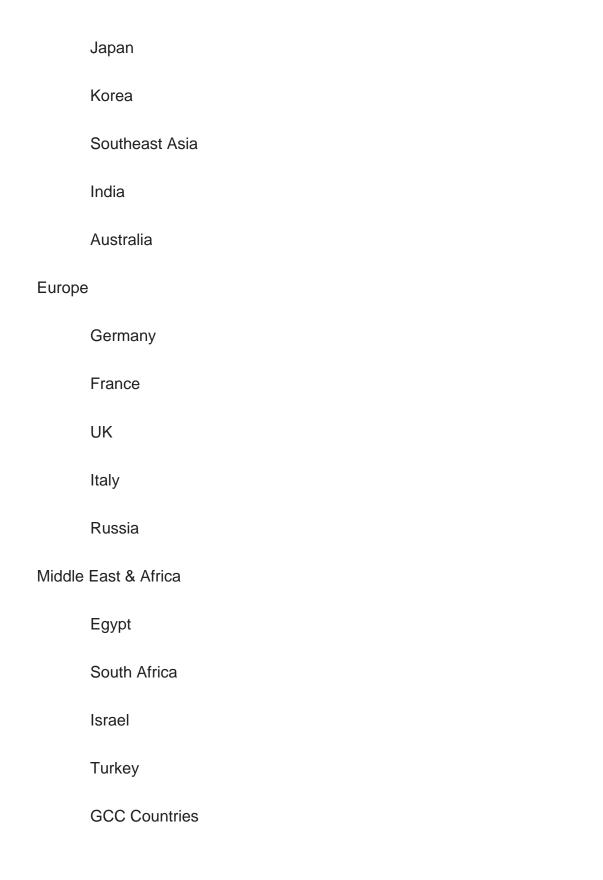
Market Segmentation:

Clean-in-Place (CIP) market is split by Type and by Application. For the period 2019-2030, the growth among segments provides accurate calculations and forecasts for consumption value by Type, and by Application in terms of volume and value.



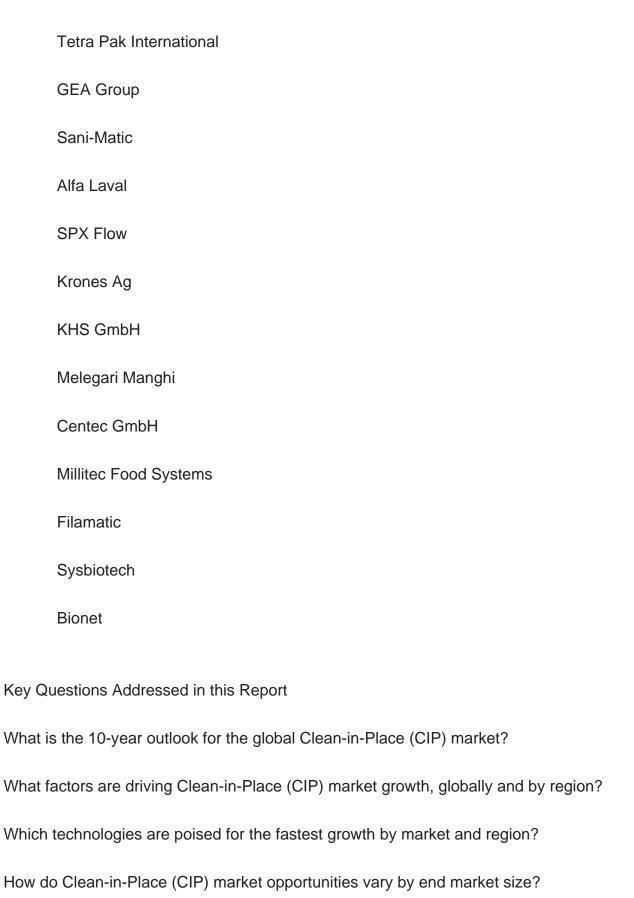
China





The below companies that are profiled have been selected based on inputs gathered from primary experts and analyzing the company's coverage, product portfolio, its market penetration.





How does Clean-in-Place (CIP) break out type, application?



Contents

1 SCOPE OF THE REPORT

- 1.1 Market Introduction
- 1.2 Years Considered
- 1.3 Research Objectives
- 1.4 Market Research Methodology
- 1.5 Research Process and Data Source
- 1.6 Economic Indicators
- 1.7 Currency Considered
- 1.8 Market Estimation Caveats

2 EXECUTIVE SUMMARY

- 2.1 World Market Overview
 - 2.1.1 Global Clean-in-Place (CIP) Annual Sales 2019-2030
- 2.1.2 World Current & Future Analysis for Clean-in-Place (CIP) by Geographic Region, 2019, 2023 & 2030
- 2.1.3 World Current & Future Analysis for Clean-in-Place (CIP) by Country/Region, 2019, 2023 & 2030
- 2.2 Clean-in-Place (CIP) Segment by Type
 - 2.2.1 Single-Use CIP
 - 2.2.2 Reuse CIP
- 2.3 Clean-in-Place (CIP) Sales by Type
 - 2.3.1 Global Clean-in-Place (CIP) Sales Market Share by Type (2019-2024)
 - 2.3.2 Global Clean-in-Place (CIP) Revenue and Market Share by Type (2019-2024)
 - 2.3.3 Global Clean-in-Place (CIP) Sale Price by Type (2019-2024)
- 2.4 Clean-in-Place (CIP) Segment by Application
 - 2.4.1 Food
 - 2.4.2 Dairy
 - 2.4.3 Pharmaceuticals
- 2.5 Clean-in-Place (CIP) Sales by Application
 - 2.5.1 Global Clean-in-Place (CIP) Sale Market Share by Application (2019-2024)
- 2.5.2 Global Clean-in-Place (CIP) Revenue and Market Share by Application (2019-2024)
 - 2.5.3 Global Clean-in-Place (CIP) Sale Price by Application (2019-2024)

3 GLOBAL CLEAN-IN-PLACE (CIP) BY COMPANY



- 3.1 Global Clean-in-Place (CIP) Breakdown Data by Company
 - 3.1.1 Global Clean-in-Place (CIP) Annual Sales by Company (2019-2024)
 - 3.1.2 Global Clean-in-Place (CIP) Sales Market Share by Company (2019-2024)
- 3.2 Global Clean-in-Place (CIP) Annual Revenue by Company (2019-2024)
 - 3.2.1 Global Clean-in-Place (CIP) Revenue by Company (2019-2024)
 - 3.2.2 Global Clean-in-Place (CIP) Revenue Market Share by Company (2019-2024)
- 3.3 Global Clean-in-Place (CIP) Sale Price by Company
- 3.4 Key Manufacturers Clean-in-Place (CIP) Producing Area Distribution, Sales Area, Product Type
 - 3.4.1 Key Manufacturers Clean-in-Place (CIP) Product Location Distribution
 - 3.4.2 Players Clean-in-Place (CIP) Products Offered
- 3.5 Market Concentration Rate Analysis
 - 3.5.1 Competition Landscape Analysis
 - 3.5.2 Concentration Ratio (CR3, CR5 and CR10) & (2019-2024)
- 3.6 New Products and Potential Entrants
- 3.7 Mergers & Acquisitions, Expansion

4 WORLD HISTORIC REVIEW FOR CLEAN-IN-PLACE (CIP) BY GEOGRAPHIC REGION

- 4.1 World Historic Clean-in-Place (CIP) Market Size by Geographic Region (2019-2024)
 - 4.1.1 Global Clean-in-Place (CIP) Annual Sales by Geographic Region (2019-2024)
- 4.1.2 Global Clean-in-Place (CIP) Annual Revenue by Geographic Region (2019-2024)
- 4.2 World Historic Clean-in-Place (CIP) Market Size by Country/Region (2019-2024)
 - 4.2.1 Global Clean-in-Place (CIP) Annual Sales by Country/Region (2019-2024)
 - 4.2.2 Global Clean-in-Place (CIP) Annual Revenue by Country/Region (2019-2024)
- 4.3 Americas Clean-in-Place (CIP) Sales Growth
- 4.4 APAC Clean-in-Place (CIP) Sales Growth
- 4.5 Europe Clean-in-Place (CIP) Sales Growth
- 4.6 Middle East & Africa Clean-in-Place (CIP) Sales Growth

5 AMERICAS

- 5.1 Americas Clean-in-Place (CIP) Sales by Country
 - 5.1.1 Americas Clean-in-Place (CIP) Sales by Country (2019-2024)
 - 5.1.2 Americas Clean-in-Place (CIP) Revenue by Country (2019-2024)
- 5.2 Americas Clean-in-Place (CIP) Sales by Type



- 5.3 Americas Clean-in-Place (CIP) Sales by Application
- 5.4 United States
- 5.5 Canada
- 5.6 Mexico
- 5.7 Brazil

6 APAC

- 6.1 APAC Clean-in-Place (CIP) Sales by Region
 - 6.1.1 APAC Clean-in-Place (CIP) Sales by Region (2019-2024)
 - 6.1.2 APAC Clean-in-Place (CIP) Revenue by Region (2019-2024)
- 6.2 APAC Clean-in-Place (CIP) Sales by Type
- 6.3 APAC Clean-in-Place (CIP) Sales by Application
- 6.4 China
- 6.5 Japan
- 6.6 South Korea
- 6.7 Southeast Asia
- 6.8 India
- 6.9 Australia
- 6.10 China Taiwan

7 EUROPE

- 7.1 Europe Clean-in-Place (CIP) by Country
 - 7.1.1 Europe Clean-in-Place (CIP) Sales by Country (2019-2024)
 - 7.1.2 Europe Clean-in-Place (CIP) Revenue by Country (2019-2024)
- 7.2 Europe Clean-in-Place (CIP) Sales by Type
- 7.3 Europe Clean-in-Place (CIP) Sales by Application
- 7.4 Germany
- 7.5 France
- 7.6 UK
- 7.7 Italy
- 7.8 Russia

8 MIDDLE EAST & AFRICA

- 8.1 Middle East & Africa Clean-in-Place (CIP) by Country
 - 8.1.1 Middle East & Africa Clean-in-Place (CIP) Sales by Country (2019-2024)
 - 8.1.2 Middle East & Africa Clean-in-Place (CIP) Revenue by Country (2019-2024)



- 8.2 Middle East & Africa Clean-in-Place (CIP) Sales by Type
- 8.3 Middle East & Africa Clean-in-Place (CIP) Sales by Application
- 8.4 Egypt
- 8.5 South Africa
- 8.6 Israel
- 8.7 Turkey
- 8.8 GCC Countries

9 MARKET DRIVERS, CHALLENGES AND TRENDS

- 9.1 Market Drivers & Growth Opportunities
- 9.2 Market Challenges & Risks
- 9.3 Industry Trends

10 MANUFACTURING COST STRUCTURE ANALYSIS

- 10.1 Raw Material and Suppliers
- 10.2 Manufacturing Cost Structure Analysis of Clean-in-Place (CIP)
- 10.3 Manufacturing Process Analysis of Clean-in-Place (CIP)
- 10.4 Industry Chain Structure of Clean-in-Place (CIP)

11 MARKETING, DISTRIBUTORS AND CUSTOMER

- 11.1 Sales Channel
 - 11.1.1 Direct Channels
 - 11.1.2 Indirect Channels
- 11.2 Clean-in-Place (CIP) Distributors
- 11.3 Clean-in-Place (CIP) Customer

12 WORLD FORECAST REVIEW FOR CLEAN-IN-PLACE (CIP) BY GEOGRAPHIC REGION

- 12.1 Global Clean-in-Place (CIP) Market Size Forecast by Region
 - 12.1.1 Global Clean-in-Place (CIP) Forecast by Region (2025-2030)
- 12.1.2 Global Clean-in-Place (CIP) Annual Revenue Forecast by Region (2025-2030)
- 12.2 Americas Forecast by Country
- 12.3 APAC Forecast by Region
- 12.4 Europe Forecast by Country
- 12.5 Middle East & Africa Forecast by Country



- 12.6 Global Clean-in-Place (CIP) Forecast by Type
- 12.7 Global Clean-in-Place (CIP) Forecast by Application

13 KEY PLAYERS ANALYSIS

- 13.1 Tetra Pak International
 - 13.1.1 Tetra Pak International Company Information
- 13.1.2 Tetra Pak International Clean-in-Place (CIP) Product Portfolios and Specifications
- 13.1.3 Tetra Pak International Clean-in-Place (CIP) Sales, Revenue, Price and Gross Margin (2019-2024)
 - 13.1.4 Tetra Pak International Main Business Overview
 - 13.1.5 Tetra Pak International Latest Developments
- 13.2 GEA Group
 - 13.2.1 GEA Group Company Information
 - 13.2.2 GEA Group Clean-in-Place (CIP) Product Portfolios and Specifications
- 13.2.3 GEA Group Clean-in-Place (CIP) Sales, Revenue, Price and Gross Margin (2019-2024)
 - 13.2.4 GEA Group Main Business Overview
 - 13.2.5 GEA Group Latest Developments
- 13.3 Sani-Matic
 - 13.3.1 Sani-Matic Company Information
 - 13.3.2 Sani-Matic Clean-in-Place (CIP) Product Portfolios and Specifications
- 13.3.3 Sani-Matic Clean-in-Place (CIP) Sales, Revenue, Price and Gross Margin (2019-2024)
 - 13.3.4 Sani-Matic Main Business Overview
 - 13.3.5 Sani-Matic Latest Developments
- 13.4 Alfa Laval
 - 13.4.1 Alfa Laval Company Information
 - 13.4.2 Alfa Laval Clean-in-Place (CIP) Product Portfolios and Specifications
- 13.4.3 Alfa Laval Clean-in-Place (CIP) Sales, Revenue, Price and Gross Margin (2019-2024)
 - 13.4.4 Alfa Laval Main Business Overview
 - 13.4.5 Alfa Laval Latest Developments
- 13.5 SPX Flow
 - 13.5.1 SPX Flow Company Information
 - 13.5.2 SPX Flow Clean-in-Place (CIP) Product Portfolios and Specifications
- 13.5.3 SPX Flow Clean-in-Place (CIP) Sales, Revenue, Price and Gross Margin (2019-2024)



- 13.5.4 SPX Flow Main Business Overview
- 13.5.5 SPX Flow Latest Developments
- 13.6 Krones Ag
 - 13.6.1 Krones Ag Company Information
 - 13.6.2 Krones Ag Clean-in-Place (CIP) Product Portfolios and Specifications
- 13.6.3 Krones Ag Clean-in-Place (CIP) Sales, Revenue, Price and Gross Margin (2019-2024)
 - 13.6.4 Krones Ag Main Business Overview
 - 13.6.5 Krones Ag Latest Developments
- 13.7 KHS GmbH
 - 13.7.1 KHS GmbH Company Information
 - 13.7.2 KHS GmbH Clean-in-Place (CIP) Product Portfolios and Specifications
- 13.7.3 KHS GmbH Clean-in-Place (CIP) Sales, Revenue, Price and Gross Margin (2019-2024)
 - 13.7.4 KHS GmbH Main Business Overview
 - 13.7.5 KHS GmbH Latest Developments
- 13.8 Melegari Manghi
 - 13.8.1 Melegari Manghi Company Information
 - 13.8.2 Melegari Manghi Clean-in-Place (CIP) Product Portfolios and Specifications
- 13.8.3 Melegari Manghi Clean-in-Place (CIP) Sales, Revenue, Price and Gross Margin (2019-2024)
 - 13.8.4 Melegari Manghi Main Business Overview
 - 13.8.5 Melegari Manghi Latest Developments
- 13.9 Centec GmbH
 - 13.9.1 Centec GmbH Company Information
 - 13.9.2 Centec GmbH Clean-in-Place (CIP) Product Portfolios and Specifications
- 13.9.3 Centec GmbH Clean-in-Place (CIP) Sales, Revenue, Price and Gross Margin (2019-2024)
 - 13.9.4 Centec GmbH Main Business Overview
 - 13.9.5 Centec GmbH Latest Developments
- 13.10 Millitec Food Systems
 - 13.10.1 Millitec Food Systems Company Information
- 13.10.2 Millitec Food Systems Clean-in-Place (CIP) Product Portfolios and Specifications
- 13.10.3 Millitec Food Systems Clean-in-Place (CIP) Sales, Revenue, Price and Gross Margin (2019-2024)
 - 13.10.4 Millitec Food Systems Main Business Overview
 - 13.10.5 Millitec Food Systems Latest Developments
- 13.11 Filamatic



- 13.11.1 Filamatic Company Information
- 13.11.2 Filamatic Clean-in-Place (CIP) Product Portfolios and Specifications
- 13.11.3 Filamatic Clean-in-Place (CIP) Sales, Revenue, Price and Gross Margin (2019-2024)
 - 13.11.4 Filamatic Main Business Overview
 - 13.11.5 Filamatic Latest Developments
- 13.12 Sysbiotech
 - 13.12.1 Sysbiotech Company Information
 - 13.12.2 Sysbiotech Clean-in-Place (CIP) Product Portfolios and Specifications
- 13.12.3 Sysbiotech Clean-in-Place (CIP) Sales, Revenue, Price and Gross Margin (2019-2024)
 - 13.12.4 Sysbiotech Main Business Overview
 - 13.12.5 Sysbiotech Latest Developments
- 13.13 Bionet
 - 13.13.1 Bionet Company Information
 - 13.13.2 Bionet Clean-in-Place (CIP) Product Portfolios and Specifications
- 13.13.3 Bionet Clean-in-Place (CIP) Sales, Revenue, Price and Gross Margin (2019-2024)
 - 13.13.4 Bionet Main Business Overview
 - 13.13.5 Bionet Latest Developments

14 RESEARCH FINDINGS AND CONCLUSION



List Of Tables

LIST OF TABLES

- Table 1. Clean-in-Place (CIP) Annual Sales CAGR by Geographic Region (2019, 2023
- & 2030) & (\$ millions)
- Table 2. Clean-in-Place (CIP) Annual Sales CAGR by Country/Region (2019, 2023 &
- 2030) & (\$ millions)
- Table 3. Major Players of Single-Use CIP
- Table 4. Major Players of Reuse CIP
- Table 5. Global Clean-in-Place (CIP) Sales by Type (2019-2024) & (K Units)
- Table 6. Global Clean-in-Place (CIP) Sales Market Share by Type (2019-2024)
- Table 7. Global Clean-in-Place (CIP) Revenue by Type (2019-2024) & (\$ million)
- Table 8. Global Clean-in-Place (CIP) Revenue Market Share by Type (2019-2024)
- Table 9. Global Clean-in-Place (CIP) Sale Price by Type (2019-2024) & (USD/Unit)
- Table 10. Global Clean-in-Place (CIP) Sales by Application (2019-2024) & (K Units)
- Table 11. Global Clean-in-Place (CIP) Sales Market Share by Application (2019-2024)
- Table 12. Global Clean-in-Place (CIP) Revenue by Application (2019-2024)
- Table 13. Global Clean-in-Place (CIP) Revenue Market Share by Application (2019-2024)
- Table 14. Global Clean-in-Place (CIP) Sale Price by Application (2019-2024) & (USD/Unit)
- Table 15. Global Clean-in-Place (CIP) Sales by Company (2019-2024) & (K Units)
- Table 16. Global Clean-in-Place (CIP) Sales Market Share by Company (2019-2024)
- Table 17. Global Clean-in-Place (CIP) Revenue by Company (2019-2024) (\$ Millions)
- Table 18. Global Clean-in-Place (CIP) Revenue Market Share by Company (2019-2024)
- Table 19. Global Clean-in-Place (CIP) Sale Price by Company (2019-2024) & (USD/Unit)
- Table 20. Key Manufacturers Clean-in-Place (CIP) Producing Area Distribution and Sales Area
- Table 21. Players Clean-in-Place (CIP) Products Offered
- Table 22. Clean-in-Place (CIP) Concentration Ratio (CR3, CR5 and CR10) & (2019-2024)
- Table 23. New Products and Potential Entrants
- Table 24. Mergers & Acquisitions, Expansion
- Table 25. Global Clean-in-Place (CIP) Sales by Geographic Region (2019-2024) & (K Units)
- Table 26. Global Clean-in-Place (CIP) Sales Market Share Geographic Region (2019-2024)



- Table 27. Global Clean-in-Place (CIP) Revenue by Geographic Region (2019-2024) & (\$ millions)
- Table 28. Global Clean-in-Place (CIP) Revenue Market Share by Geographic Region (2019-2024)
- Table 29. Global Clean-in-Place (CIP) Sales by Country/Region (2019-2024) & (K Units)
- Table 30. Global Clean-in-Place (CIP) Sales Market Share by Country/Region (2019-2024)
- Table 31. Global Clean-in-Place (CIP) Revenue by Country/Region (2019-2024) & (\$ millions)
- Table 32. Global Clean-in-Place (CIP) Revenue Market Share by Country/Region (2019-2024)
- Table 33. Americas Clean-in-Place (CIP) Sales by Country (2019-2024) & (K Units)
- Table 34. Americas Clean-in-Place (CIP) Sales Market Share by Country (2019-2024)
- Table 35. Americas Clean-in-Place (CIP) Revenue by Country (2019-2024) & (\$ Millions)
- Table 36. Americas Clean-in-Place (CIP) Revenue Market Share by Country (2019-2024)
- Table 37. Americas Clean-in-Place (CIP) Sales by Type (2019-2024) & (K Units)
- Table 38. Americas Clean-in-Place (CIP) Sales by Application (2019-2024) & (K Units)
- Table 39. APAC Clean-in-Place (CIP) Sales by Region (2019-2024) & (K Units)
- Table 40. APAC Clean-in-Place (CIP) Sales Market Share by Region (2019-2024)
- Table 41. APAC Clean-in-Place (CIP) Revenue by Region (2019-2024) & (\$ Millions)
- Table 42. APAC Clean-in-Place (CIP) Revenue Market Share by Region (2019-2024)
- Table 43. APAC Clean-in-Place (CIP) Sales by Type (2019-2024) & (K Units)
- Table 44. APAC Clean-in-Place (CIP) Sales by Application (2019-2024) & (K Units)
- Table 45. Europe Clean-in-Place (CIP) Sales by Country (2019-2024) & (K Units)
- Table 46. Europe Clean-in-Place (CIP) Sales Market Share by Country (2019-2024)
- Table 47. Europe Clean-in-Place (CIP) Revenue by Country (2019-2024) & (\$ Millions)
- Table 48. Europe Clean-in-Place (CIP) Revenue Market Share by Country (2019-2024)
- Table 49. Europe Clean-in-Place (CIP) Sales by Type (2019-2024) & (K Units)
- Table 50. Europe Clean-in-Place (CIP) Sales by Application (2019-2024) & (K Units)
- Table 51. Middle East & Africa Clean-in-Place (CIP) Sales by Country (2019-2024) & (K Units)
- Table 52. Middle East & Africa Clean-in-Place (CIP) Sales Market Share by Country (2019-2024)
- Table 53. Middle East & Africa Clean-in-Place (CIP) Revenue by Country (2019-2024) & (\$ Millions)
- Table 54. Middle East & Africa Clean-in-Place (CIP) Revenue Market Share by Country (2019-2024)



- Table 55. Middle East & Africa Clean-in-Place (CIP) Sales by Type (2019-2024) & (K Units)
- Table 56. Middle East & Africa Clean-in-Place (CIP) Sales by Application (2019-2024) & (K Units)
- Table 57. Key Market Drivers & Growth Opportunities of Clean-in-Place (CIP)
- Table 58. Key Market Challenges & Risks of Clean-in-Place (CIP)
- Table 59. Key Industry Trends of Clean-in-Place (CIP)
- Table 60. Clean-in-Place (CIP) Raw Material
- Table 61. Key Suppliers of Raw Materials
- Table 62. Clean-in-Place (CIP) Distributors List
- Table 63. Clean-in-Place (CIP) Customer List
- Table 64. Global Clean-in-Place (CIP) Sales Forecast by Region (2025-2030) & (K Units)
- Table 65. Global Clean-in-Place (CIP) Revenue Forecast by Region (2025-2030) & (\$ millions)
- Table 66. Americas Clean-in-Place (CIP) Sales Forecast by Country (2025-2030) & (K Units)
- Table 67. Americas Clean-in-Place (CIP) Revenue Forecast by Country (2025-2030) & (\$ millions)
- Table 68. APAC Clean-in-Place (CIP) Sales Forecast by Region (2025-2030) & (K Units)
- Table 69. APAC Clean-in-Place (CIP) Revenue Forecast by Region (2025-2030) & (\$ millions)
- Table 70. Europe Clean-in-Place (CIP) Sales Forecast by Country (2025-2030) & (K Units)
- Table 71. Europe Clean-in-Place (CIP) Revenue Forecast by Country (2025-2030) & (\$ millions)
- Table 72. Middle East & Africa Clean-in-Place (CIP) Sales Forecast by Country (2025-2030) & (K Units)
- Table 73. Middle East & Africa Clean-in-Place (CIP) Revenue Forecast by Country (2025-2030) & (\$ millions)
- Table 74. Global Clean-in-Place (CIP) Sales Forecast by Type (2025-2030) & (K Units)
- Table 75. Global Clean-in-Place (CIP) Revenue Forecast by Type (2025-2030) & (\$ Millions)
- Table 76. Global Clean-in-Place (CIP) Sales Forecast by Application (2025-2030) & (K Units)
- Table 77. Global Clean-in-Place (CIP) Revenue Forecast by Application (2025-2030) & (\$ Millions)
- Table 78. Tetra Pak International Basic Information, Clean-in-Place (CIP) Manufacturing



Base, Sales Area and Its Competitors

Table 79. Tetra Pak International Clean-in-Place (CIP) Product Portfolios and Specifications

Table 80. Tetra Pak International Clean-in-Place (CIP) Sales (K Units), Revenue (\$ Million), Price (USD/Unit) and Gross Margin (2019-2024)

Table 81. Tetra Pak International Main Business

Table 82. Tetra Pak International Latest Developments

Table 83. GEA Group Basic Information, Clean-in-Place (CIP) Manufacturing Base,

Sales Area and Its Competitors

Table 84. GEA Group Clean-in-Place (CIP) Product Portfolios and Specifications

Table 85. GEA Group Clean-in-Place (CIP) Sales (K Units), Revenue (\$ Million), Price (USD/Unit) and Gross Margin (2019-2024)

Table 86. GEA Group Main Business

Table 87. GEA Group Latest Developments

Table 88. Sani-Matic Basic Information, Clean-in-Place (CIP) Manufacturing Base,

Sales Area and Its Competitors

Table 89. Sani-Matic Clean-in-Place (CIP) Product Portfolios and Specifications

Table 90. Sani-Matic Clean-in-Place (CIP) Sales (K Units), Revenue (\$ Million), Price (USD/Unit) and Gross Margin (2019-2024)

Table 91. Sani-Matic Main Business

Table 92. Sani-Matic Latest Developments

Table 93. Alfa Laval Basic Information, Clean-in-Place (CIP) Manufacturing Base, Sales Area and Its Competitors

Table 94. Alfa Laval Clean-in-Place (CIP) Product Portfolios and Specifications

Table 95. Alfa Laval Clean-in-Place (CIP) Sales (K Units), Revenue (\$ Million), Price (USD/Unit) and Gross Margin (2019-2024)

Table 96. Alfa Laval Main Business

Table 97. Alfa Laval Latest Developments

Table 98. SPX Flow Basic Information, Clean-in-Place (CIP) Manufacturing Base, Sales Area and Its Competitors

Table 99. SPX Flow Clean-in-Place (CIP) Product Portfolios and Specifications

Table 100. SPX Flow Clean-in-Place (CIP) Sales (K Units), Revenue (\$ Million), Price (USD/Unit) and Gross Margin (2019-2024)

Table 101. SPX Flow Main Business

Table 102. SPX Flow Latest Developments

Table 103. Krones Ag Basic Information, Clean-in-Place (CIP) Manufacturing Base,

Sales Area and Its Competitors

Table 104. Krones Ag Clean-in-Place (CIP) Product Portfolios and Specifications

Table 105. Krones Ag Clean-in-Place (CIP) Sales (K Units), Revenue (\$ Million), Price



(USD/Unit) and Gross Margin (2019-2024)

Table 106. Krones Ag Main Business

Table 107. Krones Ag Latest Developments

Table 108. KHS GmbH Basic Information, Clean-in-Place (CIP) Manufacturing Base,

Sales Area and Its Competitors

Table 109. KHS GmbH Clean-in-Place (CIP) Product Portfolios and Specifications

Table 110. KHS GmbH Clean-in-Place (CIP) Sales (K Units), Revenue (\$ Million), Price

(USD/Unit) and Gross Margin (2019-2024)

Table 111. KHS GmbH Main Business

Table 112. KHS GmbH Latest Developments

Table 113. Melegari Manghi Basic Information, Clean-in-Place (CIP) Manufacturing

Base, Sales Area and Its Competitors

Table 114. Melegari Manghi Clean-in-Place (CIP) Product Portfolios and Specifications

Table 115. Melegari Manghi Clean-in-Place (CIP) Sales (K Units), Revenue (\$ Million),

Price (USD/Unit) and Gross Margin (2019-2024)

Table 116. Melegari Manghi Main Business

Table 117. Melegari Manghi Latest Developments

Table 118. Centec GmbH Basic Information, Clean-in-Place (CIP) Manufacturing Base,

Sales Area and Its Competitors

Table 119. Centec GmbH Clean-in-Place (CIP) Product Portfolios and Specifications

Table 120. Centec GmbH Clean-in-Place (CIP) Sales (K Units), Revenue (\$ Million),

Price (USD/Unit) and Gross Margin (2019-2024)

Table 121. Centec GmbH Main Business

Table 122. Centec GmbH Latest Developments

Table 123. Millitec Food Systems Basic Information, Clean-in-Place (CIP)

Manufacturing Base, Sales Area and Its Competitors

Table 124. Millitec Food Systems Clean-in-Place (CIP) Product Portfolios and

Specifications

Table 125. Millitec Food Systems Clean-in-Place (CIP) Sales (K Units), Revenue (\$

Million), Price (USD/Unit) and Gross Margin (2019-2024)

Table 126. Millitec Food Systems Main Business

Table 127. Millitec Food Systems Latest Developments

Table 128. Filamatic Basic Information, Clean-in-Place (CIP) Manufacturing Base, Sales

Area and Its Competitors

Table 129. Filamatic Clean-in-Place (CIP) Product Portfolios and Specifications

Table 130. Filamatic Clean-in-Place (CIP) Sales (K Units), Revenue (\$ Million), Price

(USD/Unit) and Gross Margin (2019-2024)

Table 131. Filamatic Main Business

Table 132. Filamatic Latest Developments



Table 133. Sysbiotech Basic Information, Clean-in-Place (CIP) Manufacturing Base, Sales Area and Its Competitors

Table 134. Sysbiotech Clean-in-Place (CIP) Product Portfolios and Specifications

Table 135. Sysbiotech Clean-in-Place (CIP) Sales (K Units), Revenue (\$ Million), Price (USD/Unit) and Gross Margin (2019-2024)

Table 136. Sysbiotech Main Business

Table 137. Sysbiotech Latest Developments

Table 138. Bionet Basic Information, Clean-in-Place (CIP) Manufacturing Base, Sales Area and Its Competitors

Table 139. Bionet Clean-in-Place (CIP) Product Portfolios and Specifications

Table 140. Bionet Clean-in-Place (CIP) Sales (K Units), Revenue (\$ Million), Price (USD/Unit) and Gross Margin (2019-2024)

Table 141. Bionet Main Business

Table 142. Bionet Latest Developments



List Of Figures

LIST OF FIGURES

- Figure 1. Picture of Clean-in-Place (CIP)
- Figure 2. Clean-in-Place (CIP) Report Years Considered
- Figure 3. Research Objectives
- Figure 4. Research Methodology
- Figure 5. Research Process and Data Source
- Figure 6. Global Clean-in-Place (CIP) Sales Growth Rate 2019-2030 (K Units)
- Figure 7. Global Clean-in-Place (CIP) Revenue Growth Rate 2019-2030 (\$ Millions)
- Figure 8. Clean-in-Place (CIP) Sales by Region (2019, 2023 & 2030) & (\$ Millions)
- Figure 9. Product Picture of Single-Use CIP
- Figure 10. Product Picture of Reuse CIP
- Figure 11. Global Clean-in-Place (CIP) Sales Market Share by Type in 2023
- Figure 12. Global Clean-in-Place (CIP) Revenue Market Share by Type (2019-2024)
- Figure 13. Clean-in-Place (CIP) Consumed in Food
- Figure 14. Global Clean-in-Place (CIP) Market: Food (2019-2024) & (K Units)
- Figure 15. Clean-in-Place (CIP) Consumed in Dairy
- Figure 16. Global Clean-in-Place (CIP) Market: Dairy (2019-2024) & (K Units)
- Figure 17. Clean-in-Place (CIP) Consumed in Pharmaceuticals
- Figure 18. Global Clean-in-Place (CIP) Market: Pharmaceuticals (2019-2024) & (K Units)
- Figure 19. Global Clean-in-Place (CIP) Sales Market Share by Application (2023)
- Figure 20. Global Clean-in-Place (CIP) Revenue Market Share by Application in 2023
- Figure 21. Clean-in-Place (CIP) Sales Market by Company in 2023 (K Units)
- Figure 22. Global Clean-in-Place (CIP) Sales Market Share by Company in 2023
- Figure 23. Clean-in-Place (CIP) Revenue Market by Company in 2023 (\$ Million)
- Figure 24. Global Clean-in-Place (CIP) Revenue Market Share by Company in 2023
- Figure 25. Global Clean-in-Place (CIP) Sales Market Share by Geographic Region (2019-2024)
- Figure 26. Global Clean-in-Place (CIP) Revenue Market Share by Geographic Region in 2023
- Figure 27. Americas Clean-in-Place (CIP) Sales 2019-2024 (K Units)
- Figure 28. Americas Clean-in-Place (CIP) Revenue 2019-2024 (\$ Millions)
- Figure 29. APAC Clean-in-Place (CIP) Sales 2019-2024 (K Units)
- Figure 30. APAC Clean-in-Place (CIP) Revenue 2019-2024 (\$ Millions)
- Figure 31. Europe Clean-in-Place (CIP) Sales 2019-2024 (K Units)
- Figure 32. Europe Clean-in-Place (CIP) Revenue 2019-2024 (\$ Millions)



- Figure 33. Middle East & Africa Clean-in-Place (CIP) Sales 2019-2024 (K Units)
- Figure 34. Middle East & Africa Clean-in-Place (CIP) Revenue 2019-2024 (\$ Millions)
- Figure 35. Americas Clean-in-Place (CIP) Sales Market Share by Country in 2023
- Figure 36. Americas Clean-in-Place (CIP) Revenue Market Share by Country in 2023
- Figure 37. Americas Clean-in-Place (CIP) Sales Market Share by Type (2019-2024)
- Figure 38. Americas Clean-in-Place (CIP) Sales Market Share by Application (2019-2024)
- Figure 39. United States Clean-in-Place (CIP) Revenue Growth 2019-2024 (\$ Millions)
- Figure 40. Canada Clean-in-Place (CIP) Revenue Growth 2019-2024 (\$ Millions)
- Figure 41. Mexico Clean-in-Place (CIP) Revenue Growth 2019-2024 (\$ Millions)
- Figure 42. Brazil Clean-in-Place (CIP) Revenue Growth 2019-2024 (\$ Millions)
- Figure 43. APAC Clean-in-Place (CIP) Sales Market Share by Region in 2023
- Figure 44. APAC Clean-in-Place (CIP) Revenue Market Share by Regions in 2023
- Figure 45. APAC Clean-in-Place (CIP) Sales Market Share by Type (2019-2024)
- Figure 46. APAC Clean-in-Place (CIP) Sales Market Share by Application (2019-2024)
- Figure 47. China Clean-in-Place (CIP) Revenue Growth 2019-2024 (\$ Millions)
- Figure 48. Japan Clean-in-Place (CIP) Revenue Growth 2019-2024 (\$ Millions)
- Figure 49. South Korea Clean-in-Place (CIP) Revenue Growth 2019-2024 (\$ Millions)
- Figure 50. Southeast Asia Clean-in-Place (CIP) Revenue Growth 2019-2024 (\$ Millions)
- Figure 51. India Clean-in-Place (CIP) Revenue Growth 2019-2024 (\$ Millions)
- Figure 52. Australia Clean-in-Place (CIP) Revenue Growth 2019-2024 (\$ Millions)
- Figure 53. China Taiwan Clean-in-Place (CIP) Revenue Growth 2019-2024 (\$ Millions)
- Figure 54. Europe Clean-in-Place (CIP) Sales Market Share by Country in 2023
- Figure 55. Europe Clean-in-Place (CIP) Revenue Market Share by Country in 2023
- Figure 56. Europe Clean-in-Place (CIP) Sales Market Share by Type (2019-2024)
- Figure 57. Europe Clean-in-Place (CIP) Sales Market Share by Application (2019-2024)
- Figure 58. Germany Clean-in-Place (CIP) Revenue Growth 2019-2024 (\$ Millions)
- Figure 59. France Clean-in-Place (CIP) Revenue Growth 2019-2024 (\$ Millions)
- Figure 60. UK Clean-in-Place (CIP) Revenue Growth 2019-2024 (\$ Millions)
- Figure 61. Italy Clean-in-Place (CIP) Revenue Growth 2019-2024 (\$ Millions)
- Figure 62. Russia Clean-in-Place (CIP) Revenue Growth 2019-2024 (\$ Millions)
- Figure 63. Middle East & Africa Clean-in-Place (CIP) Sales Market Share by Country in 2023
- Figure 64. Middle East & Africa Clean-in-Place (CIP) Revenue Market Share by Country in 2023
- Figure 65. Middle East & Africa Clean-in-Place (CIP) Sales Market Share by Type (2019-2024)
- Figure 66. Middle East & Africa Clean-in-Place (CIP) Sales Market Share by Application (2019-2024)



- Figure 67. Egypt Clean-in-Place (CIP) Revenue Growth 2019-2024 (\$ Millions)
- Figure 68. South Africa Clean-in-Place (CIP) Revenue Growth 2019-2024 (\$ Millions)
- Figure 69. Israel Clean-in-Place (CIP) Revenue Growth 2019-2024 (\$ Millions)
- Figure 70. Turkey Clean-in-Place (CIP) Revenue Growth 2019-2024 (\$ Millions)
- Figure 71. GCC Country Clean-in-Place (CIP) Revenue Growth 2019-2024 (\$ Millions)
- Figure 72. Manufacturing Cost Structure Analysis of Clean-in-Place (CIP) in 2023
- Figure 73. Manufacturing Process Analysis of Clean-in-Place (CIP)
- Figure 74. Industry Chain Structure of Clean-in-Place (CIP)
- Figure 75. Channels of Distribution
- Figure 76. Global Clean-in-Place (CIP) Sales Market Forecast by Region (2025-2030)
- Figure 77. Global Clean-in-Place (CIP) Revenue Market Share Forecast by Region (2025-2030)
- Figure 78. Global Clean-in-Place (CIP) Sales Market Share Forecast by Type (2025-2030)
- Figure 79. Global Clean-in-Place (CIP) Revenue Market Share Forecast by Type (2025-2030)
- Figure 80. Global Clean-in-Place (CIP) Sales Market Share Forecast by Application (2025-2030)
- Figure 81. Global Clean-in-Place (CIP) Revenue Market Share Forecast by Application (2025-2030)



I would like to order

Product name: Global Clean-in-Place (CIP) Market Growth 2024-2030
Product link: https://marketpublishers.com/r/G34B04868EBEN.html

Price: US\$ 3,660.00 (Single User License / Electronic Delivery)

If you want to order Corporate License or Hard Copy, please, contact our Customer

Service:

info@marketpublishers.com

Payment

To pay by Credit Card (Visa, MasterCard, American Express, PayPal), please, click button on product page https://marketpublishers.com/r/G34B04868EBEN.html

To pay by Wire Transfer, please, fill in your contact details in the form below:

First name:	
Last name:	
Email:	
Company:	
Address:	
City:	
Zip code:	
Country:	
Tel:	
Fax:	
Your message:	
	**All fields are required
	Custumer signature

Please, note that by ordering from marketpublishers.com you are agreeing to our Terms & Conditions at https://marketpublishers.com/docs/terms.html

To place an order via fax simply print this form, fill in the information below and fax the completed form to +44 20 7900 3970