

# Global Christmas Tree Pendants Market Growth 2024-2030

https://marketpublishers.com/r/G8BE1BC48716EN.html

Date: January 2024

Pages: 117

Price: US\$ 3,660.00 (Single User License)

ID: G8BE1BC48716EN

### **Abstracts**

The report requires updating with new data and is sent in 48 hours after order is placed.

According to our LPI (LP Information) latest study, the global Christmas Tree Pendants market size was valued at US\$ million in 2023. With growing demand in downstream market, the Christmas Tree Pendants is forecast to a readjusted size of US\$ million by 2030 with a CAGR of % during review period.

The research report highlights the growth potential of the global Christmas Tree Pendants market. Christmas Tree Pendants are expected to show stable growth in the future market. However, product differentiation, reducing costs, and supply chain optimization remain crucial for the widespread adoption of Christmas Tree Pendants. Market players need to invest in research and development, forge strategic partnerships, and align their offerings with evolving consumer preferences to capitalize on the immense opportunities presented by the Christmas Tree Pendants market.

#### Key Features:

The report on Christmas Tree Pendants market reflects various aspects and provide valuable insights into the industry.

Market Size and Growth: The research report provide an overview of the current size and growth of the Christmas Tree Pendants market. It may include historical data, market segmentation by Type (e.g., Platinum, Silver), and regional breakdowns.

Market Drivers and Challenges: The report can identify and analyse the factors driving the growth of the Christmas Tree Pendants market, such as government regulations,



environmental concerns, technological advancements, and changing consumer preferences. It can also highlight the challenges faced by the industry, including infrastructure limitations, range anxiety, and high upfront costs.

Competitive Landscape: The research report provides analysis of the competitive landscape within the Christmas Tree Pendants market. It includes profiles of key players, their market share, strategies, and product offerings. The report can also highlight emerging players and their potential impact on the market.

Technological Developments: The research report can delve into the latest technological developments in the Christmas Tree Pendants industry. This include advancements in Christmas Tree Pendants technology, Christmas Tree Pendants new entrants, Christmas Tree Pendants new investment, and other innovations that are shaping the future of Christmas Tree Pendants.

Downstream Procumbent Preference: The report can shed light on customer procumbent behaviour and adoption trends in the Christmas Tree Pendants market. It includes factors influencing customer 'purchasing decisions, preferences for Christmas Tree Pendants product.

Government Policies and Incentives: The research report analyse the impact of government policies and incentives on the Christmas Tree Pendants market. This may include an assessment of regulatory frameworks, subsidies, tax incentives, and other measures aimed at promoting Christmas Tree Pendants market. The report also evaluates the effectiveness of these policies in driving market growth.

Environmental Impact and Sustainability: The research report assess the environmental impact and sustainability aspects of the Christmas Tree Pendants market.

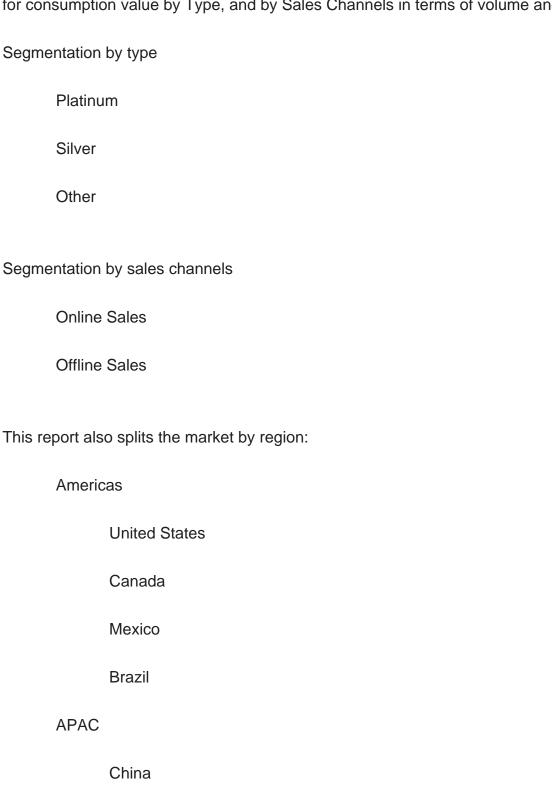
Market Forecasts and Future Outlook: Based on the analysis conducted, the research report provide market forecasts and outlook for the Christmas Tree Pendants industry. This includes projections of market size, growth rates, regional trends, and predictions on technological advancements and policy developments.

Recommendations and Opportunities: The report conclude with recommendations for industry stakeholders, policymakers, and investors. It highlights potential opportunities for market players to capitalize on emerging trends, overcome challenges, and contribute to the growth and development of the Christmas Tree Pendants market.



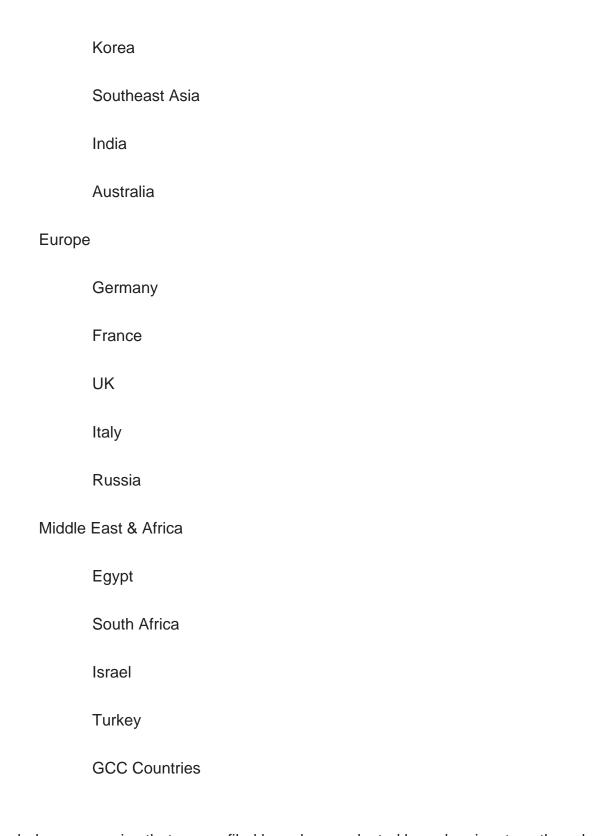
## Market Segmentation:

Christmas Tree Pendants market is split by Type and by Sales Channels. For the period 2019-2030, the growth among segments provides accurate calculations and forecasts for consumption value by Type, and by Sales Channels in terms of volume and value.



Japan

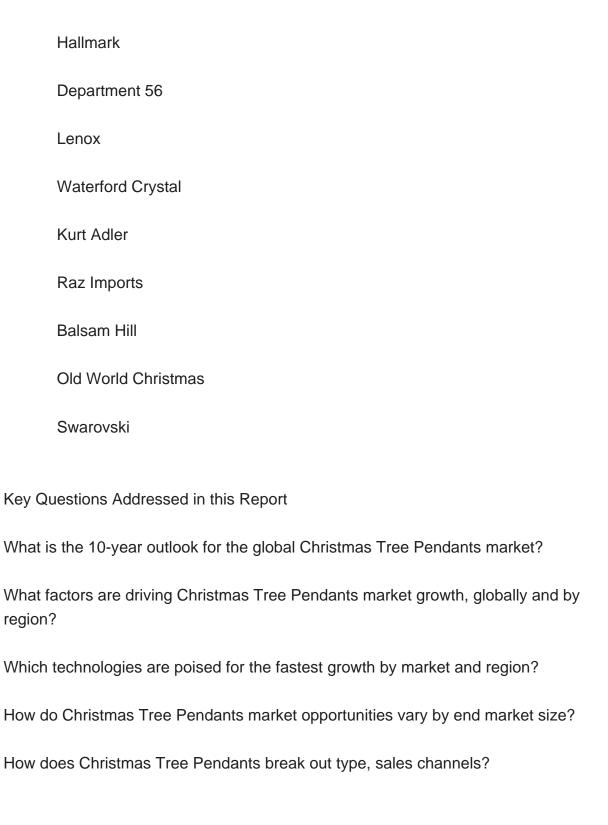




The below companies that are profiled have been selected based on inputs gathered from primary experts and analyzing the company's coverage, product portfolio, its market penetration.

Christopher Radko







#### **Contents**

#### 1 SCOPE OF THE REPORT

- 1.1 Market Introduction
- 1.2 Years Considered
- 1.3 Research Objectives
- 1.4 Market Research Methodology
- 1.5 Research Process and Data Source
- 1.6 Economic Indicators
- 1.7 Currency Considered
- 1.8 Market Estimation Caveats

#### **2 EXECUTIVE SUMMARY**

- 2.1 World Market Overview
  - 2.1.1 Global Christmas Tree Pendants Annual Sales 2019-2030
- 2.1.2 World Current & Future Analysis for Christmas Tree Pendants by Geographic Region, 2019, 2023 & 2030
- 2.1.3 World Current & Future Analysis for Christmas Tree Pendants by Country/Region, 2019, 2023 & 2030
- 2.2 Christmas Tree Pendants Segment by Type
  - 2.2.1 Platinum
  - 2.2.2 Silver
  - 2.2.3 Other
- 2.3 Christmas Tree Pendants Sales by Type
  - 2.3.1 Global Christmas Tree Pendants Sales Market Share by Type (2019-2024)
- 2.3.2 Global Christmas Tree Pendants Revenue and Market Share by Type (2019-2024)
  - 2.3.3 Global Christmas Tree Pendants Sale Price by Type (2019-2024)
- 2.4 Christmas Tree Pendants Segment by Sales Channels
  - 2.4.1 Online Sales
  - 2.4.2 Offline Sales
- 2.5 Christmas Tree Pendants Sales by Sales Channels
- 2.5.1 Global Christmas Tree Pendants Sale Market Share by Sales Channels (2019-2024)
- 2.5.2 Global Christmas Tree Pendants Revenue and Market Share by Sales Channels (2019-2024)
- 2.5.3 Global Christmas Tree Pendants Sale Price by Sales Channels (2019-2024)



#### 3 GLOBAL CHRISTMAS TREE PENDANTS BY COMPANY

- 3.1 Global Christmas Tree Pendants Breakdown Data by Company
  - 3.1.1 Global Christmas Tree Pendants Annual Sales by Company (2019-2024)
  - 3.1.2 Global Christmas Tree Pendants Sales Market Share by Company (2019-2024)
- 3.2 Global Christmas Tree Pendants Annual Revenue by Company (2019-2024)
  - 3.2.1 Global Christmas Tree Pendants Revenue by Company (2019-2024)
- 3.2.2 Global Christmas Tree Pendants Revenue Market Share by Company (2019-2024)
- 3.3 Global Christmas Tree Pendants Sale Price by Company
- 3.4 Key Manufacturers Christmas Tree Pendants Producing Area Distribution, Sales Area, Product Type
  - 3.4.1 Key Manufacturers Christmas Tree Pendants Product Location Distribution
  - 3.4.2 Players Christmas Tree Pendants Products Offered
- 3.5 Market Concentration Rate Analysis
  - 3.5.1 Competition Landscape Analysis
  - 3.5.2 Concentration Ratio (CR3, CR5 and CR10) & (2019-2024)
- 3.6 New Products and Potential Entrants
- 3.7 Mergers & Acquisitions, Expansion

# 4 WORLD HISTORIC REVIEW FOR CHRISTMAS TREE PENDANTS BY GEOGRAPHIC REGION

- 4.1 World Historic Christmas Tree Pendants Market Size by Geographic Region (2019-2024)
- 4.1.1 Global Christmas Tree Pendants Annual Sales by Geographic Region (2019-2024)
- 4.1.2 Global Christmas Tree Pendants Annual Revenue by Geographic Region (2019-2024)
- 4.2 World Historic Christmas Tree Pendants Market Size by Country/Region (2019-2024)
  - 4.2.1 Global Christmas Tree Pendants Annual Sales by Country/Region (2019-2024)
- 4.2.2 Global Christmas Tree Pendants Annual Revenue by Country/Region (2019-2024)
- 4.3 Americas Christmas Tree Pendants Sales Growth
- 4.4 APAC Christmas Tree Pendants Sales Growth
- 4.5 Europe Christmas Tree Pendants Sales Growth
- 4.6 Middle East & Africa Christmas Tree Pendants Sales Growth



#### **5 AMERICAS**

- 5.1 Americas Christmas Tree Pendants Sales by Country
  - 5.1.1 Americas Christmas Tree Pendants Sales by Country (2019-2024)
  - 5.1.2 Americas Christmas Tree Pendants Revenue by Country (2019-2024)
- 5.2 Americas Christmas Tree Pendants Sales by Type
- 5.3 Americas Christmas Tree Pendants Sales by Sales Channels
- 5.4 United States
- 5.5 Canada
- 5.6 Mexico
- 5.7 Brazil

#### 6 APAC

- 6.1 APAC Christmas Tree Pendants Sales by Region
  - 6.1.1 APAC Christmas Tree Pendants Sales by Region (2019-2024)
  - 6.1.2 APAC Christmas Tree Pendants Revenue by Region (2019-2024)
- 6.2 APAC Christmas Tree Pendants Sales by Type
- 6.3 APAC Christmas Tree Pendants Sales by Sales Channels
- 6.4 China
- 6.5 Japan
- 6.6 South Korea
- 6.7 Southeast Asia
- 6.8 India
- 6.9 Australia
- 6.10 China Taiwan

#### **7 EUROPE**

- 7.1 Europe Christmas Tree Pendants by Country
  - 7.1.1 Europe Christmas Tree Pendants Sales by Country (2019-2024)
  - 7.1.2 Europe Christmas Tree Pendants Revenue by Country (2019-2024)
- 7.2 Europe Christmas Tree Pendants Sales by Type
- 7.3 Europe Christmas Tree Pendants Sales by Sales Channels
- 7.4 Germany
- 7.5 France
- 7.6 UK
- 7.7 Italy



#### 7.8 Russia

#### **8 MIDDLE EAST & AFRICA**

- 8.1 Middle East & Africa Christmas Tree Pendants by Country
  - 8.1.1 Middle East & Africa Christmas Tree Pendants Sales by Country (2019-2024)
- 8.1.2 Middle East & Africa Christmas Tree Pendants Revenue by Country (2019-2024)
- 8.2 Middle East & Africa Christmas Tree Pendants Sales by Type
- 8.3 Middle East & Africa Christmas Tree Pendants Sales by Sales Channels
- 8.4 Egypt
- 8.5 South Africa
- 8.6 Israel
- 8.7 Turkey
- 8.8 GCC Countries

#### 9 MARKET DRIVERS, CHALLENGES AND TRENDS

- 9.1 Market Drivers & Growth Opportunities
- 9.2 Market Challenges & Risks
- 9.3 Industry Trends

#### 10 MANUFACTURING COST STRUCTURE ANALYSIS

- 10.1 Raw Material and Suppliers
- 10.2 Manufacturing Cost Structure Analysis of Christmas Tree Pendants
- 10.3 Manufacturing Process Analysis of Christmas Tree Pendants
- 10.4 Industry Chain Structure of Christmas Tree Pendants

#### 11 MARKETING, DISTRIBUTORS AND CUSTOMER

- 11.1 Sales Channel
  - 11.1.1 Direct Channels
  - 11.1.2 Indirect Channels
- 11.2 Christmas Tree Pendants Distributors
- 11.3 Christmas Tree Pendants Customer

# 12 WORLD FORECAST REVIEW FOR CHRISTMAS TREE PENDANTS BY GEOGRAPHIC REGION



- 12.1 Global Christmas Tree Pendants Market Size Forecast by Region
  - 12.1.1 Global Christmas Tree Pendants Forecast by Region (2025-2030)
- 12.1.2 Global Christmas Tree Pendants Annual Revenue Forecast by Region (2025-2030)
- 12.2 Americas Forecast by Country
- 12.3 APAC Forecast by Region
- 12.4 Europe Forecast by Country
- 12.5 Middle East & Africa Forecast by Country
- 12.6 Global Christmas Tree Pendants Forecast by Type
- 12.7 Global Christmas Tree Pendants Forecast by Sales Channels

#### 13 KEY PLAYERS ANALYSIS

- 13.1 Christopher Radko
  - 13.1.1 Christopher Radko Company Information
- 13.1.2 Christopher Radko Christmas Tree Pendants Product Portfolios and Specifications
- 13.1.3 Christopher Radko Christmas Tree Pendants Sales, Revenue, Price and Gross Margin (2019-2024)
  - 13.1.4 Christopher Radko Main Business Overview
  - 13.1.5 Christopher Radko Latest Developments
- 13.2 Hallmark
  - 13.2.1 Hallmark Company Information
  - 13.2.2 Hallmark Christmas Tree Pendants Product Portfolios and Specifications
- 13.2.3 Hallmark Christmas Tree Pendants Sales, Revenue, Price and Gross Margin (2019-2024)
  - 13.2.4 Hallmark Main Business Overview
  - 13.2.5 Hallmark Latest Developments
- 13.3 Department
  - 13.3.1 Department 56 Company Information
  - 13.3.2 Department 56 Christmas Tree Pendants Product Portfolios and Specifications
- 13.3.3 Department 56 Christmas Tree Pendants Sales, Revenue, Price and Gross Margin (2019-2024)
  - 13.3.4 Department 56 Main Business Overview
  - 13.3.5 Department 56 Latest Developments
- 13.4 Lenox
  - 13.4.1 Lenox Company Information
  - 13.4.2 Lenox Christmas Tree Pendants Product Portfolios and Specifications
- 13.4.3 Lenox Christmas Tree Pendants Sales, Revenue, Price and Gross Margin



#### (2019-2024)

- 13.4.4 Lenox Main Business Overview
- 13.4.5 Lenox Latest Developments
- 13.5 Waterford Crystal
- 13.5.1 Waterford Crystal Company Information
- 13.5.2 Waterford Crystal Christmas Tree Pendants Product Portfolios and

#### Specifications

- 13.5.3 Waterford Crystal Christmas Tree Pendants Sales, Revenue, Price and Gross Margin (2019-2024)
  - 13.5.4 Waterford Crystal Main Business Overview
  - 13.5.5 Waterford Crystal Latest Developments
- 13.6 Kurt Adler
- 13.6.1 Kurt Adler Company Information
- 13.6.2 Kurt Adler Christmas Tree Pendants Product Portfolios and Specifications
- 13.6.3 Kurt Adler Christmas Tree Pendants Sales, Revenue, Price and Gross Margin (2019-2024)
  - 13.6.4 Kurt Adler Main Business Overview
  - 13.6.5 Kurt Adler Latest Developments
- 13.7 Raz Imports
  - 13.7.1 Raz Imports Company Information
  - 13.7.2 Raz Imports Christmas Tree Pendants Product Portfolios and Specifications
- 13.7.3 Raz Imports Christmas Tree Pendants Sales, Revenue, Price and Gross Margin (2019-2024)
  - 13.7.4 Raz Imports Main Business Overview
  - 13.7.5 Raz Imports Latest Developments
- 13.8 Balsam Hill
  - 13.8.1 Balsam Hill Company Information
  - 13.8.2 Balsam Hill Christmas Tree Pendants Product Portfolios and Specifications
- 13.8.3 Balsam Hill Christmas Tree Pendants Sales, Revenue, Price and Gross Margin (2019-2024)
  - 13.8.4 Balsam Hill Main Business Overview
  - 13.8.5 Balsam Hill Latest Developments
- 13.9 Old World Christmas
  - 13.9.1 Old World Christmas Company Information
- 13.9.2 Old World Christmas Christmas Tree Pendants Product Portfolios and Specifications
- 13.9.3 Old World Christmas Christmas Tree Pendants Sales, Revenue, Price and Gross Margin (2019-2024)
  - 13.9.4 Old World Christmas Main Business Overview



- 13.9.5 Old World Christmas Latest Developments
- 13.10 Swarovski
  - 13.10.1 Swarovski Company Information
  - 13.10.2 Swarovski Christmas Tree Pendants Product Portfolios and Specifications
- 13.10.3 Swarovski Christmas Tree Pendants Sales, Revenue, Price and Gross Margin (2019-2024)
  - 13.10.4 Swarovski Main Business Overview
  - 13.10.5 Swarovski Latest Developments

#### 14 RESEARCH FINDINGS AND CONCLUSION



### **List Of Tables**

#### LIST OF TABLES

- Table 1. Christmas Tree Pendants Annual Sales CAGR by Geographic Region (2019, 2023 & 2030) & (\$ millions)
- Table 2. Christmas Tree Pendants Annual Sales CAGR by Country/Region (2019, 2023 & 2030) & (\$ millions)
- Table 3. Major Players of Platinum
- Table 4. Major Players of Silver
- Table 5. Major Players of Other
- Table 6. Global Christmas Tree Pendants Sales by Type (2019-2024) & (K Units)
- Table 7. Global Christmas Tree Pendants Sales Market Share by Type (2019-2024)
- Table 8. Global Christmas Tree Pendants Revenue by Type (2019-2024) & (\$ million)
- Table 9. Global Christmas Tree Pendants Revenue Market Share by Type (2019-2024)
- Table 10. Global Christmas Tree Pendants Sale Price by Type (2019-2024) & (US\$/Unit)
- Table 11. Global Christmas Tree Pendants Sales by Sales Channels (2019-2024) & (K Units)
- Table 12. Global Christmas Tree Pendants Sales Market Share by Sales Channels (2019-2024)
- Table 13. Global Christmas Tree Pendants Revenue by Sales Channels (2019-2024)
- Table 14. Global Christmas Tree Pendants Revenue Market Share by Sales Channels (2019-2024)
- Table 15. Global Christmas Tree Pendants Sale Price by Sales Channels (2019-2024) & (US\$/Unit)
- Table 16. Global Christmas Tree Pendants Sales by Company (2019-2024) & (K Units)
- Table 17. Global Christmas Tree Pendants Sales Market Share by Company (2019-2024)
- Table 18. Global Christmas Tree Pendants Revenue by Company (2019-2024) (\$ Millions)
- Table 19. Global Christmas Tree Pendants Revenue Market Share by Company (2019-2024)
- Table 20. Global Christmas Tree Pendants Sale Price by Company (2019-2024) & (US\$/Unit)
- Table 21. Key Manufacturers Christmas Tree Pendants Producing Area Distribution and Sales Area
- Table 22. Players Christmas Tree Pendants Products Offered
- Table 23. Christmas Tree Pendants Concentration Ratio (CR3, CR5 and CR10) &



- (2019-2024)
- Table 24. New Products and Potential Entrants
- Table 25. Mergers & Acquisitions, Expansion
- Table 26. Global Christmas Tree Pendants Sales by Geographic Region (2019-2024) & (K Units)
- Table 27. Global Christmas Tree Pendants Sales Market Share Geographic Region (2019-2024)
- Table 28. Global Christmas Tree Pendants Revenue by Geographic Region (2019-2024) & (\$ millions)
- Table 29. Global Christmas Tree Pendants Revenue Market Share by Geographic Region (2019-2024)
- Table 30. Global Christmas Tree Pendants Sales by Country/Region (2019-2024) & (K Units)
- Table 31. Global Christmas Tree Pendants Sales Market Share by Country/Region (2019-2024)
- Table 32. Global Christmas Tree Pendants Revenue by Country/Region (2019-2024) & (\$ millions)
- Table 33. Global Christmas Tree Pendants Revenue Market Share by Country/Region (2019-2024)
- Table 34. Americas Christmas Tree Pendants Sales by Country (2019-2024) & (K Units)
- Table 35. Americas Christmas Tree Pendants Sales Market Share by Country (2019-2024)
- Table 36. Americas Christmas Tree Pendants Revenue by Country (2019-2024) & (\$ Millions)
- Table 37. Americas Christmas Tree Pendants Revenue Market Share by Country (2019-2024)
- Table 38. Americas Christmas Tree Pendants Sales by Type (2019-2024) & (K Units)
- Table 39. Americas Christmas Tree Pendants Sales by Sales Channels (2019-2024) & (K Units)
- Table 40. APAC Christmas Tree Pendants Sales by Region (2019-2024) & (K Units)
- Table 41. APAC Christmas Tree Pendants Sales Market Share by Region (2019-2024)
- Table 42. APAC Christmas Tree Pendants Revenue by Region (2019-2024) & (\$ Millions)
- Table 43. APAC Christmas Tree Pendants Revenue Market Share by Region (2019-2024)
- Table 44. APAC Christmas Tree Pendants Sales by Type (2019-2024) & (K Units)
- Table 45. APAC Christmas Tree Pendants Sales by Sales Channels (2019-2024) & (K Units)
- Table 46. Europe Christmas Tree Pendants Sales by Country (2019-2024) & (K Units)



- Table 47. Europe Christmas Tree Pendants Sales Market Share by Country (2019-2024)
- Table 48. Europe Christmas Tree Pendants Revenue by Country (2019-2024) & (\$ Millions)
- Table 49. Europe Christmas Tree Pendants Revenue Market Share by Country (2019-2024)
- Table 50. Europe Christmas Tree Pendants Sales by Type (2019-2024) & (K Units)
- Table 51. Europe Christmas Tree Pendants Sales by Sales Channels (2019-2024) & (K Units)
- Table 52. Middle East & Africa Christmas Tree Pendants Sales by Country (2019-2024) & (K Units)
- Table 53. Middle East & Africa Christmas Tree Pendants Sales Market Share by Country (2019-2024)
- Table 54. Middle East & Africa Christmas Tree Pendants Revenue by Country (2019-2024) & (\$ Millions)
- Table 55. Middle East & Africa Christmas Tree Pendants Revenue Market Share by Country (2019-2024)
- Table 56. Middle East & Africa Christmas Tree Pendants Sales by Type (2019-2024) & (K Units)
- Table 57. Middle East & Africa Christmas Tree Pendants Sales by Sales Channels (2019-2024) & (K Units)
- Table 58. Key Market Drivers & Growth Opportunities of Christmas Tree Pendants
- Table 59. Key Market Challenges & Risks of Christmas Tree Pendants
- Table 60. Key Industry Trends of Christmas Tree Pendants
- Table 61. Christmas Tree Pendants Raw Material
- Table 62. Key Suppliers of Raw Materials
- Table 63. Christmas Tree Pendants Distributors List
- Table 64. Christmas Tree Pendants Customer List
- Table 65. Global Christmas Tree Pendants Sales Forecast by Region (2025-2030) & (K Units)
- Table 66. Global Christmas Tree Pendants Revenue Forecast by Region (2025-2030) & (\$ millions)
- Table 67. Americas Christmas Tree Pendants Sales Forecast by Country (2025-2030) & (K Units)
- Table 68. Americas Christmas Tree Pendants Revenue Forecast by Country (2025-2030) & (\$ millions)
- Table 69. APAC Christmas Tree Pendants Sales Forecast by Region (2025-2030) & (K Units)
- Table 70. APAC Christmas Tree Pendants Revenue Forecast by Region (2025-2030) &



(\$ millions)

Table 71. Europe Christmas Tree Pendants Sales Forecast by Country (2025-2030) & (K Units)

Table 72. Europe Christmas Tree Pendants Revenue Forecast by Country (2025-2030) & (\$ millions)

Table 73. Middle East & Africa Christmas Tree Pendants Sales Forecast by Country (2025-2030) & (K Units)

Table 74. Middle East & Africa Christmas Tree Pendants Revenue Forecast by Country (2025-2030) & (\$ millions)

Table 75. Global Christmas Tree Pendants Sales Forecast by Type (2025-2030) & (K Units)

Table 76. Global Christmas Tree Pendants Revenue Forecast by Type (2025-2030) & (\$ Millions)

Table 77. Global Christmas Tree Pendants Sales Forecast by Sales Channels (2025-2030) & (K Units)

Table 78. Global Christmas Tree Pendants Revenue Forecast by Sales Channels (2025-2030) & (\$ Millions)

Table 79. Christopher Radko Basic Information, Christmas Tree Pendants Manufacturing Base, Sales Area and Its Competitors

Table 80. Christopher Radko Christmas Tree Pendants Product Portfolios and Specifications

Table 81. Christopher Radko Christmas Tree Pendants Sales (K Units), Revenue (\$ Million), Price (US\$/Unit) and Gross Margin (2019-2024)

Table 82. Christopher Radko Main Business

Table 83. Christopher Radko Latest Developments

Table 84. Hallmark Basic Information, Christmas Tree Pendants Manufacturing Base, Sales Area and Its Competitors

Table 85. Hallmark Christmas Tree Pendants Product Portfolios and Specifications

Table 86. Hallmark Christmas Tree Pendants Sales (K Units), Revenue (\$ Million), Price (US\$/Unit) and Gross Margin (2019-2024)

Table 87. Hallmark Main Business

Table 88. Hallmark Latest Developments

Table 89. Department 56 Basic Information, Christmas Tree Pendants Manufacturing Base, Sales Area and Its Competitors

Table 90. Department 56 Christmas Tree Pendants Product Portfolios and Specifications

Table 91. Department 56 Christmas Tree Pendants Sales (K Units), Revenue (\$ Million), Price (US\$/Unit) and Gross Margin (2019-2024)

Table 92. Department 56 Main Business



Table 93. Department 56 Latest Developments

Table 94. Lenox Basic Information, Christmas Tree Pendants Manufacturing Base,

Sales Area and Its Competitors

Table 95. Lenox Christmas Tree Pendants Product Portfolios and Specifications

Table 96. Lenox Christmas Tree Pendants Sales (K Units), Revenue (\$ Million), Price

(US\$/Unit) and Gross Margin (2019-2024)

Table 97. Lenox Main Business

Table 98. Lenox Latest Developments

Table 99. Waterford Crystal Basic Information, Christmas Tree Pendants Manufacturing

Base, Sales Area and Its Competitors

Table 100. Waterford Crystal Christmas Tree Pendants Product Portfolios and

Specifications

Table 101. Waterford Crystal Christmas Tree Pendants Sales (K Units), Revenue (\$

Million), Price (US\$/Unit) and Gross Margin (2019-2024)

Table 102. Waterford Crystal Main Business

Table 103. Waterford Crystal Latest Developments

Table 104. Kurt Adler Basic Information, Christmas Tree Pendants Manufacturing Base,

Sales Area and Its Competitors

Table 105. Kurt Adler Christmas Tree Pendants Product Portfolios and Specifications

Table 106. Kurt Adler Christmas Tree Pendants Sales (K Units), Revenue (\$ Million),

Price (US\$/Unit) and Gross Margin (2019-2024)

Table 107. Kurt Adler Main Business

Table 108. Kurt Adler Latest Developments

Table 109. Raz Imports Basic Information, Christmas Tree Pendants Manufacturing

Base, Sales Area and Its Competitors

Table 110. Raz Imports Christmas Tree Pendants Product Portfolios and Specifications

Table 111. Raz Imports Christmas Tree Pendants Sales (K Units), Revenue (\$ Million),

Price (US\$/Unit) and Gross Margin (2019-2024)

Table 112. Raz Imports Main Business

Table 113. Raz Imports Latest Developments

Table 114. Balsam Hill Basic Information, Christmas Tree Pendants Manufacturing

Base, Sales Area and Its Competitors

Table 115. Balsam Hill Christmas Tree Pendants Product Portfolios and Specifications

Table 116. Balsam Hill Christmas Tree Pendants Sales (K Units), Revenue (\$ Million),

Price (US\$/Unit) and Gross Margin (2019-2024)

Table 117. Balsam Hill Main Business

Table 118. Balsam Hill Latest Developments

Table 119. Old World Christmas Basic Information, Christmas Tree Pendants

Manufacturing Base, Sales Area and Its Competitors



Table 120. Old World Christmas Christmas Tree Pendants Product Portfolios and Specifications

Table 121. Old World Christmas Christmas Tree Pendants Sales (K Units), Revenue (\$ Million), Price (US\$/Unit) and Gross Margin (2019-2024)

Table 122. Old World Christmas Main Business

Table 123. Old World Christmas Latest Developments

Table 124. Swarovski Basic Information, Christmas Tree Pendants Manufacturing Base, Sales Area and Its Competitors

Table 125. Swarovski Christmas Tree Pendants Product Portfolios and Specifications

Table 126. Swarovski Christmas Tree Pendants Sales (K Units), Revenue (\$ Million),

Price (US\$/Unit) and Gross Margin (2019-2024)

Table 127. Swarovski Main Business

Table 128. Swarovski Latest Developments



# **List Of Figures**

#### LIST OF FIGURES

- Figure 1. Picture of Christmas Tree Pendants
- Figure 2. Christmas Tree Pendants Report Years Considered
- Figure 3. Research Objectives
- Figure 4. Research Methodology
- Figure 5. Research Process and Data Source
- Figure 6. Global Christmas Tree Pendants Sales Growth Rate 2019-2030 (K Units)
- Figure 7. Global Christmas Tree Pendants Revenue Growth Rate 2019-2030 (\$ Millions)
- Figure 8. Christmas Tree Pendants Sales by Region (2019, 2023 & 2030) & (\$ Millions)
- Figure 9. Product Picture of Platinum
- Figure 10. Product Picture of Silver
- Figure 11. Product Picture of Other
- Figure 12. Global Christmas Tree Pendants Sales Market Share by Type in 2023
- Figure 13. Global Christmas Tree Pendants Revenue Market Share by Type (2019-2024)
- Figure 14. Christmas Tree Pendants Consumed in Online Sales
- Figure 15. Global Christmas Tree Pendants Market: Online Sales (2019-2024) & (K Units)
- Figure 16. Christmas Tree Pendants Consumed in Offline Sales
- Figure 17. Global Christmas Tree Pendants Market: Offline Sales (2019-2024) & (K Units)
- Figure 18. Global Christmas Tree Pendants Sales Market Share by Sales Channels (2023)
- Figure 19. Global Christmas Tree Pendants Revenue Market Share by Sales Channels in 2023
- Figure 20. Christmas Tree Pendants Sales Market by Company in 2023 (K Units)
- Figure 21. Global Christmas Tree Pendants Sales Market Share by Company in 2023
- Figure 22. Christmas Tree Pendants Revenue Market by Company in 2023 (\$ Million)
- Figure 23. Global Christmas Tree Pendants Revenue Market Share by Company in 2023
- Figure 24. Global Christmas Tree Pendants Sales Market Share by Geographic Region (2019-2024)
- Figure 25. Global Christmas Tree Pendants Revenue Market Share by Geographic Region in 2023
- Figure 26. Americas Christmas Tree Pendants Sales 2019-2024 (K Units)



- Figure 27. Americas Christmas Tree Pendants Revenue 2019-2024 (\$ Millions)
- Figure 28. APAC Christmas Tree Pendants Sales 2019-2024 (K Units)
- Figure 29. APAC Christmas Tree Pendants Revenue 2019-2024 (\$ Millions)
- Figure 30. Europe Christmas Tree Pendants Sales 2019-2024 (K Units)
- Figure 31. Europe Christmas Tree Pendants Revenue 2019-2024 (\$ Millions)
- Figure 32. Middle East & Africa Christmas Tree Pendants Sales 2019-2024 (K Units)
- Figure 33. Middle East & Africa Christmas Tree Pendants Revenue 2019-2024 (\$ Millions)
- Figure 34. Americas Christmas Tree Pendants Sales Market Share by Country in 2023
- Figure 35. Americas Christmas Tree Pendants Revenue Market Share by Country in 2023
- Figure 36. Americas Christmas Tree Pendants Sales Market Share by Type (2019-2024)
- Figure 37. Americas Christmas Tree Pendants Sales Market Share by Sales Channels (2019-2024)
- Figure 38. United States Christmas Tree Pendants Revenue Growth 2019-2024 (\$ Millions)
- Figure 39. Canada Christmas Tree Pendants Revenue Growth 2019-2024 (\$ Millions)
- Figure 40. Mexico Christmas Tree Pendants Revenue Growth 2019-2024 (\$ Millions)
- Figure 41. Brazil Christmas Tree Pendants Revenue Growth 2019-2024 (\$ Millions)
- Figure 42. APAC Christmas Tree Pendants Sales Market Share by Region in 2023
- Figure 43. APAC Christmas Tree Pendants Revenue Market Share by Regions in 2023
- Figure 44. APAC Christmas Tree Pendants Sales Market Share by Type (2019-2024)
- Figure 45. APAC Christmas Tree Pendants Sales Market Share by Sales Channels (2019-2024)
- Figure 46. China Christmas Tree Pendants Revenue Growth 2019-2024 (\$ Millions)
- Figure 47. Japan Christmas Tree Pendants Revenue Growth 2019-2024 (\$ Millions)
- Figure 48. South Korea Christmas Tree Pendants Revenue Growth 2019-2024 (\$ Millions)
- Figure 49. Southeast Asia Christmas Tree Pendants Revenue Growth 2019-2024 (\$ Millions)
- Figure 50. India Christmas Tree Pendants Revenue Growth 2019-2024 (\$ Millions)
- Figure 51. Australia Christmas Tree Pendants Revenue Growth 2019-2024 (\$ Millions)
- Figure 52. China Taiwan Christmas Tree Pendants Revenue Growth 2019-2024 (\$ Millions)
- Figure 53. Europe Christmas Tree Pendants Sales Market Share by Country in 2023
- Figure 54. Europe Christmas Tree Pendants Revenue Market Share by Country in 2023
- Figure 55. Europe Christmas Tree Pendants Sales Market Share by Type (2019-2024)
- Figure 56. Europe Christmas Tree Pendants Sales Market Share by Sales Channels



(2019-2024)

Figure 57. Germany Christmas Tree Pendants Revenue Growth 2019-2024 (\$ Millions)

Figure 58. France Christmas Tree Pendants Revenue Growth 2019-2024 (\$ Millions)

Figure 59. UK Christmas Tree Pendants Revenue Growth 2019-2024 (\$ Millions)

Figure 60. Italy Christmas Tree Pendants Revenue Growth 2019-2024 (\$ Millions)

Figure 61. Russia Christmas Tree Pendants Revenue Growth 2019-2024 (\$ Millions)

Figure 62. Middle East & Africa Christmas Tree Pendants Sales Market Share by Country in 2023

Figure 63. Middle East & Africa Christmas Tree Pendants Revenue Market Share by Country in 2023

Figure 64. Middle East & Africa Christmas Tree Pendants Sales Market Share by Type (2019-2024)

Figure 65. Middle East & Africa Christmas Tree Pendants Sales Market Share by Sales Channels (2019-2024)

Figure 66. Egypt Christmas Tree Pendants Revenue Growth 2019-2024 (\$ Millions)

Figure 67. South Africa Christmas Tree Pendants Revenue Growth 2019-2024 (\$ Millions)

Figure 68. Israel Christmas Tree Pendants Revenue Growth 2019-2024 (\$ Millions)

Figure 69. Turkey Christmas Tree Pendants Revenue Growth 2019-2024 (\$ Millions)

Figure 70. GCC Country Christmas Tree Pendants Revenue Growth 2019-2024 (\$ Millions)

Figure 71. Manufacturing Cost Structure Analysis of Christmas Tree Pendants in 2023

Figure 72. Manufacturing Process Analysis of Christmas Tree Pendants

Figure 73. Industry Chain Structure of Christmas Tree Pendants

Figure 74. Channels of Distribution

Figure 75. Global Christmas Tree Pendants Sales Market Forecast by Region (2025-2030)

Figure 76. Global Christmas Tree Pendants Revenue Market Share Forecast by Region (2025-2030)

Figure 77. Global Christmas Tree Pendants Sales Market Share Forecast by Type (2025-2030)

Figure 78. Global Christmas Tree Pendants Revenue Market Share Forecast by Type (2025-2030)

Figure 79. Global Christmas Tree Pendants Sales Market Share Forecast by Sales Channels (2025-2030)

Figure 80. Global Christmas Tree Pendants Revenue Market Share Forecast by Sales Channels (2025-2030)



#### I would like to order

Product name: Global Christmas Tree Pendants Market Growth 2024-2030

Product link: <a href="https://marketpublishers.com/r/G8BE1BC48716EN.html">https://marketpublishers.com/r/G8BE1BC48716EN.html</a>

Price: US\$ 3,660.00 (Single User License / Electronic Delivery)

If you want to order Corporate License or Hard Copy, please, contact our Customer

Service:

info@marketpublishers.com

# **Payment**

To pay by Credit Card (Visa, MasterCard, American Express, PayPal), please, click button on product page <a href="https://marketpublishers.com/r/G8BE1BC48716EN.html">https://marketpublishers.com/r/G8BE1BC48716EN.html</a>

To pay by Wire Transfer, please, fill in your contact details in the form below:

First name:	
Last name:	
Email:	
Company:	
Address:	
City:	
Zip code:	
Country:	
Tel:	
Fax:	
Your message:	
	**All fields are required
	Custumer signature

Please, note that by ordering from marketpublishers.com you are agreeing to our Terms & Conditions at <a href="https://marketpublishers.com/docs/terms.html">https://marketpublishers.com/docs/terms.html</a>

To place an order via fax simply print this form, fill in the information below and fax the completed form to +44 20 7900 3970