

Global Chlorinated Polyvinylchloride (CPVC) Market Growth 2024-2030

https://marketpublishers.com/r/GE36472B70FEN.html

Date: May 2024

Pages: 130

Price: US\$ 3,660.00 (Single User License)

ID: GE36472B70FEN

Abstracts

The report requires updating with new data and is sent in 48 hours after order is placed.

The CPVC resin is made by chlorination modification of PVC resin and is one advanced engineering material. This product is white. The CPVC resin is made by chlorination modification of PVC resin and is one advanced engineering material. This product is white or canary loose grain or powder with no smell, odorless and innocuity. After chlorination, the irregularity of molecular bond of the PVC resin and the polarity of molecular chain increase, the dissolvability and chemical stability of the resin also increase, and accordingly improve the heat resistance and resist the corrosion of acid, caustic, salt and oxidant etc. In addition, it improves the mechanical performance of numerical heat distortion temperature and chlorine content increases from 56.7% to 63-69% and vicat softening temperature from 72-82 °C to 90-125 °C; its highest service temperature can reach 110 °C and long-term service temperature can reach 95 °C. Accordingly, CPVC is one kind of advanced engineering plastic with vast foreground.

The global Chlorinated Polyvinylchloride (CPVC) market size is projected to grow from US\$ 1127 million in 2024 to US\$ 1589 million in 2030; it is expected to grow at a CAGR of 5.9% from 2024 to 2030.

LP Information, Inc. (LPI) 'newest research report, the "Chlorinated Polyvinylchloride (CPVC) Industry Forecast" looks at past sales and reviews total world Chlorinated Polyvinylchloride (CPVC) sales in 2023, providing a comprehensive analysis by region and market sector of projected Chlorinated Polyvinylchloride (CPVC) sales for 2024 through 2030. With Chlorinated Polyvinylchloride (CPVC) sales broken down by region, market sector and sub-sector, this report provides a detailed analysis in US\$ millions of



the world Chlorinated Polyvinylchloride (CPVC) industry.

This Insight Report provides a comprehensive analysis of the global Chlorinated Polyvinylchloride (CPVC) landscape and highlights key trends related to product segmentation, company formation, revenue, and market share, latest development, and M&A activity. This report also analyzes the strategies of leading global companies with a focus on Chlorinated Polyvinylchloride (CPVC) portfolios and capabilities, market entry strategies, market positions, and geographic footprints, to better understand these firms' unique position in an accelerating global Chlorinated Polyvinylchloride (CPVC) market.

This Insight Report evaluates the key market trends, drivers, and affecting factors shaping the global outlook for Chlorinated Polyvinylchloride (CPVC) and breaks down the forecast by Type, by Application, geography, and market size to highlight emerging pockets of opportunity. With a transparent methodology based on hundreds of bottom-up qualitative and quantitative market inputs, this study forecast offers a highly nuanced view of the current state and future trajectory in the global Chlorinated Polyvinylchloride (CPVC).

Global chlorinated polyvinylchloride (CPVC) key players include Lubrizol, Kaneka Chemical, Sekisui Chemical, etc. Global top 3 manufacturers hold a share over 60%. North America is the largest market, with a share about 38%. In terms of product type, Injection Grade is the largest segment, with a share over 79%. And in terms of application, the largest application is pipe, which occupied for 73%.

This report presents a comprehensive overview, market shares, and growth opportunities of Chlorinated Polyvinylchloride (CPVC) market by product type, application, key manufacturers and key regions and countries.

Segmentation by Type:

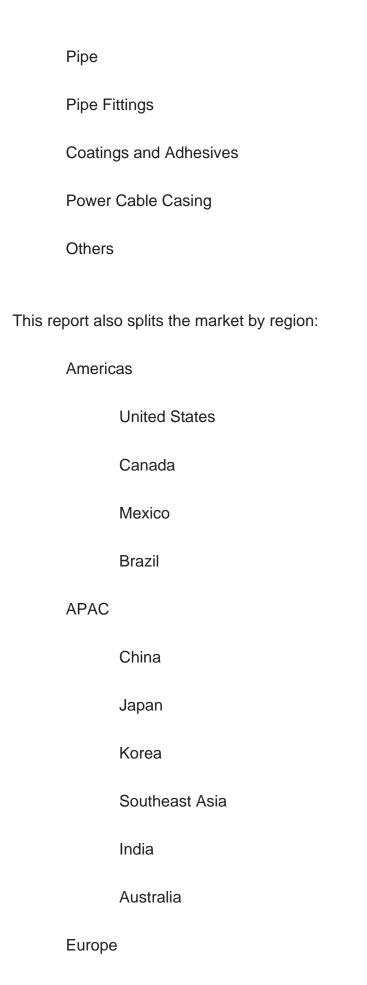
Injection Grade

Extrusion Grade

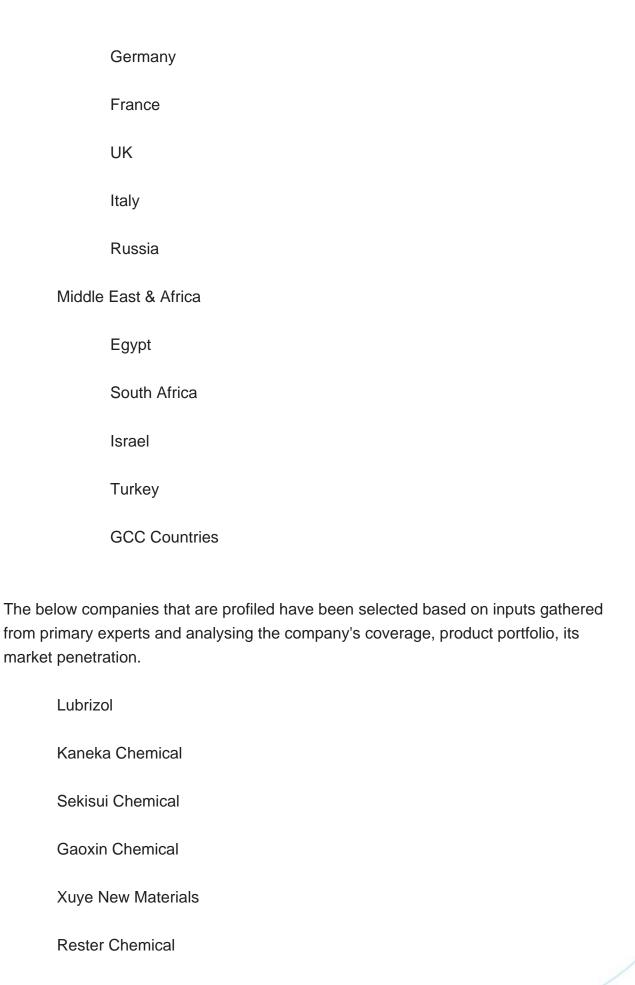
Others

Segmentation by Application:

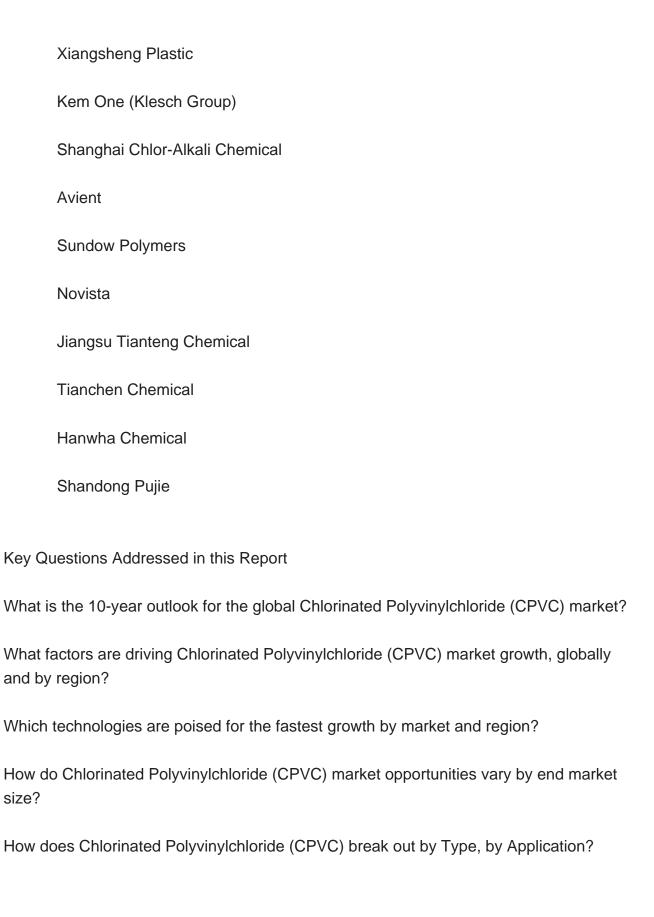














Contents

1 SCOPE OF THE REPORT

- 1.1 Market Introduction
- 1.2 Years Considered
- 1.3 Research Objectives
- 1.4 Market Research Methodology
- 1.5 Research Process and Data Source
- 1.6 Economic Indicators
- 1.7 Currency Considered
- 1.8 Market Estimation Caveats

2 EXECUTIVE SUMMARY

- 2.1 World Market Overview
 - 2.1.1 Global Chlorinated Polyvinylchloride (CPVC) Annual Sales 2019-2030
- 2.1.2 World Current & Future Analysis for Chlorinated Polyvinylchloride (CPVC) by Geographic Region, 2019, 2023 & 2030
- 2.1.3 World Current & Future Analysis for Chlorinated Polyvinylchloride (CPVC) by Country/Region, 2019, 2023 & 2030
- 2.2 Chlorinated Polyvinylchloride (CPVC) Segment by Type
 - 2.2.1 Injection Grade
 - 2.2.2 Extrusion Grade
 - 2.2.3 Others
- 2.3 Chlorinated Polyvinylchloride (CPVC) Sales by Type
- 2.3.1 Global Chlorinated Polyvinylchloride (CPVC) Sales Market Share by Type (2019-2024)
- 2.3.2 Global Chlorinated Polyvinylchloride (CPVC) Revenue and Market Share by Type (2019-2024)
 - 2.3.3 Global Chlorinated Polyvinylchloride (CPVC) Sale Price by Type (2019-2024)
- 2.4 Chlorinated Polyvinylchloride (CPVC) Segment by Application
 - 2.4.1 Pipe
 - 2.4.2 Pipe Fittings
 - 2.4.3 Coatings and Adhesives
 - 2.4.4 Power Cable Casing
 - 2.4.5 Others
- 2.5 Chlorinated Polyvinylchloride (CPVC) Sales by Application
 - 2.5.1 Global Chlorinated Polyvinylchloride (CPVC) Sale Market Share by Application



(2019-2024)

- 2.5.2 Global Chlorinated Polyvinylchloride (CPVC) Revenue and Market Share by Application (2019-2024)
- 2.5.3 Global Chlorinated Polyvinylchloride (CPVC) Sale Price by Application (2019-2024)

3 GLOBAL BY COMPANY

- 3.1 Global Chlorinated Polyvinylchloride (CPVC) Breakdown Data by Company
- 3.1.1 Global Chlorinated Polyvinylchloride (CPVC) Annual Sales by Company (2019-2024)
- 3.1.2 Global Chlorinated Polyvinylchloride (CPVC) Sales Market Share by Company (2019-2024)
- 3.2 Global Chlorinated Polyvinylchloride (CPVC) Annual Revenue by Company (2019-2024)
 - 3.2.1 Global Chlorinated Polyvinylchloride (CPVC) Revenue by Company (2019-2024)
- 3.2.2 Global Chlorinated Polyvinylchloride (CPVC) Revenue Market Share by Company (2019-2024)
- 3.3 Global Chlorinated Polyvinylchloride (CPVC) Sale Price by Company
- 3.4 Key Manufacturers Chlorinated Polyvinylchloride (CPVC) Producing Area Distribution, Sales Area, Product Type
- 3.4.1 Key Manufacturers Chlorinated Polyvinylchloride (CPVC) Product Location Distribution
 - 3.4.2 Players Chlorinated Polyvinylchloride (CPVC) Products Offered
- 3.5 Market Concentration Rate Analysis
 - 3.5.1 Competition Landscape Analysis
 - 3.5.2 Concentration Ratio (CR3, CR5 and CR10) & (2019-2024)
- 3.6 New Products and Potential Entrants
- 3.7 Market M&A Activity & Strategy

4 WORLD HISTORIC REVIEW FOR CHLORINATED POLYVINYLCHLORIDE (CPVC) BY GEOGRAPHIC REGION

- 4.1 World Historic Chlorinated Polyvinylchloride (CPVC) Market Size by Geographic Region (2019-2024)
- 4.1.1 Global Chlorinated Polyvinylchloride (CPVC) Annual Sales by Geographic Region (2019-2024)
- 4.1.2 Global Chlorinated Polyvinylchloride (CPVC) Annual Revenue by Geographic Region (2019-2024)



- 4.2 World Historic Chlorinated Polyvinylchloride (CPVC) Market Size by Country/Region (2019-2024)
- 4.2.1 Global Chlorinated Polyvinylchloride (CPVC) Annual Sales by Country/Region (2019-2024)
- 4.2.2 Global Chlorinated Polyvinylchloride (CPVC) Annual Revenue by Country/Region (2019-2024)
- 4.3 Americas Chlorinated Polyvinylchloride (CPVC) Sales Growth
- 4.4 APAC Chlorinated Polyvinylchloride (CPVC) Sales Growth
- 4.5 Europe Chlorinated Polyvinylchloride (CPVC) Sales Growth
- 4.6 Middle East & Africa Chlorinated Polyvinylchloride (CPVC) Sales Growth

5 AMERICAS

- 5.1 Americas Chlorinated Polyvinylchloride (CPVC) Sales by Country
- 5.1.1 Americas Chlorinated Polyvinylchloride (CPVC) Sales by Country (2019-2024)
- 5.1.2 Americas Chlorinated Polyvinylchloride (CPVC) Revenue by Country (2019-2024)
- 5.2 Americas Chlorinated Polyvinylchloride (CPVC) Sales by Type (2019-2024)
- 5.3 Americas Chlorinated Polyvinylchloride (CPVC) Sales by Application (2019-2024)
- 5.4 United States
- 5.5 Canada
- 5.6 Mexico
- 5.7 Brazil

6 APAC

- 6.1 APAC Chlorinated Polyvinylchloride (CPVC) Sales by Region
 - 6.1.1 APAC Chlorinated Polyvinylchloride (CPVC) Sales by Region (2019-2024)
- 6.1.2 APAC Chlorinated Polyvinylchloride (CPVC) Revenue by Region (2019-2024)
- 6.2 APAC Chlorinated Polyvinylchloride (CPVC) Sales by Type (2019-2024)
- 6.3 APAC Chlorinated Polyvinylchloride (CPVC) Sales by Application (2019-2024)
- 6.4 China
- 6.5 Japan
- 6.6 South Korea
- 6.7 Southeast Asia
- 6.8 India
- 6.9 Australia
- 6.10 China Taiwan



7 EUROPE

- 7.1 Europe Chlorinated Polyvinylchloride (CPVC) by Country
 - 7.1.1 Europe Chlorinated Polyvinylchloride (CPVC) Sales by Country (2019-2024)
 - 7.1.2 Europe Chlorinated Polyvinylchloride (CPVC) Revenue by Country (2019-2024)
- 7.2 Europe Chlorinated Polyvinylchloride (CPVC) Sales by Type (2019-2024)
- 7.3 Europe Chlorinated Polyvinylchloride (CPVC) Sales by Application (2019-2024)
- 7.4 Germany
- 7.5 France
- 7.6 UK
- 7.7 Italy
- 7.8 Russia

8 MIDDLE EAST & AFRICA

- 8.1 Middle East & Africa Chlorinated Polyvinylchloride (CPVC) by Country
- 8.1.1 Middle East & Africa Chlorinated Polyvinylchloride (CPVC) Sales by Country (2019-2024)
- 8.1.2 Middle East & Africa Chlorinated Polyvinylchloride (CPVC) Revenue by Country (2019-2024)
- 8.2 Middle East & Africa Chlorinated Polyvinylchloride (CPVC) Sales by Type (2019-2024)
- 8.3 Middle East & Africa Chlorinated Polyvinylchloride (CPVC) Sales by Application (2019-2024)
- 8.4 Egypt
- 8.5 South Africa
- 8.6 Israel
- 8.7 Turkey
- 8.8 GCC Countries

9 MARKET DRIVERS, CHALLENGES AND TRENDS

- 9.1 Market Drivers & Growth Opportunities
- 9.2 Market Challenges & Risks
- 9.3 Industry Trends

10 MANUFACTURING COST STRUCTURE ANALYSIS

10.1 Raw Material and Suppliers



- 10.2 Manufacturing Cost Structure Analysis of Chlorinated Polyvinylchloride (CPVC)
- 10.3 Manufacturing Process Analysis of Chlorinated Polyvinylchloride (CPVC)
- 10.4 Industry Chain Structure of Chlorinated Polyvinylchloride (CPVC)

11 MARKETING, DISTRIBUTORS AND CUSTOMER

- 11.1 Sales Channel
 - 11.1.1 Direct Channels
 - 11.1.2 Indirect Channels
- 11.2 Chlorinated Polyvinylchloride (CPVC) Distributors
- 11.3 Chlorinated Polyvinylchloride (CPVC) Customer

12 WORLD FORECAST REVIEW FOR CHLORINATED POLYVINYLCHLORIDE (CPVC) BY GEOGRAPHIC REGION

- 12.1 Global Chlorinated Polyvinylchloride (CPVC) Market Size Forecast by Region
 - 12.1.1 Global Chlorinated Polyvinylchloride (CPVC) Forecast by Region (2025-2030)
- 12.1.2 Global Chlorinated Polyvinylchloride (CPVC) Annual Revenue Forecast by Region (2025-2030)
- 12.2 Americas Forecast by Country (2025-2030)
- 12.3 APAC Forecast by Region (2025-2030)
- 12.4 Europe Forecast by Country (2025-2030)
- 12.5 Middle East & Africa Forecast by Country (2025-2030)
- 12.6 Global Chlorinated Polyvinylchloride (CPVC) Forecast by Type (2025-2030)
- 12.7 Global Chlorinated Polyvinylchloride (CPVC) Forecast by Application (2025-2030)

13 KEY PLAYERS ANALYSIS

- 13.1 Lubrizol
 - 13.1.1 Lubrizol Company Information
- 13.1.2 Lubrizol Chlorinated Polyvinylchloride (CPVC) Product Portfolios and Specifications
- 13.1.3 Lubrizol Chlorinated Polyvinylchloride (CPVC) Sales, Revenue, Price and Gross Margin (2019-2024)
 - 13.1.4 Lubrizol Main Business Overview
 - 13.1.5 Lubrizol Latest Developments
- 13.2 Kaneka Chemical
 - 13.2.1 Kaneka Chemical Company Information
- 13.2.2 Kaneka Chemical Chlorinated Polyvinylchloride (CPVC) Product Portfolios and



Specifications

- 13.2.3 Kaneka Chemical Chlorinated Polyvinylchloride (CPVC) Sales, Revenue, Price and Gross Margin (2019-2024)
 - 13.2.4 Kaneka Chemical Main Business Overview
 - 13.2.5 Kaneka Chemical Latest Developments
- 13.3 Sekisui Chemical
 - 13.3.1 Sekisui Chemical Company Information
- 13.3.2 Sekisui Chemical Chlorinated Polyvinylchloride (CPVC) Product Portfolios and Specifications
- 13.3.3 Sekisui Chemical Chlorinated Polyvinylchloride (CPVC) Sales, Revenue, Price and Gross Margin (2019-2024)
 - 13.3.4 Sekisui Chemical Main Business Overview
 - 13.3.5 Sekisui Chemical Latest Developments
- 13.4 Gaoxin Chemical
 - 13.4.1 Gaoxin Chemical Company Information
- 13.4.2 Gaoxin Chemical Chlorinated Polyvinylchloride (CPVC) Product Portfolios and Specifications
- 13.4.3 Gaoxin Chemical Chlorinated Polyvinylchloride (CPVC) Sales, Revenue, Price and Gross Margin (2019-2024)
 - 13.4.4 Gaoxin Chemical Main Business Overview
 - 13.4.5 Gaoxin Chemical Latest Developments
- 13.5 Xuye New Materials
 - 13.5.1 Xuye New Materials Company Information
- 13.5.2 Xuye New Materials Chlorinated Polyvinylchloride (CPVC) Product Portfolios and Specifications
- 13.5.3 Xuye New Materials Chlorinated Polyvinylchloride (CPVC) Sales, Revenue, Price and Gross Margin (2019-2024)
 - 13.5.4 Xuye New Materials Main Business Overview
 - 13.5.5 Xuye New Materials Latest Developments
- 13.6 Rester Chemical
 - 13.6.1 Rester Chemical Company Information
- 13.6.2 Rester Chemical Chlorinated Polyvinylchloride (CPVC) Product Portfolios and Specifications
- 13.6.3 Rester Chemical Chlorinated Polyvinylchloride (CPVC) Sales, Revenue, Price and Gross Margin (2019-2024)
 - 13.6.4 Rester Chemical Main Business Overview
 - 13.6.5 Rester Chemical Latest Developments
- 13.7 Xiangsheng Plastic
- 13.7.1 Xiangsheng Plastic Company Information



- 13.7.2 Xiangsheng Plastic Chlorinated Polyvinylchloride (CPVC) Product Portfolios and Specifications
- 13.7.3 Xiangsheng Plastic Chlorinated Polyvinylchloride (CPVC) Sales, Revenue, Price and Gross Margin (2019-2024)
 - 13.7.4 Xiangsheng Plastic Main Business Overview
 - 13.7.5 Xiangsheng Plastic Latest Developments
- 13.8 Kem One (Klesch Group)
 - 13.8.1 Kem One (Klesch Group) Company Information
- 13.8.2 Kem One (Klesch Group) Chlorinated Polyvinylchloride (CPVC) Product Portfolios and Specifications
- 13.8.3 Kem One (Klesch Group) Chlorinated Polyvinylchloride (CPVC) Sales, Revenue, Price and Gross Margin (2019-2024)
- 13.8.4 Kem One (Klesch Group) Main Business Overview
- 13.8.5 Kem One (Klesch Group) Latest Developments
- 13.9 Shanghai Chlor-Alkali Chemical
 - 13.9.1 Shanghai Chlor-Alkali Chemical Company Information
- 13.9.2 Shanghai Chlor-Alkali Chemical Chlorinated Polyvinylchloride (CPVC) Product Portfolios and Specifications
- 13.9.3 Shanghai Chlor-Alkali Chemical Chlorinated Polyvinylchloride (CPVC) Sales, Revenue, Price and Gross Margin (2019-2024)
 - 13.9.4 Shanghai Chlor-Alkali Chemical Main Business Overview
 - 13.9.5 Shanghai Chlor-Alkali Chemical Latest Developments
- 13.10 Avient
 - 13.10.1 Avient Company Information
- 13.10.2 Avient Chlorinated Polyvinylchloride (CPVC) Product Portfolios and Specifications
- 13.10.3 Avient Chlorinated Polyvinylchloride (CPVC) Sales, Revenue, Price and Gross Margin (2019-2024)
 - 13.10.4 Avient Main Business Overview
 - 13.10.5 Avient Latest Developments
- 13.11 Sundow Polymers
 - 13.11.1 Sundow Polymers Company Information
- 13.11.2 Sundow Polymers Chlorinated Polyvinylchloride (CPVC) Product Portfolios and Specifications
- 13.11.3 Sundow Polymers Chlorinated Polyvinylchloride (CPVC) Sales, Revenue, Price and Gross Margin (2019-2024)
 - 13.11.4 Sundow Polymers Main Business Overview
 - 13.11.5 Sundow Polymers Latest Developments
- 13.12 Novista



- 13.12.1 Novista Company Information
- 13.12.2 Novista Chlorinated Polyvinylchloride (CPVC) Product Portfolios and Specifications
- 13.12.3 Novista Chlorinated Polyvinylchloride (CPVC) Sales, Revenue, Price and Gross Margin (2019-2024)
 - 13.12.4 Novista Main Business Overview
 - 13.12.5 Novista Latest Developments
- 13.13 Jiangsu Tianteng Chemical
 - 13.13.1 Jiangsu Tianteng Chemical Company Information
- 13.13.2 Jiangsu Tianteng Chemical Chlorinated Polyvinylchloride (CPVC) Product Portfolios and Specifications
- 13.13.3 Jiangsu Tianteng Chemical Chlorinated Polyvinylchloride (CPVC) Sales, Revenue, Price and Gross Margin (2019-2024)
 - 13.13.4 Jiangsu Tianteng Chemical Main Business Overview
 - 13.13.5 Jiangsu Tianteng Chemical Latest Developments
- 13.14 Tianchen Chemical
 - 13.14.1 Tianchen Chemical Company Information
- 13.14.2 Tianchen Chemical Chlorinated Polyvinylchloride (CPVC) Product Portfolios and Specifications
- 13.14.3 Tianchen Chemical Chlorinated Polyvinylchloride (CPVC) Sales, Revenue, Price and Gross Margin (2019-2024)
 - 13.14.4 Tianchen Chemical Main Business Overview
 - 13.14.5 Tianchen Chemical Latest Developments
- 13.15 Hanwha Chemical
 - 13.15.1 Hanwha Chemical Company Information
- 13.15.2 Hanwha Chemical Chlorinated Polyvinylchloride (CPVC) Product Portfolios and Specifications
- 13.15.3 Hanwha Chemical Chlorinated Polyvinylchloride (CPVC) Sales, Revenue, Price and Gross Margin (2019-2024)
 - 13.15.4 Hanwha Chemical Main Business Overview
 - 13.15.5 Hanwha Chemical Latest Developments
- 13.16 Shandong Pujie
 - 13.16.1 Shandong Pujie Company Information
- 13.16.2 Shandong Pujie Chlorinated Polyvinylchloride (CPVC) Product Portfolios and Specifications
- 13.16.3 Shandong Pujie Chlorinated Polyvinylchloride (CPVC) Sales, Revenue, Price and Gross Margin (2019-2024)
 - 13.16.4 Shandong Pujie Main Business Overview
 - 13.16.5 Shandong Pujie Latest Developments



14 RESEARCH FINDINGS AND CONCLUSION



List Of Tables

LIST OF TABLES

- Table 1. Chlorinated Polyvinylchloride (CPVC) Annual Sales CAGR by Geographic Region (2019, 2023 & 2030) & (\$ millions)
- Table 2. Chlorinated Polyvinylchloride (CPVC) Annual Sales CAGR by Country/Region (2019, 2023 & 2030) & (\$ millions)
- Table 3. Major Players of Injection Grade
- Table 4. Major Players of Extrusion Grade
- Table 5. Major Players of Others
- Table 6. Global Chlorinated Polyvinylchloride (CPVC) Sales by Type (2019-2024) & (Tons)
- Table 7. Global Chlorinated Polyvinylchloride (CPVC) Sales Market Share by Type (2019-2024)
- Table 8. Global Chlorinated Polyvinylchloride (CPVC) Revenue by Type (2019-2024) & (\$ million)
- Table 9. Global Chlorinated Polyvinylchloride (CPVC) Revenue Market Share by Type (2019-2024)
- Table 10. Global Chlorinated Polyvinylchloride (CPVC) Sale Price by Type (2019-2024) & (US\$/Ton)
- Table 11. Global Chlorinated Polyvinylchloride (CPVC) Sale by Application (2019-2024) & (Tons)
- Table 12. Global Chlorinated Polyvinylchloride (CPVC) Sale Market Share by Application (2019-2024)
- Table 13. Global Chlorinated Polyvinylchloride (CPVC) Revenue by Application (2019-2024) & (\$ million)
- Table 14. Global Chlorinated Polyvinylchloride (CPVC) Revenue Market Share by Application (2019-2024)
- Table 15. Global Chlorinated Polyvinylchloride (CPVC) Sale Price by Application (2019-2024) & (US\$/Ton)
- Table 16. Global Chlorinated Polyvinylchloride (CPVC) Sales by Company (2019-2024) & (Tons)
- Table 17. Global Chlorinated Polyvinylchloride (CPVC) Sales Market Share by Company (2019-2024)
- Table 18. Global Chlorinated Polyvinylchloride (CPVC) Revenue by Company (2019-2024) & (\$ millions)
- Table 19. Global Chlorinated Polyvinylchloride (CPVC) Revenue Market Share by Company (2019-2024)



- Table 20. Global Chlorinated Polyvinylchloride (CPVC) Sale Price by Company (2019-2024) & (US\$/Ton)
- Table 21. Key Manufacturers Chlorinated Polyvinylchloride (CPVC) Producing Area Distribution and Sales Area
- Table 22. Players Chlorinated Polyvinylchloride (CPVC) Products Offered
- Table 23. Chlorinated Polyvinylchloride (CPVC) Concentration Ratio (CR3, CR5 and CR10) & (2019-2024)
- Table 24. New Products and Potential Entrants
- Table 25. Market M&A Activity & Strategy
- Table 26. Global Chlorinated Polyvinylchloride (CPVC) Sales by Geographic Region (2019-2024) & (Tons)
- Table 27. Global Chlorinated Polyvinylchloride (CPVC) Sales Market Share Geographic Region (2019-2024)
- Table 28. Global Chlorinated Polyvinylchloride (CPVC) Revenue by Geographic Region (2019-2024) & (\$ millions)
- Table 29. Global Chlorinated Polyvinylchloride (CPVC) Revenue Market Share by Geographic Region (2019-2024)
- Table 30. Global Chlorinated Polyvinylchloride (CPVC) Sales by Country/Region (2019-2024) & (Tons)
- Table 31. Global Chlorinated Polyvinylchloride (CPVC) Sales Market Share by Country/Region (2019-2024)
- Table 32. Global Chlorinated Polyvinylchloride (CPVC) Revenue by Country/Region (2019-2024) & (\$ millions)
- Table 33. Global Chlorinated Polyvinylchloride (CPVC) Revenue Market Share by Country/Region (2019-2024)
- Table 34. Americas Chlorinated Polyvinylchloride (CPVC) Sales by Country (2019-2024) & (Tons)
- Table 35. Americas Chlorinated Polyvinylchloride (CPVC) Sales Market Share by Country (2019-2024)
- Table 36. Americas Chlorinated Polyvinylchloride (CPVC) Revenue by Country (2019-2024) & (\$ millions)
- Table 37. Americas Chlorinated Polyvinylchloride (CPVC) Sales by Type (2019-2024) & (Tons)
- Table 38. Americas Chlorinated Polyvinylchloride (CPVC) Sales by Application (2019-2024) & (Tons)
- Table 39. APAC Chlorinated Polyvinylchloride (CPVC) Sales by Region (2019-2024) & (Tons)
- Table 40. APAC Chlorinated Polyvinylchloride (CPVC) Sales Market Share by Region (2019-2024)



- Table 41. APAC Chlorinated Polyvinylchloride (CPVC) Revenue by Region (2019-2024) & (\$ millions)
- Table 42. APAC Chlorinated Polyvinylchloride (CPVC) Sales by Type (2019-2024) & (Tons)
- Table 43. APAC Chlorinated Polyvinylchloride (CPVC) Sales by Application (2019-2024) & (Tons)
- Table 44. Europe Chlorinated Polyvinylchloride (CPVC) Sales by Country (2019-2024) & (Tons)
- Table 45. Europe Chlorinated Polyvinylchloride (CPVC) Revenue by Country (2019-2024) & (\$ millions)
- Table 46. Europe Chlorinated Polyvinylchloride (CPVC) Sales by Type (2019-2024) & (Tons)
- Table 47. Europe Chlorinated Polyvinylchloride (CPVC) Sales by Application (2019-2024) & (Tons)
- Table 48. Middle East & Africa Chlorinated Polyvinylchloride (CPVC) Sales by Country (2019-2024) & (Tons)
- Table 49. Middle East & Africa Chlorinated Polyvinylchloride (CPVC) Revenue Market Share by Country (2019-2024)
- Table 50. Middle East & Africa Chlorinated Polyvinylchloride (CPVC) Sales by Type (2019-2024) & (Tons)
- Table 51. Middle East & Africa Chlorinated Polyvinylchloride (CPVC) Sales by Application (2019-2024) & (Tons)
- Table 52. Key Market Drivers & Growth Opportunities of Chlorinated Polyvinylchloride (CPVC)
- Table 53. Key Market Challenges & Risks of Chlorinated Polyvinylchloride (CPVC)
- Table 54. Key Industry Trends of Chlorinated Polyvinylchloride (CPVC)
- Table 55. Chlorinated Polyvinylchloride (CPVC) Raw Material
- Table 56. Key Suppliers of Raw Materials
- Table 57. Chlorinated Polyvinylchloride (CPVC) Distributors List
- Table 58. Chlorinated Polyvinylchloride (CPVC) Customer List
- Table 59. Global Chlorinated Polyvinylchloride (CPVC) Sales Forecast by Region (2025-2030) & (Tons)
- Table 60. Global Chlorinated Polyvinylchloride (CPVC) Revenue Forecast by Region (2025-2030) & (\$ millions)
- Table 61. Americas Chlorinated Polyvinylchloride (CPVC) Sales Forecast by Country (2025-2030) & (Tons)
- Table 62. Americas Chlorinated Polyvinylchloride (CPVC) Annual Revenue Forecast by Country (2025-2030) & (\$ millions)
- Table 63. APAC Chlorinated Polyvinylchloride (CPVC) Sales Forecast by Region



(2025-2030) & (Tons)

Table 64. APAC Chlorinated Polyvinylchloride (CPVC) Annual Revenue Forecast by Region (2025-2030) & (\$ millions)

Table 65. Europe Chlorinated Polyvinylchloride (CPVC) Sales Forecast by Country (2025-2030) & (Tons)

Table 66. Europe Chlorinated Polyvinylchloride (CPVC) Revenue Forecast by Country (2025-2030) & (\$ millions)

Table 67. Middle East & Africa Chlorinated Polyvinylchloride (CPVC) Sales Forecast by Country (2025-2030) & (Tons)

Table 68. Middle East & Africa Chlorinated Polyvinylchloride (CPVC) Revenue Forecast by Country (2025-2030) & (\$ millions)

Table 69. Global Chlorinated Polyvinylchloride (CPVC) Sales Forecast by Type (2025-2030) & (Tons)

Table 70. Global Chlorinated Polyvinylchloride (CPVC) Revenue Forecast by Type (2025-2030) & (\$ millions)

Table 71. Global Chlorinated Polyvinylchloride (CPVC) Sales Forecast by Application (2025-2030) & (Tons)

Table 72. Global Chlorinated Polyvinylchloride (CPVC) Revenue Forecast by Application (2025-2030) & (\$ millions)

Table 73. Lubrizol Basic Information, Chlorinated Polyvinylchloride (CPVC)

Manufacturing Base, Sales Area and Its Competitors

Table 74. Lubrizol Chlorinated Polyvinylchloride (CPVC) Product Portfolios and Specifications

Table 75. Lubrizol Chlorinated Polyvinylchloride (CPVC) Sales (Tons), Revenue (\$ Million), Price (US\$/Ton) and Gross Margin (2019-2024)

Table 76. Lubrizol Main Business

Table 77. Lubrizol Latest Developments

Table 78. Kaneka Chemical Basic Information, Chlorinated Polyvinylchloride (CPVC) Manufacturing Base, Sales Area and Its Competitors

Table 79. Kaneka Chemical Chlorinated Polyvinylchloride (CPVC) Product Portfolios and Specifications

Table 80. Kaneka Chemical Chlorinated Polyvinylchloride (CPVC) Sales (Tons),

Revenue (\$ Million), Price (US\$/Ton) and Gross Margin (2019-2024)

Table 81. Kaneka Chemical Main Business

Table 82. Kaneka Chemical Latest Developments

Table 83. Sekisui Chemical Basic Information, Chlorinated Polyvinylchloride (CPVC)

Manufacturing Base, Sales Area and Its Competitors

Table 84. Sekisui Chemical Chlorinated Polyvinylchloride (CPVC) Product Portfolios and Specifications



Table 85. Sekisui Chemical Chlorinated Polyvinylchloride (CPVC) Sales (Tons),

Revenue (\$ Million), Price (US\$/Ton) and Gross Margin (2019-2024)

Table 86. Sekisui Chemical Main Business

Table 87. Sekisui Chemical Latest Developments

Table 88. Gaoxin Chemical Basic Information, Chlorinated Polyvinylchloride (CPVC)

Manufacturing Base, Sales Area and Its Competitors

Table 89. Gaoxin Chemical Chlorinated Polyvinylchloride (CPVC) Product Portfolios and Specifications

Table 90. Gaoxin Chemical Chlorinated Polyvinylchloride (CPVC) Sales (Tons),

Revenue (\$ Million), Price (US\$/Ton) and Gross Margin (2019-2024)

Table 91. Gaoxin Chemical Main Business

Table 92. Gaoxin Chemical Latest Developments

Table 93. Xuye New Materials Basic Information, Chlorinated Polyvinylchloride (CPVC)

Manufacturing Base, Sales Area and Its Competitors

Table 94. Xuye New Materials Chlorinated Polyvinylchloride (CPVC) Product Portfolios and Specifications

Table 95. Xuye New Materials Chlorinated Polyvinylchloride (CPVC) Sales (Tons),

Revenue (\$ Million), Price (US\$/Ton) and Gross Margin (2019-2024)

Table 96. Xuye New Materials Main Business

Table 97. Xuye New Materials Latest Developments

Table 98. Rester Chemical Basic Information, Chlorinated Polyvinylchloride (CPVC)

Manufacturing Base, Sales Area and Its Competitors

Table 99. Rester Chemical Chlorinated Polyvinylchloride (CPVC) Product Portfolios and Specifications

Table 100. Rester Chemical Chlorinated Polyvinylchloride (CPVC) Sales (Tons),

Revenue (\$ Million), Price (US\$/Ton) and Gross Margin (2019-2024)

Table 101. Rester Chemical Main Business

Table 102. Rester Chemical Latest Developments

Table 103. Xiangsheng Plastic Basic Information, Chlorinated Polyvinylchloride (CPVC)

Manufacturing Base, Sales Area and Its Competitors

Table 104. Xiangsheng Plastic Chlorinated Polyvinylchloride (CPVC) Product Portfolios and Specifications

Table 105. Xiangsheng Plastic Chlorinated Polyvinylchloride (CPVC) Sales (Tons),

Revenue (\$ Million), Price (US\$/Ton) and Gross Margin (2019-2024)

Table 106. Xiangsheng Plastic Main Business

Table 107. Xiangsheng Plastic Latest Developments

Table 108. Kem One (Klesch Group) Basic Information, Chlorinated Polyvinylchloride

(CPVC) Manufacturing Base, Sales Area and Its Competitors

Table 109. Kem One (Klesch Group) Chlorinated Polyvinylchloride (CPVC) Product



Portfolios and Specifications

Table 110. Kem One (Klesch Group) Chlorinated Polyvinylchloride (CPVC) Sales

(Tons), Revenue (\$ Million), Price (US\$/Ton) and Gross Margin (2019-2024)

Table 111. Kem One (Klesch Group) Main Business

Table 112. Kem One (Klesch Group) Latest Developments

Table 113. Shanghai Chlor-Alkali Chemical Basic Information, Chlorinated

Polyvinylchloride (CPVC) Manufacturing Base, Sales Area and Its Competitors

Table 114. Shanghai Chlor-Alkali Chemical Chlorinated Polyvinylchloride (CPVC)

Product Portfolios and Specifications

Table 115. Shanghai Chlor-Alkali Chemical Chlorinated Polyvinylchloride (CPVC) Sales

(Tons), Revenue (\$ Million), Price (US\$/Ton) and Gross Margin (2019-2024)

Table 116. Shanghai Chlor-Alkali Chemical Main Business

Table 117. Shanghai Chlor-Alkali Chemical Latest Developments

Table 118. Avient Basic Information, Chlorinated Polyvinylchloride (CPVC)

Manufacturing Base, Sales Area and Its Competitors

Table 119. Avient Chlorinated Polyvinylchloride (CPVC) Product Portfolios and Specifications

Table 120. Avient Chlorinated Polyvinylchloride (CPVC) Sales (Tons), Revenue (\$

Million), Price (US\$/Ton) and Gross Margin (2019-2024)

Table 121. Avient Main Business

Table 122. Avient Latest Developments

Table 123. Sundow Polymers Basic Information, Chlorinated Polyvinylchloride (CPVC)

Manufacturing Base, Sales Area and Its Competitors

Table 124. Sundow Polymers Chlorinated Polyvinylchloride (CPVC) Product Portfolios and Specifications

Table 125. Sundow Polymers Chlorinated Polyvinylchloride (CPVC) Sales (Tons),

Revenue (\$ Million), Price (US\$/Ton) and Gross Margin (2019-2024)

Table 126. Sundow Polymers Main Business

Table 127. Sundow Polymers Latest Developments

Table 128. Novista Basic Information, Chlorinated Polyvinylchloride (CPVC)

Manufacturing Base, Sales Area and Its Competitors

Table 129. Novista Chlorinated Polyvinylchloride (CPVC) Product Portfolios and Specifications

Table 130. Novista Chlorinated Polyvinylchloride (CPVC) Sales (Tons), Revenue (\$

Million), Price (US\$/Ton) and Gross Margin (2019-2024)

Table 131. Novista Main Business

Table 132. Novista Latest Developments

Table 133. Jiangsu Tianteng Chemical Basic Information, Chlorinated Polyvinylchloride

(CPVC) Manufacturing Base, Sales Area and Its Competitors



Table 134. Jiangsu Tianteng Chemical Chlorinated Polyvinylchloride (CPVC) Product Portfolios and Specifications

Table 135. Jiangsu Tianteng Chemical Chlorinated Polyvinylchloride (CPVC) Sales (Tons), Revenue (\$ Million), Price (US\$/Ton) and Gross Margin (2019-2024)

Table 136. Jiangsu Tianteng Chemical Main Business

Table 137. Jiangsu Tianteng Chemical Latest Developments

Table 138. Tianchen Chemical Basic Information, Chlorinated Polyvinylchloride (CPVC) Manufacturing Base, Sales Area and Its Competitors

Table 139. Tianchen Chemical Chlorinated Polyvinylchloride (CPVC) Product Portfolios and Specifications

Table 140. Tianchen Chemical Chlorinated Polyvinylchloride (CPVC) Sales (Tons),

Revenue (\$ Million), Price (US\$/Ton) and Gross Margin (2019-2024)

Table 141. Tianchen Chemical Main Business

Table 142. Tianchen Chemical Latest Developments

Table 143. Hanwha Chemical Basic Information, Chlorinated Polyvinylchloride (CPVC) Manufacturing Base, Sales Area and Its Competitors

Table 144. Hanwha Chemical Chlorinated Polyvinylchloride (CPVC) Product Portfolios and Specifications

Table 145. Hanwha Chemical Chlorinated Polyvinylchloride (CPVC) Sales (Tons),

Revenue (\$ Million), Price (US\$/Ton) and Gross Margin (2019-2024)

Table 146. Hanwha Chemical Main Business

Table 147. Hanwha Chemical Latest Developments

Table 148. Shandong Pujie Basic Information, Chlorinated Polyvinylchloride (CPVC) Manufacturing Base, Sales Area and Its Competitors

Table 149. Shandong Pujie Chlorinated Polyvinylchloride (CPVC) Product Portfolios and Specifications

Table 150. Shandong Pujie Chlorinated Polyvinylchloride (CPVC) Sales (Tons),

Revenue (\$ Million), Price (US\$/Ton) and Gross Margin (2019-2024)

Table 151. Shandong Pujie Main Business

Table 152. Shandong Pujie Latest Developments



List Of Figures

LIST OF FIGURES

- Figure 1. Picture of Chlorinated Polyvinylchloride (CPVC)
- Figure 2. Chlorinated Polyvinylchloride (CPVC) Report Years Considered
- Figure 3. Research Objectives
- Figure 4. Research Methodology
- Figure 5. Research Process and Data Source
- Figure 6. Global Chlorinated Polyvinylchloride (CPVC) Sales Growth Rate 2019-2030 (Tons)
- Figure 7. Global Chlorinated Polyvinylchloride (CPVC) Revenue Growth Rate 2019-2030 (\$ millions)
- Figure 8. Chlorinated Polyvinylchloride (CPVC) Sales by Geographic Region (2019, 2023 & 2030) & (\$ millions)
- Figure 9. Chlorinated Polyvinylchloride (CPVC) Sales Market Share by Country/Region (2023)
- Figure 10. Chlorinated Polyvinylchloride (CPVC) Sales Market Share by Country/Region (2019, 2023 & 2030)
- Figure 11. Product Picture of Injection Grade
- Figure 12. Product Picture of Extrusion Grade
- Figure 13. Product Picture of Others
- Figure 14. Global Chlorinated Polyvinylchloride (CPVC) Sales Market Share by Type in 2023
- Figure 15. Global Chlorinated Polyvinylchloride (CPVC) Revenue Market Share by Type (2019-2024)
- Figure 16. Chlorinated Polyvinylchloride (CPVC) Consumed in Pipe
- Figure 17. Global Chlorinated Polyvinylchloride (CPVC) Market: Pipe (2019-2024) & (Tons)
- Figure 18. Chlorinated Polyvinylchloride (CPVC) Consumed in Pipe Fittings
- Figure 19. Global Chlorinated Polyvinylchloride (CPVC) Market: Pipe Fittings (2019-2024) & (Tons)
- Figure 20. Chlorinated Polyvinylchloride (CPVC) Consumed in Coatings and Adhesives
- Figure 21. Global Chlorinated Polyvinylchloride (CPVC) Market: Coatings and Adhesives (2019-2024) & (Tons)
- Figure 22. Chlorinated Polyvinylchloride (CPVC) Consumed in Power Cable Casing
- Figure 23. Global Chlorinated Polyvinylchloride (CPVC) Market: Power Cable Casing (2019-2024) & (Tons)
- Figure 24. Chlorinated Polyvinylchloride (CPVC) Consumed in Others



- Figure 25. Global Chlorinated Polyvinylchloride (CPVC) Market: Others (2019-2024) & (Tons)
- Figure 26. Global Chlorinated Polyvinylchloride (CPVC) Sale Market Share by Application (2023)
- Figure 27. Global Chlorinated Polyvinylchloride (CPVC) Revenue Market Share by Application in 2023
- Figure 28. Chlorinated Polyvinylchloride (CPVC) Sales by Company in 2023 (Tons)
- Figure 29. Global Chlorinated Polyvinylchloride (CPVC) Sales Market Share by Company in 2023
- Figure 30. Chlorinated Polyvinylchloride (CPVC) Revenue by Company in 2023 (\$ millions)
- Figure 31. Global Chlorinated Polyvinylchloride (CPVC) Revenue Market Share by Company in 2023
- Figure 32. Global Chlorinated Polyvinylchloride (CPVC) Sales Market Share by Geographic Region (2019-2024)
- Figure 33. Global Chlorinated Polyvinylchloride (CPVC) Revenue Market Share by Geographic Region in 2023
- Figure 34. Americas Chlorinated Polyvinylchloride (CPVC) Sales 2019-2024 (Tons)
- Figure 35. Americas Chlorinated Polyvinylchloride (CPVC) Revenue 2019-2024 (\$ millions)
- Figure 36. APAC Chlorinated Polyvinylchloride (CPVC) Sales 2019-2024 (Tons)
- Figure 37. APAC Chlorinated Polyvinylchloride (CPVC) Revenue 2019-2024 (\$ millions)
- Figure 38. Europe Chlorinated Polyvinylchloride (CPVC) Sales 2019-2024 (Tons)
- Figure 39. Europe Chlorinated Polyvinylchloride (CPVC) Revenue 2019-2024 (\$ millions)
- Figure 40. Middle East & Africa Chlorinated Polyvinylchloride (CPVC) Sales 2019-2024 (Tons)
- Figure 41. Middle East & Africa Chlorinated Polyvinylchloride (CPVC) Revenue 2019-2024 (\$ millions)
- Figure 42. Americas Chlorinated Polyvinylchloride (CPVC) Sales Market Share by Country in 2023
- Figure 43. Americas Chlorinated Polyvinylchloride (CPVC) Revenue Market Share by Country (2019-2024)
- Figure 44. Americas Chlorinated Polyvinylchloride (CPVC) Sales Market Share by Type (2019-2024)
- Figure 45. Americas Chlorinated Polyvinylchloride (CPVC) Sales Market Share by Application (2019-2024)
- Figure 46. United States Chlorinated Polyvinylchloride (CPVC) Revenue Growth 2019-2024 (\$ millions)



- Figure 47. Canada Chlorinated Polyvinylchloride (CPVC) Revenue Growth 2019-2024 (\$ millions)
- Figure 48. Mexico Chlorinated Polyvinylchloride (CPVC) Revenue Growth 2019-2024 (\$ millions)
- Figure 49. Brazil Chlorinated Polyvinylchloride (CPVC) Revenue Growth 2019-2024 (\$ millions)
- Figure 50. APAC Chlorinated Polyvinylchloride (CPVC) Sales Market Share by Region in 2023
- Figure 51. APAC Chlorinated Polyvinylchloride (CPVC) Revenue Market Share by Region (2019-2024)
- Figure 52. APAC Chlorinated Polyvinylchloride (CPVC) Sales Market Share by Type (2019-2024)
- Figure 53. APAC Chlorinated Polyvinylchloride (CPVC) Sales Market Share by Application (2019-2024)
- Figure 54. China Chlorinated Polyvinylchloride (CPVC) Revenue Growth 2019-2024 (\$ millions)
- Figure 55. Japan Chlorinated Polyvinylchloride (CPVC) Revenue Growth 2019-2024 (\$ millions)
- Figure 56. South Korea Chlorinated Polyvinylchloride (CPVC) Revenue Growth 2019-2024 (\$ millions)
- Figure 57. Southeast Asia Chlorinated Polyvinylchloride (CPVC) Revenue Growth 2019-2024 (\$ millions)
- Figure 58. India Chlorinated Polyvinylchloride (CPVC) Revenue Growth 2019-2024 (\$ millions)
- Figure 59. Australia Chlorinated Polyvinylchloride (CPVC) Revenue Growth 2019-2024 (\$ millions)
- Figure 60. China Taiwan Chlorinated Polyvinylchloride (CPVC) Revenue Growth 2019-2024 (\$ millions)
- Figure 61. Europe Chlorinated Polyvinylchloride (CPVC) Sales Market Share by Country in 2023
- Figure 62. Europe Chlorinated Polyvinylchloride (CPVC) Revenue Market Share by Country (2019-2024)
- Figure 63. Europe Chlorinated Polyvinylchloride (CPVC) Sales Market Share by Type (2019-2024)
- Figure 64. Europe Chlorinated Polyvinylchloride (CPVC) Sales Market Share by Application (2019-2024)
- Figure 65. Germany Chlorinated Polyvinylchloride (CPVC) Revenue Growth 2019-2024 (\$ millions)
- Figure 66. France Chlorinated Polyvinylchloride (CPVC) Revenue Growth 2019-2024 (\$



millions)

Figure 67. UK Chlorinated Polyvinylchloride (CPVC) Revenue Growth 2019-2024 (\$ millions)

Figure 68. Italy Chlorinated Polyvinylchloride (CPVC) Revenue Growth 2019-2024 (\$ millions)

Figure 69. Russia Chlorinated Polyvinylchloride (CPVC) Revenue Growth 2019-2024 (\$ millions)

Figure 70. Middle East & Africa Chlorinated Polyvinylchloride (CPVC) Sales Market Share by Country (2019-2024)

Figure 71. Middle East & Africa Chlorinated Polyvinylchloride (CPVC) Sales Market Share by Type (2019-2024)

Figure 72. Middle East & Africa Chlorinated Polyvinylchloride (CPVC) Sales Market Share by Application (2019-2024)

Figure 73. Egypt Chlorinated Polyvinylchloride (CPVC) Revenue Growth 2019-2024 (\$ millions)

Figure 74. South Africa Chlorinated Polyvinylchloride (CPVC) Revenue Growth 2019-2024 (\$ millions)

Figure 75. Israel Chlorinated Polyvinylchloride (CPVC) Revenue Growth 2019-2024 (\$ millions)

Figure 76. Turkey Chlorinated Polyvinylchloride (CPVC) Revenue Growth 2019-2024 (\$ millions)

Figure 77. GCC Countries Chlorinated Polyvinylchloride (CPVC) Revenue Growth 2019-2024 (\$ millions)

Figure 78. Manufacturing Cost Structure Analysis of Chlorinated Polyvinylchloride (CPVC) in 2023

Figure 79. Manufacturing Process Analysis of Chlorinated Polyvinylchloride (CPVC)

Figure 80. Industry Chain Structure of Chlorinated Polyvinylchloride (CPVC)

Figure 81. Channels of Distribution

Figure 82. Global Chlorinated Polyvinylchloride (CPVC) Sales Market Forecast by Region (2025-2030)

Figure 83. Global Chlorinated Polyvinylchloride (CPVC) Revenue Market Share Forecast by Region (2025-2030)

Figure 84. Global Chlorinated Polyvinylchloride (CPVC) Sales Market Share Forecast by Type (2025-2030)

Figure 85. Global Chlorinated Polyvinylchloride (CPVC) Revenue Market Share Forecast by Type (2025-2030)

Figure 86. Global Chlorinated Polyvinylchloride (CPVC) Sales Market Share Forecast by Application (2025-2030)

Figure 87. Global Chlorinated Polyvinylchloride (CPVC) Revenue Market Share



Forecast by Application (2025-2030)



I would like to order

Product name: Global Chlorinated Polyvinylchloride (CPVC) Market Growth 2024-2030

Product link: https://marketpublishers.com/r/GE36472B70FEN.html

Price: US\$ 3,660.00 (Single User License / Electronic Delivery)

If you want to order Corporate License or Hard Copy, please, contact our Customer

Service:

info@marketpublishers.com

Payment

First name: Last name:

To pay by Credit Card (Visa, MasterCard, American Express, PayPal), please, click button on product page https://marketpublishers.com/r/GE36472B70FEN.html

To pay by Wire Transfer, please, fill in your contact details in the form below:

Email:	
Company:	
Address:	
City:	
Zip code:	
Country:	
Tel:	
Fax:	
Your message:	
	**All fields are required
	Custumer signature

Please, note that by ordering from marketpublishers.com you are agreeing to our Terms & Conditions at https://marketpublishers.com/docs/terms.html

To place an order via fax simply print this form, fill in the information below and fax the completed form to +44 20 7900 3970