

# Global Chemi-Thermomechanical Pulping (CTMP) Market Growth 2023-2029

https://marketpublishers.com/r/GB7C658BBA12EN.html

Date: February 2023

Pages: 106

Price: US\$ 3,660.00 (Single User License)

ID: GB7C658BBA12EN

#### **Abstracts**

The report requires updating with new data and is sent in 48 hours after order is placed.

The CTMP processes provide excellent bulk properties of paper at a high production capacity. The key sub-processes in CTMP pulping cover all the way from chip preparation, high-consistency refining, steam recovery, fractionation, treatment of long fiber fraction, bleaching and dewatering to pulp storage prior to papermaking process or drying and baling for market pulp. The use of CTMP pulps is continuously spreading into new end-use applications and combinations. At the same time, new and better process technologies and equipment for Bleached Chemi-ThermoMechanical Pulp (BCTMP) applications are being developed.

LPI (LP Information)' newest research report, the "Chemi-Thermomechanical Pulping (CTMP) Industry Forecast" looks at past sales and reviews total world Chemi-Thermomechanical Pulping (CTMP) sales in 2022, providing a comprehensive analysis by region and market sector of projected Chemi-Thermomechanical Pulping (CTMP) sales for 2023 through 2029. With Chemi-Thermomechanical Pulping (CTMP) sales broken down by region, market sector and sub-sector, this report provides a detailed analysis in US\$ millions of the world Chemi-Thermomechanical Pulping (CTMP) industry.

This Insight Report provides a comprehensive analysis of the global Chemi-Thermomechanical Pulping (CTMP) landscape and highlights key trends related to product segmentation, company formation, revenue, and market share, latest development, and M&A activity. This report also analyzes the strategies of leading global companies with a focus on Chemi-Thermomechanical Pulping (CTMP) portfolios and capabilities, market entry strategies, market positions, and geographic footprints, to



better understand these firms' unique position in an accelerating global Chemi-Thermomechanical Pulping (CTMP) market.

This Insight Report evaluates the key market trends, drivers, and affecting factors shaping the global outlook for Chemi-Thermomechanical Pulping (CTMP) and breaks down the forecast by type, by application, geography, and market size to highlight emerging pockets of opportunity. With a transparent methodology based on hundreds of bottom-up qualitative and quantitative market inputs, this study forecast offers a highly nuanced view of the current state and future trajectory in the global Chemi-Thermomechanical Pulping (CTMP).

The global Chemi-Thermomechanical Pulping (CTMP) market size is projected to grow from US\$ million in 2022 to US\$ million in 2029; it is expected to grow at a CAGR of % from 2023 to 2029.

United States market for Chemi-Thermomechanical Pulping (CTMP) is estimated to increase from US\$ million in 2022 to US\$ million by 2029, at a CAGR of % from 2023 through 2029.

China market for Chemi-Thermomechanical Pulping (CTMP) is estimated to increase from US\$ million in 2022 to US\$ million by 2029, at a CAGR of % from 2023 through 2029.

Europe market for Chemi-Thermomechanical Pulping (CTMP) is estimated to increase from US\$ million in 2022 to US\$ million by 2029, at a CAGR of % from 2023 through 2029.

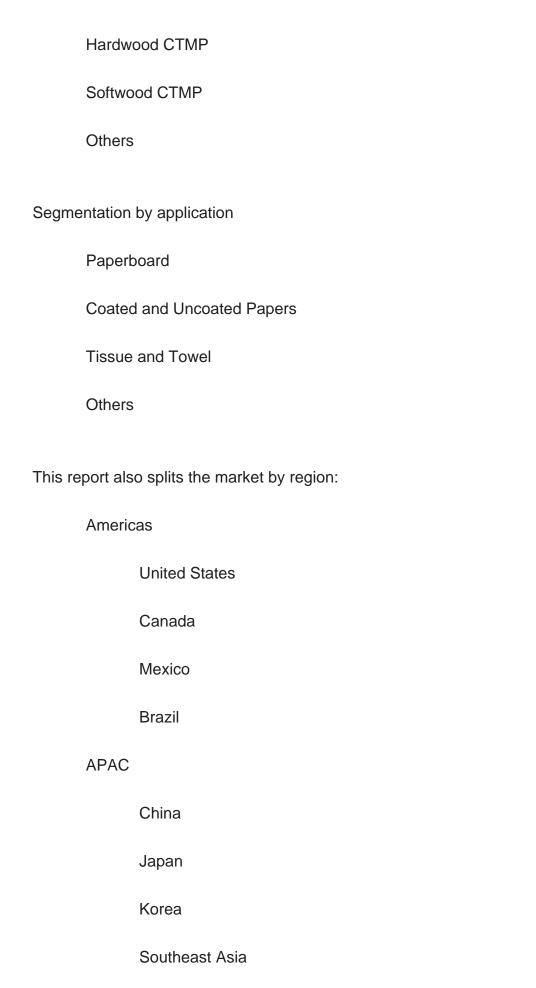
Global key Chemi-Thermomechanical Pulping (CTMP) players cover UPM, West Fraser, Paper Excellence Canada, METSA FIBRE, ANDRITZ, Millar Western, Waggeryd Cell, Pan Pac Forest Products and Mayr-Melnhof Karton, etc. In terms of revenue, the global two largest companies occupied for a share nearly % in 2022.

This report presents a comprehensive overview, market shares, and growth opportunities of Chemi-Thermomechanical Pulping (CTMP) market by product type, application, key manufacturers and key regions and countries.

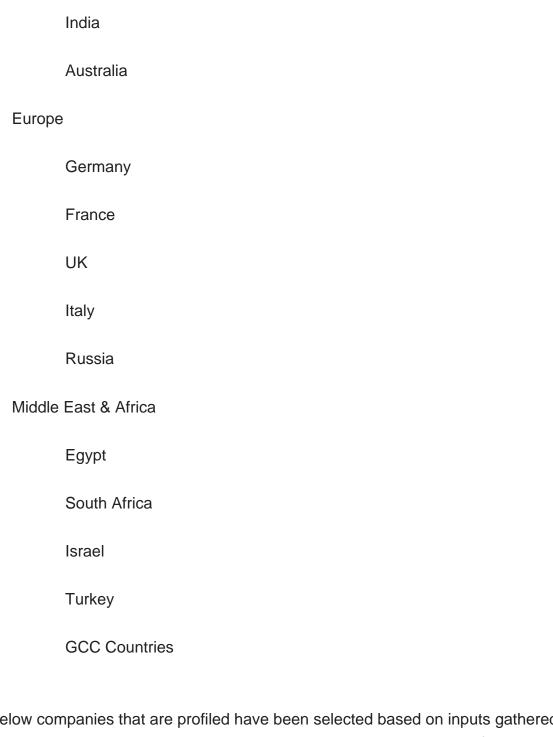
Market Segmentation:

Segmentation by type









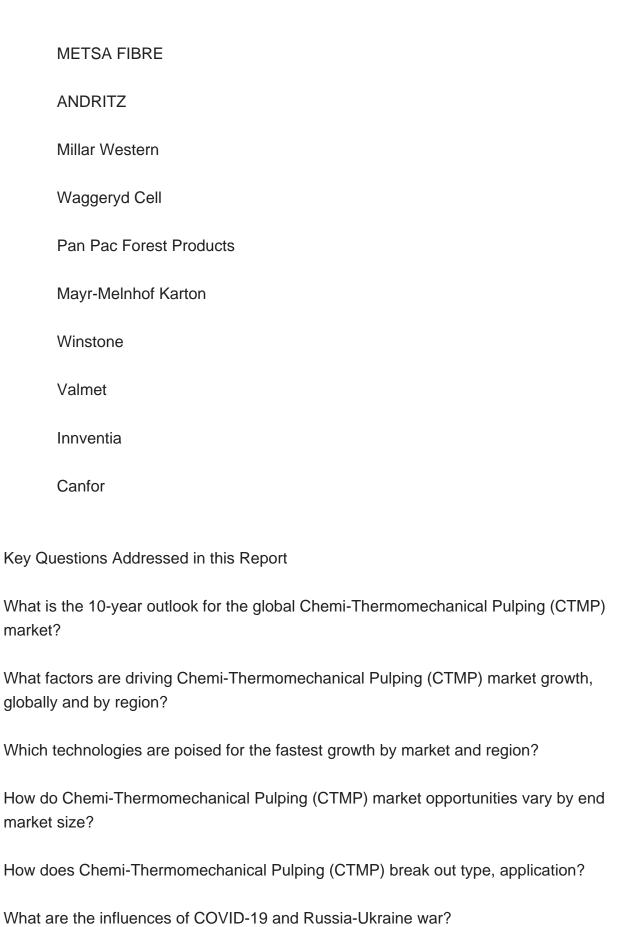
The below companies that are profiled have been selected based on inputs gathered from primary experts and analyzing the company's coverage, product portfolio, its market penetration.

**UPM** 

West Fraser

Paper Excellence Canada







#### **Contents**

#### 1 SCOPE OF THE REPORT

- 1.1 Market Introduction
- 1.2 Years Considered
- 1.3 Research Objectives
- 1.4 Market Research Methodology
- 1.5 Research Process and Data Source
- 1.6 Economic Indicators
- 1.7 Currency Considered
- 1.8 Market Estimation Caveats

#### **2 EXECUTIVE SUMMARY**

- 2.1 World Market Overview
  - 2.1.1 Global Chemi-Thermomechanical Pulping (CTMP) Annual Sales 2018-2029
- 2.1.2 World Current & Future Analysis for Chemi-Thermomechanical Pulping (CTMP) by Geographic Region, 2018, 2022 & 2029
- 2.1.3 World Current & Future Analysis for Chemi-Thermomechanical Pulping (CTMP) by Country/Region, 2018, 2022 & 2029
- 2.2 Chemi-Thermomechanical Pulping (CTMP) Segment by Type
  - 2.2.1 Hardwood CTMP
  - 2.2.2 Softwood CTMP
  - 2.2.3 Others
- 2.3 Chemi-Thermomechanical Pulping (CTMP) Sales by Type
- 2.3.1 Global Chemi-Thermomechanical Pulping (CTMP) Sales Market Share by Type (2018-2023)
- 2.3.2 Global Chemi-Thermomechanical Pulping (CTMP) Revenue and Market Share by Type (2018-2023)
- 2.3.3 Global Chemi-Thermomechanical Pulping (CTMP) Sale Price by Type (2018-2023)
- 2.4 Chemi-Thermomechanical Pulping (CTMP) Segment by Application
  - 2.4.1 Paperboard
  - 2.4.2 Coated and Uncoated Papers
  - 2.4.3 Tissue and Towel
  - 2.4.4 Others
- 2.5 Chemi-Thermomechanical Pulping (CTMP) Sales by Application
  - 2.5.1 Global Chemi-Thermomechanical Pulping (CTMP) Sale Market Share by



Application (2018-2023)

- 2.5.2 Global Chemi-Thermomechanical Pulping (CTMP) Revenue and Market Share by Application (2018-2023)
- 2.5.3 Global Chemi-Thermomechanical Pulping (CTMP) Sale Price by Application (2018-2023)

#### 3 GLOBAL CHEMI-THERMOMECHANICAL PULPING (CTMP) BY COMPANY

- 3.1 Global Chemi-Thermomechanical Pulping (CTMP) Breakdown Data by Company
- 3.1.1 Global Chemi-Thermomechanical Pulping (CTMP) Annual Sales by Company (2018-2023)
- 3.1.2 Global Chemi-Thermomechanical Pulping (CTMP) Sales Market Share by Company (2018-2023)
- 3.2 Global Chemi-Thermomechanical Pulping (CTMP) Annual Revenue by Company (2018-2023)
- 3.2.1 Global Chemi-Thermomechanical Pulping (CTMP) Revenue by Company (2018-2023)
- 3.2.2 Global Chemi-Thermomechanical Pulping (CTMP) Revenue Market Share by Company (2018-2023)
- 3.3 Global Chemi-Thermomechanical Pulping (CTMP) Sale Price by Company
- 3.4 Key Manufacturers Chemi-Thermomechanical Pulping (CTMP) Producing Area Distribution, Sales Area, Product Type
- 3.4.1 Key Manufacturers Chemi-Thermomechanical Pulping (CTMP) Product Location Distribution
- 3.4.2 Players Chemi-Thermomechanical Pulping (CTMP) Products Offered
- 3.5 Market Concentration Rate Analysis
  - 3.5.1 Competition Landscape Analysis
  - 3.5.2 Concentration Ratio (CR3, CR5 and CR10) & (2018-2023)
- 3.6 New Products and Potential Entrants
- 3.7 Mergers & Acquisitions, Expansion

# 4 WORLD HISTORIC REVIEW FOR CHEMI-THERMOMECHANICAL PULPING (CTMP) BY GEOGRAPHIC REGION

- 4.1 World Historic Chemi-Thermomechanical Pulping (CTMP) Market Size by Geographic Region (2018-2023)
- 4.1.1 Global Chemi-Thermomechanical Pulping (CTMP) Annual Sales by Geographic Region (2018-2023)
- 4.1.2 Global Chemi-Thermomechanical Pulping (CTMP) Annual Revenue by



### Geographic Region (2018-2023)

- 4.2 World Historic Chemi-Thermomechanical Pulping (CTMP) Market Size by Country/Region (2018-2023)
- 4.2.1 Global Chemi-Thermomechanical Pulping (CTMP) Annual Sales by Country/Region (2018-2023)
- 4.2.2 Global Chemi-Thermomechanical Pulping (CTMP) Annual Revenue by Country/Region (2018-2023)
- 4.3 Americas Chemi-Thermomechanical Pulping (CTMP) Sales Growth
- 4.4 APAC Chemi-Thermomechanical Pulping (CTMP) Sales Growth
- 4.5 Europe Chemi-Thermomechanical Pulping (CTMP) Sales Growth
- 4.6 Middle East & Africa Chemi-Thermomechanical Pulping (CTMP) Sales Growth

#### **5 AMERICAS**

- 5.1 Americas Chemi-Thermomechanical Pulping (CTMP) Sales by Country
- 5.1.1 Americas Chemi-Thermomechanical Pulping (CTMP) Sales by Country (2018-2023)
- 5.1.2 Americas Chemi-Thermomechanical Pulping (CTMP) Revenue by Country (2018-2023)
- 5.2 Americas Chemi-Thermomechanical Pulping (CTMP) Sales by Type
- 5.3 Americas Chemi-Thermomechanical Pulping (CTMP) Sales by Application
- 5.4 United States
- 5.5 Canada
- 5.6 Mexico
- 5.7 Brazil

#### 6 APAC

- 6.1 APAC Chemi-Thermomechanical Pulping (CTMP) Sales by Region
- 6.1.1 APAC Chemi-Thermomechanical Pulping (CTMP) Sales by Region (2018-2023)
- 6.1.2 APAC Chemi-Thermomechanical Pulping (CTMP) Revenue by Region (2018-2023)
- 6.2 APAC Chemi-Thermomechanical Pulping (CTMP) Sales by Type
- 6.3 APAC Chemi-Thermomechanical Pulping (CTMP) Sales by Application
- 6.4 China
- 6.5 Japan
- 6.6 South Korea
- 6.7 Southeast Asia
- 6.8 India



- 6.9 Australia
- 6.10 China Taiwan

#### **7 EUROPE**

- 7.1 Europe Chemi-Thermomechanical Pulping (CTMP) by Country
- 7.1.1 Europe Chemi-Thermomechanical Pulping (CTMP) Sales by Country (2018-2023)
- 7.1.2 Europe Chemi-Thermomechanical Pulping (CTMP) Revenue by Country (2018-2023)
- 7.2 Europe Chemi-Thermomechanical Pulping (CTMP) Sales by Type
- 7.3 Europe Chemi-Thermomechanical Pulping (CTMP) Sales by Application
- 7.4 Germany
- 7.5 France
- 7.6 UK
- 7.7 Italy
- 7.8 Russia

#### **8 MIDDLE EAST & AFRICA**

- 8.1 Middle East & Africa Chemi-Thermomechanical Pulping (CTMP) by Country
- 8.1.1 Middle East & Africa Chemi-Thermomechanical Pulping (CTMP) Sales by Country (2018-2023)
- 8.1.2 Middle East & Africa Chemi-Thermomechanical Pulping (CTMP) Revenue by Country (2018-2023)
- 8.2 Middle East & Africa Chemi-Thermomechanical Pulping (CTMP) Sales by Type
- 8.3 Middle East & Africa Chemi-Thermomechanical Pulping (CTMP) Sales by Application
- 8.4 Egypt
- 8.5 South Africa
- 8.6 Israel
- 8.7 Turkey
- 8.8 GCC Countries

#### 9 MARKET DRIVERS, CHALLENGES AND TRENDS

- 9.1 Market Drivers & Growth Opportunities
- 9.2 Market Challenges & Risks
- 9.3 Industry Trends



#### 10 MANUFACTURING COST STRUCTURE ANALYSIS

- 10.1 Raw Material and Suppliers
- 10.2 Manufacturing Cost Structure Analysis of Chemi-Thermomechanical Pulping (CTMP)
- 10.3 Manufacturing Process Analysis of Chemi-Thermomechanical Pulping (CTMP)
- 10.4 Industry Chain Structure of Chemi-Thermomechanical Pulping (CTMP)

#### 11 MARKETING, DISTRIBUTORS AND CUSTOMER

- 11.1 Sales Channel
  - 11.1.1 Direct Channels
  - 11.1.2 Indirect Channels
- 11.2 Chemi-Thermomechanical Pulping (CTMP) Distributors
- 11.3 Chemi-Thermomechanical Pulping (CTMP) Customer

# 12 WORLD FORECAST REVIEW FOR CHEMI-THERMOMECHANICAL PULPING (CTMP) BY GEOGRAPHIC REGION

- 12.1 Global Chemi-Thermomechanical Pulping (CTMP) Market Size Forecast by Region
- 12.1.1 Global Chemi-Thermomechanical Pulping (CTMP) Forecast by Region (2024-2029)
- 12.1.2 Global Chemi-Thermomechanical Pulping (CTMP) Annual Revenue Forecast by Region (2024-2029)
- 12.2 Americas Forecast by Country
- 12.3 APAC Forecast by Region
- 12.4 Europe Forecast by Country
- 12.5 Middle East & Africa Forecast by Country
- 12.6 Global Chemi-Thermomechanical Pulping (CTMP) Forecast by Type
- 12.7 Global Chemi-Thermomechanical Pulping (CTMP) Forecast by Application

#### 13 KEY PLAYERS ANALYSIS

- 13.1 UPM
  - 13.1.1 UPM Company Information
- 13.1.2 UPM Chemi-Thermomechanical Pulping (CTMP) Product Portfolios and Specifications



- 13.1.3 UPM Chemi-Thermomechanical Pulping (CTMP) Sales, Revenue, Price and Gross Margin (2018-2023)
  - 13.1.4 UPM Main Business Overview
  - 13.1.5 UPM Latest Developments
- 13.2 West Fraser
- 13.2.1 West Fraser Company Information
- 13.2.2 West Fraser Chemi-Thermomechanical Pulping (CTMP) Product Portfolios and Specifications
- 13.2.3 West Fraser Chemi-Thermomechanical Pulping (CTMP) Sales, Revenue, Price and Gross Margin (2018-2023)
  - 13.2.4 West Fraser Main Business Overview
  - 13.2.5 West Fraser Latest Developments
- 13.3 Paper Excellence Canada
  - 13.3.1 Paper Excellence Canada Company Information
- 13.3.2 Paper Excellence Canada Chemi-Thermomechanical Pulping (CTMP) Product Portfolios and Specifications
- 13.3.3 Paper Excellence Canada Chemi-Thermomechanical Pulping (CTMP) Sales, Revenue, Price and Gross Margin (2018-2023)
- 13.3.4 Paper Excellence Canada Main Business Overview
- 13.3.5 Paper Excellence Canada Latest Developments
- 13.4 METSA FIBRE
  - 13.4.1 METSA FIBRE Company Information
- 13.4.2 METSA FIBRE Chemi-Thermomechanical Pulping (CTMP) Product Portfolios and Specifications
- 13.4.3 METSA FIBRE Chemi-Thermomechanical Pulping (CTMP) Sales, Revenue, Price and Gross Margin (2018-2023)
  - 13.4.4 METSA FIBRE Main Business Overview
  - 13.4.5 METSA FIBRE Latest Developments
- 13.5 ANDRITZ
  - 13.5.1 ANDRITZ Company Information
- 13.5.2 ANDRITZ Chemi-Thermomechanical Pulping (CTMP) Product Portfolios and Specifications
- 13.5.3 ANDRITZ Chemi-Thermomechanical Pulping (CTMP) Sales, Revenue, Price and Gross Margin (2018-2023)
  - 13.5.4 ANDRITZ Main Business Overview
  - 13.5.5 ANDRITZ Latest Developments
- 13.6 Millar Western
  - 13.6.1 Millar Western Company Information
  - 13.6.2 Millar Western Chemi-Thermomechanical Pulping (CTMP) Product Portfolios



#### and Specifications

- 13.6.3 Millar Western Chemi-Thermomechanical Pulping (CTMP) Sales, Revenue, Price and Gross Margin (2018-2023)
  - 13.6.4 Millar Western Main Business Overview
  - 13.6.5 Millar Western Latest Developments
- 13.7 Waggeryd Cell
  - 13.7.1 Waggeryd Cell Company Information
- 13.7.2 Waggeryd Cell Chemi-Thermomechanical Pulping (CTMP) Product Portfolios and Specifications
- 13.7.3 Waggeryd Cell Chemi-Thermomechanical Pulping (CTMP) Sales, Revenue, Price and Gross Margin (2018-2023)
  - 13.7.4 Waggeryd Cell Main Business Overview
  - 13.7.5 Waggeryd Cell Latest Developments
- 13.8 Pan Pac Forest Products
  - 13.8.1 Pan Pac Forest Products Company Information
- 13.8.2 Pan Pac Forest Products Chemi-Thermomechanical Pulping (CTMP) Product Portfolios and Specifications
- 13.8.3 Pan Pac Forest Products Chemi-Thermomechanical Pulping (CTMP) Sales, Revenue, Price and Gross Margin (2018-2023)
  - 13.8.4 Pan Pac Forest Products Main Business Overview
  - 13.8.5 Pan Pac Forest Products Latest Developments
- 13.9 Mayr-Melnhof Karton
  - 13.9.1 Mayr-Melnhof Karton Company Information
- 13.9.2 Mayr-Melnhof Karton Chemi-Thermomechanical Pulping (CTMP) Product Portfolios and Specifications
- 13.9.3 Mayr-Melnhof Karton Chemi-Thermomechanical Pulping (CTMP) Sales, Revenue, Price and Gross Margin (2018-2023)
  - 13.9.4 Mayr-Melnhof Karton Main Business Overview
  - 13.9.5 Mayr-Melnhof Karton Latest Developments
- 13.10 Winstone
  - 13.10.1 Winstone Company Information
- 13.10.2 Winstone Chemi-Thermomechanical Pulping (CTMP) Product Portfolios and Specifications
- 13.10.3 Winstone Chemi-Thermomechanical Pulping (CTMP) Sales, Revenue, Price and Gross Margin (2018-2023)
  - 13.10.4 Winstone Main Business Overview
  - 13.10.5 Winstone Latest Developments
- 13.11 Valmet
- 13.11.1 Valmet Company Information



- 13.11.2 Valmet Chemi-Thermomechanical Pulping (CTMP) Product Portfolios and Specifications
- 13.11.3 Valmet Chemi-Thermomechanical Pulping (CTMP) Sales, Revenue, Price and Gross Margin (2018-2023)
  - 13.11.4 Valmet Main Business Overview
  - 13.11.5 Valmet Latest Developments
- 13.12 Innventia
  - 13.12.1 Innventia Company Information
- 13.12.2 Innventia Chemi-Thermomechanical Pulping (CTMP) Product Portfolios and Specifications
- 13.12.3 Innventia Chemi-Thermomechanical Pulping (CTMP) Sales, Revenue, Price and Gross Margin (2018-2023)
  - 13.12.4 Innventia Main Business Overview
  - 13.12.5 Innventia Latest Developments
- 13.13 Canfor
  - 13.13.1 Canfor Company Information
- 13.13.2 Canfor Chemi-Thermomechanical Pulping (CTMP) Product Portfolios and Specifications
- 13.13.3 Canfor Chemi-Thermomechanical Pulping (CTMP) Sales, Revenue, Price and Gross Margin (2018-2023)
  - 13.13.4 Canfor Main Business Overview
  - 13.13.5 Canfor Latest Developments

#### 14 RESEARCH FINDINGS AND CONCLUSION



#### **List Of Tables**

#### LIST OF TABLES

Table 1. Chemi-Thermomechanical Pulping (CTMP) Annual Sales CAGR by Geographic Region (2018, 2022 & 2029) & (\$ millions)

Table 2. Chemi-Thermomechanical Pulping (CTMP) Annual Sales CAGR by Country/Region (2018, 2022 & 2029) & (\$ millions)

Table 3. Major Players of Hardwood CTMP

Table 4. Major Players of Softwood CTMP

Table 5. Major Players of Others

Table 6. Global Chemi-Thermomechanical Pulping (CTMP) Sales by Type (2018-2023) & (K MT)

Table 7. Global Chemi-Thermomechanical Pulping (CTMP) Sales Market Share by Type (2018-2023)

Table 8. Global Chemi-Thermomechanical Pulping (CTMP) Revenue by Type (2018-2023) & (\$ million)

Table 9. Global Chemi-Thermomechanical Pulping (CTMP) Revenue Market Share by Type (2018-2023)

Table 10. Global Chemi-Thermomechanical Pulping (CTMP) Sale Price by Type (2018-2023) & (US\$/MT)

Table 11. Global Chemi-Thermomechanical Pulping (CTMP) Sales by Application (2018-2023) & (K MT)

Table 12. Global Chemi-Thermomechanical Pulping (CTMP) Sales Market Share by Application (2018-2023)

Table 13. Global Chemi-Thermomechanical Pulping (CTMP) Revenue by Application (2018-2023)

Table 14. Global Chemi-Thermomechanical Pulping (CTMP) Revenue Market Share by Application (2018-2023)

Table 15. Global Chemi-Thermomechanical Pulping (CTMP) Sale Price by Application (2018-2023) & (US\$/MT)

Table 16. Global Chemi-Thermomechanical Pulping (CTMP) Sales by Company (2018-2023) & (K MT)

Table 17. Global Chemi-Thermomechanical Pulping (CTMP) Sales Market Share by Company (2018-2023)

Table 18. Global Chemi-Thermomechanical Pulping (CTMP) Revenue by Company (2018-2023) (\$ Millions)

Table 19. Global Chemi-Thermomechanical Pulping (CTMP) Revenue Market Share by Company (2018-2023)



- Table 20. Global Chemi-Thermomechanical Pulping (CTMP) Sale Price by Company (2018-2023) & (US\$/MT)
- Table 21. Key Manufacturers Chemi-Thermomechanical Pulping (CTMP) Producing Area Distribution and Sales Area
- Table 22. Players Chemi-Thermomechanical Pulping (CTMP) Products Offered
- Table 23. Chemi-Thermomechanical Pulping (CTMP) Concentration Ratio (CR3, CR5 and CR10) & (2018-2023)
- Table 24. New Products and Potential Entrants
- Table 25. Mergers & Acquisitions, Expansion
- Table 26. Global Chemi-Thermomechanical Pulping (CTMP) Sales by Geographic Region (2018-2023) & (K MT)
- Table 27. Global Chemi-Thermomechanical Pulping (CTMP) Sales Market Share Geographic Region (2018-2023)
- Table 28. Global Chemi-Thermomechanical Pulping (CTMP) Revenue by Geographic Region (2018-2023) & (\$ millions)
- Table 29. Global Chemi-Thermomechanical Pulping (CTMP) Revenue Market Share by Geographic Region (2018-2023)
- Table 30. Global Chemi-Thermomechanical Pulping (CTMP) Sales by Country/Region (2018-2023) & (K MT)
- Table 31. Global Chemi-Thermomechanical Pulping (CTMP) Sales Market Share by Country/Region (2018-2023)
- Table 32. Global Chemi-Thermomechanical Pulping (CTMP) Revenue by Country/Region (2018-2023) & (\$ millions)
- Table 33. Global Chemi-Thermomechanical Pulping (CTMP) Revenue Market Share by Country/Region (2018-2023)
- Table 34. Americas Chemi-Thermomechanical Pulping (CTMP) Sales by Country (2018-2023) & (K MT)
- Table 35. Americas Chemi-Thermomechanical Pulping (CTMP) Sales Market Share by Country (2018-2023)
- Table 36. Americas Chemi-Thermomechanical Pulping (CTMP) Revenue by Country (2018-2023) & (\$ Millions)
- Table 37. Americas Chemi-Thermomechanical Pulping (CTMP) Revenue Market Share by Country (2018-2023)
- Table 38. Americas Chemi-Thermomechanical Pulping (CTMP) Sales by Type (2018-2023) & (K MT)
- Table 39. Americas Chemi-Thermomechanical Pulping (CTMP) Sales by Application (2018-2023) & (K MT)
- Table 40. APAC Chemi-Thermomechanical Pulping (CTMP) Sales by Region (2018-2023) & (K MT)



- Table 41. APAC Chemi-Thermomechanical Pulping (CTMP) Sales Market Share by Region (2018-2023)
- Table 42. APAC Chemi-Thermomechanical Pulping (CTMP) Revenue by Region (2018-2023) & (\$ Millions)
- Table 43. APAC Chemi-Thermomechanical Pulping (CTMP) Revenue Market Share by Region (2018-2023)
- Table 44. APAC Chemi-Thermomechanical Pulping (CTMP) Sales by Type (2018-2023) & (K MT)
- Table 45. APAC Chemi-Thermomechanical Pulping (CTMP) Sales by Application (2018-2023) & (K MT)
- Table 46. Europe Chemi-Thermomechanical Pulping (CTMP) Sales by Country (2018-2023) & (K MT)
- Table 47. Europe Chemi-Thermomechanical Pulping (CTMP) Sales Market Share by Country (2018-2023)
- Table 48. Europe Chemi-Thermomechanical Pulping (CTMP) Revenue by Country (2018-2023) & (\$ Millions)
- Table 49. Europe Chemi-Thermomechanical Pulping (CTMP) Revenue Market Share by Country (2018-2023)
- Table 50. Europe Chemi-Thermomechanical Pulping (CTMP) Sales by Type (2018-2023) & (K MT)
- Table 51. Europe Chemi-Thermomechanical Pulping (CTMP) Sales by Application (2018-2023) & (K MT)
- Table 52. Middle East & Africa Chemi-Thermomechanical Pulping (CTMP) Sales by Country (2018-2023) & (K MT)
- Table 53. Middle East & Africa Chemi-Thermomechanical Pulping (CTMP) Sales Market Share by Country (2018-2023)
- Table 54. Middle East & Africa Chemi-Thermomechanical Pulping (CTMP) Revenue by Country (2018-2023) & (\$ Millions)
- Table 55. Middle East & Africa Chemi-Thermomechanical Pulping (CTMP) Revenue Market Share by Country (2018-2023)
- Table 56. Middle East & Africa Chemi-Thermomechanical Pulping (CTMP) Sales by Type (2018-2023) & (K MT)
- Table 57. Middle East & Africa Chemi-Thermomechanical Pulping (CTMP) Sales by Application (2018-2023) & (K MT)
- Table 58. Key Market Drivers & Growth Opportunities of Chemi-Thermomechanical Pulping (CTMP)
- Table 59. Key Market Challenges & Risks of Chemi-Thermomechanical Pulping (CTMP)
- Table 60. Key Industry Trends of Chemi-Thermomechanical Pulping (CTMP)
- Table 61. Chemi-Thermomechanical Pulping (CTMP) Raw Material



- Table 62. Key Suppliers of Raw Materials
- Table 63. Chemi-Thermomechanical Pulping (CTMP) Distributors List
- Table 64. Chemi-Thermomechanical Pulping (CTMP) Customer List
- Table 65. Global Chemi-Thermomechanical Pulping (CTMP) Sales Forecast by Region (2024-2029) & (K MT)
- Table 66. Global Chemi-Thermomechanical Pulping (CTMP) Revenue Forecast by Region (2024-2029) & (\$ millions)
- Table 67. Americas Chemi-Thermomechanical Pulping (CTMP) Sales Forecast by Country (2024-2029) & (K MT)
- Table 68. Americas Chemi-Thermomechanical Pulping (CTMP) Revenue Forecast by Country (2024-2029) & (\$ millions)
- Table 69. APAC Chemi-Thermomechanical Pulping (CTMP) Sales Forecast by Region (2024-2029) & (K MT)
- Table 70. APAC Chemi-Thermomechanical Pulping (CTMP) Revenue Forecast by Region (2024-2029) & (\$ millions)
- Table 71. Europe Chemi-Thermomechanical Pulping (CTMP) Sales Forecast by Country (2024-2029) & (K MT)
- Table 72. Europe Chemi-Thermomechanical Pulping (CTMP) Revenue Forecast by Country (2024-2029) & (\$ millions)
- Table 73. Middle East & Africa Chemi-Thermomechanical Pulping (CTMP) Sales Forecast by Country (2024-2029) & (K MT)
- Table 74. Middle East & Africa Chemi-Thermomechanical Pulping (CTMP) Revenue Forecast by Country (2024-2029) & (\$ millions)
- Table 75. Global Chemi-Thermomechanical Pulping (CTMP) Sales Forecast by Type (2024-2029) & (K MT)
- Table 76. Global Chemi-Thermomechanical Pulping (CTMP) Revenue Forecast by Type (2024-2029) & (\$ Millions)
- Table 77. Global Chemi-Thermomechanical Pulping (CTMP) Sales Forecast by Application (2024-2029) & (K MT)
- Table 78. Global Chemi-Thermomechanical Pulping (CTMP) Revenue Forecast by Application (2024-2029) & (\$ Millions)
- Table 79. UPM Basic Information, Chemi-Thermomechanical Pulping (CTMP) Manufacturing Base, Sales Area and Its Competitors
- Table 80. UPM Chemi-Thermomechanical Pulping (CTMP) Product Portfolios and Specifications
- Table 81. UPM Chemi-Thermomechanical Pulping (CTMP) Sales (K MT), Revenue (\$ Million), Price (US\$/MT) and Gross Margin (2018-2023)
- Table 82. UPM Main Business
- Table 83. UPM Latest Developments



Table 84. West Fraser Basic Information, Chemi-Thermomechanical Pulping (CTMP) Manufacturing Base, Sales Area and Its Competitors

Table 85. West Fraser Chemi-Thermomechanical Pulping (CTMP) Product Portfolios and Specifications

Table 86. West Fraser Chemi-Thermomechanical Pulping (CTMP) Sales (K MT),

Revenue (\$ Million), Price (US\$/MT) and Gross Margin (2018-2023)

Table 87. West Fraser Main Business

Table 88. West Fraser Latest Developments

Table 89. Paper Excellence Canada Basic Information, Chemi-Thermomechanical

Pulping (CTMP) Manufacturing Base, Sales Area and Its Competitors

Table 90. Paper Excellence Canada Chemi-Thermomechanical Pulping (CTMP)

Product Portfolios and Specifications

Table 91. Paper Excellence Canada Chemi-Thermomechanical Pulping (CTMP) Sales

(K MT), Revenue (\$ Million), Price (US\$/MT) and Gross Margin (2018-2023)

Table 92. Paper Excellence Canada Main Business

Table 93. Paper Excellence Canada Latest Developments

Table 94. METSA FIBRE Basic Information, Chemi-Thermomechanical Pulping (CTMP)

Manufacturing Base, Sales Area and Its Competitors

Table 95. METSA FIBRE Chemi-Thermomechanical Pulping (CTMP) Product Portfolios and Specifications

Table 96. METSA FIBRE Chemi-Thermomechanical Pulping (CTMP) Sales (K MT),

Revenue (\$ Million), Price (US\$/MT) and Gross Margin (2018-2023)

Table 97. METSA FIBRE Main Business

Table 98. METSA FIBRE Latest Developments

Table 99. ANDRITZ Basic Information, Chemi-Thermomechanical Pulping (CTMP)

Manufacturing Base, Sales Area and Its Competitors

Table 100. ANDRITZ Chemi-Thermomechanical Pulping (CTMP) Product Portfolios and Specifications

Table 101. ANDRITZ Chemi-Thermomechanical Pulping (CTMP) Sales (K MT),

Revenue (\$ Million), Price (US\$/MT) and Gross Margin (2018-2023)

Table 102. ANDRITZ Main Business

Table 103. ANDRITZ Latest Developments

Table 104. Millar Western Basic Information, Chemi-Thermomechanical Pulping

(CTMP) Manufacturing Base, Sales Area and Its Competitors

Table 105. Millar Western Chemi-Thermomechanical Pulping (CTMP) Product Portfolios and Specifications

Table 106. Millar Western Chemi-Thermomechanical Pulping (CTMP) Sales (K MT),

Revenue (\$ Million), Price (US\$/MT) and Gross Margin (2018-2023)

Table 107. Millar Western Main Business



Table 108. Millar Western Latest Developments

Table 109. Waggeryd Cell Basic Information, Chemi-Thermomechanical Pulping

(CTMP) Manufacturing Base, Sales Area and Its Competitors

Table 110. Waggeryd Cell Chemi-Thermomechanical Pulping (CTMP) Product Portfolios and Specifications

Table 111. Waggeryd Cell Chemi-Thermomechanical Pulping (CTMP) Sales (K MT),

Revenue (\$ Million), Price (US\$/MT) and Gross Margin (2018-2023)

Table 112. Waggeryd Cell Main Business

Table 113. Waggeryd Cell Latest Developments

Table 114. Pan Pac Forest Products Basic Information, Chemi-Thermomechanical

Pulping (CTMP) Manufacturing Base, Sales Area and Its Competitors

Table 115. Pan Pac Forest Products Chemi-Thermomechanical Pulping (CTMP)

**Product Portfolios and Specifications** 

Table 116. Pan Pac Forest Products Chemi-Thermomechanical Pulping (CTMP) Sales

(K MT), Revenue (\$ Million), Price (US\$/MT) and Gross Margin (2018-2023)

Table 117. Pan Pac Forest Products Main Business

Table 118. Pan Pac Forest Products Latest Developments

Table 119. Mayr-Melnhof Karton Basic Information, Chemi-Thermomechanical Pulping

(CTMP) Manufacturing Base, Sales Area and Its Competitors

Table 120. Mayr-Melnhof Karton Chemi-Thermomechanical Pulping (CTMP) Product

Portfolios and Specifications

Table 121. Mayr-Melnhof Karton Chemi-Thermomechanical Pulping (CTMP) Sales (K

MT), Revenue (\$ Million), Price (US\$/MT) and Gross Margin (2018-2023)

Table 122. Mayr-Melnhof Karton Main Business

Table 123. Mayr-Melnhof Karton Latest Developments

Table 124. Winstone Basic Information, Chemi-Thermomechanical Pulping (CTMP)

Manufacturing Base, Sales Area and Its Competitors

Table 125. Winstone Chemi-Thermomechanical Pulping (CTMP) Product Portfolios and **Specifications** 

Table 126. Winstone Chemi-Thermomechanical Pulping (CTMP) Sales (K MT),

Revenue (\$ Million), Price (US\$/MT) and Gross Margin (2018-2023)

Table 127. Winstone Main Business

Table 128. Winstone Latest Developments

Table 129. Valmet Basic Information, Chemi-Thermomechanical Pulping (CTMP)

Manufacturing Base, Sales Area and Its Competitors

Table 130. Valmet Chemi-Thermomechanical Pulping (CTMP) Product Portfolios and

**Specifications** 

Table 131. Valmet Chemi-Thermomechanical Pulping (CTMP) Sales (K MT), Revenue

(\$ Million), Price (US\$/MT) and Gross Margin (2018-2023)



Table 132. Valmet Main Business

Table 133. Valmet Latest Developments

Table 134. Innventia Basic Information, Chemi-Thermomechanical Pulping (CTMP)

Manufacturing Base, Sales Area and Its Competitors

Table 135. Innventia Chemi-Thermomechanical Pulping (CTMP) Product Portfolios and Specifications

Table 136. Innventia Chemi-Thermomechanical Pulping (CTMP) Sales (K MT),

Revenue (\$ Million), Price (US\$/MT) and Gross Margin (2018-2023)

Table 137. Innventia Main Business

Table 138. Innventia Latest Developments

Table 139. Canfor Basic Information, Chemi-Thermomechanical Pulping (CTMP)

Manufacturing Base, Sales Area and Its Competitors

Table 140. Canfor Chemi-Thermomechanical Pulping (CTMP) Product Portfolios and Specifications

Table 141. Canfor Chemi-Thermomechanical Pulping (CTMP) Sales (K MT), Revenue (\$ Million), Price (US\$/MT) and Gross Margin (2018-2023)

Table 142. Canfor Main Business

Table 143. Canfor Latest Developments



### **List Of Figures**

#### LIST OF FIGURES

- Figure 1. Picture of Chemi-Thermomechanical Pulping (CTMP)
- Figure 2. Chemi-Thermomechanical Pulping (CTMP) Report Years Considered
- Figure 3. Research Objectives
- Figure 4. Research Methodology
- Figure 5. Research Process and Data Source
- Figure 6. Global Chemi-Thermomechanical Pulping (CTMP) Sales Growth Rate 2018-2029 (K MT)
- Figure 7. Global Chemi-Thermomechanical Pulping (CTMP) Revenue Growth Rate 2018-2029 (\$ Millions)
- Figure 8. Chemi-Thermomechanical Pulping (CTMP) Sales by Region (2018, 2022 & 2029) & (\$ Millions)
- Figure 9. Product Picture of Hardwood CTMP
- Figure 10. Product Picture of Softwood CTMP
- Figure 11. Product Picture of Others
- Figure 12. Global Chemi-Thermomechanical Pulping (CTMP) Sales Market Share by Type in 2022
- Figure 13. Global Chemi-Thermomechanical Pulping (CTMP) Revenue Market Share by Type (2018-2023)
- Figure 14. Chemi-Thermomechanical Pulping (CTMP) Consumed in Paperboard
- Figure 15. Global Chemi-Thermomechanical Pulping (CTMP) Market: Paperboard (2018-2023) & (K MT)
- Figure 16. Chemi-Thermomechanical Pulping (CTMP) Consumed in Coated and Uncoated Papers
- Figure 17. Global Chemi-Thermomechanical Pulping (CTMP) Market: Coated and Uncoated Papers (2018-2023) & (K MT)
- Figure 18. Chemi-Thermomechanical Pulping (CTMP) Consumed in Tissue and Towel
- Figure 19. Global Chemi-Thermomechanical Pulping (CTMP) Market: Tissue and Towel (2018-2023) & (K MT)
- Figure 20. Chemi-Thermomechanical Pulping (CTMP) Consumed in Others
- Figure 21. Global Chemi-Thermomechanical Pulping (CTMP) Market: Others (2018-2023) & (K MT)
- Figure 22. Global Chemi-Thermomechanical Pulping (CTMP) Sales Market Share by Application (2022)
- Figure 23. Global Chemi-Thermomechanical Pulping (CTMP) Revenue Market Share by Application in 2022



- Figure 24. Chemi-Thermomechanical Pulping (CTMP) Sales Market by Company in 2022 (K MT)
- Figure 25. Global Chemi-Thermomechanical Pulping (CTMP) Sales Market Share by Company in 2022
- Figure 26. Chemi-Thermomechanical Pulping (CTMP) Revenue Market by Company in 2022 (\$ Million)
- Figure 27. Global Chemi-Thermomechanical Pulping (CTMP) Revenue Market Share by Company in 2022
- Figure 28. Global Chemi-Thermomechanical Pulping (CTMP) Sales Market Share by Geographic Region (2018-2023)
- Figure 29. Global Chemi-Thermomechanical Pulping (CTMP) Revenue Market Share by Geographic Region in 2022
- Figure 30. Americas Chemi-Thermomechanical Pulping (CTMP) Sales 2018-2023 (K MT)
- Figure 31. Americas Chemi-Thermomechanical Pulping (CTMP) Revenue 2018-2023 (\$ Millions)
- Figure 32. APAC Chemi-Thermomechanical Pulping (CTMP) Sales 2018-2023 (K MT)
- Figure 33. APAC Chemi-Thermomechanical Pulping (CTMP) Revenue 2018-2023 (\$ Millions)
- Figure 34. Europe Chemi-Thermomechanical Pulping (CTMP) Sales 2018-2023 (K MT)
- Figure 35. Europe Chemi-Thermomechanical Pulping (CTMP) Revenue 2018-2023 (\$ Millions)
- Figure 36. Middle East & Africa Chemi-Thermomechanical Pulping (CTMP) Sales 2018-2023 (K MT)
- Figure 37. Middle East & Africa Chemi-Thermomechanical Pulping (CTMP) Revenue 2018-2023 (\$ Millions)
- Figure 38. Americas Chemi-Thermomechanical Pulping (CTMP) Sales Market Share by Country in 2022
- Figure 39. Americas Chemi-Thermomechanical Pulping (CTMP) Revenue Market Share by Country in 2022
- Figure 40. Americas Chemi-Thermomechanical Pulping (CTMP) Sales Market Share by Type (2018-2023)
- Figure 41. Americas Chemi-Thermomechanical Pulping (CTMP) Sales Market Share by Application (2018-2023)
- Figure 42. United States Chemi-Thermomechanical Pulping (CTMP) Revenue Growth 2018-2023 (\$ Millions)
- Figure 43. Canada Chemi-Thermomechanical Pulping (CTMP) Revenue Growth 2018-2023 (\$ Millions)
- Figure 44. Mexico Chemi-Thermomechanical Pulping (CTMP) Revenue Growth



2018-2023 (\$ Millions)

Figure 45. Brazil Chemi-Thermomechanical Pulping (CTMP) Revenue Growth 2018-2023 (\$ Millions)

Figure 46. APAC Chemi-Thermomechanical Pulping (CTMP) Sales Market Share by Region in 2022

Figure 47. APAC Chemi-Thermomechanical Pulping (CTMP) Revenue Market Share by Regions in 2022

Figure 48. APAC Chemi-Thermomechanical Pulping (CTMP) Sales Market Share by Type (2018-2023)

Figure 49. APAC Chemi-Thermomechanical Pulping (CTMP) Sales Market Share by Application (2018-2023)

Figure 50. China Chemi-Thermomechanical Pulping (CTMP) Revenue Growth 2018-2023 (\$ Millions)

Figure 51. Japan Chemi-Thermomechanical Pulping (CTMP) Revenue Growth 2018-2023 (\$ Millions)

Figure 52. South Korea Chemi-Thermomechanical Pulping (CTMP) Revenue Growth 2018-2023 (\$ Millions)

Figure 53. Southeast Asia Chemi-Thermomechanical Pulping (CTMP) Revenue Growth 2018-2023 (\$ Millions)

Figure 54. India Chemi-Thermomechanical Pulping (CTMP) Revenue Growth 2018-2023 (\$ Millions)

Figure 55. Australia Chemi-Thermomechanical Pulping (CTMP) Revenue Growth 2018-2023 (\$ Millions)

Figure 56. China Taiwan Chemi-Thermomechanical Pulping (CTMP) Revenue Growth 2018-2023 (\$ Millions)

Figure 57. Europe Chemi-Thermomechanical Pulping (CTMP) Sales Market Share by Country in 2022

Figure 58. Europe Chemi-Thermomechanical Pulping (CTMP) Revenue Market Share by Country in 2022

Figure 59. Europe Chemi-Thermomechanical Pulping (CTMP) Sales Market Share by Type (2018-2023)

Figure 60. Europe Chemi-Thermomechanical Pulping (CTMP) Sales Market Share by Application (2018-2023)

Figure 61. Germany Chemi-Thermomechanical Pulping (CTMP) Revenue Growth 2018-2023 (\$ Millions)

Figure 62. France Chemi-Thermomechanical Pulping (CTMP) Revenue Growth 2018-2023 (\$ Millions)

Figure 63. UK Chemi-Thermomechanical Pulping (CTMP) Revenue Growth 2018-2023 (\$ Millions)



Figure 64. Italy Chemi-Thermomechanical Pulping (CTMP) Revenue Growth 2018-2023 (\$ Millions)

Figure 65. Russia Chemi-Thermomechanical Pulping (CTMP) Revenue Growth 2018-2023 (\$ Millions)

Figure 66. Middle East & Africa Chemi-Thermomechanical Pulping (CTMP) Sales Market Share by Country in 2022

Figure 67. Middle East & Africa Chemi-Thermomechanical Pulping (CTMP) Revenue Market Share by Country in 2022

Figure 68. Middle East & Africa Chemi-Thermomechanical Pulping (CTMP) Sales Market Share by Type (2018-2023)

Figure 69. Middle East & Africa Chemi-Thermomechanical Pulping (CTMP) Sales Market Share by Application (2018-2023)

Figure 70. Egypt Chemi-Thermomechanical Pulping (CTMP) Revenue Growth 2018-2023 (\$ Millions)

Figure 71. South Africa Chemi-Thermomechanical Pulping (CTMP) Revenue Growth 2018-2023 (\$ Millions)

Figure 72. Israel Chemi-Thermomechanical Pulping (CTMP) Revenue Growth 2018-2023 (\$ Millions)

Figure 73. Turkey Chemi-Thermomechanical Pulping (CTMP) Revenue Growth 2018-2023 (\$ Millions)

Figure 74. GCC Country Chemi-Thermomechanical Pulping (CTMP) Revenue Growth 2018-2023 (\$ Millions)

Figure 75. Manufacturing Cost Structure Analysis of Chemi-Thermomechanical Pulping (CTMP) in 2022

Figure 76. Manufacturing Process Analysis of Chemi-Thermomechanical Pulping (CTMP)

Figure 77. Industry Chain Structure of Chemi-Thermomechanical Pulping (CTMP)

Figure 78. Channels of Distribution

Figure 79. Global Chemi-Thermomechanical Pulping (CTMP) Sales Market Forecast by Region (2024-2029)

Figure 80. Global Chemi-Thermomechanical Pulping (CTMP) Revenue Market Share Forecast by Region (2024-2029)

Figure 81. Global Chemi-Thermomechanical Pulping (CTMP) Sales Market Share Forecast by Type (2024-2029)

Figure 82. Global Chemi-Thermomechanical Pulping (CTMP) Revenue Market Share Forecast by Type (2024-2029)

Figure 83. Global Chemi-Thermomechanical Pulping (CTMP) Sales Market Share Forecast by Application (2024-2029)

Figure 84. Global Chemi-Thermomechanical Pulping (CTMP) Revenue Market Share



Forecast by Application (2024-2029)



#### I would like to order

Product name: Global Chemi-Thermomechanical Pulping (CTMP) Market Growth 2023-2029

Product link: https://marketpublishers.com/r/GB7C658BBA12EN.html

Price: US\$ 3,660.00 (Single User License / Electronic Delivery)

If you want to order Corporate License or Hard Copy, please, contact our Customer

Service:

info@marketpublishers.com

## **Payment**

To pay by Credit Card (Visa, MasterCard, American Express, PayPal), please, click button on product page <a href="https://marketpublishers.com/r/GB7C658BBA12EN.html">https://marketpublishers.com/r/GB7C658BBA12EN.html</a>

To pay by Wire Transfer, please, fill in your contact details in the form below:

First name:	
Last name:	
Email:	
Company:	
Address:	
City:	
Zip code:	
Country:	
Tel:	
Fax:	
Your message:	
	**All fields are required
	Custumer signature

Please, note that by ordering from marketpublishers.com you are agreeing to our Terms & Conditions at <a href="https://marketpublishers.com/docs/terms.html">https://marketpublishers.com/docs/terms.html</a>

To place an order via fax simply print this form, fill in the information below and fax the completed form to +44 20 7900 3970