

Global Ceramic Disc Cartridges Market Growth 2023-2029

https://marketpublishers.com/r/G9FAF7665BD4EN.html

Date: March 2023

Pages: 115

Price: US\$ 3,660.00 (Single User License)

ID: G9FAF7665BD4EN

Abstracts

The report requires updating with new data and is sent in 48 hours after order is placed.

Ceramic disc cartridges are simply two ceramic discs with holes through them. One disc is fixed in place whilst the other moves with the tap handle. When both discs are in alignment, the water is allowed to flow through the tap. When they are no longer aligned, the water stops.

LPI (LP Information)' newest research report, the "Ceramic Disc Cartridges Industry Forecast" looks at past sales and reviews total world Ceramic Disc Cartridges sales in 2022, providing a comprehensive analysis by region and market sector of projected Ceramic Disc Cartridges sales for 2023 through 2029. With Ceramic Disc Cartridges sales broken down by region, market sector and sub-sector, this report provides a detailed analysis in US\$ millions of the world Ceramic Disc Cartridges industry.

This Insight Report provides a comprehensive analysis of the global Ceramic Disc Cartridges landscape and highlights key trends related to product segmentation, company formation, revenue, and market share, latest development, and M&A activity. This report also analyzes the strategies of leading global companies with a focus on Ceramic Disc Cartridges portfolios and capabilities, market entry strategies, market positions, and geographic footprints, to better understand these firms' unique position in an accelerating global Ceramic Disc Cartridges market.

This Insight Report evaluates the key market trends, drivers, and affecting factors shaping the global outlook for Ceramic Disc Cartridges and breaks down the forecast by type, by application, geography, and market size to highlight emerging pockets of opportunity. With a transparent methodology based on hundreds of bottom-up



qualitative and quantitative market inputs, this study forecast offers a highly nuanced view of the current state and future trajectory in the global Ceramic Disc Cartridges.

The global Ceramic Disc Cartridges market size is projected to grow from US\$ million in 2022 to US\$ million in 2029; it is expected to grow at a CAGR of % from 2023 to 2029.

United States market for Ceramic Disc Cartridges is estimated to increase from US\$ million in 2022 to US\$ million by 2029, at a CAGR of % from 2023 through 2029.

China market for Ceramic Disc Cartridges is estimated to increase from US\$ million in 2022 to US\$ million by 2029, at a CAGR of % from 2023 through 2029.

Europe market for Ceramic Disc Cartridges is estimated to increase from US\$ million in 2022 to US\$ million by 2029, at a CAGR of % from 2023 through 2029.

Global key Ceramic Disc Cartridges players cover Sedal, Kerox, Hydroplast, Cleveland Faucet Group, Geann Industrial, Grohe, Galatron, Quore and Yaoli, etc. In terms of revenue, the global two largest companies occupied for a share nearly % in 2022.

This report presents a comprehensive overview, market shares, and growth opportunities of Ceramic Disc Cartridges market by product type, application, key manufacturers and key regions and countries.

Market Segmentation:

Segmentation by type

Standard Single-lever Cartridges

Joystick Cartridges

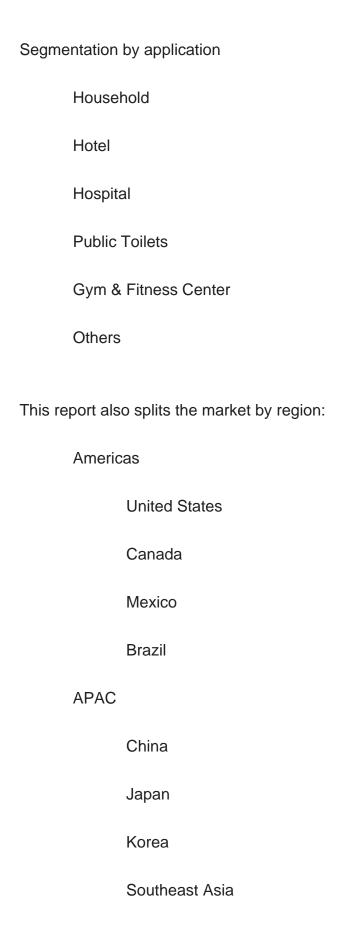
Rotary Cartridges

Diverter Cartridges

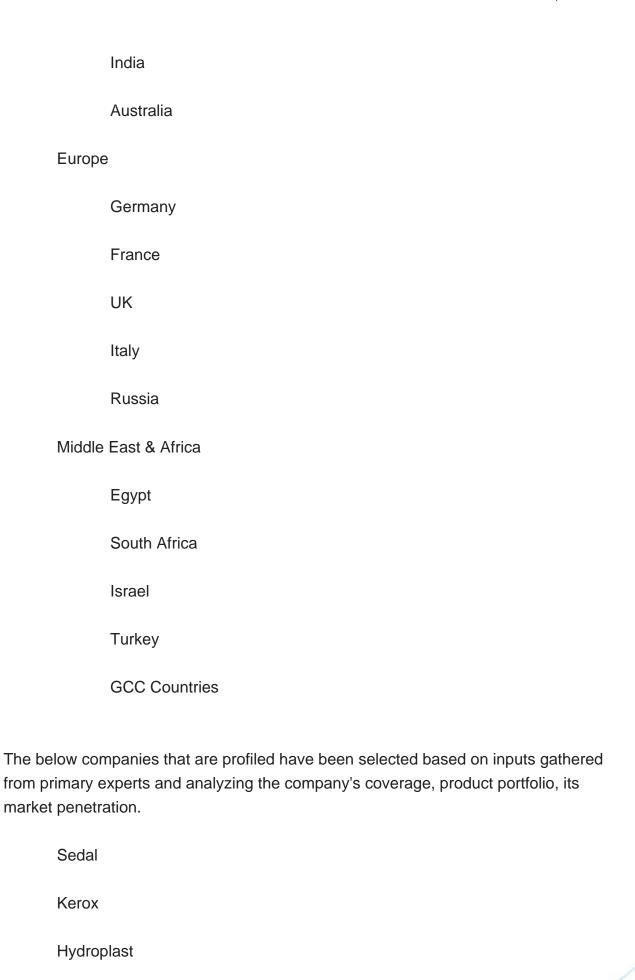
Thermostatic Cartridges

Others

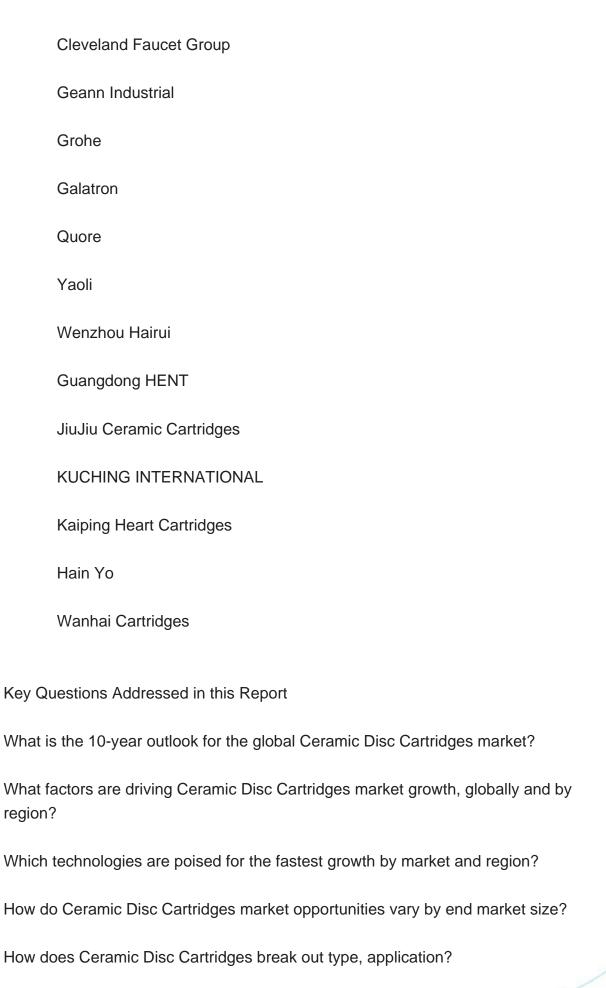














What are the influences of COVID-19 and Russia-Ukraine war?



Contents

1 SCOPE OF THE REPORT

- 1.1 Market Introduction
- 1.2 Years Considered
- 1.3 Research Objectives
- 1.4 Market Research Methodology
- 1.5 Research Process and Data Source
- 1.6 Economic Indicators
- 1.7 Currency Considered
- 1.8 Market Estimation Caveats

2 EXECUTIVE SUMMARY

- 2.1 World Market Overview
 - 2.1.1 Global Ceramic Disc Cartridges Annual Sales 2018-2029
- 2.1.2 World Current & Future Analysis for Ceramic Disc Cartridges by Geographic Region, 2018, 2022 & 2029
- 2.1.3 World Current & Future Analysis for Ceramic Disc Cartridges by Country/Region, 2018, 2022 & 2029
- 2.2 Ceramic Disc Cartridges Segment by Type
 - 2.2.1 Standard Single-lever Cartridges
 - 2.2.2 Joystick Cartridges
 - 2.2.3 Rotary Cartridges
 - 2.2.4 Diverter Cartridges
 - 2.2.5 Thermostatic Cartridges
 - 2.2.6 Others
- 2.3 Ceramic Disc Cartridges Sales by Type
 - 2.3.1 Global Ceramic Disc Cartridges Sales Market Share by Type (2018-2023)
- 2.3.2 Global Ceramic Disc Cartridges Revenue and Market Share by Type (2018-2023)
 - 2.3.3 Global Ceramic Disc Cartridges Sale Price by Type (2018-2023)
- 2.4 Ceramic Disc Cartridges Segment by Application
 - 2.4.1 Household
 - 2.4.2 Hotel
 - 2.4.3 Hospital
 - 2.4.4 Public Toilets
 - 2.4.5 Gym & Fitness Center



- 2.4.6 Others
- 2.5 Ceramic Disc Cartridges Sales by Application
 - 2.5.1 Global Ceramic Disc Cartridges Sale Market Share by Application (2018-2023)
- 2.5.2 Global Ceramic Disc Cartridges Revenue and Market Share by Application (2018-2023)
 - 2.5.3 Global Ceramic Disc Cartridges Sale Price by Application (2018-2023)

3 GLOBAL CERAMIC DISC CARTRIDGES BY COMPANY

- 3.1 Global Ceramic Disc Cartridges Breakdown Data by Company
 - 3.1.1 Global Ceramic Disc Cartridges Annual Sales by Company (2018-2023)
 - 3.1.2 Global Ceramic Disc Cartridges Sales Market Share by Company (2018-2023)
- 3.2 Global Ceramic Disc Cartridges Annual Revenue by Company (2018-2023)
 - 3.2.1 Global Ceramic Disc Cartridges Revenue by Company (2018-2023)
- 3.2.2 Global Ceramic Disc Cartridges Revenue Market Share by Company (2018-2023)
- 3.3 Global Ceramic Disc Cartridges Sale Price by Company
- 3.4 Key Manufacturers Ceramic Disc Cartridges Producing Area Distribution, Sales Area, Product Type
 - 3.4.1 Key Manufacturers Ceramic Disc Cartridges Product Location Distribution
 - 3.4.2 Players Ceramic Disc Cartridges Products Offered
- 3.5 Market Concentration Rate Analysis
 - 3.5.1 Competition Landscape Analysis
- 3.5.2 Concentration Ratio (CR3, CR5 and CR10) & (2018-2023)
- 3.6 New Products and Potential Entrants
- 3.7 Mergers & Acquisitions, Expansion

4 WORLD HISTORIC REVIEW FOR CERAMIC DISC CARTRIDGES BY GEOGRAPHIC REGION

- 4.1 World Historic Ceramic Disc Cartridges Market Size by Geographic Region (2018-2023)
- 4.1.1 Global Ceramic Disc Cartridges Annual Sales by Geographic Region (2018-2023)
- 4.1.2 Global Ceramic Disc Cartridges Annual Revenue by Geographic Region (2018-2023)
- 4.2 World Historic Ceramic Disc Cartridges Market Size by Country/Region (2018-2023)
 - 4.2.1 Global Ceramic Disc Cartridges Annual Sales by Country/Region (2018-2023)
 - 4.2.2 Global Ceramic Disc Cartridges Annual Revenue by Country/Region



(2018-2023)

- 4.3 Americas Ceramic Disc Cartridges Sales Growth
- 4.4 APAC Ceramic Disc Cartridges Sales Growth
- 4.5 Europe Ceramic Disc Cartridges Sales Growth
- 4.6 Middle East & Africa Ceramic Disc Cartridges Sales Growth

5 AMERICAS

- 5.1 Americas Ceramic Disc Cartridges Sales by Country
 - 5.1.1 Americas Ceramic Disc Cartridges Sales by Country (2018-2023)
 - 5.1.2 Americas Ceramic Disc Cartridges Revenue by Country (2018-2023)
- 5.2 Americas Ceramic Disc Cartridges Sales by Type
- 5.3 Americas Ceramic Disc Cartridges Sales by Application
- 5.4 United States
- 5.5 Canada
- 5.6 Mexico
- 5.7 Brazil

6 APAC

- 6.1 APAC Ceramic Disc Cartridges Sales by Region
 - 6.1.1 APAC Ceramic Disc Cartridges Sales by Region (2018-2023)
 - 6.1.2 APAC Ceramic Disc Cartridges Revenue by Region (2018-2023)
- 6.2 APAC Ceramic Disc Cartridges Sales by Type
- 6.3 APAC Ceramic Disc Cartridges Sales by Application
- 6.4 China
- 6.5 Japan
- 6.6 South Korea
- 6.7 Southeast Asia
- 6.8 India
- 6.9 Australia
- 6.10 China Taiwan

7 EUROPE

- 7.1 Europe Ceramic Disc Cartridges by Country
 - 7.1.1 Europe Ceramic Disc Cartridges Sales by Country (2018-2023)
 - 7.1.2 Europe Ceramic Disc Cartridges Revenue by Country (2018-2023)
- 7.2 Europe Ceramic Disc Cartridges Sales by Type



- 7.3 Europe Ceramic Disc Cartridges Sales by Application
- 7.4 Germany
- 7.5 France
- 7.6 UK
- 7.7 Italy
- 7.8 Russia

8 MIDDLE EAST & AFRICA

- 8.1 Middle East & Africa Ceramic Disc Cartridges by Country
 - 8.1.1 Middle East & Africa Ceramic Disc Cartridges Sales by Country (2018-2023)
- 8.1.2 Middle East & Africa Ceramic Disc Cartridges Revenue by Country (2018-2023)
- 8.2 Middle East & Africa Ceramic Disc Cartridges Sales by Type
- 8.3 Middle East & Africa Ceramic Disc Cartridges Sales by Application
- 8.4 Egypt
- 8.5 South Africa
- 8.6 Israel
- 8.7 Turkey
- 8.8 GCC Countries

9 MARKET DRIVERS, CHALLENGES AND TRENDS

- 9.1 Market Drivers & Growth Opportunities
- 9.2 Market Challenges & Risks
- 9.3 Industry Trends

10 MANUFACTURING COST STRUCTURE ANALYSIS

- 10.1 Raw Material and Suppliers
- 10.2 Manufacturing Cost Structure Analysis of Ceramic Disc Cartridges
- 10.3 Manufacturing Process Analysis of Ceramic Disc Cartridges
- 10.4 Industry Chain Structure of Ceramic Disc Cartridges

11 MARKETING, DISTRIBUTORS AND CUSTOMER

- 11.1 Sales Channel
 - 11.1.1 Direct Channels
 - 11.1.2 Indirect Channels
- 11.2 Ceramic Disc Cartridges Distributors



11.3 Ceramic Disc Cartridges Customer

12 WORLD FORECAST REVIEW FOR CERAMIC DISC CARTRIDGES BY GEOGRAPHIC REGION

- 12.1 Global Ceramic Disc Cartridges Market Size Forecast by Region
 - 12.1.1 Global Ceramic Disc Cartridges Forecast by Region (2024-2029)
- 12.1.2 Global Ceramic Disc Cartridges Annual Revenue Forecast by Region (2024-2029)
- 12.2 Americas Forecast by Country
- 12.3 APAC Forecast by Region
- 12.4 Europe Forecast by Country
- 12.5 Middle East & Africa Forecast by Country
- 12.6 Global Ceramic Disc Cartridges Forecast by Type
- 12.7 Global Ceramic Disc Cartridges Forecast by Application

13 KEY PLAYERS ANALYSIS

- 13.1 Sedal
 - 13.1.1 Sedal Company Information
 - 13.1.2 Sedal Ceramic Disc Cartridges Product Portfolios and Specifications
- 13.1.3 Sedal Ceramic Disc Cartridges Sales, Revenue, Price and Gross Margin (2018-2023)
 - 13.1.4 Sedal Main Business Overview
 - 13.1.5 Sedal Latest Developments
- 13.2 Kerox
 - 13.2.1 Kerox Company Information
 - 13.2.2 Kerox Ceramic Disc Cartridges Product Portfolios and Specifications
- 13.2.3 Kerox Ceramic Disc Cartridges Sales, Revenue, Price and Gross Margin (2018-2023)
 - 13.2.4 Kerox Main Business Overview
 - 13.2.5 Kerox Latest Developments
- 13.3 Hydroplast
 - 13.3.1 Hydroplast Company Information
 - 13.3.2 Hydroplast Ceramic Disc Cartridges Product Portfolios and Specifications
- 13.3.3 Hydroplast Ceramic Disc Cartridges Sales, Revenue, Price and Gross Margin (2018-2023)
 - 13.3.4 Hydroplast Main Business Overview
 - 13.3.5 Hydroplast Latest Developments



- 13.4 Cleveland Faucet Group
 - 13.4.1 Cleveland Faucet Group Company Information
- 13.4.2 Cleveland Faucet Group Ceramic Disc Cartridges Product Portfolios and Specifications
- 13.4.3 Cleveland Faucet Group Ceramic Disc Cartridges Sales, Revenue, Price and Gross Margin (2018-2023)
 - 13.4.4 Cleveland Faucet Group Main Business Overview
 - 13.4.5 Cleveland Faucet Group Latest Developments
- 13.5 Geann Industrial
 - 13.5.1 Geann Industrial Company Information
 - 13.5.2 Geann Industrial Ceramic Disc Cartridges Product Portfolios and Specifications
- 13.5.3 Geann Industrial Ceramic Disc Cartridges Sales, Revenue, Price and Gross Margin (2018-2023)
 - 13.5.4 Geann Industrial Main Business Overview
 - 13.5.5 Geann Industrial Latest Developments
- 13.6 Grohe
 - 13.6.1 Grohe Company Information
 - 13.6.2 Grohe Ceramic Disc Cartridges Product Portfolios and Specifications
- 13.6.3 Grohe Ceramic Disc Cartridges Sales, Revenue, Price and Gross Margin (2018-2023)
 - 13.6.4 Grohe Main Business Overview
 - 13.6.5 Grohe Latest Developments
- 13.7 Galatron
 - 13.7.1 Galatron Company Information
 - 13.7.2 Galatron Ceramic Disc Cartridges Product Portfolios and Specifications
- 13.7.3 Galatron Ceramic Disc Cartridges Sales, Revenue, Price and Gross Margin (2018-2023)
 - 13.7.4 Galatron Main Business Overview
 - 13.7.5 Galatron Latest Developments
- 13.8 Quore
 - 13.8.1 Quore Company Information
 - 13.8.2 Quore Ceramic Disc Cartridges Product Portfolios and Specifications
- 13.8.3 Quore Ceramic Disc Cartridges Sales, Revenue, Price and Gross Margin (2018-2023)
 - 13.8.4 Quore Main Business Overview
 - 13.8.5 Quore Latest Developments
- 13.9 Yaoli
 - 13.9.1 Yaoli Company Information
 - 13.9.2 Yaoli Ceramic Disc Cartridges Product Portfolios and Specifications



- 13.9.3 Yaoli Ceramic Disc Cartridges Sales, Revenue, Price and Gross Margin (2018-2023)
 - 13.9.4 Yaoli Main Business Overview
 - 13.9.5 Yaoli Latest Developments
- 13.10 Wenzhou Hairui
- 13.10.1 Wenzhou Hairui Company Information
- 13.10.2 Wenzhou Hairui Ceramic Disc Cartridges Product Portfolios and Specifications
- 13.10.3 Wenzhou Hairui Ceramic Disc Cartridges Sales, Revenue, Price and Gross Margin (2018-2023)
 - 13.10.4 Wenzhou Hairui Main Business Overview
 - 13.10.5 Wenzhou Hairui Latest Developments
- 13.11 Guangdong HENT
 - 13.11.1 Guangdong HENT Company Information
- 13.11.2 Guangdong HENT Ceramic Disc Cartridges Product Portfolios and Specifications
- 13.11.3 Guangdong HENT Ceramic Disc Cartridges Sales, Revenue, Price and Gross Margin (2018-2023)
 - 13.11.4 Guangdong HENT Main Business Overview
 - 13.11.5 Guangdong HENT Latest Developments
- 13.12 JiuJiu Ceramic Cartridges
 - 13.12.1 JiuJiu Ceramic Cartridges Company Information
- 13.12.2 JiuJiu Ceramic Cartridges Ceramic Disc Cartridges Product Portfolios and Specifications
- 13.12.3 JiuJiu Ceramic Cartridges Ceramic Disc Cartridges Sales, Revenue, Price and Gross Margin (2018-2023)
 - 13.12.4 JiuJiu Ceramic Cartridges Main Business Overview
 - 13.12.5 JiuJiu Ceramic Cartridges Latest Developments
- 13.13 KUCHING INTERNATIONAL
 - 13.13.1 KUCHING INTERNATIONAL Company Information
- 13.13.2 KUCHING INTERNATIONAL Ceramic Disc Cartridges Product Portfolios and Specifications
- 13.13.3 KUCHING INTERNATIONAL Ceramic Disc Cartridges Sales, Revenue, Price and Gross Margin (2018-2023)
 - 13.13.4 KUCHING INTERNATIONAL Main Business Overview
 - 13.13.5 KUCHING INTERNATIONAL Latest Developments
- 13.14 Kaiping Heart Cartridges
 - 13.14.1 Kaiping Heart Cartridges Company Information
- 13.14.2 Kaiping Heart Cartridges Ceramic Disc Cartridges Product Portfolios and Specifications



- 13.14.3 Kaiping Heart Cartridges Ceramic Disc Cartridges Sales, Revenue, Price and Gross Margin (2018-2023)
 - 13.14.4 Kaiping Heart Cartridges Main Business Overview
 - 13.14.5 Kaiping Heart Cartridges Latest Developments
- 13.15 Hain Yo
 - 13.15.1 Hain Yo Company Information
 - 13.15.2 Hain Yo Ceramic Disc Cartridges Product Portfolios and Specifications
- 13.15.3 Hain Yo Ceramic Disc Cartridges Sales, Revenue, Price and Gross Margin (2018-2023)
 - 13.15.4 Hain Yo Main Business Overview
 - 13.15.5 Hain Yo Latest Developments
- 13.16 Wanhai Cartridges
 - 13.16.1 Wanhai Cartridges Company Information
- 13.16.2 Wanhai Cartridges Ceramic Disc Cartridges Product Portfolios and Specifications
- 13.16.3 Wanhai Cartridges Ceramic Disc Cartridges Sales, Revenue, Price and Gross Margin (2018-2023)
 - 13.16.4 Wanhai Cartridges Main Business Overview
 - 13.16.5 Wanhai Cartridges Latest Developments

14 RESEARCH FINDINGS AND CONCLUSION



List Of Tables

LIST OF TABLES

- Table 1. Ceramic Disc Cartridges Annual Sales CAGR by Geographic Region (2018, 2022 & 2029) & (\$ millions)
- Table 2. Ceramic Disc Cartridges Annual Sales CAGR by Country/Region (2018, 2022 & 2029) & (\$ millions)
- Table 3. Major Players of Standard Single-lever Cartridges
- Table 4. Major Players of Joystick Cartridges
- Table 5. Major Players of Rotary Cartridges
- Table 6. Major Players of Diverter Cartridges
- Table 7. Major Players of Thermostatic Cartridges
- Table 8. Major Players of Others
- Table 9. Global Ceramic Disc Cartridges Sales by Type (2018-2023) & (K Units)
- Table 10. Global Ceramic Disc Cartridges Sales Market Share by Type (2018-2023)
- Table 11. Global Ceramic Disc Cartridges Revenue by Type (2018-2023) & (\$ million)
- Table 12. Global Ceramic Disc Cartridges Revenue Market Share by Type (2018-2023)
- Table 13. Global Ceramic Disc Cartridges Sale Price by Type (2018-2023) & (USD/Unit)
- Table 14. Global Ceramic Disc Cartridges Sales by Application (2018-2023) & (K Units)
- Table 15. Global Ceramic Disc Cartridges Sales Market Share by Application (2018-2023)
- Table 16. Global Ceramic Disc Cartridges Revenue by Application (2018-2023)
- Table 17. Global Ceramic Disc Cartridges Revenue Market Share by Application (2018-2023)
- Table 18. Global Ceramic Disc Cartridges Sale Price by Application (2018-2023) & (USD/Unit)
- Table 19. Global Ceramic Disc Cartridges Sales by Company (2018-2023) & (K Units)
- Table 20. Global Ceramic Disc Cartridges Sales Market Share by Company (2018-2023)
- Table 21. Global Ceramic Disc Cartridges Revenue by Company (2018-2023) (\$ Millions)
- Table 22. Global Ceramic Disc Cartridges Revenue Market Share by Company (2018-2023)
- Table 23. Global Ceramic Disc Cartridges Sale Price by Company (2018-2023) & (USD/Unit)
- Table 24. Key Manufacturers Ceramic Disc Cartridges Producing Area Distribution and Sales Area
- Table 25. Players Ceramic Disc Cartridges Products Offered



- Table 26. Ceramic Disc Cartridges Concentration Ratio (CR3, CR5 and CR10) & (2018-2023)
- Table 27. New Products and Potential Entrants
- Table 28. Mergers & Acquisitions, Expansion
- Table 29. Global Ceramic Disc Cartridges Sales by Geographic Region (2018-2023) & (K Units)
- Table 30. Global Ceramic Disc Cartridges Sales Market Share Geographic Region (2018-2023)
- Table 31. Global Ceramic Disc Cartridges Revenue by Geographic Region (2018-2023) & (\$ millions)
- Table 32. Global Ceramic Disc Cartridges Revenue Market Share by Geographic Region (2018-2023)
- Table 33. Global Ceramic Disc Cartridges Sales by Country/Region (2018-2023) & (K Units)
- Table 34. Global Ceramic Disc Cartridges Sales Market Share by Country/Region (2018-2023)
- Table 35. Global Ceramic Disc Cartridges Revenue by Country/Region (2018-2023) & (\$ millions)
- Table 36. Global Ceramic Disc Cartridges Revenue Market Share by Country/Region (2018-2023)
- Table 37. Americas Ceramic Disc Cartridges Sales by Country (2018-2023) & (K Units)
- Table 38. Americas Ceramic Disc Cartridges Sales Market Share by Country (2018-2023)
- Table 39. Americas Ceramic Disc Cartridges Revenue by Country (2018-2023) & (\$ Millions)
- Table 40. Americas Ceramic Disc Cartridges Revenue Market Share by Country (2018-2023)
- Table 41. Americas Ceramic Disc Cartridges Sales by Type (2018-2023) & (K Units)
- Table 42. Americas Ceramic Disc Cartridges Sales by Application (2018-2023) & (K Units)
- Table 43. APAC Ceramic Disc Cartridges Sales by Region (2018-2023) & (K Units)
- Table 44. APAC Ceramic Disc Cartridges Sales Market Share by Region (2018-2023)
- Table 45. APAC Ceramic Disc Cartridges Revenue by Region (2018-2023) & (\$ Millions)
- Table 46. APAC Ceramic Disc Cartridges Revenue Market Share by Region (2018-2023)
- Table 47. APAC Ceramic Disc Cartridges Sales by Type (2018-2023) & (K Units)
- Table 48. APAC Ceramic Disc Cartridges Sales by Application (2018-2023) & (K Units)
- Table 49. Europe Ceramic Disc Cartridges Sales by Country (2018-2023) & (K Units)



- Table 50. Europe Ceramic Disc Cartridges Sales Market Share by Country (2018-2023)
- Table 51. Europe Ceramic Disc Cartridges Revenue by Country (2018-2023) & (\$ Millions)
- Table 52. Europe Ceramic Disc Cartridges Revenue Market Share by Country (2018-2023)
- Table 53. Europe Ceramic Disc Cartridges Sales by Type (2018-2023) & (K Units)
- Table 54. Europe Ceramic Disc Cartridges Sales by Application (2018-2023) & (K Units)
- Table 55. Middle East & Africa Ceramic Disc Cartridges Sales by Country (2018-2023) & (K Units)
- Table 56. Middle East & Africa Ceramic Disc Cartridges Sales Market Share by Country (2018-2023)
- Table 57. Middle East & Africa Ceramic Disc Cartridges Revenue by Country (2018-2023) & (\$ Millions)
- Table 58. Middle East & Africa Ceramic Disc Cartridges Revenue Market Share by Country (2018-2023)
- Table 59. Middle East & Africa Ceramic Disc Cartridges Sales by Type (2018-2023) & (K Units)
- Table 60. Middle East & Africa Ceramic Disc Cartridges Sales by Application (2018-2023) & (K Units)
- Table 61. Key Market Drivers & Growth Opportunities of Ceramic Disc Cartridges
- Table 62. Key Market Challenges & Risks of Ceramic Disc Cartridges
- Table 63. Key Industry Trends of Ceramic Disc Cartridges
- Table 64. Ceramic Disc Cartridges Raw Material
- Table 65. Key Suppliers of Raw Materials
- Table 66. Ceramic Disc Cartridges Distributors List
- Table 67. Ceramic Disc Cartridges Customer List
- Table 68. Global Ceramic Disc Cartridges Sales Forecast by Region (2024-2029) & (K Units)
- Table 69. Global Ceramic Disc Cartridges Revenue Forecast by Region (2024-2029) & (\$ millions)
- Table 70. Americas Ceramic Disc Cartridges Sales Forecast by Country (2024-2029) & (K Units)
- Table 71. Americas Ceramic Disc Cartridges Revenue Forecast by Country (2024-2029) & (\$ millions)
- Table 72. APAC Ceramic Disc Cartridges Sales Forecast by Region (2024-2029) & (K Units)
- Table 73. APAC Ceramic Disc Cartridges Revenue Forecast by Region (2024-2029) & (\$ millions)
- Table 74. Europe Ceramic Disc Cartridges Sales Forecast by Country (2024-2029) & (K



Units)

Table 75. Europe Ceramic Disc Cartridges Revenue Forecast by Country (2024-2029) & (\$ millions)

Table 76. Middle East & Africa Ceramic Disc Cartridges Sales Forecast by Country (2024-2029) & (K Units)

Table 77. Middle East & Africa Ceramic Disc Cartridges Revenue Forecast by Country (2024-2029) & (\$ millions)

Table 78. Global Ceramic Disc Cartridges Sales Forecast by Type (2024-2029) & (K Units)

Table 79. Global Ceramic Disc Cartridges Revenue Forecast by Type (2024-2029) & (\$ Millions)

Table 80. Global Ceramic Disc Cartridges Sales Forecast by Application (2024-2029) & (K Units)

Table 81. Global Ceramic Disc Cartridges Revenue Forecast by Application (2024-2029) & (\$ Millions)

Table 82. Sedal Basic Information, Ceramic Disc Cartridges Manufacturing Base, Sales Area and Its Competitors

Table 83. Sedal Ceramic Disc Cartridges Product Portfolios and Specifications

Table 84. Sedal Ceramic Disc Cartridges Sales (K Units), Revenue (\$ Million), Price (USD/Unit) and Gross Margin (2018-2023)

Table 85. Sedal Main Business

Table 86. Sedal Latest Developments

Table 87. Kerox Basic Information, Ceramic Disc Cartridges Manufacturing Base, Sales Area and Its Competitors

Table 88. Kerox Ceramic Disc Cartridges Product Portfolios and Specifications

Table 89. Kerox Ceramic Disc Cartridges Sales (K Units), Revenue (\$ Million), Price (USD/Unit) and Gross Margin (2018-2023)

Table 90. Kerox Main Business

Table 91. Kerox Latest Developments

Table 92. Hydroplast Basic Information, Ceramic Disc Cartridges Manufacturing Base, Sales Area and Its Competitors

Table 93. Hydroplast Ceramic Disc Cartridges Product Portfolios and Specifications

Table 94. Hydroplast Ceramic Disc Cartridges Sales (K Units), Revenue (\$ Million),

Price (USD/Unit) and Gross Margin (2018-2023)

Table 95. Hydroplast Main Business

Table 96. Hydroplast Latest Developments

Table 97. Cleveland Faucet Group Basic Information, Ceramic Disc Cartridges

Manufacturing Base, Sales Area and Its Competitors

Table 98. Cleveland Faucet Group Ceramic Disc Cartridges Product Portfolios and



Specifications

Table 99. Cleveland Faucet Group Ceramic Disc Cartridges Sales (K Units), Revenue (\$ Million), Price (USD/Unit) and Gross Margin (2018-2023)

Table 100. Cleveland Faucet Group Main Business

Table 101. Cleveland Faucet Group Latest Developments

Table 102. Geann Industrial Basic Information, Ceramic Disc Cartridges Manufacturing Base, Sales Area and Its Competitors

Table 103. Geann Industrial Ceramic Disc Cartridges Product Portfolios and Specifications

Table 104. Geann Industrial Ceramic Disc Cartridges Sales (K Units), Revenue (\$ Million), Price (USD/Unit) and Gross Margin (2018-2023)

Table 105. Geann Industrial Main Business

Table 106. Geann Industrial Latest Developments

Table 107. Grohe Basic Information, Ceramic Disc Cartridges Manufacturing Base,

Sales Area and Its Competitors

Table 108. Grohe Ceramic Disc Cartridges Product Portfolios and Specifications

Table 109. Grohe Ceramic Disc Cartridges Sales (K Units), Revenue (\$ Million), Price (USD/Unit) and Gross Margin (2018-2023)

Table 110. Grohe Main Business

Table 111. Grohe Latest Developments

Table 112. Galatron Basic Information, Ceramic Disc Cartridges Manufacturing Base,

Sales Area and Its Competitors

Table 113. Galatron Ceramic Disc Cartridges Product Portfolios and Specifications

Table 114. Galatron Ceramic Disc Cartridges Sales (K Units), Revenue (\$ Million), Price (USD/Unit) and Gross Margin (2018-2023)

Table 115. Galatron Main Business

Table 116. Galatron Latest Developments

Table 117. Quore Basic Information, Ceramic Disc Cartridges Manufacturing Base,

Sales Area and Its Competitors

Table 118. Quore Ceramic Disc Cartridges Product Portfolios and Specifications

Table 119. Quore Ceramic Disc Cartridges Sales (K Units), Revenue (\$ Million), Price (USD/Unit) and Gross Margin (2018-2023)

Table 120. Quore Main Business

Table 121. Quore Latest Developments

Table 122. Yaoli Basic Information, Ceramic Disc Cartridges Manufacturing Base, Sales Area and Its Competitors

Table 123. Yaoli Ceramic Disc Cartridges Product Portfolios and Specifications

Table 124. Yaoli Ceramic Disc Cartridges Sales (K Units), Revenue (\$ Million), Price (USD/Unit) and Gross Margin (2018-2023)



Table 125. Yaoli Main Business

Table 126. Yaoli Latest Developments

Table 127. Wenzhou Hairui Basic Information, Ceramic Disc Cartridges Manufacturing

Base, Sales Area and Its Competitors

Table 128. Wenzhou Hairui Ceramic Disc Cartridges Product Portfolios and Specifications

Table 129. Wenzhou Hairui Ceramic Disc Cartridges Sales (K Units), Revenue (\$

Million), Price (USD/Unit) and Gross Margin (2018-2023)

Table 130. Wenzhou Hairui Main Business

Table 131. Wenzhou Hairui Latest Developments

Table 132. Guangdong HENT Basic Information, Ceramic Disc Cartridges

Manufacturing Base, Sales Area and Its Competitors

Table 133. Guangdong HENT Ceramic Disc Cartridges Product Portfolios and Specifications

Table 134. Guangdong HENT Ceramic Disc Cartridges Sales (K Units), Revenue (\$

Million), Price (USD/Unit) and Gross Margin (2018-2023)

Table 135. Guangdong HENT Main Business

Table 136. Guangdong HENT Latest Developments

Table 137. JiuJiu Ceramic Cartridges Basic Information, Ceramic Disc Cartridges

Manufacturing Base, Sales Area and Its Competitors

Table 138. JiuJiu Ceramic Cartridges Ceramic Disc Cartridges Product Portfolios and Specifications

Table 139. JiuJiu Ceramic Cartridges Ceramic Disc Cartridges Sales (K Units),

Revenue (\$ Million), Price (USD/Unit) and Gross Margin (2018-2023)

Table 140. JiuJiu Ceramic Cartridges Main Business

Table 141. JiuJiu Ceramic Cartridges Latest Developments

Table 142. KUCHING INTERNATIONAL Basic Information, Ceramic Disc Cartridges

Manufacturing Base, Sales Area and Its Competitors

Table 143. KUCHING INTERNATIONAL Ceramic Disc Cartridges Product Portfolios and Specifications

Table 144. KUCHING INTERNATIONAL Ceramic Disc Cartridges Sales (K Units),

Revenue (\$ Million), Price (USD/Unit) and Gross Margin (2018-2023)

Table 145. KUCHING INTERNATIONAL Main Business

Table 146. KUCHING INTERNATIONAL Latest Developments

Table 147. Kaiping Heart Cartridges Basic Information, Ceramic Disc Cartridges

Manufacturing Base, Sales Area and Its Competitors

Table 148. Kaiping Heart Cartridges Ceramic Disc Cartridges Product Portfolios and Specifications

Table 149. Kaiping Heart Cartridges Ceramic Disc Cartridges Sales (K Units), Revenue



(\$ Million), Price (USD/Unit) and Gross Margin (2018-2023)

Table 150. Kaiping Heart Cartridges Main Business

Table 151. Kaiping Heart Cartridges Latest Developments

Table 152. Hain Yo Basic Information, Ceramic Disc Cartridges Manufacturing Base,

Sales Area and Its Competitors

Table 153. Hain Yo Ceramic Disc Cartridges Product Portfolios and Specifications

Table 154. Hain Yo Ceramic Disc Cartridges Sales (K Units), Revenue (\$ Million), Price (USD/Unit) and Gross Margin (2018-2023)

Table 155. Hain Yo Main Business

Table 156. Hain Yo Latest Developments

Table 157. Wanhai Cartridges Basic Information, Ceramic Disc Cartridges

Manufacturing Base, Sales Area and Its Competitors

Table 158. Wanhai Cartridges Ceramic Disc Cartridges Product Portfolios and Specifications

Table 159. Wanhai Cartridges Ceramic Disc Cartridges Sales (K Units), Revenue (\$

Million), Price (USD/Unit) and Gross Margin (2018-2023)

Table 160. Wanhai Cartridges Main Business

Table 161. Wanhai Cartridges Latest Developments



List Of Figures

LIST OF FIGURES

- Figure 1. Picture of Ceramic Disc Cartridges
- Figure 2. Ceramic Disc Cartridges Report Years Considered
- Figure 3. Research Objectives
- Figure 4. Research Methodology
- Figure 5. Research Process and Data Source
- Figure 6. Global Ceramic Disc Cartridges Sales Growth Rate 2018-2029 (K Units)
- Figure 7. Global Ceramic Disc Cartridges Revenue Growth Rate 2018-2029 (\$ Millions)
- Figure 8. Ceramic Disc Cartridges Sales by Region (2018, 2022 & 2029) & (\$ Millions)
- Figure 9. Product Picture of Standard Single-lever Cartridges
- Figure 10. Product Picture of Joystick Cartridges
- Figure 11. Product Picture of Rotary Cartridges
- Figure 12. Product Picture of Diverter Cartridges
- Figure 13. Product Picture of Thermostatic Cartridges
- Figure 14. Product Picture of Others
- Figure 15. Global Ceramic Disc Cartridges Sales Market Share by Type in 2022
- Figure 16. Global Ceramic Disc Cartridges Revenue Market Share by Type (2018-2023)
- Figure 17. Ceramic Disc Cartridges Consumed in Household
- Figure 18. Global Ceramic Disc Cartridges Market: Household (2018-2023) & (K Units)
- Figure 19. Ceramic Disc Cartridges Consumed in Hotel
- Figure 20. Global Ceramic Disc Cartridges Market: Hotel (2018-2023) & (K Units)
- Figure 21. Ceramic Disc Cartridges Consumed in Hospital
- Figure 22. Global Ceramic Disc Cartridges Market: Hospital (2018-2023) & (K Units)
- Figure 23. Ceramic Disc Cartridges Consumed in Public Toilets
- Figure 24. Global Ceramic Disc Cartridges Market: Public Toilets (2018-2023) & (K Units)
- Figure 25. Ceramic Disc Cartridges Consumed in Gym & Fitness Center
- Figure 26. Global Ceramic Disc Cartridges Market: Gym & Fitness Center (2018-2023) & (K Units)
- Figure 27. Ceramic Disc Cartridges Consumed in Others
- Figure 28. Global Ceramic Disc Cartridges Market: Others (2018-2023) & (K Units)
- Figure 29. Global Ceramic Disc Cartridges Sales Market Share by Application (2022)
- Figure 30. Global Ceramic Disc Cartridges Revenue Market Share by Application in 2022
- Figure 31. Ceramic Disc Cartridges Sales Market by Company in 2022 (K Units)
- Figure 32. Global Ceramic Disc Cartridges Sales Market Share by Company in 2022



- Figure 33. Ceramic Disc Cartridges Revenue Market by Company in 2022 (\$ Million)
- Figure 34. Global Ceramic Disc Cartridges Revenue Market Share by Company in 2022
- Figure 35. Global Ceramic Disc Cartridges Sales Market Share by Geographic Region (2018-2023)
- Figure 36. Global Ceramic Disc Cartridges Revenue Market Share by Geographic Region in 2022
- Figure 37. Americas Ceramic Disc Cartridges Sales 2018-2023 (K Units)
- Figure 38. Americas Ceramic Disc Cartridges Revenue 2018-2023 (\$ Millions)
- Figure 39. APAC Ceramic Disc Cartridges Sales 2018-2023 (K Units)
- Figure 40. APAC Ceramic Disc Cartridges Revenue 2018-2023 (\$ Millions)
- Figure 41. Europe Ceramic Disc Cartridges Sales 2018-2023 (K Units)
- Figure 42. Europe Ceramic Disc Cartridges Revenue 2018-2023 (\$ Millions)
- Figure 43. Middle East & Africa Ceramic Disc Cartridges Sales 2018-2023 (K Units)
- Figure 44. Middle East & Africa Ceramic Disc Cartridges Revenue 2018-2023 (\$ Millions)
- Figure 45. Americas Ceramic Disc Cartridges Sales Market Share by Country in 2022
- Figure 46. Americas Ceramic Disc Cartridges Revenue Market Share by Country in 2022
- Figure 47. Americas Ceramic Disc Cartridges Sales Market Share by Type (2018-2023)
- Figure 48. Americas Ceramic Disc Cartridges Sales Market Share by Application (2018-2023)
- Figure 49. United States Ceramic Disc Cartridges Revenue Growth 2018-2023 (\$ Millions)
- Figure 50. Canada Ceramic Disc Cartridges Revenue Growth 2018-2023 (\$ Millions)
- Figure 51. Mexico Ceramic Disc Cartridges Revenue Growth 2018-2023 (\$ Millions)
- Figure 52. Brazil Ceramic Disc Cartridges Revenue Growth 2018-2023 (\$ Millions)
- Figure 53. APAC Ceramic Disc Cartridges Sales Market Share by Region in 2022
- Figure 54. APAC Ceramic Disc Cartridges Revenue Market Share by Regions in 2022
- Figure 55. APAC Ceramic Disc Cartridges Sales Market Share by Type (2018-2023)
- Figure 56. APAC Ceramic Disc Cartridges Sales Market Share by Application (2018-2023)
- Figure 57. China Ceramic Disc Cartridges Revenue Growth 2018-2023 (\$ Millions)
- Figure 58. Japan Ceramic Disc Cartridges Revenue Growth 2018-2023 (\$ Millions)
- Figure 59. South Korea Ceramic Disc Cartridges Revenue Growth 2018-2023 (\$ Millions)
- Figure 60. Southeast Asia Ceramic Disc Cartridges Revenue Growth 2018-2023 (\$ Millions)
- Figure 61. India Ceramic Disc Cartridges Revenue Growth 2018-2023 (\$ Millions)
- Figure 62. Australia Ceramic Disc Cartridges Revenue Growth 2018-2023 (\$ Millions)



- Figure 63. China Taiwan Ceramic Disc Cartridges Revenue Growth 2018-2023 (\$ Millions)
- Figure 64. Europe Ceramic Disc Cartridges Sales Market Share by Country in 2022
- Figure 65. Europe Ceramic Disc Cartridges Revenue Market Share by Country in 2022
- Figure 66. Europe Ceramic Disc Cartridges Sales Market Share by Type (2018-2023)
- Figure 67. Europe Ceramic Disc Cartridges Sales Market Share by Application (2018-2023)
- Figure 68. Germany Ceramic Disc Cartridges Revenue Growth 2018-2023 (\$ Millions)
- Figure 69. France Ceramic Disc Cartridges Revenue Growth 2018-2023 (\$ Millions)
- Figure 70. UK Ceramic Disc Cartridges Revenue Growth 2018-2023 (\$ Millions)
- Figure 71. Italy Ceramic Disc Cartridges Revenue Growth 2018-2023 (\$ Millions)
- Figure 72. Russia Ceramic Disc Cartridges Revenue Growth 2018-2023 (\$ Millions)
- Figure 73. Middle East & Africa Ceramic Disc Cartridges Sales Market Share by Country in 2022
- Figure 74. Middle East & Africa Ceramic Disc Cartridges Revenue Market Share by Country in 2022
- Figure 75. Middle East & Africa Ceramic Disc Cartridges Sales Market Share by Type (2018-2023)
- Figure 76. Middle East & Africa Ceramic Disc Cartridges Sales Market Share by Application (2018-2023)
- Figure 77. Egypt Ceramic Disc Cartridges Revenue Growth 2018-2023 (\$ Millions)
- Figure 78. South Africa Ceramic Disc Cartridges Revenue Growth 2018-2023 (\$ Millions)
- Figure 79. Israel Ceramic Disc Cartridges Revenue Growth 2018-2023 (\$ Millions)
- Figure 80. Turkey Ceramic Disc Cartridges Revenue Growth 2018-2023 (\$ Millions)
- Figure 81. GCC Country Ceramic Disc Cartridges Revenue Growth 2018-2023 (\$ Millions)
- Figure 82. Manufacturing Cost Structure Analysis of Ceramic Disc Cartridges in 2022
- Figure 83. Manufacturing Process Analysis of Ceramic Disc Cartridges
- Figure 84. Industry Chain Structure of Ceramic Disc Cartridges
- Figure 85. Channels of Distribution
- Figure 86. Global Ceramic Disc Cartridges Sales Market Forecast by Region (2024-2029)
- Figure 87. Global Ceramic Disc Cartridges Revenue Market Share Forecast by Region (2024-2029)
- Figure 88. Global Ceramic Disc Cartridges Sales Market Share Forecast by Type (2024-2029)
- Figure 89. Global Ceramic Disc Cartridges Revenue Market Share Forecast by Type (2024-2029)



Figure 90. Global Ceramic Disc Cartridges Sales Market Share Forecast by Application (2024-2029)

Figure 91. Global Ceramic Disc Cartridges Revenue Market Share Forecast by Application (2024-2029)



I would like to order

Product name: Global Ceramic Disc Cartridges Market Growth 2023-2029
Product link: https://marketpublishers.com/r/G9FAF7665BD4EN.html

Price: US\$ 3,660.00 (Single User License / Electronic Delivery)

If you want to order Corporate License or Hard Copy, please, contact our Customer

Service:

info@marketpublishers.com

Payment

To pay by Credit Card (Visa, MasterCard, American Express, PayPal), please, click button on product page https://marketpublishers.com/r/G9FAF7665BD4EN.html

To pay by Wire Transfer, please, fill in your contact details in the form below:

First name:		
Last name:		
Email:		
Company:		
Address:		
City:		
Zip code:		
Country:		
Tel:		
Fax:		
Your message:		
	**All fields are required	
	Custumer signature	

Please, note that by ordering from marketpublishers.com you are agreeing to our Terms & Conditions at https://marketpublishers.com/docs/terms.html

To place an order via fax simply print this form, fill in the information below and fax the completed form to +44 20 7900 3970