

# Global Central Dehumidifier Market Growth 2023-2029

https://marketpublishers.com/r/G5A6FA8260E2EN.html

Date: November 2023

Pages: 135

Price: US\$ 3,660.00 (Single User License)

ID: G5A6FA8260E2EN

### **Abstracts**

The report requires updating with new data and is sent in 48 hours after order is placed.

According to our LPI (LP Information) latest study, the global Central Dehumidifier market size was valued at US\$ million in 2022. With growing demand in downstream market, the Central Dehumidifier is forecast to a readjusted size of US\$ million by 2029 with a CAGR of % during review period.

The research report highlights the growth potential of the global Central Dehumidifier market. Central Dehumidifier are expected to show stable growth in the future market. However, product differentiation, reducing costs, and supply chain optimization remain crucial for the widespread adoption of Central Dehumidifier. Market players need to invest in research and development, forge strategic partnerships, and align their offerings with evolving consumer preferences to capitalize on the immense opportunities presented by the Central Dehumidifier market.

As people have higher and higher requirements for indoor environment comfort and health, the market demand for central dehumidifiers is also growing. Especially in areas with high humidity, central dehumidifiers have become a must-have for homes and commercial establishments. Therefore, the growth of market demand provides broad space for the development of central dehumidifiers. With the continuous advancement of science and technology, the technology of central dehumidifiers is also constantly innovating. The application of new dehumidification technology, intelligent control technology and energy-saving technology will improve the performance, efficiency and user experience of central dehumidifiers. For example, some advanced central dehumidifiers can already realize functions such as automatic humidity adjustment and remote control, providing users with a more convenient and comfortable experience.

#### Key Features:



The report on Central Dehumidifier market reflects various aspects and provide valuable insights into the industry.

Market Size and Growth: The research report provide an overview of the current size and growth of the Central Dehumidifier market. It may include historical data, market segmentation by Type (e.g., Condensing Type, Rotary), and regional breakdowns.

Market Drivers and Challenges: The report can identify and analyse the factors driving the growth of the Central Dehumidifier market, such as government regulations, environmental concerns, technological advancements, and changing consumer preferences. It can also highlight the challenges faced by the industry, including infrastructure limitations, range anxiety, and high upfront costs.

Competitive Landscape: The research report provides analysis of the competitive landscape within the Central Dehumidifier market. It includes profiles of key players, their market share, strategies, and product offerings. The report can also highlight emerging players and their potential impact on the market.

Technological Developments: The research report can delve into the latest technological developments in the Central Dehumidifier industry. This include advancements in Central Dehumidifier technology, Central Dehumidifier new entrants, Central Dehumidifier new investment, and other innovations that are shaping the future of Central Dehumidifier.

Downstream Procumbent Preference: The report can shed light on customer procumbent behaviour and adoption trends in the Central Dehumidifier market. It includes factors influencing customer 'purchasing decisions, preferences for Central Dehumidifier product.

Government Policies and Incentives: The research report analyse the impact of government policies and incentives on the Central Dehumidifier market. This may include an assessment of regulatory frameworks, subsidies, tax incentives, and other measures aimed at promoting Central Dehumidifier market. The report also evaluates the effectiveness of these policies in driving market growth.

Environmental Impact and Sustainability: The research report assess the environmental impact and sustainability aspects of the Central Dehumidifier market.

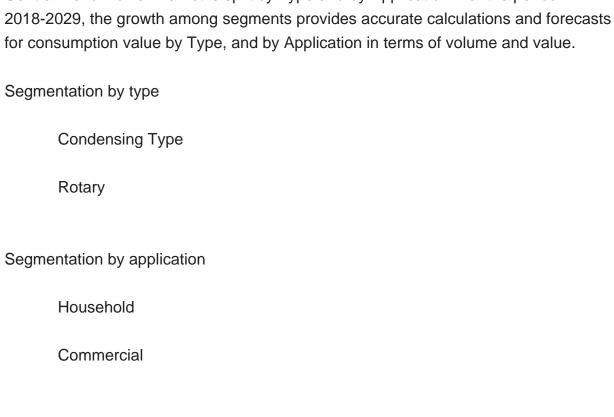


Market Forecasts and Future Outlook: Based on the analysis conducted, the research report provide market forecasts and outlook for the Central Dehumidifier industry. This includes projections of market size, growth rates, regional trends, and predictions on technological advancements and policy developments.

Recommendations and Opportunities: The report conclude with recommendations for industry stakeholders, policymakers, and investors. It highlights potential opportunities for market players to capitalize on emerging trends, overcome challenges, and contribute to the growth and development of the Central Dehumidifier market.

Market Segmentation:

Central Dehumidifier market is split by Type and by Application. For the period



This report also splits the market by region:

Americas

**United States** 

Canada

Mexico



	Brazil	
APAC		
	China	
	Japan	
	Korea	
	Southeast Asia	
	India	
	Australia	
Europe		
	Germany	
	France	
	UK	
	Italy	
	Russia	
Middle	East & Africa	
	Egypt	
	South Africa	
	Israel	
	Turkey	



# **GCC** Countries

The below companies that are profiled have been selected based on inputs gathered from primary experts and analyzing the company's coverage, product portfolio, its market penetration.

Honeywell
Aprilaire
Lennox International
American Standard
Goodman Manufacturing
Therma-Stor
YORK
Carrier
Panasonic
Daikin
Trane
SONGJING
SHITENG
TRIVENT
Deye
Bluegreen



### **BLLC**

Key Questions Addressed in this Report

What is the 10-year outlook for the global Central Dehumidifier market?

What factors are driving Central Dehumidifier market growth, globally and by region?

Which technologies are poised for the fastest growth by market and region?

How do Central Dehumidifier market opportunities vary by end market size?

How does Central Dehumidifier break out type, application?



# **Contents**

The report requires updating with new data and is sent in 48 hours after order is placed.

According to our LPI (LP Information) latest study, the global Central Dehumidifier market size was valued at US\$ million in 2022. With growing demand in downstream market, the Central Dehumidifier is forecast to a readjusted size of US\$ million by 2029 with a CAGR of % during review period.

The research report highlights the growth potential of the global Central Dehumidifier market. Central Dehumidifier are expected to show stable growth in the future market. However, product differentiation, reducing costs, and supply chain optimization remain crucial for the widespread adoption of Central Dehumidifier. Market players need to invest in research and development, forge strategic partnerships, and align their offerings with evolving consumer preferences to capitalize on the immense opportunities presented by the Central Dehumidifier market.

As people have higher and higher requirements for indoor environment comfort and health, the market demand for central dehumidifiers is also growing. Especially in areas with high humidity, central dehumidifiers have become a must-have for homes and commercial establishments. Therefore, the growth of market demand provides broad space for the development of central dehumidifiers. With the continuous advancement of science and technology, the technology of central dehumidifiers is also constantly innovating. The application of new dehumidification technology, intelligent control technology and energy-saving technology will improve the performance, efficiency and user experience of central dehumidifiers. For example, some advanced central dehumidifiers can already realize functions such as automatic humidity adjustment and remote control, providing users with a more convenient and comfortable experience.

### Key Features:

The report on Central Dehumidifier market reflects various aspects and provide valuable insights into the industry.

Market Size and Growth: The research report provide an overview of the current size and growth of the Central Dehumidifier market. It may include historical data, market segmentation by Type (e.g., Condensing Type, Rotary), and regional breakdowns.



Market Drivers and Challenges: The report can identify and analyse the factors driving the growth of the Central Dehumidifier market, such as government regulations, environmental concerns, technological advancements, and changing consumer preferences. It can also highlight the challenges faced by the industry, including infrastructure limitations, range anxiety, and high upfront costs.

Competitive Landscape: The research report provides analysis of the competitive landscape within the Central Dehumidifier market. It includes profiles of key players, their market share, strategies, and product offerings. The report can also highlight emerging players and their potential impact on the market.

Technological Developments: The research report can delve into the latest technological developments in the Central Dehumidifier industry. This include advancements in Central Dehumidifier technology, Central Dehumidifier new entrants, Central Dehumidifier new investment, and other innovations that are shaping the future of Central Dehumidifier.

Downstream Procumbent Preference: The report can shed light on customer procumbent behaviour and adoption trends in the Central Dehumidifier market. It includes factors influencing customer 'purchasing decisions, preferences for Central Dehumidifier product.

Government Policies and Incentives: The research report analyse the impact of government policies and incentives on the Central Dehumidifier market. This may include an assessment of regulatory frameworks, subsidies, tax incentives, and other measures aimed at promoting Central Dehumidifier market. The report also evaluates the effectiveness of these policies in driving market growth.

Environmental Impact and Sustainability: The research report assess the environmental impact and sustainability aspects of the Central Dehumidifier market.

Market Forecasts and Future Outlook: Based on the analysis conducted, the research report provide market forecasts and outlook for the Central Dehumidifier industry. This includes projections of market size, growth rates, regional trends, and predictions on technological advancements and policy developments.

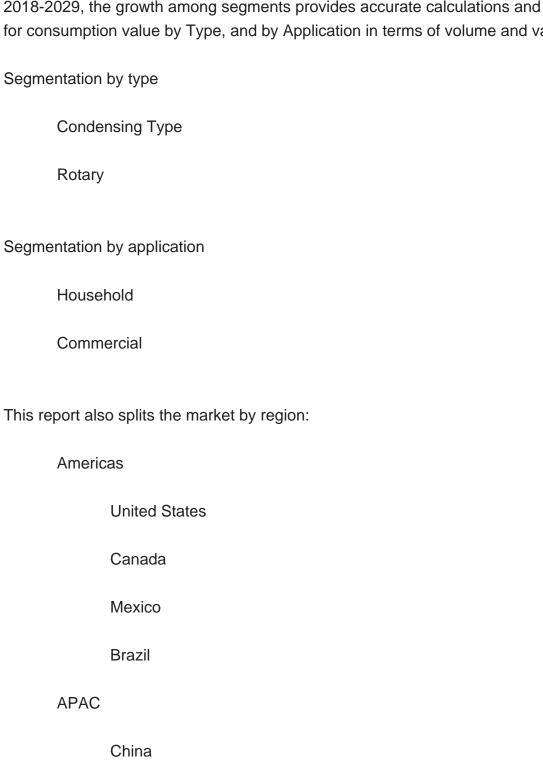
Recommendations and Opportunities: The report conclude with recommendations for industry stakeholders, policymakers, and investors. It highlights potential opportunities for market players to capitalize on emerging trends, overcome challenges, and



contribute to the growth and development of the Central Dehumidifier market.

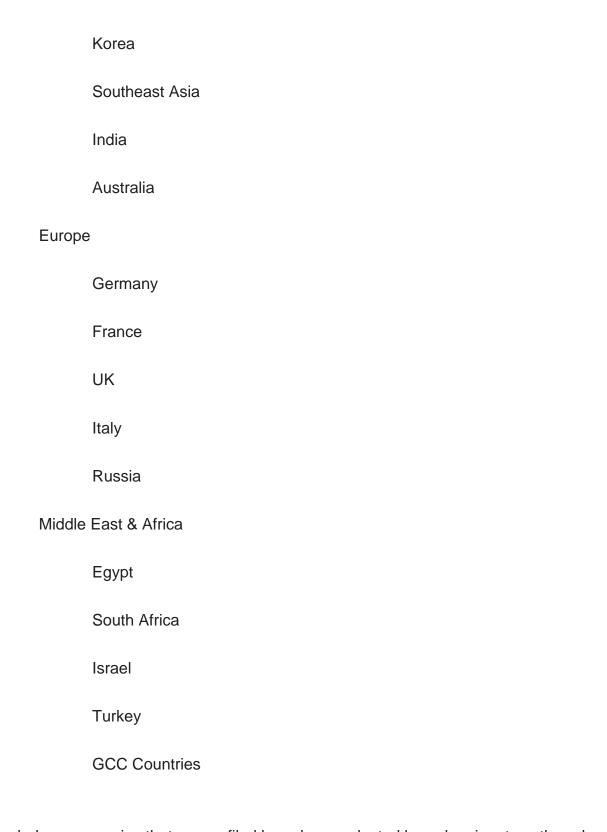
Market Segmentation:

Central Dehumidifier market is split by Type and by Application. For the period 2018-2029, the growth among segments provides accurate calculations and forecasts for consumption value by Type, and by Application in terms of volume and value.



Japan

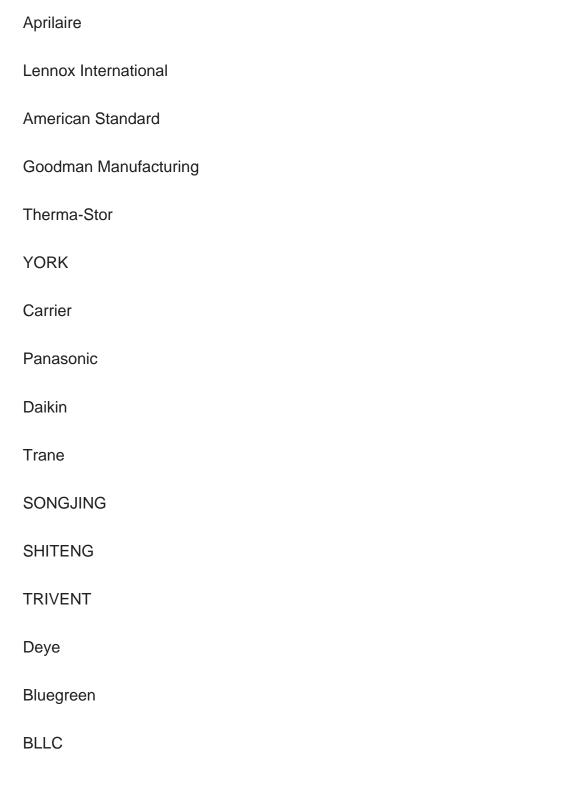




The below companies that are profiled have been selected based on inputs gathered from primary experts and analyzing the company's coverage, product portfolio, its market penetration.

Honeywell





Key Questions Addressed in this Report

What is the 10-year outlook for the global Central Dehumidifier market?

What factors are driving Central Dehumidifier market growth, globally and by region?



Which technologies are poised for the fastest growth by market and region?

How do Central Dehumidifier market opportunities vary by end market size?

How does Central Dehumidifier break out type, application?



# **List Of Tables**

#### LIST OF TABLES

- Table 1. Central Dehumidifier Annual Sales CAGR by Geographic Region (2018, 2022
- & 2029) & (\$ millions)
- Table 2. Central Dehumidifier Annual Sales CAGR by Country/Region (2018, 2022 &
- 2029) & (\$ millions)
- Table 3. Major Players of Condensing Type
- Table 4. Major Players of Rotary
- Table 5. Global Central Dehumidifier Sales by Type (2018-2023) & (K Units)
- Table 6. Global Central Dehumidifier Sales Market Share by Type (2018-2023)
- Table 7. Global Central Dehumidifier Revenue by Type (2018-2023) & (\$ million)
- Table 8. Global Central Dehumidifier Revenue Market Share by Type (2018-2023)
- Table 9. Global Central Dehumidifier Sale Price by Type (2018-2023) & (US\$/Unit)
- Table 10. Global Central Dehumidifier Sales by Application (2018-2023) & (K Units)
- Table 11. Global Central Dehumidifier Sales Market Share by Application (2018-2023)
- Table 12. Global Central Dehumidifier Revenue by Application (2018-2023)
- Table 13. Global Central Dehumidifier Revenue Market Share by Application (2018-2023)
- Table 14. Global Central Dehumidifier Sale Price by Application (2018-2023) & (US\$/Unit)
- Table 15. Global Central Dehumidifier Sales by Company (2018-2023) & (K Units)
- Table 16. Global Central Dehumidifier Sales Market Share by Company (2018-2023)
- Table 17. Global Central Dehumidifier Revenue by Company (2018-2023) (\$ Millions)
- Table 18. Global Central Dehumidifier Revenue Market Share by Company (2018-2023)
- Table 19. Global Central Dehumidifier Sale Price by Company (2018-2023) & (US\$/Unit)
- Table 20. Key Manufacturers Central Dehumidifier Producing Area Distribution and Sales Area
- Table 21. Players Central Dehumidifier Products Offered
- Table 22. Central Dehumidifier Concentration Ratio (CR3, CR5 and CR10) & (2018-2023)
- Table 23. New Products and Potential Entrants
- Table 24. Mergers & Acquisitions, Expansion
- Table 25. Global Central Dehumidifier Sales by Geographic Region (2018-2023) & (K Units)
- Table 26. Global Central Dehumidifier Sales Market Share Geographic Region (2018-2023)



- Table 27. Global Central Dehumidifier Revenue by Geographic Region (2018-2023) & (\$ millions)
- Table 28. Global Central Dehumidifier Revenue Market Share by Geographic Region (2018-2023)
- Table 29. Global Central Dehumidifier Sales by Country/Region (2018-2023) & (K Units)
- Table 30. Global Central Dehumidifier Sales Market Share by Country/Region (2018-2023)
- Table 31. Global Central Dehumidifier Revenue by Country/Region (2018-2023) & (\$ millions)
- Table 32. Global Central Dehumidifier Revenue Market Share by Country/Region (2018-2023)
- Table 33. Americas Central Dehumidifier Sales by Country (2018-2023) & (K Units)
- Table 34. Americas Central Dehumidifier Sales Market Share by Country (2018-2023)
- Table 35. Americas Central Dehumidifier Revenue by Country (2018-2023) & (\$ Millions)
- Table 36. Americas Central Dehumidifier Revenue Market Share by Country (2018-2023)
- Table 37. Americas Central Dehumidifier Sales by Type (2018-2023) & (K Units)
- Table 38. Americas Central Dehumidifier Sales by Application (2018-2023) & (K Units)
- Table 39. APAC Central Dehumidifier Sales by Region (2018-2023) & (K Units)
- Table 40. APAC Central Dehumidifier Sales Market Share by Region (2018-2023)
- Table 41. APAC Central Dehumidifier Revenue by Region (2018-2023) & (\$ Millions)
- Table 42. APAC Central Dehumidifier Revenue Market Share by Region (2018-2023)
- Table 43. APAC Central Dehumidifier Sales by Type (2018-2023) & (K Units)
- Table 44. APAC Central Dehumidifier Sales by Application (2018-2023) & (K Units)
- Table 45. Europe Central Dehumidifier Sales by Country (2018-2023) & (K Units)
- Table 46. Europe Central Dehumidifier Sales Market Share by Country (2018-2023)
- Table 47. Europe Central Dehumidifier Revenue by Country (2018-2023) & (\$ Millions)
- Table 48. Europe Central Dehumidifier Revenue Market Share by Country (2018-2023)
- Table 49. Europe Central Dehumidifier Sales by Type (2018-2023) & (K Units)
- Table 50. Europe Central Dehumidifier Sales by Application (2018-2023) & (K Units)
- Table 51. Middle East & Africa Central Dehumidifier Sales by Country (2018-2023) & (K Units)
- Table 52. Middle East & Africa Central Dehumidifier Sales Market Share by Country (2018-2023)
- Table 53. Middle East & Africa Central Dehumidifier Revenue by Country (2018-2023) & (\$ Millions)
- Table 54. Middle East & Africa Central Dehumidifier Revenue Market Share by Country (2018-2023)



- Table 55. Middle East & Africa Central Dehumidifier Sales by Type (2018-2023) & (K Units)
- Table 56. Middle East & Africa Central Dehumidifier Sales by Application (2018-2023) & (K Units)
- Table 57. Key Market Drivers & Growth Opportunities of Central Dehumidifier
- Table 58. Key Market Challenges & Risks of Central Dehumidifier
- Table 59. Key Industry Trends of Central Dehumidifier
- Table 60. Central Dehumidifier Raw Material
- Table 61. Key Suppliers of Raw Materials
- Table 62. Central Dehumidifier Distributors List
- Table 63. Central Dehumidifier Customer List
- Table 64. Global Central Dehumidifier Sales Forecast by Region (2024-2029) & (K Units)
- Table 65. Global Central Dehumidifier Revenue Forecast by Region (2024-2029) & (\$ millions)
- Table 66. Americas Central Dehumidifier Sales Forecast by Country (2024-2029) & (K Units)
- Table 67. Americas Central Dehumidifier Revenue Forecast by Country (2024-2029) & (\$ millions)
- Table 68. APAC Central Dehumidifier Sales Forecast by Region (2024-2029) & (K Units)
- Table 69. APAC Central Dehumidifier Revenue Forecast by Region (2024-2029) & (\$ millions)
- Table 70. Europe Central Dehumidifier Sales Forecast by Country (2024-2029) & (K Units)
- Table 71. Europe Central Dehumidifier Revenue Forecast by Country (2024-2029) & (\$ millions)
- Table 72. Middle East & Africa Central Dehumidifier Sales Forecast by Country (2024-2029) & (K Units)
- Table 73. Middle East & Africa Central Dehumidifier Revenue Forecast by Country (2024-2029) & (\$ millions)
- Table 74. Global Central Dehumidifier Sales Forecast by Type (2024-2029) & (K Units)
- Table 75. Global Central Dehumidifier Revenue Forecast by Type (2024-2029) & (\$ Millions)
- Table 76. Global Central Dehumidifier Sales Forecast by Application (2024-2029) & (K Units)
- Table 77. Global Central Dehumidifier Revenue Forecast by Application (2024-2029) & (\$ Millions)
- Table 78. Honeywell Basic Information, Central Dehumidifier Manufacturing Base, Sales



Area and Its Competitors

Table 79. Honeywell Central Dehumidifier Product Portfolios and Specifications

Table 80. Honeywell Central Dehumidifier Sales (K Units), Revenue (\$ Million), Price (US\$/Unit) and Gross Margin (2018-2023)

Table 81. Honeywell Main Business

Table 82. Honeywell Latest Developments

Table 83. Aprilaire Basic Information, Central Dehumidifier Manufacturing Base, Sales Area and Its Competitors

Table 84. Aprilaire Central Dehumidifier Product Portfolios and Specifications

Table 85. Aprilaire Central Dehumidifier Sales (K Units), Revenue (\$ Million), Price (US\$/Unit) and Gross Margin (2018-2023)

Table 86. Aprilaire Main Business

Table 87. Aprilaire Latest Developments

Table 88. Lennox International Basic Information, Central Dehumidifier Manufacturing

Base, Sales Area and Its Competitors

Table 89. Lennox International Central Dehumidifier Product Portfolios and

Specifications

Table 90. Lennox International Central Dehumidifier Sales (K Units), Revenue (\$

Million), Price (US\$/Unit) and Gross Margin (2018-2023)

Table 91. Lennox International Main Business

Table 92. Lennox International Latest Developments

Table 93. American Standard Basic Information, Central Dehumidifier Manufacturing

Base, Sales Area and Its Competitors

Table 94. American Standard Central Dehumidifier Product Portfolios and Specifications

Table 95. American Standard Central Dehumidifier Sales (K Units), Revenue (\$ Million),

Price (US\$/Unit) and Gross Margin (2018-2023)

Table 96. American Standard Main Business

Table 97. American Standard Latest Developments

Table 98. Goodman Manufacturing Basic Information, Central Dehumidifier

Manufacturing Base, Sales Area and Its Competitors

Table 99. Goodman Manufacturing Central Dehumidifier Product Portfolios and Specifications

Table 100. Goodman Manufacturing Central Dehumidifier Sales (K Units), Revenue (\$

Million), Price (US\$/Unit) and Gross Margin (2018-2023)

Table 101. Goodman Manufacturing Main Business

Table 102. Goodman Manufacturing Latest Developments

Table 103. Therma-Stor Basic Information, Central Dehumidifier Manufacturing Base,

Sales Area and Its Competitors

Table 104. Therma-Stor Central Dehumidifier Product Portfolios and Specifications



Table 105. Therma-Stor Central Dehumidifier Sales (K Units), Revenue (\$ Million), Price (US\$/Unit) and Gross Margin (2018-2023)

Table 106. Therma-Stor Main Business

Table 107. Therma-Stor Latest Developments

Table 108. YORK Basic Information, Central Dehumidifier Manufacturing Base, Sales Area and Its Competitors

Table 109. YORK Central Dehumidifier Product Portfolios and Specifications

Table 110. YORK Central Dehumidifier Sales (K Units), Revenue (\$ Million), Price (US\$/Unit) and Gross Margin (2018-2023)

Table 111. YORK Main Business

Table 112. YORK Latest Developments

Table 113. Carrier Basic Information, Central Dehumidifier Manufacturing Base, Sales Area and Its Competitors

Table 114. Carrier Central Dehumidifier Product Portfolios and Specifications

Table 115. Carrier Central Dehumidifier Sales (K Units), Revenue (\$ Million), Price (US\$/Unit) and Gross Margin (2018-2023)

Table 116. Carrier Main Business

Table 117. Carrier Latest Developments

Table 118. Panasonic Basic Information, Central Dehumidifier Manufacturing Base,

Sales Area and Its Competitors

Table 119. Panasonic Central Dehumidifier Product Portfolios and Specifications

Table 120. Panasonic Central Dehumidifier Sales (K Units), Revenue (\$ Million), Price (US\$/Unit) and Gross Margin (2018-2023)

Table 121. Panasonic Main Business

Table 122. Panasonic Latest Developments

Table 123. Daikin Basic Information, Central Dehumidifier Manufacturing Base, Sales Area and Its Competitors

Table 124. Daikin Central Dehumidifier Product Portfolios and Specifications

Table 125. Daikin Central Dehumidifier Sales (K Units), Revenue (\$ Million), Price (US\$/Unit) and Gross Margin (2018-2023)

Table 126. Daikin Main Business

Table 127. Daikin Latest Developments

Table 128. Trane Basic Information, Central Dehumidifier Manufacturing Base, Sales Area and Its Competitors

Table 129. Trane Central Dehumidifier Product Portfolios and Specifications

Table 130. Trane Central Dehumidifier Sales (K Units), Revenue (\$ Million), Price

(US\$/Unit) and Gross Margin (2018-2023)

Table 131. Trane Main Business

Table 132. Trane Latest Developments



Table 133. SONGJING Basic Information, Central Dehumidifier Manufacturing Base,

Sales Area and Its Competitors

Table 134. SONGJING Central Dehumidifier Product Portfolios and Specifications

Table 135. SONGJING Central Dehumidifier Sales (K Units), Revenue (\$ Million), Price

(US\$/Unit) and Gross Margin (2018-2023)

Table 136. SONGJING Main Business

Table 137. SONGJING Latest Developments

Table 138. SHITENG Basic Information, Central Dehumidifier Manufacturing Base,

Sales Area and Its Competitors

Table 139. SHITENG Central Dehumidifier Product Portfolios and Specifications

Table 140. SHITENG Central Dehumidifier Sales (K Units), Revenue (\$ Million), Price

(US\$/Unit) and Gross Margin (2018-2023)

Table 141. SHITENG Main Business

Table 142. SHITENG Latest Developments

Table 143. TRIVENT Basic Information, Central Dehumidifier Manufacturing Base,

Sales Area and Its Competitors

Table 144. TRIVENT Central Dehumidifier Product Portfolios and Specifications

Table 145. TRIVENT Central Dehumidifier Sales (K Units), Revenue (\$ Million), Price

(US\$/Unit) and Gross Margin (2018-2023)

Table 146. TRIVENT Main Business

Table 147. TRIVENT Latest Developments

Table 148. Deve Basic Information, Central Dehumidifier Manufacturing Base, Sales

Area and Its Competitors

Table 149. Deve Central Dehumidifier Product Portfolios and Specifications

Table 150. Deve Central Dehumidifier Sales (K Units), Revenue (\$ Million), Price

(US\$/Unit) and Gross Margin (2018-2023)

Table 151. Deye Main Business

Table 152. Deve Latest Developments

Table 153. Bluegreen Basic Information, Central Dehumidifier Manufacturing Base,

Sales Area and Its Competitors

Table 154. Bluegreen Central Dehumidifier Product Portfolios and Specifications

Table 155. Bluegreen Central Dehumidifier Sales (K Units), Revenue (\$ Million), Price

(US\$/Unit) and Gross Margin (2018-2023)

Table 156. Bluegreen Main Business

Table 157. Bluegreen Latest Developments

Table 158. BLLC Basic Information, Central Dehumidifier Manufacturing Base, Sales

Area and Its Competitors

Table 159. BLLC Central Dehumidifier Product Portfolios and Specifications

Table 160. BLLC Central Dehumidifier Sales (K Units), Revenue (\$ Million), Price



(US\$/Unit) and Gross Margin (2018-2023)

Table 161. BLLC Main Business

Table 162. BLLC Latest Developments



# **List Of Figures**

#### LIST OF FIGURES

- Figure 1. Picture of Central Dehumidifier
- Figure 2. Central Dehumidifier Report Years Considered
- Figure 3. Research Objectives
- Figure 4. Research Methodology
- Figure 5. Research Process and Data Source
- Figure 6. Global Central Dehumidifier Sales Growth Rate 2018-2029 (K Units)
- Figure 7. Global Central Dehumidifier Revenue Growth Rate 2018-2029 (\$ Millions)
- Figure 8. Central Dehumidifier Sales by Region (2018, 2022 & 2029) & (\$ Millions)
- Figure 9. Product Picture of Condensing Type
- Figure 10. Product Picture of Rotary
- Figure 11. Global Central Dehumidifier Sales Market Share by Type in 2022
- Figure 12. Global Central Dehumidifier Revenue Market Share by Type (2018-2023)
- Figure 13. Central Dehumidifier Consumed in Household
- Figure 14. Global Central Dehumidifier Market: Household (2018-2023) & (K Units)
- Figure 15. Central Dehumidifier Consumed in Commercial
- Figure 16. Global Central Dehumidifier Market: Commercial (2018-2023) & (K Units)
- Figure 17. Global Central Dehumidifier Sales Market Share by Application (2022)
- Figure 18. Global Central Dehumidifier Revenue Market Share by Application in 2022
- Figure 19. Central Dehumidifier Sales Market by Company in 2022 (K Units)
- Figure 20. Global Central Dehumidifier Sales Market Share by Company in 2022
- Figure 21. Central Dehumidifier Revenue Market by Company in 2022 (\$ Million)
- Figure 22. Global Central Dehumidifier Revenue Market Share by Company in 2022
- Figure 23. Global Central Dehumidifier Sales Market Share by Geographic Region (2018-2023)
- Figure 24. Global Central Dehumidifier Revenue Market Share by Geographic Region in 2022
- Figure 25. Americas Central Dehumidifier Sales 2018-2023 (K Units)
- Figure 26. Americas Central Dehumidifier Revenue 2018-2023 (\$ Millions)
- Figure 27. APAC Central Dehumidifier Sales 2018-2023 (K Units)
- Figure 28. APAC Central Dehumidifier Revenue 2018-2023 (\$ Millions)
- Figure 29. Europe Central Dehumidifier Sales 2018-2023 (K Units)
- Figure 30. Europe Central Dehumidifier Revenue 2018-2023 (\$ Millions)
- Figure 31. Middle East & Africa Central Dehumidifier Sales 2018-2023 (K Units)
- Figure 32. Middle East & Africa Central Dehumidifier Revenue 2018-2023 (\$ Millions)
- Figure 33. Americas Central Dehumidifier Sales Market Share by Country in 2022



- Figure 34. Americas Central Dehumidifier Revenue Market Share by Country in 2022
- Figure 35. Americas Central Dehumidifier Sales Market Share by Type (2018-2023)
- Figure 36. Americas Central Dehumidifier Sales Market Share by Application (2018-2023)
- Figure 37. United States Central Dehumidifier Revenue Growth 2018-2023 (\$ Millions)
- Figure 38. Canada Central Dehumidifier Revenue Growth 2018-2023 (\$ Millions)
- Figure 39. Mexico Central Dehumidifier Revenue Growth 2018-2023 (\$ Millions)
- Figure 40. Brazil Central Dehumidifier Revenue Growth 2018-2023 (\$ Millions)
- Figure 41. APAC Central Dehumidifier Sales Market Share by Region in 2022
- Figure 42. APAC Central Dehumidifier Revenue Market Share by Regions in 2022
- Figure 43. APAC Central Dehumidifier Sales Market Share by Type (2018-2023)
- Figure 44. APAC Central Dehumidifier Sales Market Share by Application (2018-2023)
- Figure 45. China Central Dehumidifier Revenue Growth 2018-2023 (\$ Millions)
- Figure 46. Japan Central Dehumidifier Revenue Growth 2018-2023 (\$ Millions)
- Figure 47. South Korea Central Dehumidifier Revenue Growth 2018-2023 (\$ Millions)
- Figure 48. Southeast Asia Central Dehumidifier Revenue Growth 2018-2023 (\$ Millions)
- Figure 49. India Central Dehumidifier Revenue Growth 2018-2023 (\$ Millions)
- Figure 50. Australia Central Dehumidifier Revenue Growth 2018-2023 (\$ Millions)
- Figure 51. China Taiwan Central Dehumidifier Revenue Growth 2018-2023 (\$ Millions)
- Figure 52. Europe Central Dehumidifier Sales Market Share by Country in 2022
- Figure 53. Europe Central Dehumidifier Revenue Market Share by Country in 2022
- Figure 54. Europe Central Dehumidifier Sales Market Share by Type (2018-2023)
- Figure 55. Europe Central Dehumidifier Sales Market Share by Application (2018-2023)
- Figure 56. Germany Central Dehumidifier Revenue Growth 2018-2023 (\$ Millions)
- Figure 57. France Central Dehumidifier Revenue Growth 2018-2023 (\$ Millions)
- Figure 58. UK Central Dehumidifier Revenue Growth 2018-2023 (\$ Millions)
- Figure 59. Italy Central Dehumidifier Revenue Growth 2018-2023 (\$ Millions)
- Figure 60. Russia Central Dehumidifier Revenue Growth 2018-2023 (\$ Millions)
- Figure 61. Middle East & Africa Central Dehumidifier Sales Market Share by Country in 2022
- Figure 62. Middle East & Africa Central Dehumidifier Revenue Market Share by Country in 2022
- Figure 63. Middle East & Africa Central Dehumidifier Sales Market Share by Type (2018-2023)
- Figure 64. Middle East & Africa Central Dehumidifier Sales Market Share by Application (2018-2023)
- Figure 65. Egypt Central Dehumidifier Revenue Growth 2018-2023 (\$ Millions)
- Figure 66. South Africa Central Dehumidifier Revenue Growth 2018-2023 (\$ Millions)
- Figure 67. Israel Central Dehumidifier Revenue Growth 2018-2023 (\$ Millions)



- Figure 68. Turkey Central Dehumidifier Revenue Growth 2018-2023 (\$ Millions)
- Figure 69. GCC Country Central Dehumidifier Revenue Growth 2018-2023 (\$ Millions)
- Figure 70. Manufacturing Cost Structure Analysis of Central Dehumidifier in 2022
- Figure 71. Manufacturing Process Analysis of Central Dehumidifier
- Figure 72. Industry Chain Structure of Central Dehumidifier
- Figure 73. Channels of Distribution
- Figure 74. Global Central Dehumidifier Sales Market Forecast by Region (2024-2029)
- Figure 75. Global Central Dehumidifier Revenue Market Share Forecast by Region (2024-2029)
- Figure 76. Global Central Dehumidifier Sales Market Share Forecast by Type (2024-2029)
- Figure 77. Global Central Dehumidifier Revenue Market Share Forecast by Type (2024-2029)
- Figure 78. Global Central Dehumidifier Sales Market Share Forecast by Application (2024-2029)
- Figure 79. Global Central Dehumidifier Revenue Market Share Forecast by Application (2024-2029)



### I would like to order

Product name: Global Central Dehumidifier Market Growth 2023-2029
Product link: <a href="https://marketpublishers.com/r/G5A6FA8260E2EN.html">https://marketpublishers.com/r/G5A6FA8260E2EN.html</a>

Price: US\$ 3,660.00 (Single User License / Electronic Delivery)

If you want to order Corporate License or Hard Copy, please, contact our Customer

Service:

info@marketpublishers.com

# **Payment**

To pay by Credit Card (Visa, MasterCard, American Express, PayPal), please, click button on product page <a href="https://marketpublishers.com/r/G5A6FA8260E2EN.html">https://marketpublishers.com/r/G5A6FA8260E2EN.html</a>

To pay by Wire Transfer, please, fill in your contact details in the form below:

First name:	
Last name:	
Email:	
Company:	
Address:	
City:	
Zip code:	
Country:	
Tel:	
Fax:	
Your message:	
	**All fields are required
	Custumer signature

To place an order via fax simply print this form, fill in the information below and fax the completed form to +44 20 7900 3970

& Conditions at https://marketpublishers.com/docs/terms.html

Please, note that by ordering from marketpublishers.com you are agreeing to our Terms