

Global Cellular Trail Cameras Market Growth 2024-2030

https://marketpublishers.com/r/GD012D6A9F22EN.html

Date: December 2023

Pages: 118

Price: US\$ 3,660.00 (Single User License)

ID: GD012D6A9F22EN

Abstracts

The report requires updating with new data and is sent in 48 hours after order is placed.

According to our LPI (LP Information) latest study, the global Cellular Trail Cameras market size was valued at US\$ million in 2023. With growing demand in downstream market, the Cellular Trail Cameras is forecast to a readjusted size of US\$ million by 2030 with a CAGR of % during review period.

The research report highlights the growth potential of the global Cellular Trail Cameras market. Cellular Trail Cameras are expected to show stable growth in the future market. However, product differentiation, reducing costs, and supply chain optimization remain crucial for the widespread adoption of Cellular Trail Cameras. Market players need to invest in research and development, forge strategic partnerships, and align their offerings with evolving consumer preferences to capitalize on the immense opportunities presented by the Cellular Trail Cameras market.

Key Features:

The report on Cellular Trail Cameras market reflects various aspects and provide valuable insights into the industry.

Market Size and Growth: The research report provide an overview of the current size and growth of the Cellular Trail Cameras market. It may include historical data, market segmentation by Type (e.g., Pixel Below 8MP, Pixel 8-12MP), and regional breakdowns.

Market Drivers and Challenges: The report can identify and analyse the factors driving



the growth of the Cellular Trail Cameras market, such as government regulations, environmental concerns, technological advancements, and changing consumer preferences. It can also highlight the challenges faced by the industry, including infrastructure limitations, range anxiety, and high upfront costs.

Competitive Landscape: The research report provides analysis of the competitive landscape within the Cellular Trail Cameras market. It includes profiles of key players, their market share, strategies, and product offerings. The report can also highlight emerging players and their potential impact on the market.

Technological Developments: The research report can delve into the latest technological developments in the Cellular Trail Cameras industry. This include advancements in Cellular Trail Cameras technology, Cellular Trail Cameras new entrants, Cellular Trail Cameras new investment, and other innovations that are shaping the future of Cellular Trail Cameras.

Downstream Procumbent Preference: The report can shed light on customer procumbent behaviour and adoption trends in the Cellular Trail Cameras market. It includes factors influencing customer 'purchasing decisions, preferences for Cellular Trail Cameras product.

Government Policies and Incentives: The research report analyse the impact of government policies and incentives on the Cellular Trail Cameras market. This may include an assessment of regulatory frameworks, subsidies, tax incentives, and other measures aimed at promoting Cellular Trail Cameras market. The report also evaluates the effectiveness of these policies in driving market growth.

Environmental Impact and Sustainability: The research report assess the environmental impact and sustainability aspects of the Cellular Trail Cameras market.

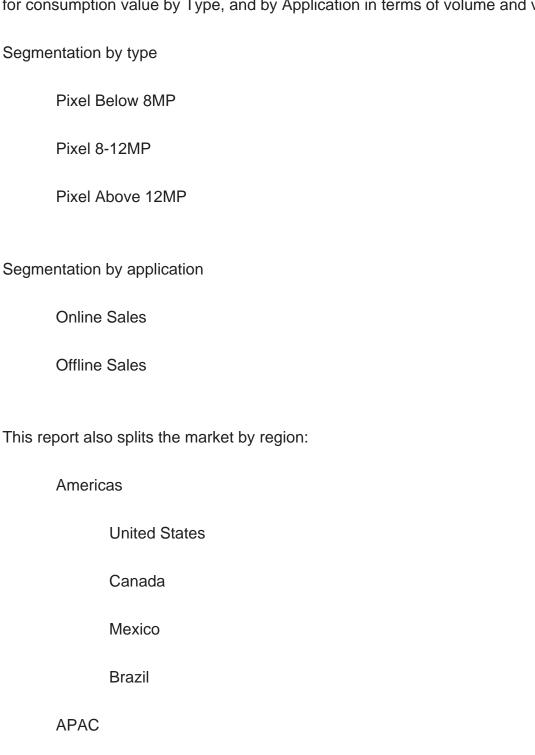
Market Forecasts and Future Outlook: Based on the analysis conducted, the research report provide market forecasts and outlook for the Cellular Trail Cameras industry. This includes projections of market size, growth rates, regional trends, and predictions on technological advancements and policy developments.

Recommendations and Opportunities: The report conclude with recommendations for industry stakeholders, policymakers, and investors. It highlights potential opportunities for market players to capitalize on emerging trends, overcome challenges, and contribute to the growth and development of the Cellular Trail Cameras market.



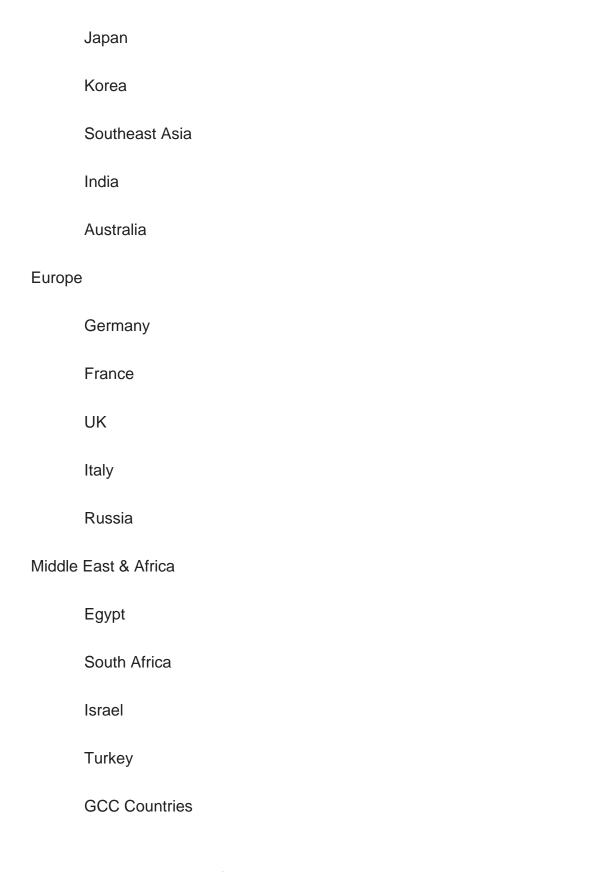
Market Segmentation:

Cellular Trail Cameras market is split by Type and by Application. For the period 2019-2030, the growth among segments provides accurate calculations and forecasts for consumption value by Type, and by Application in terms of volume and value.



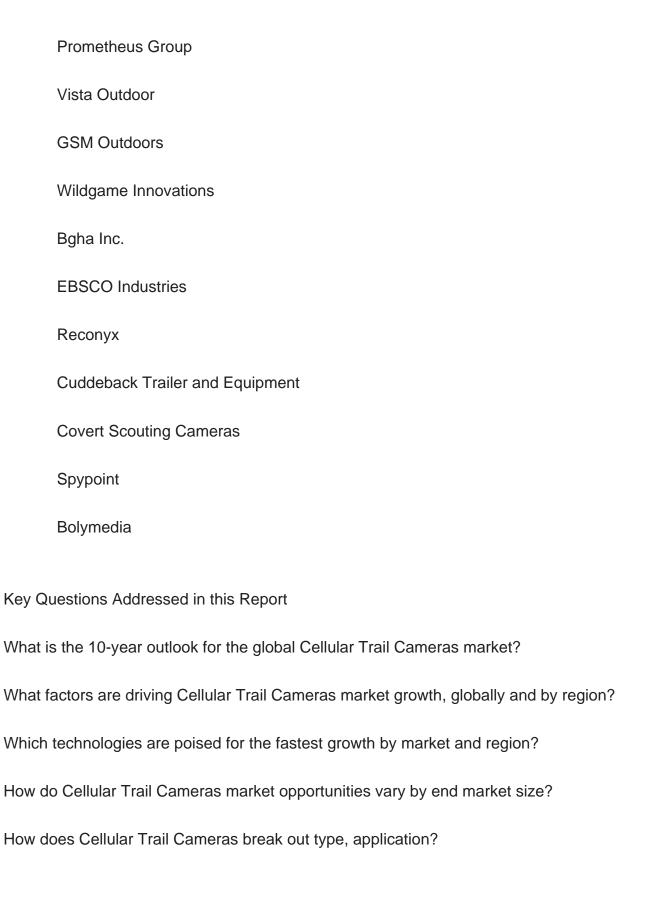
China





The below companies that are profiled have been selected based on inputs gathered from primary experts and analyzing the company's coverage, product portfolio, its market penetration.







Contents

1 SCOPE OF THE REPORT

- 1.1 Market Introduction
- 1.2 Years Considered
- 1.3 Research Objectives
- 1.4 Market Research Methodology
- 1.5 Research Process and Data Source
- 1.6 Economic Indicators
- 1.7 Currency Considered
- 1.8 Market Estimation Caveats

2 EXECUTIVE SUMMARY

- 2.1 World Market Overview
 - 2.1.1 Global Cellular Trail Cameras Annual Sales 2019-2030
- 2.1.2 World Current & Future Analysis for Cellular Trail Cameras by Geographic Region, 2019, 2023 & 2030
- 2.1.3 World Current & Future Analysis for Cellular Trail Cameras by Country/Region, 2019, 2023 & 2030
- 2.2 Cellular Trail Cameras Segment by Type
 - 2.2.1 Pixel Below 8MP
 - 2.2.2 Pixel 8-12MP
 - 2.2.3 Pixel Above 12MP
- 2.3 Cellular Trail Cameras Sales by Type
 - 2.3.1 Global Cellular Trail Cameras Sales Market Share by Type (2019-2024)
 - 2.3.2 Global Cellular Trail Cameras Revenue and Market Share by Type (2019-2024)
 - 2.3.3 Global Cellular Trail Cameras Sale Price by Type (2019-2024)
- 2.4 Cellular Trail Cameras Segment by Application
 - 2.4.1 Online Sales
 - 2.4.2 Offline Sales
- 2.5 Cellular Trail Cameras Sales by Application
- 2.5.1 Global Cellular Trail Cameras Sale Market Share by Application (2019-2024)
- 2.5.2 Global Cellular Trail Cameras Revenue and Market Share by Application (2019-2024)
 - 2.5.3 Global Cellular Trail Cameras Sale Price by Application (2019-2024)

3 GLOBAL CELLULAR TRAIL CAMERAS BY COMPANY



- 3.1 Global Cellular Trail Cameras Breakdown Data by Company
 - 3.1.1 Global Cellular Trail Cameras Annual Sales by Company (2019-2024)
 - 3.1.2 Global Cellular Trail Cameras Sales Market Share by Company (2019-2024)
- 3.2 Global Cellular Trail Cameras Annual Revenue by Company (2019-2024)
 - 3.2.1 Global Cellular Trail Cameras Revenue by Company (2019-2024)
- 3.2.2 Global Cellular Trail Cameras Revenue Market Share by Company (2019-2024)
- 3.3 Global Cellular Trail Cameras Sale Price by Company
- 3.4 Key Manufacturers Cellular Trail Cameras Producing Area Distribution, Sales Area, Product Type
 - 3.4.1 Key Manufacturers Cellular Trail Cameras Product Location Distribution
 - 3.4.2 Players Cellular Trail Cameras Products Offered
- 3.5 Market Concentration Rate Analysis
 - 3.5.1 Competition Landscape Analysis
 - 3.5.2 Concentration Ratio (CR3, CR5 and CR10) & (2019-2024)
- 3.6 New Products and Potential Entrants
- 3.7 Mergers & Acquisitions, Expansion

4 WORLD HISTORIC REVIEW FOR CELLULAR TRAIL CAMERAS BY GEOGRAPHIC REGION

- 4.1 World Historic Cellular Trail Cameras Market Size by Geographic Region (2019-2024)
- 4.1.1 Global Cellular Trail Cameras Annual Sales by Geographic Region (2019-2024)
- 4.1.2 Global Cellular Trail Cameras Annual Revenue by Geographic Region (2019-2024)
- 4.2 World Historic Cellular Trail Cameras Market Size by Country/Region (2019-2024)
- 4.2.1 Global Cellular Trail Cameras Annual Sales by Country/Region (2019-2024)
- 4.2.2 Global Cellular Trail Cameras Annual Revenue by Country/Region (2019-2024)
- 4.3 Americas Cellular Trail Cameras Sales Growth
- 4.4 APAC Cellular Trail Cameras Sales Growth
- 4.5 Europe Cellular Trail Cameras Sales Growth
- 4.6 Middle East & Africa Cellular Trail Cameras Sales Growth

5 AMERICAS

- 5.1 Americas Cellular Trail Cameras Sales by Country
- 5.1.1 Americas Cellular Trail Cameras Sales by Country (2019-2024)
- 5.1.2 Americas Cellular Trail Cameras Revenue by Country (2019-2024)



- 5.2 Americas Cellular Trail Cameras Sales by Type
- 5.3 Americas Cellular Trail Cameras Sales by Application
- 5.4 United States
- 5.5 Canada
- 5.6 Mexico
- 5.7 Brazil

6 APAC

- 6.1 APAC Cellular Trail Cameras Sales by Region
 - 6.1.1 APAC Cellular Trail Cameras Sales by Region (2019-2024)
 - 6.1.2 APAC Cellular Trail Cameras Revenue by Region (2019-2024)
- 6.2 APAC Cellular Trail Cameras Sales by Type
- 6.3 APAC Cellular Trail Cameras Sales by Application
- 6.4 China
- 6.5 Japan
- 6.6 South Korea
- 6.7 Southeast Asia
- 6.8 India
- 6.9 Australia
- 6.10 China Taiwan

7 EUROPE

- 7.1 Europe Cellular Trail Cameras by Country
 - 7.1.1 Europe Cellular Trail Cameras Sales by Country (2019-2024)
 - 7.1.2 Europe Cellular Trail Cameras Revenue by Country (2019-2024)
- 7.2 Europe Cellular Trail Cameras Sales by Type
- 7.3 Europe Cellular Trail Cameras Sales by Application
- 7.4 Germany
- 7.5 France
- 7.6 UK
- 7.7 Italy
- 7.8 Russia

8 MIDDLE EAST & AFRICA

- 8.1 Middle East & Africa Cellular Trail Cameras by Country
 - 8.1.1 Middle East & Africa Cellular Trail Cameras Sales by Country (2019-2024)



- 8.1.2 Middle East & Africa Cellular Trail Cameras Revenue by Country (2019-2024)
- 8.2 Middle East & Africa Cellular Trail Cameras Sales by Type
- 8.3 Middle East & Africa Cellular Trail Cameras Sales by Application
- 8.4 Egypt
- 8.5 South Africa
- 8.6 Israel
- 8.7 Turkey
- 8.8 GCC Countries

9 MARKET DRIVERS, CHALLENGES AND TRENDS

- 9.1 Market Drivers & Growth Opportunities
- 9.2 Market Challenges & Risks
- 9.3 Industry Trends

10 MANUFACTURING COST STRUCTURE ANALYSIS

- 10.1 Raw Material and Suppliers
- 10.2 Manufacturing Cost Structure Analysis of Cellular Trail Cameras
- 10.3 Manufacturing Process Analysis of Cellular Trail Cameras
- 10.4 Industry Chain Structure of Cellular Trail Cameras

11 MARKETING, DISTRIBUTORS AND CUSTOMER

- 11.1 Sales Channel
 - 11.1.1 Direct Channels
 - 11.1.2 Indirect Channels
- 11.2 Cellular Trail Cameras Distributors
- 11.3 Cellular Trail Cameras Customer

12 WORLD FORECAST REVIEW FOR CELLULAR TRAIL CAMERAS BY GEOGRAPHIC REGION

- 12.1 Global Cellular Trail Cameras Market Size Forecast by Region
 - 12.1.1 Global Cellular Trail Cameras Forecast by Region (2025-2030)
- 12.1.2 Global Cellular Trail Cameras Annual Revenue Forecast by Region (2025-2030)
- 12.2 Americas Forecast by Country
- 12.3 APAC Forecast by Region



- 12.4 Europe Forecast by Country
- 12.5 Middle East & Africa Forecast by Country
- 12.6 Global Cellular Trail Cameras Forecast by Type
- 12.7 Global Cellular Trail Cameras Forecast by Application

13 KEY PLAYERS ANALYSIS

- 13.1 Prometheus Group
 - 13.1.1 Prometheus Group Company Information
 - 13.1.2 Prometheus Group Cellular Trail Cameras Product Portfolios and Specifications
- 13.1.3 Prometheus Group Cellular Trail Cameras Sales, Revenue, Price and Gross Margin (2019-2024)
 - 13.1.4 Prometheus Group Main Business Overview
 - 13.1.5 Prometheus Group Latest Developments
- 13.2 Vista Outdoor
 - 13.2.1 Vista Outdoor Company Information
 - 13.2.2 Vista Outdoor Cellular Trail Cameras Product Portfolios and Specifications
- 13.2.3 Vista Outdoor Cellular Trail Cameras Sales, Revenue, Price and Gross Margin (2019-2024)
 - 13.2.4 Vista Outdoor Main Business Overview
 - 13.2.5 Vista Outdoor Latest Developments
- 13.3 GSM Outdoors
 - 13.3.1 GSM Outdoors Company Information
 - 13.3.2 GSM Outdoors Cellular Trail Cameras Product Portfolios and Specifications
- 13.3.3 GSM Outdoors Cellular Trail Cameras Sales, Revenue, Price and Gross Margin (2019-2024)
 - 13.3.4 GSM Outdoors Main Business Overview
 - 13.3.5 GSM Outdoors Latest Developments
- 13.4 Wildgame Innovations
- 13.4.1 Wildgame Innovations Company Information
- 13.4.2 Wildgame Innovations Cellular Trail Cameras Product Portfolios and Specifications
- 13.4.3 Wildgame Innovations Cellular Trail Cameras Sales, Revenue, Price and Gross Margin (2019-2024)
 - 13.4.4 Wildgame Innovations Main Business Overview
 - 13.4.5 Wildgame Innovations Latest Developments
- 13.5 Bgha Inc.
- 13.5.1 Bgha Inc. Company Information
- 13.5.2 Bgha Inc. Cellular Trail Cameras Product Portfolios and Specifications



- 13.5.3 Bgha Inc. Cellular Trail Cameras Sales, Revenue, Price and Gross Margin (2019-2024)
 - 13.5.4 Bgha Inc. Main Business Overview
 - 13.5.5 Bgha Inc. Latest Developments
- 13.6 EBSCO Industries
- 13.6.1 EBSCO Industries Company Information
- 13.6.2 EBSCO Industries Cellular Trail Cameras Product Portfolios and Specifications
- 13.6.3 EBSCO Industries Cellular Trail Cameras Sales, Revenue, Price and Gross Margin (2019-2024)
 - 13.6.4 EBSCO Industries Main Business Overview
 - 13.6.5 EBSCO Industries Latest Developments
- 13.7 Reconyx
- 13.7.1 Reconyx Company Information
- 13.7.2 Reconyx Cellular Trail Cameras Product Portfolios and Specifications
- 13.7.3 Reconyx Cellular Trail Cameras Sales, Revenue, Price and Gross Margin (2019-2024)
 - 13.7.4 Reconyx Main Business Overview
 - 13.7.5 Reconyx Latest Developments
- 13.8 Cuddeback Trailer and Equipment
- 13.8.1 Cuddeback Trailer and Equipment Company Information
- 13.8.2 Cuddeback Trailer and Equipment Cellular Trail Cameras Product Portfolios and Specifications
- 13.8.3 Cuddeback Trailer and Equipment Cellular Trail Cameras Sales, Revenue, Price and Gross Margin (2019-2024)
 - 13.8.4 Cuddeback Trailer and Equipment Main Business Overview
 - 13.8.5 Cuddeback Trailer and Equipment Latest Developments
- 13.9 Covert Scouting Cameras
 - 13.9.1 Covert Scouting Cameras Company Information
- 13.9.2 Covert Scouting Cameras Cellular Trail Cameras Product Portfolios and Specifications
- 13.9.3 Covert Scouting Cameras Cellular Trail Cameras Sales, Revenue, Price and Gross Margin (2019-2024)
 - 13.9.4 Covert Scouting Cameras Main Business Overview
 - 13.9.5 Covert Scouting Cameras Latest Developments
- 13.10 Spypoint
 - 13.10.1 Spypoint Company Information
 - 13.10.2 Spypoint Cellular Trail Cameras Product Portfolios and Specifications
- 13.10.3 Spypoint Cellular Trail Cameras Sales, Revenue, Price and Gross Margin (2019-2024)



- 13.10.4 Spypoint Main Business Overview
- 13.10.5 Spypoint Latest Developments
- 13.11 Bolymedia
 - 13.11.1 Bolymedia Company Information
 - 13.11.2 Bolymedia Cellular Trail Cameras Product Portfolios and Specifications
- 13.11.3 Bolymedia Cellular Trail Cameras Sales, Revenue, Price and Gross Margin (2019-2024)
 - 13.11.4 Bolymedia Main Business Overview
 - 13.11.5 Bolymedia Latest Developments

14 RESEARCH FINDINGS AND CONCLUSION



List Of Tables

LIST OF TABLES

- Table 1. Cellular Trail Cameras Annual Sales CAGR by Geographic Region (2019,
- 2023 & 2030) & (\$ millions)
- Table 2. Cellular Trail Cameras Annual Sales CAGR by Country/Region (2019, 2023 &
- 2030) & (\$ millions)
- Table 3. Major Players of Pixel Below 8MP
- Table 4. Major Players of Pixel 8-12MP
- Table 5. Major Players of Pixel Above 12MP
- Table 6. Global Cellular Trail Cameras Sales by Type (2019-2024) & (K Units)
- Table 7. Global Cellular Trail Cameras Sales Market Share by Type (2019-2024)
- Table 8. Global Cellular Trail Cameras Revenue by Type (2019-2024) & (\$ million)
- Table 9. Global Cellular Trail Cameras Revenue Market Share by Type (2019-2024)
- Table 10. Global Cellular Trail Cameras Sale Price by Type (2019-2024) & (US\$/Unit)
- Table 11. Global Cellular Trail Cameras Sales by Application (2019-2024) & (K Units)
- Table 12. Global Cellular Trail Cameras Sales Market Share by Application (2019-2024)
- Table 13. Global Cellular Trail Cameras Revenue by Application (2019-2024)
- Table 14. Global Cellular Trail Cameras Revenue Market Share by Application (2019-2024)
- Table 15. Global Cellular Trail Cameras Sale Price by Application (2019-2024) & (US\$/Unit)
- Table 16. Global Cellular Trail Cameras Sales by Company (2019-2024) & (K Units)
- Table 17. Global Cellular Trail Cameras Sales Market Share by Company (2019-2024)
- Table 18. Global Cellular Trail Cameras Revenue by Company (2019-2024) (\$ Millions)
- Table 19. Global Cellular Trail Cameras Revenue Market Share by Company (2019-2024)
- Table 20. Global Cellular Trail Cameras Sale Price by Company (2019-2024) & (US\$/Unit)
- Table 21. Key Manufacturers Cellular Trail Cameras Producing Area Distribution and Sales Area
- Table 22. Players Cellular Trail Cameras Products Offered
- Table 23. Cellular Trail Cameras Concentration Ratio (CR3, CR5 and CR10) & (2019-2024)
- Table 24. New Products and Potential Entrants
- Table 25. Mergers & Acquisitions, Expansion
- Table 26. Global Cellular Trail Cameras Sales by Geographic Region (2019-2024) & (K Units)



- Table 27. Global Cellular Trail Cameras Sales Market Share Geographic Region (2019-2024)
- Table 28. Global Cellular Trail Cameras Revenue by Geographic Region (2019-2024) & (\$ millions)
- Table 29. Global Cellular Trail Cameras Revenue Market Share by Geographic Region (2019-2024)
- Table 30. Global Cellular Trail Cameras Sales by Country/Region (2019-2024) & (K Units)
- Table 31. Global Cellular Trail Cameras Sales Market Share by Country/Region (2019-2024)
- Table 32. Global Cellular Trail Cameras Revenue by Country/Region (2019-2024) & (\$ millions)
- Table 33. Global Cellular Trail Cameras Revenue Market Share by Country/Region (2019-2024)
- Table 34. Americas Cellular Trail Cameras Sales by Country (2019-2024) & (K Units)
- Table 35. Americas Cellular Trail Cameras Sales Market Share by Country (2019-2024)
- Table 36. Americas Cellular Trail Cameras Revenue by Country (2019-2024) & (\$ Millions)
- Table 37. Americas Cellular Trail Cameras Revenue Market Share by Country (2019-2024)
- Table 38. Americas Cellular Trail Cameras Sales by Type (2019-2024) & (K Units)
- Table 39. Americas Cellular Trail Cameras Sales by Application (2019-2024) & (K Units)
- Table 40. APAC Cellular Trail Cameras Sales by Region (2019-2024) & (K Units)
- Table 41. APAC Cellular Trail Cameras Sales Market Share by Region (2019-2024)
- Table 42. APAC Cellular Trail Cameras Revenue by Region (2019-2024) & (\$ Millions)
- Table 43. APAC Cellular Trail Cameras Revenue Market Share by Region (2019-2024)
- Table 44. APAC Cellular Trail Cameras Sales by Type (2019-2024) & (K Units)
- Table 45. APAC Cellular Trail Cameras Sales by Application (2019-2024) & (K Units)
- Table 46. Europe Cellular Trail Cameras Sales by Country (2019-2024) & (K Units)
- Table 47. Europe Cellular Trail Cameras Sales Market Share by Country (2019-2024)
- Table 48. Europe Cellular Trail Cameras Revenue by Country (2019-2024) & (\$ Millions)
- Table 49. Europe Cellular Trail Cameras Revenue Market Share by Country (2019-2024)
- Table 50. Europe Cellular Trail Cameras Sales by Type (2019-2024) & (K Units)
- Table 51. Europe Cellular Trail Cameras Sales by Application (2019-2024) & (K Units)
- Table 52. Middle East & Africa Cellular Trail Cameras Sales by Country (2019-2024) & (K Units)
- Table 53. Middle East & Africa Cellular Trail Cameras Sales Market Share by Country



(2019-2024)

Table 54. Middle East & Africa Cellular Trail Cameras Revenue by Country (2019-2024) & (\$ Millions)

Table 55. Middle East & Africa Cellular Trail Cameras Revenue Market Share by Country (2019-2024)

Table 56. Middle East & Africa Cellular Trail Cameras Sales by Type (2019-2024) & (K Units)

Table 57. Middle East & Africa Cellular Trail Cameras Sales by Application (2019-2024) & (K Units)

Table 58. Key Market Drivers & Growth Opportunities of Cellular Trail Cameras

Table 59. Key Market Challenges & Risks of Cellular Trail Cameras

Table 60. Key Industry Trends of Cellular Trail Cameras

Table 61. Cellular Trail Cameras Raw Material

Table 62. Key Suppliers of Raw Materials

Table 63. Cellular Trail Cameras Distributors List

Table 64. Cellular Trail Cameras Customer List

Table 65. Global Cellular Trail Cameras Sales Forecast by Region (2025-2030) & (K Units)

Table 66. Global Cellular Trail Cameras Revenue Forecast by Region (2025-2030) & (\$ millions)

Table 67. Americas Cellular Trail Cameras Sales Forecast by Country (2025-2030) & (K Units)

Table 68. Americas Cellular Trail Cameras Revenue Forecast by Country (2025-2030) & (\$ millions)

Table 69. APAC Cellular Trail Cameras Sales Forecast by Region (2025-2030) & (K Units)

Table 70. APAC Cellular Trail Cameras Revenue Forecast by Region (2025-2030) & (\$ millions)

Table 71. Europe Cellular Trail Cameras Sales Forecast by Country (2025-2030) & (K Units)

Table 72. Europe Cellular Trail Cameras Revenue Forecast by Country (2025-2030) & (\$ millions)

Table 73. Middle East & Africa Cellular Trail Cameras Sales Forecast by Country (2025-2030) & (K Units)

Table 74. Middle East & Africa Cellular Trail Cameras Revenue Forecast by Country (2025-2030) & (\$ millions)

Table 75. Global Cellular Trail Cameras Sales Forecast by Type (2025-2030) & (K Units)

Table 76. Global Cellular Trail Cameras Revenue Forecast by Type (2025-2030) & (\$



Millions)

Table 77. Global Cellular Trail Cameras Sales Forecast by Application (2025-2030) & (K Units)

Table 78. Global Cellular Trail Cameras Revenue Forecast by Application (2025-2030) & (\$ Millions)

Table 79. Prometheus Group Basic Information, Cellular Trail Cameras Manufacturing Base, Sales Area and Its Competitors

Table 80. Prometheus Group Cellular Trail Cameras Product Portfolios and Specifications

Table 81. Prometheus Group Cellular Trail Cameras Sales (K Units), Revenue (\$ Million), Price (US\$/Unit) and Gross Margin (2019-2024)

Table 82. Prometheus Group Main Business

Table 83. Prometheus Group Latest Developments

Table 84. Vista Outdoor Basic Information, Cellular Trail Cameras Manufacturing Base, Sales Area and Its Competitors

Table 85. Vista Outdoor Cellular Trail Cameras Product Portfolios and Specifications

Table 86. Vista Outdoor Cellular Trail Cameras Sales (K Units), Revenue (\$ Million),

Price (US\$/Unit) and Gross Margin (2019-2024)

Table 87. Vista Outdoor Main Business

Table 88. Vista Outdoor Latest Developments

Table 89. GSM Outdoors Basic Information, Cellular Trail Cameras Manufacturing

Base, Sales Area and Its Competitors

Table 90. GSM Outdoors Cellular Trail Cameras Product Portfolios and Specifications

Table 91. GSM Outdoors Cellular Trail Cameras Sales (K Units), Revenue (\$ Million),

Price (US\$/Unit) and Gross Margin (2019-2024)

Table 92. GSM Outdoors Main Business

Table 93. GSM Outdoors Latest Developments

Table 94. Wildgame Innovations Basic Information, Cellular Trail Cameras

Manufacturing Base, Sales Area and Its Competitors

Table 95. Wildgame Innovations Cellular Trail Cameras Product Portfolios and Specifications

Table 96. Wildgame Innovations Cellular Trail Cameras Sales (K Units), Revenue (\$ Million), Price (US\$/Unit) and Gross Margin (2019-2024)

Table 97. Wildgame Innovations Main Business

Table 98. Wildgame Innovations Latest Developments

Table 99. Bgha Inc. Basic Information, Cellular Trail Cameras Manufacturing Base,

Sales Area and Its Competitors

Table 100. Bgha Inc. Cellular Trail Cameras Product Portfolios and Specifications

Table 101. Bgha Inc. Cellular Trail Cameras Sales (K Units), Revenue (\$ Million), Price



(US\$/Unit) and Gross Margin (2019-2024)

Table 102. Bgha Inc. Main Business

Table 103. Bgha Inc. Latest Developments

Table 104. EBSCO Industries Basic Information, Cellular Trail Cameras Manufacturing

Base, Sales Area and Its Competitors

Table 105. EBSCO Industries Cellular Trail Cameras Product Portfolios and Specifications

Table 106. EBSCO Industries Cellular Trail Cameras Sales (K Units), Revenue (\$

Million), Price (US\$/Unit) and Gross Margin (2019-2024)

Table 107. EBSCO Industries Main Business

Table 108. EBSCO Industries Latest Developments

Table 109. Reconyx Basic Information, Cellular Trail Cameras Manufacturing Base,

Sales Area and Its Competitors

Table 110. Reconyx Cellular Trail Cameras Product Portfolios and Specifications

Table 111. Reconyx Cellular Trail Cameras Sales (K Units), Revenue (\$ Million), Price

(US\$/Unit) and Gross Margin (2019-2024)

Table 112. Reconyx Main Business

Table 113. Reconyx Latest Developments

Table 114. Cuddeback Trailer and Equipment Basic Information, Cellular Trail Cameras

Manufacturing Base, Sales Area and Its Competitors

Table 115. Cuddeback Trailer and Equipment Cellular Trail Cameras Product Portfolios and Specifications

Table 116. Cuddeback Trailer and Equipment Cellular Trail Cameras Sales (K Units),

Revenue (\$ Million), Price (US\$/Unit) and Gross Margin (2019-2024)

Table 117. Cuddeback Trailer and Equipment Main Business

Table 118. Cuddeback Trailer and Equipment Latest Developments

Table 119. Covert Scouting Cameras Basic Information, Cellular Trail Cameras

Manufacturing Base, Sales Area and Its Competitors

Table 120. Covert Scouting Cameras Cellular Trail Cameras Product Portfolios and Specifications

Table 121. Covert Scouting Cameras Cellular Trail Cameras Sales (K Units), Revenue

(\$ Million), Price (US\$/Unit) and Gross Margin (2019-2024)

Table 122. Covert Scouting Cameras Main Business

Table 123. Covert Scouting Cameras Latest Developments

Table 124. Spypoint Basic Information, Cellular Trail Cameras Manufacturing Base,

Sales Area and Its Competitors

Table 125. Spypoint Cellular Trail Cameras Product Portfolios and Specifications

Table 126. Spypoint Cellular Trail Cameras Sales (K Units), Revenue (\$ Million), Price

(US\$/Unit) and Gross Margin (2019-2024)



Table 127. Spypoint Main Business

Table 128. Spypoint Latest Developments

Table 129. Bolymedia Basic Information, Cellular Trail Cameras Manufacturing Base,

Sales Area and Its Competitors

Table 130. Bolymedia Cellular Trail Cameras Product Portfolios and Specifications

Table 131. Bolymedia Cellular Trail Cameras Sales (K Units), Revenue (\$ Million), Price

(US\$/Unit) and Gross Margin (2019-2024)

Table 132. Bolymedia Main Business

Table 133. Bolymedia Latest Developments



List Of Figures

LIST OF FIGURES

- Figure 1. Picture of Cellular Trail Cameras
- Figure 2. Cellular Trail Cameras Report Years Considered
- Figure 3. Research Objectives
- Figure 4. Research Methodology
- Figure 5. Research Process and Data Source
- Figure 6. Global Cellular Trail Cameras Sales Growth Rate 2019-2030 (K Units)
- Figure 7. Global Cellular Trail Cameras Revenue Growth Rate 2019-2030 (\$ Millions)
- Figure 8. Cellular Trail Cameras Sales by Region (2019, 2023 & 2030) & (\$ Millions)
- Figure 9. Product Picture of Pixel Below 8MP
- Figure 10. Product Picture of Pixel 8-12MP
- Figure 11. Product Picture of Pixel Above 12MP
- Figure 12. Global Cellular Trail Cameras Sales Market Share by Type in 2023
- Figure 13. Global Cellular Trail Cameras Revenue Market Share by Type (2019-2024)
- Figure 14. Cellular Trail Cameras Consumed in Online Sales
- Figure 15. Global Cellular Trail Cameras Market: Online Sales (2019-2024) & (K Units)
- Figure 16. Cellular Trail Cameras Consumed in Offline Sales
- Figure 17. Global Cellular Trail Cameras Market: Offline Sales (2019-2024) & (K Units)
- Figure 18. Global Cellular Trail Cameras Sales Market Share by Application (2023)
- Figure 19. Global Cellular Trail Cameras Revenue Market Share by Application in 2023
- Figure 20. Cellular Trail Cameras Sales Market by Company in 2023 (K Units)
- Figure 21. Global Cellular Trail Cameras Sales Market Share by Company in 2023
- Figure 22. Cellular Trail Cameras Revenue Market by Company in 2023 (\$ Million)
- Figure 23. Global Cellular Trail Cameras Revenue Market Share by Company in 2023
- Figure 24. Global Cellular Trail Cameras Sales Market Share by Geographic Region (2019-2024)
- Figure 25. Global Cellular Trail Cameras Revenue Market Share by Geographic Region in 2023
- Figure 26. Americas Cellular Trail Cameras Sales 2019-2024 (K Units)
- Figure 27. Americas Cellular Trail Cameras Revenue 2019-2024 (\$ Millions)
- Figure 28. APAC Cellular Trail Cameras Sales 2019-2024 (K Units)
- Figure 29. APAC Cellular Trail Cameras Revenue 2019-2024 (\$ Millions)
- Figure 30. Europe Cellular Trail Cameras Sales 2019-2024 (K Units)
- Figure 31. Europe Cellular Trail Cameras Revenue 2019-2024 (\$ Millions)
- Figure 32. Middle East & Africa Cellular Trail Cameras Sales 2019-2024 (K Units)
- Figure 33. Middle East & Africa Cellular Trail Cameras Revenue 2019-2024 (\$ Millions)



- Figure 34. Americas Cellular Trail Cameras Sales Market Share by Country in 2023
- Figure 35. Americas Cellular Trail Cameras Revenue Market Share by Country in 2023
- Figure 36. Americas Cellular Trail Cameras Sales Market Share by Type (2019-2024)
- Figure 37. Americas Cellular Trail Cameras Sales Market Share by Application (2019-2024)
- Figure 38. United States Cellular Trail Cameras Revenue Growth 2019-2024 (\$ Millions)
- Figure 39. Canada Cellular Trail Cameras Revenue Growth 2019-2024 (\$ Millions)
- Figure 40. Mexico Cellular Trail Cameras Revenue Growth 2019-2024 (\$ Millions)
- Figure 41. Brazil Cellular Trail Cameras Revenue Growth 2019-2024 (\$ Millions)
- Figure 42. APAC Cellular Trail Cameras Sales Market Share by Region in 2023
- Figure 43. APAC Cellular Trail Cameras Revenue Market Share by Regions in 2023
- Figure 44. APAC Cellular Trail Cameras Sales Market Share by Type (2019-2024)
- Figure 45. APAC Cellular Trail Cameras Sales Market Share by Application (2019-2024)
- Figure 46. China Cellular Trail Cameras Revenue Growth 2019-2024 (\$ Millions)
- Figure 47. Japan Cellular Trail Cameras Revenue Growth 2019-2024 (\$ Millions)
- Figure 48. South Korea Cellular Trail Cameras Revenue Growth 2019-2024 (\$ Millions)
- Figure 49. Southeast Asia Cellular Trail Cameras Revenue Growth 2019-2024 (\$ Millions)
- Figure 50. India Cellular Trail Cameras Revenue Growth 2019-2024 (\$ Millions)
- Figure 51. Australia Cellular Trail Cameras Revenue Growth 2019-2024 (\$ Millions)
- Figure 52. China Taiwan Cellular Trail Cameras Revenue Growth 2019-2024 (\$ Millions)
- Figure 53. Europe Cellular Trail Cameras Sales Market Share by Country in 2023
- Figure 54. Europe Cellular Trail Cameras Revenue Market Share by Country in 2023
- Figure 55. Europe Cellular Trail Cameras Sales Market Share by Type (2019-2024)
- Figure 56. Europe Cellular Trail Cameras Sales Market Share by Application (2019-2024)
- Figure 57. Germany Cellular Trail Cameras Revenue Growth 2019-2024 (\$ Millions)
- Figure 58. France Cellular Trail Cameras Revenue Growth 2019-2024 (\$ Millions)
- Figure 59. UK Cellular Trail Cameras Revenue Growth 2019-2024 (\$ Millions)
- Figure 60. Italy Cellular Trail Cameras Revenue Growth 2019-2024 (\$ Millions)
- Figure 61. Russia Cellular Trail Cameras Revenue Growth 2019-2024 (\$ Millions)
- Figure 62. Middle East & Africa Cellular Trail Cameras Sales Market Share by Country in 2023
- Figure 63. Middle East & Africa Cellular Trail Cameras Revenue Market Share by Country in 2023
- Figure 64. Middle East & Africa Cellular Trail Cameras Sales Market Share by Type (2019-2024)



- Figure 65. Middle East & Africa Cellular Trail Cameras Sales Market Share by Application (2019-2024)
- Figure 66. Egypt Cellular Trail Cameras Revenue Growth 2019-2024 (\$ Millions)
- Figure 67. South Africa Cellular Trail Cameras Revenue Growth 2019-2024 (\$ Millions)
- Figure 68. Israel Cellular Trail Cameras Revenue Growth 2019-2024 (\$ Millions)
- Figure 69. Turkey Cellular Trail Cameras Revenue Growth 2019-2024 (\$ Millions)
- Figure 70. GCC Country Cellular Trail Cameras Revenue Growth 2019-2024 (\$ Millions)
- Figure 71. Manufacturing Cost Structure Analysis of Cellular Trail Cameras in 2023
- Figure 72. Manufacturing Process Analysis of Cellular Trail Cameras
- Figure 73. Industry Chain Structure of Cellular Trail Cameras
- Figure 74. Channels of Distribution
- Figure 75. Global Cellular Trail Cameras Sales Market Forecast by Region (2025-2030)
- Figure 76. Global Cellular Trail Cameras Revenue Market Share Forecast by Region (2025-2030)
- Figure 77. Global Cellular Trail Cameras Sales Market Share Forecast by Type (2025-2030)
- Figure 78. Global Cellular Trail Cameras Revenue Market Share Forecast by Type (2025-2030)
- Figure 79. Global Cellular Trail Cameras Sales Market Share Forecast by Application (2025-2030)
- Figure 80. Global Cellular Trail Cameras Revenue Market Share Forecast by Application (2025-2030)



I would like to order

Product name: Global Cellular Trail Cameras Market Growth 2024-2030
Product link: https://marketpublishers.com/r/GD012D6A9F22EN.html

Price: US\$ 3,660.00 (Single User License / Electronic Delivery)

If you want to order Corporate License or Hard Copy, please, contact our Customer

Service:

info@marketpublishers.com

Payment

First name:

To pay by Credit Card (Visa, MasterCard, American Express, PayPal), please, click button on product page https://marketpublishers.com/r/GD012D6A9F22EN.html

To pay by Wire Transfer, please, fill in your contact details in the form below:

Last name:	
Email:	
Company:	
Address:	
City:	
Zip code:	
Country:	
Tel:	
Fax:	
Your message:	
	**All fields are required
	Custumer signature

Please, note that by ordering from marketpublishers.com you are agreeing to our Terms & Conditions at https://marketpublishers.com/docs/terms.html

To place an order via fax simply print this form, fill in the information below and fax the completed form to +44 20 7900 3970