

# Global Catalyst For Gasoline Vehicles Market Growth 2023-2029

https://marketpublishers.com/r/G74AE77F94D5EN.html

Date: December 2023

Pages: 115

Price: US\$ 3,660.00 (Single User License)

ID: G74AE77F94D5EN

# **Abstracts**

The report requires updating with new data and is sent in 48 hours after order is placed.

According to our LPI (LP Information) latest study, the global Catalyst For Gasoline Vehicles market size was valued at US\$ million in 2022. With growing demand in downstream market, the Catalyst For Gasoline Vehicles is forecast to a readjusted size of US\$ million by 2029 with a CAGR of % during review period.

The research report highlights the growth potential of the global Catalyst For Gasoline Vehicles market. Catalyst For Gasoline Vehicles are expected to show stable growth in the future market. However, product differentiation, reducing costs, and supply chain optimization remain crucial for the widespread adoption of Catalyst For Gasoline Vehicles. Market players need to invest in research and development, forge strategic partnerships, and align their offerings with evolving consumer preferences to capitalize on the immense opportunities presented by the Catalyst For Gasoline Vehicles market.

#### Key Features:

The report on Catalyst For Gasoline Vehicles market reflects various aspects and provide valuable insights into the industry.

Market Size and Growth: The research report provide an overview of the current size and growth of the Catalyst For Gasoline Vehicles market. It may include historical data, market segmentation by Type (e.g., Quaternary Catalyst, Three-Way Catalyst), and regional breakdowns.

Market Drivers and Challenges: The report can identify and analyse the factors driving



the growth of the Catalyst For Gasoline Vehicles market, such as government regulations, environmental concerns, technological advancements, and changing consumer preferences. It can also highlight the challenges faced by the industry, including infrastructure limitations, range anxiety, and high upfront costs.

Competitive Landscape: The research report provides analysis of the competitive landscape within the Catalyst For Gasoline Vehicles market. It includes profiles of key players, their market share, strategies, and product offerings. The report can also highlight emerging players and their potential impact on the market.

Technological Developments: The research report can delve into the latest technological developments in the Catalyst For Gasoline Vehicles industry. This include advancements in Catalyst For Gasoline Vehicles technology, Catalyst For Gasoline Vehicles new entrants, Catalyst For Gasoline Vehicles new investment, and other innovations that are shaping the future of Catalyst For Gasoline Vehicles.

Downstream Procumbent Preference: The report can shed light on customer procumbent behaviour and adoption trends in the Catalyst For Gasoline Vehicles market. It includes factors influencing customer ' purchasing decisions, preferences for Catalyst For Gasoline Vehicles product.

Government Policies and Incentives: The research report analyse the impact of government policies and incentives on the Catalyst For Gasoline Vehicles market. This may include an assessment of regulatory frameworks, subsidies, tax incentives, and other measures aimed at promoting Catalyst For Gasoline Vehicles market. The report also evaluates the effectiveness of these policies in driving market growth.

Environmental Impact and Sustainability: The research report assess the environmental impact and sustainability aspects of the Catalyst For Gasoline Vehicles market.

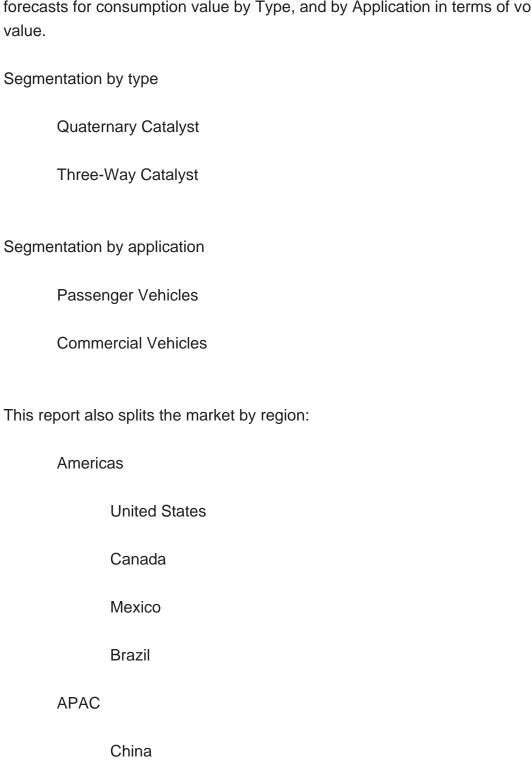
Market Forecasts and Future Outlook: Based on the analysis conducted, the research report provide market forecasts and outlook for the Catalyst For Gasoline Vehicles industry. This includes projections of market size, growth rates, regional trends, and predictions on technological advancements and policy developments.

Recommendations and Opportunities: The report conclude with recommendations for industry stakeholders, policymakers, and investors. It highlights potential opportunities for market players to capitalize on emerging trends, overcome challenges, and contribute to the growth and development of the Catalyst For Gasoline Vehicles market.



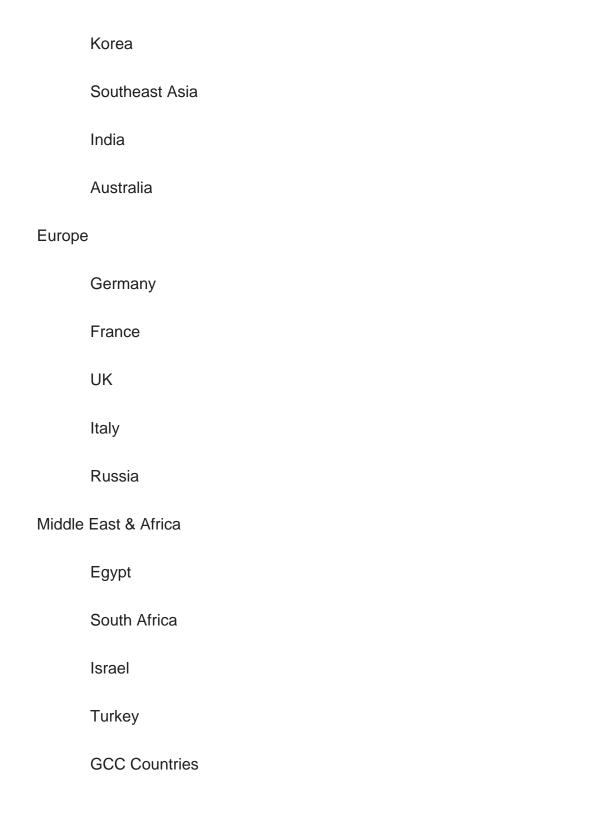
## Market Segmentation:

Catalyst For Gasoline Vehicles market is split by Type and by Application. For the period 2018-2029, the growth among segments provides accurate calculations and forecasts for consumption value by Type, and by Application in terms of volume and value



Japan

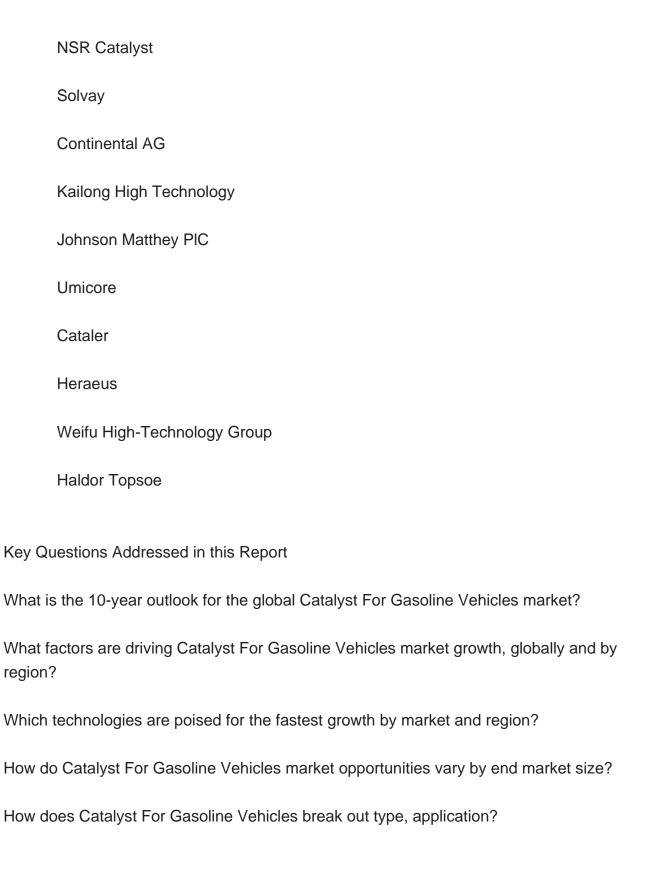




The below companies that are profiled have been selected based on inputs gathered from primary experts and analyzing the company's coverage, product portfolio, its market penetration.

**BASF** 







### **Contents**

#### 1 SCOPE OF THE REPORT

- 1.1 Market Introduction
- 1.2 Years Considered
- 1.3 Research Objectives
- 1.4 Market Research Methodology
- 1.5 Research Process and Data Source
- 1.6 Economic Indicators
- 1.7 Currency Considered
- 1.8 Market Estimation Caveats

#### **2 EXECUTIVE SUMMARY**

- 2.1 World Market Overview
  - 2.1.1 Global Catalyst For Gasoline Vehicles Annual Sales 2018-2029
- 2.1.2 World Current & Future Analysis for Catalyst For Gasoline Vehicles by Geographic Region, 2018, 2022 & 2029
- 2.1.3 World Current & Future Analysis for Catalyst For Gasoline Vehicles by Country/Region, 2018, 2022 & 2029
- 2.2 Catalyst For Gasoline Vehicles Segment by Type
  - 2.2.1 Quaternary Catalyst
  - 2.2.2 Three-Way Catalyst
- 2.3 Catalyst For Gasoline Vehicles Sales by Type
  - 2.3.1 Global Catalyst For Gasoline Vehicles Sales Market Share by Type (2018-2023)
- 2.3.2 Global Catalyst For Gasoline Vehicles Revenue and Market Share by Type (2018-2023)
- 2.3.3 Global Catalyst For Gasoline Vehicles Sale Price by Type (2018-2023)
- 2.4 Catalyst For Gasoline Vehicles Segment by Application
  - 2.4.1 Passenger Vehicles
  - 2.4.2 Commercial Vehicles
- 2.5 Catalyst For Gasoline Vehicles Sales by Application
- 2.5.1 Global Catalyst For Gasoline Vehicles Sale Market Share by Application (2018-2023)
- 2.5.2 Global Catalyst For Gasoline Vehicles Revenue and Market Share by Application (2018-2023)
  - 2.5.3 Global Catalyst For Gasoline Vehicles Sale Price by Application (2018-2023)



#### 3 GLOBAL CATALYST FOR GASOLINE VEHICLES BY COMPANY

- 3.1 Global Catalyst For Gasoline Vehicles Breakdown Data by Company
  - 3.1.1 Global Catalyst For Gasoline Vehicles Annual Sales by Company (2018-2023)
- 3.1.2 Global Catalyst For Gasoline Vehicles Sales Market Share by Company (2018-2023)
- 3.2 Global Catalyst For Gasoline Vehicles Annual Revenue by Company (2018-2023)
- 3.2.1 Global Catalyst For Gasoline Vehicles Revenue by Company (2018-2023)
- 3.2.2 Global Catalyst For Gasoline Vehicles Revenue Market Share by Company (2018-2023)
- 3.3 Global Catalyst For Gasoline Vehicles Sale Price by Company
- 3.4 Key Manufacturers Catalyst For Gasoline Vehicles Producing Area Distribution, Sales Area, Product Type
- 3.4.1 Key Manufacturers Catalyst For Gasoline Vehicles Product Location Distribution
- 3.4.2 Players Catalyst For Gasoline Vehicles Products Offered
- 3.5 Market Concentration Rate Analysis
  - 3.5.1 Competition Landscape Analysis
  - 3.5.2 Concentration Ratio (CR3, CR5 and CR10) & (2018-2023)
- 3.6 New Products and Potential Entrants
- 3.7 Mergers & Acquisitions, Expansion

# 4 WORLD HISTORIC REVIEW FOR CATALYST FOR GASOLINE VEHICLES BY GEOGRAPHIC REGION

- 4.1 World Historic Catalyst For Gasoline Vehicles Market Size by Geographic Region (2018-2023)
- 4.1.1 Global Catalyst For Gasoline Vehicles Annual Sales by Geographic Region (2018-2023)
- 4.1.2 Global Catalyst For Gasoline Vehicles Annual Revenue by Geographic Region (2018-2023)
- 4.2 World Historic Catalyst For Gasoline Vehicles Market Size by Country/Region (2018-2023)
- 4.2.1 Global Catalyst For Gasoline Vehicles Annual Sales by Country/Region (2018-2023)
- 4.2.2 Global Catalyst For Gasoline Vehicles Annual Revenue by Country/Region (2018-2023)
- 4.3 Americas Catalyst For Gasoline Vehicles Sales Growth
- 4.4 APAC Catalyst For Gasoline Vehicles Sales Growth
- 4.5 Europe Catalyst For Gasoline Vehicles Sales Growth



#### 4.6 Middle East & Africa Catalyst For Gasoline Vehicles Sales Growth

#### **5 AMERICAS**

- 5.1 Americas Catalyst For Gasoline Vehicles Sales by Country
  - 5.1.1 Americas Catalyst For Gasoline Vehicles Sales by Country (2018-2023)
  - 5.1.2 Americas Catalyst For Gasoline Vehicles Revenue by Country (2018-2023)
- 5.2 Americas Catalyst For Gasoline Vehicles Sales by Type
- 5.3 Americas Catalyst For Gasoline Vehicles Sales by Application
- 5.4 United States
- 5.5 Canada
- 5.6 Mexico
- 5.7 Brazil

#### 6 APAC

- 6.1 APAC Catalyst For Gasoline Vehicles Sales by Region
  - 6.1.1 APAC Catalyst For Gasoline Vehicles Sales by Region (2018-2023)
  - 6.1.2 APAC Catalyst For Gasoline Vehicles Revenue by Region (2018-2023)
- 6.2 APAC Catalyst For Gasoline Vehicles Sales by Type
- 6.3 APAC Catalyst For Gasoline Vehicles Sales by Application
- 6.4 China
- 6.5 Japan
- 6.6 South Korea
- 6.7 Southeast Asia
- 6.8 India
- 6.9 Australia
- 6.10 China Taiwan

#### **7 EUROPE**

- 7.1 Europe Catalyst For Gasoline Vehicles by Country
  - 7.1.1 Europe Catalyst For Gasoline Vehicles Sales by Country (2018-2023)
  - 7.1.2 Europe Catalyst For Gasoline Vehicles Revenue by Country (2018-2023)
- 7.2 Europe Catalyst For Gasoline Vehicles Sales by Type
- 7.3 Europe Catalyst For Gasoline Vehicles Sales by Application
- 7.4 Germany
- 7.5 France
- 7.6 UK



- 7.7 Italy
- 7.8 Russia

#### **8 MIDDLE EAST & AFRICA**

- 8.1 Middle East & Africa Catalyst For Gasoline Vehicles by Country
- 8.1.1 Middle East & Africa Catalyst For Gasoline Vehicles Sales by Country (2018-2023)
- 8.1.2 Middle East & Africa Catalyst For Gasoline Vehicles Revenue by Country (2018-2023)
- 8.2 Middle East & Africa Catalyst For Gasoline Vehicles Sales by Type
- 8.3 Middle East & Africa Catalyst For Gasoline Vehicles Sales by Application
- 8.4 Egypt
- 8.5 South Africa
- 8.6 Israel
- 8.7 Turkey
- 8.8 GCC Countries

#### 9 MARKET DRIVERS, CHALLENGES AND TRENDS

- 9.1 Market Drivers & Growth Opportunities
- 9.2 Market Challenges & Risks
- 9.3 Industry Trends

#### 10 MANUFACTURING COST STRUCTURE ANALYSIS

- 10.1 Raw Material and Suppliers
- 10.2 Manufacturing Cost Structure Analysis of Catalyst For Gasoline Vehicles
- 10.3 Manufacturing Process Analysis of Catalyst For Gasoline Vehicles
- 10.4 Industry Chain Structure of Catalyst For Gasoline Vehicles

#### 11 MARKETING, DISTRIBUTORS AND CUSTOMER

- 11.1 Sales Channel
  - 11.1.1 Direct Channels
  - 11.1.2 Indirect Channels
- 11.2 Catalyst For Gasoline Vehicles Distributors
- 11.3 Catalyst For Gasoline Vehicles Customer



# 12 WORLD FORECAST REVIEW FOR CATALYST FOR GASOLINE VEHICLES BY GEOGRAPHIC REGION

- 12.1 Global Catalyst For Gasoline Vehicles Market Size Forecast by Region
  - 12.1.1 Global Catalyst For Gasoline Vehicles Forecast by Region (2024-2029)
- 12.1.2 Global Catalyst For Gasoline Vehicles Annual Revenue Forecast by Region (2024-2029)
- 12.2 Americas Forecast by Country
- 12.3 APAC Forecast by Region
- 12.4 Europe Forecast by Country
- 12.5 Middle East & Africa Forecast by Country
- 12.6 Global Catalyst For Gasoline Vehicles Forecast by Type
- 12.7 Global Catalyst For Gasoline Vehicles Forecast by Application

#### 13 KEY PLAYERS ANALYSIS

- 13.1 BASF
  - 13.1.1 BASF Company Information
  - 13.1.2 BASF Catalyst For Gasoline Vehicles Product Portfolios and Specifications
- 13.1.3 BASF Catalyst For Gasoline Vehicles Sales, Revenue, Price and Gross Margin (2018-2023)
  - 13.1.4 BASF Main Business Overview
  - 13.1.5 BASF Latest Developments
- 13.2 NSR Catalyst
  - 13.2.1 NSR Catalyst Company Information
- 13.2.2 NSR Catalyst Catalyst For Gasoline Vehicles Product Portfolios and Specifications
- 13.2.3 NSR Catalyst Catalyst For Gasoline Vehicles Sales, Revenue, Price and Gross Margin (2018-2023)
  - 13.2.4 NSR Catalyst Main Business Overview
  - 13.2.5 NSR Catalyst Latest Developments
- 13.3 Solvay
  - 13.3.1 Solvay Company Information
  - 13.3.2 Solvay Catalyst For Gasoline Vehicles Product Portfolios and Specifications
- 13.3.3 Solvay Catalyst For Gasoline Vehicles Sales, Revenue, Price and Gross Margin (2018-2023)
  - 13.3.4 Solvay Main Business Overview
  - 13.3.5 Solvay Latest Developments
- 13.4 Continental AG



- 13.4.1 Continental AG Company Information
- 13.4.2 Continental AG Catalyst For Gasoline Vehicles Product Portfolios and Specifications
- 13.4.3 Continental AG Catalyst For Gasoline Vehicles Sales, Revenue, Price and Gross Margin (2018-2023)
  - 13.4.4 Continental AG Main Business Overview
  - 13.4.5 Continental AG Latest Developments
- 13.5 Kailong High Technology
  - 13.5.1 Kailong High Technology Company Information
- 13.5.2 Kailong High Technology Catalyst For Gasoline Vehicles Product Portfolios and Specifications
- 13.5.3 Kailong High Technology Catalyst For Gasoline Vehicles Sales, Revenue, Price and Gross Margin (2018-2023)
  - 13.5.4 Kailong High Technology Main Business Overview
  - 13.5.5 Kailong High Technology Latest Developments
- 13.6 Johnson Matthey PIC
  - 13.6.1 Johnson Matthey PIC Company Information
- 13.6.2 Johnson Matthey PIC Catalyst For Gasoline Vehicles Product Portfolios and Specifications
- 13.6.3 Johnson Matthey PIC Catalyst For Gasoline Vehicles Sales, Revenue, Price and Gross Margin (2018-2023)
  - 13.6.4 Johnson Matthey PIC Main Business Overview
  - 13.6.5 Johnson Matthey PIC Latest Developments
- 13.7 Umicore
  - 13.7.1 Umicore Company Information
  - 13.7.2 Umicore Catalyst For Gasoline Vehicles Product Portfolios and Specifications
- 13.7.3 Umicore Catalyst For Gasoline Vehicles Sales, Revenue, Price and Gross Margin (2018-2023)
  - 13.7.4 Umicore Main Business Overview
  - 13.7.5 Umicore Latest Developments
- 13.8 Cataler
  - 13.8.1 Cataler Company Information
  - 13.8.2 Cataler Catalyst For Gasoline Vehicles Product Portfolios and Specifications
- 13.8.3 Cataler Catalyst For Gasoline Vehicles Sales, Revenue, Price and Gross Margin (2018-2023)
- viaigiii (2010 2020)
- 13.8.4 Cataler Main Business Overview
- 13.8.5 Cataler Latest Developments
- 13.9 Heraeus
- 13.9.1 Heraeus Company Information



- 13.9.2 Heraeus Catalyst For Gasoline Vehicles Product Portfolios and Specifications
- 13.9.3 Heraeus Catalyst For Gasoline Vehicles Sales, Revenue, Price and Gross Margin (2018-2023)
  - 13.9.4 Heraeus Main Business Overview
  - 13.9.5 Heraeus Latest Developments
- 13.10 Weifu High-Technology Group
  - 13.10.1 Weifu High-Technology Group Company Information
- 13.10.2 Weifu High-Technology Group Catalyst For Gasoline Vehicles Product Portfolios and Specifications
- 13.10.3 Weifu High-Technology Group Catalyst For Gasoline Vehicles Sales, Revenue, Price and Gross Margin (2018-2023)
  - 13.10.4 Weifu High-Technology Group Main Business Overview
  - 13.10.5 Weifu High-Technology Group Latest Developments
- 13.11 Haldor Topsoe
  - 13.11.1 Haldor Topsoe Company Information
- 13.11.2 Haldor Topsoe Catalyst For Gasoline Vehicles Product Portfolios and Specifications
- 13.11.3 Haldor Topsoe Catalyst For Gasoline Vehicles Sales, Revenue, Price and Gross Margin (2018-2023)
  - 13.11.4 Haldor Topsoe Main Business Overview
  - 13.11.5 Haldor Topsoe Latest Developments

#### 14 RESEARCH FINDINGS AND CONCLUSION



## **List Of Tables**

#### LIST OF TABLES

- Table 1. Catalyst For Gasoline Vehicles Annual Sales CAGR by Geographic Region (2018, 2022 & 2029) & (\$ millions)
- Table 2. Catalyst For Gasoline Vehicles Annual Sales CAGR by Country/Region (2018, 2022 & 2029) & (\$ millions)
- Table 3. Major Players of Quaternary Catalyst
- Table 4. Major Players of Three-Way Catalyst
- Table 5. Global Catalyst For Gasoline Vehicles Sales by Type (2018-2023) & (Tons)
- Table 6. Global Catalyst For Gasoline Vehicles Sales Market Share by Type (2018-2023)
- Table 7. Global Catalyst For Gasoline Vehicles Revenue by Type (2018-2023) & (\$million)
- Table 8. Global Catalyst For Gasoline Vehicles Revenue Market Share by Type (2018-2023)
- Table 9. Global Catalyst For Gasoline Vehicles Sale Price by Type (2018-2023) & (US\$/Ton)
- Table 10. Global Catalyst For Gasoline Vehicles Sales by Application (2018-2023) & (Tons)
- Table 11. Global Catalyst For Gasoline Vehicles Sales Market Share by Application (2018-2023)
- Table 12. Global Catalyst For Gasoline Vehicles Revenue by Application (2018-2023)
- Table 13. Global Catalyst For Gasoline Vehicles Revenue Market Share by Application (2018-2023)
- Table 14. Global Catalyst For Gasoline Vehicles Sale Price by Application (2018-2023) & (US\$/Ton)
- Table 15. Global Catalyst For Gasoline Vehicles Sales by Company (2018-2023) & (Tons)
- Table 16. Global Catalyst For Gasoline Vehicles Sales Market Share by Company (2018-2023)
- Table 17. Global Catalyst For Gasoline Vehicles Revenue by Company (2018-2023) (\$ Millions)
- Table 18. Global Catalyst For Gasoline Vehicles Revenue Market Share by Company (2018-2023)
- Table 19. Global Catalyst For Gasoline Vehicles Sale Price by Company (2018-2023) & (US\$/Ton)
- Table 20. Key Manufacturers Catalyst For Gasoline Vehicles Producing Area



Distribution and Sales Area

Table 21. Players Catalyst For Gasoline Vehicles Products Offered

Table 22. Catalyst For Gasoline Vehicles Concentration Ratio (CR3, CR5 and CR10) & (2018-2023)

Table 23. New Products and Potential Entrants

Table 24. Mergers & Acquisitions, Expansion

Table 25. Global Catalyst For Gasoline Vehicles Sales by Geographic Region (2018-2023) & (Tons)

Table 26. Global Catalyst For Gasoline Vehicles Sales Market Share Geographic Region (2018-2023)

Table 27. Global Catalyst For Gasoline Vehicles Revenue by Geographic Region (2018-2023) & (\$ millions)

Table 28. Global Catalyst For Gasoline Vehicles Revenue Market Share by Geographic Region (2018-2023)

Table 29. Global Catalyst For Gasoline Vehicles Sales by Country/Region (2018-2023) & (Tons)

Table 30. Global Catalyst For Gasoline Vehicles Sales Market Share by Country/Region (2018-2023)

Table 31. Global Catalyst For Gasoline Vehicles Revenue by Country/Region (2018-2023) & (\$ millions)

Table 32. Global Catalyst For Gasoline Vehicles Revenue Market Share by Country/Region (2018-2023)

Table 33. Americas Catalyst For Gasoline Vehicles Sales by Country (2018-2023) & (Tons)

Table 34. Americas Catalyst For Gasoline Vehicles Sales Market Share by Country (2018-2023)

Table 35. Americas Catalyst For Gasoline Vehicles Revenue by Country (2018-2023) & (\$ Millions)

Table 36. Americas Catalyst For Gasoline Vehicles Revenue Market Share by Country (2018-2023)

Table 37. Americas Catalyst For Gasoline Vehicles Sales by Type (2018-2023) & (Tons)

Table 38. Americas Catalyst For Gasoline Vehicles Sales by Application (2018-2023) & (Tons)

Table 39. APAC Catalyst For Gasoline Vehicles Sales by Region (2018-2023) & (Tons)

Table 40. APAC Catalyst For Gasoline Vehicles Sales Market Share by Region (2018-2023)

Table 41. APAC Catalyst For Gasoline Vehicles Revenue by Region (2018-2023) & (\$ Millions)



- Table 42. APAC Catalyst For Gasoline Vehicles Revenue Market Share by Region (2018-2023)
- Table 43. APAC Catalyst For Gasoline Vehicles Sales by Type (2018-2023) & (Tons)
- Table 44. APAC Catalyst For Gasoline Vehicles Sales by Application (2018-2023) & (Tons)
- Table 45. Europe Catalyst For Gasoline Vehicles Sales by Country (2018-2023) & (Tons)
- Table 46. Europe Catalyst For Gasoline Vehicles Sales Market Share by Country (2018-2023)
- Table 47. Europe Catalyst For Gasoline Vehicles Revenue by Country (2018-2023) & (\$ Millions)
- Table 48. Europe Catalyst For Gasoline Vehicles Revenue Market Share by Country (2018-2023)
- Table 49. Europe Catalyst For Gasoline Vehicles Sales by Type (2018-2023) & (Tons)
- Table 50. Europe Catalyst For Gasoline Vehicles Sales by Application (2018-2023) & (Tons)
- Table 51. Middle East & Africa Catalyst For Gasoline Vehicles Sales by Country (2018-2023) & (Tons)
- Table 52. Middle East & Africa Catalyst For Gasoline Vehicles Sales Market Share by Country (2018-2023)
- Table 53. Middle East & Africa Catalyst For Gasoline Vehicles Revenue by Country (2018-2023) & (\$ Millions)
- Table 54. Middle East & Africa Catalyst For Gasoline Vehicles Revenue Market Share by Country (2018-2023)
- Table 55. Middle East & Africa Catalyst For Gasoline Vehicles Sales by Type (2018-2023) & (Tons)
- Table 56. Middle East & Africa Catalyst For Gasoline Vehicles Sales by Application (2018-2023) & (Tons)
- Table 57. Key Market Drivers & Growth Opportunities of Catalyst For Gasoline Vehicles
- Table 58. Key Market Challenges & Risks of Catalyst For Gasoline Vehicles
- Table 59. Key Industry Trends of Catalyst For Gasoline Vehicles
- Table 60. Catalyst For Gasoline Vehicles Raw Material
- Table 61. Key Suppliers of Raw Materials
- Table 62. Catalyst For Gasoline Vehicles Distributors List
- Table 63. Catalyst For Gasoline Vehicles Customer List
- Table 64. Global Catalyst For Gasoline Vehicles Sales Forecast by Region (2024-2029) & (Tons)
- Table 65. Global Catalyst For Gasoline Vehicles Revenue Forecast by Region (2024-2029) & (\$ millions)



Table 66. Americas Catalyst For Gasoline Vehicles Sales Forecast by Country (2024-2029) & (Tons)

Table 67. Americas Catalyst For Gasoline Vehicles Revenue Forecast by Country (2024-2029) & (\$ millions)

Table 68. APAC Catalyst For Gasoline Vehicles Sales Forecast by Region (2024-2029) & (Tons)

Table 69. APAC Catalyst For Gasoline Vehicles Revenue Forecast by Region (2024-2029) & (\$ millions)

Table 70. Europe Catalyst For Gasoline Vehicles Sales Forecast by Country (2024-2029) & (Tons)

Table 71. Europe Catalyst For Gasoline Vehicles Revenue Forecast by Country (2024-2029) & (\$ millions)

Table 72. Middle East & Africa Catalyst For Gasoline Vehicles Sales Forecast by Country (2024-2029) & (Tons)

Table 73. Middle East & Africa Catalyst For Gasoline Vehicles Revenue Forecast by Country (2024-2029) & (\$ millions)

Table 74. Global Catalyst For Gasoline Vehicles Sales Forecast by Type (2024-2029) & (Tons)

Table 75. Global Catalyst For Gasoline Vehicles Revenue Forecast by Type (2024-2029) & (\$ Millions)

Table 76. Global Catalyst For Gasoline Vehicles Sales Forecast by Application (2024-2029) & (Tons)

Table 77. Global Catalyst For Gasoline Vehicles Revenue Forecast by Application (2024-2029) & (\$ Millions)

Table 78. BASF Basic Information, Catalyst For Gasoline Vehicles Manufacturing Base, Sales Area and Its Competitors

Table 79. BASF Catalyst For Gasoline Vehicles Product Portfolios and Specifications

Table 80. BASF Catalyst For Gasoline Vehicles Sales (Tons), Revenue (\$ Million), Price (US\$/Ton) and Gross Margin (2018-2023)

Table 81. BASF Main Business

Table 82. BASF Latest Developments

Table 83. NSR Catalyst Basic Information, Catalyst For Gasoline Vehicles

Manufacturing Base, Sales Area and Its Competitors

Table 84. NSR Catalyst Catalyst For Gasoline Vehicles Product Portfolios and Specifications

Table 85. NSR Catalyst Catalyst For Gasoline Vehicles Sales (Tons), Revenue (\$ Million), Price (US\$/Ton) and Gross Margin (2018-2023)

Table 86. NSR Catalyst Main Business

Table 87. NSR Catalyst Latest Developments



Table 88. Solvay Basic Information, Catalyst For Gasoline Vehicles Manufacturing Base, Sales Area and Its Competitors

Table 89. Solvay Catalyst For Gasoline Vehicles Product Portfolios and Specifications

Table 90. Solvay Catalyst For Gasoline Vehicles Sales (Tons), Revenue (\$ Million),

Price (US\$/Ton) and Gross Margin (2018-2023)

Table 91. Solvay Main Business

Table 92. Solvay Latest Developments

Table 93. Continental AG Basic Information, Catalyst For Gasoline Vehicles

Manufacturing Base, Sales Area and Its Competitors

Table 94. Continental AG Catalyst For Gasoline Vehicles Product Portfolios and Specifications

Table 95. Continental AG Catalyst For Gasoline Vehicles Sales (Tons), Revenue (\$ Million), Price (US\$/Ton) and Gross Margin (2018-2023)

Table 96. Continental AG Main Business

Table 97. Continental AG Latest Developments

Table 98. Kailong High Technology Basic Information, Catalyst For Gasoline Vehicles Manufacturing Base, Sales Area and Its Competitors

Table 99. Kailong High Technology Catalyst For Gasoline Vehicles Product Portfolios and Specifications

Table 100. Kailong High Technology Catalyst For Gasoline Vehicles Sales (Tons),

Revenue (\$ Million), Price (US\$/Ton) and Gross Margin (2018-2023)

Table 101. Kailong High Technology Main Business

Table 102. Kailong High Technology Latest Developments

Table 103. Johnson Matthey PIC Basic Information, Catalyst For Gasoline Vehicles Manufacturing Base, Sales Area and Its Competitors

Table 104. Johnson Matthey PIC Catalyst For Gasoline Vehicles Product Portfolios and Specifications

Table 105. Johnson Matthey PIC Catalyst For Gasoline Vehicles Sales (Tons), Revenue (\$ Million), Price (US\$/Ton) and Gross Margin (2018-2023)

Table 106. Johnson Matthey PIC Main Business

Table 107. Johnson Matthey PIC Latest Developments

Table 108. Umicore Basic Information, Catalyst For Gasoline Vehicles Manufacturing Base, Sales Area and Its Competitors

Table 109. Umicore Catalyst For Gasoline Vehicles Product Portfolios and Specifications

Table 110. Umicore Catalyst For Gasoline Vehicles Sales (Tons), Revenue (\$ Million),

Price (US\$/Ton) and Gross Margin (2018-2023)

Table 111. Umicore Main Business

Table 112. Umicore Latest Developments



Table 113. Cataler Basic Information, Catalyst For Gasoline Vehicles Manufacturing Base, Sales Area and Its Competitors

Table 114. Cataler Catalyst For Gasoline Vehicles Product Portfolios and Specifications

Table 115. Cataler Catalyst For Gasoline Vehicles Sales (Tons), Revenue (\$ Million),

Price (US\$/Ton) and Gross Margin (2018-2023)

Table 116. Cataler Main Business

Table 117. Cataler Latest Developments

Table 118. Heraeus Basic Information, Catalyst For Gasoline Vehicles Manufacturing

Base, Sales Area and Its Competitors

Table 119. Heraeus Catalyst For Gasoline Vehicles Product Portfolios and Specifications

Table 120. Heraeus Catalyst For Gasoline Vehicles Sales (Tons), Revenue (\$ Million),

Price (US\$/Ton) and Gross Margin (2018-2023)

Table 121. Heraeus Main Business

Table 122. Heraeus Latest Developments

Table 123. Weifu High-Technology Group Basic Information, Catalyst For Gasoline

Vehicles Manufacturing Base, Sales Area and Its Competitors

Table 124. Weifu High-Technology Group Catalyst For Gasoline Vehicles Product Portfolios and Specifications

Table 125. Weifu High-Technology Group Catalyst For Gasoline Vehicles Sales (Tons),

Revenue (\$ Million), Price (US\$/Ton) and Gross Margin (2018-2023)

Table 126. Weifu High-Technology Group Main Business

Table 127. Weifu High-Technology Group Latest Developments

Table 128. Haldor Topsoe Basic Information, Catalyst For Gasoline Vehicles

Manufacturing Base, Sales Area and Its Competitors

Table 129. Haldor Topsoe Catalyst For Gasoline Vehicles Product Portfolios and Specifications

Table 130. Haldor Topsoe Catalyst For Gasoline Vehicles Sales (Tons), Revenue (\$

Million), Price (US\$/Ton) and Gross Margin (2018-2023)

Table 131. Haldor Topsoe Main Business

Table 132. Haldor Topsoe Latest Developments



# **List Of Figures**

#### **LIST OF FIGURES**

- Figure 1. Picture of Catalyst For Gasoline Vehicles
- Figure 2. Catalyst For Gasoline Vehicles Report Years Considered
- Figure 3. Research Objectives
- Figure 4. Research Methodology
- Figure 5. Research Process and Data Source
- Figure 6. Global Catalyst For Gasoline Vehicles Sales Growth Rate 2018-2029 (Tons)
- Figure 7. Global Catalyst For Gasoline Vehicles Revenue Growth Rate 2018-2029 (\$ Millions)
- Figure 8. Catalyst For Gasoline Vehicles Sales by Region (2018, 2022 & 2029) & (\$ Millions)
- Figure 9. Product Picture of Quaternary Catalyst
- Figure 10. Product Picture of Three-Way Catalyst
- Figure 11. Global Catalyst For Gasoline Vehicles Sales Market Share by Type in 2022
- Figure 12. Global Catalyst For Gasoline Vehicles Revenue Market Share by Type (2018-2023)
- Figure 13. Catalyst For Gasoline Vehicles Consumed in Passenger Vehicles
- Figure 14. Global Catalyst For Gasoline Vehicles Market: Passenger Vehicles (2018-2023) & (Tons)
- Figure 15. Catalyst For Gasoline Vehicles Consumed in Commercial Vehicles
- Figure 16. Global Catalyst For Gasoline Vehicles Market: Commercial Vehicles (2018-2023) & (Tons)
- Figure 17. Global Catalyst For Gasoline Vehicles Sales Market Share by Application (2022)
- Figure 18. Global Catalyst For Gasoline Vehicles Revenue Market Share by Application in 2022
- Figure 19. Catalyst For Gasoline Vehicles Sales Market by Company in 2022 (Tons)
- Figure 20. Global Catalyst For Gasoline Vehicles Sales Market Share by Company in 2022
- Figure 21. Catalyst For Gasoline Vehicles Revenue Market by Company in 2022 (\$ Million)
- Figure 22. Global Catalyst For Gasoline Vehicles Revenue Market Share by Company in 2022
- Figure 23. Global Catalyst For Gasoline Vehicles Sales Market Share by Geographic Region (2018-2023)
- Figure 24. Global Catalyst For Gasoline Vehicles Revenue Market Share by Geographic



Region in 2022

(2018-2023)

- Figure 25. Americas Catalyst For Gasoline Vehicles Sales 2018-2023 (Tons)
- Figure 26. Americas Catalyst For Gasoline Vehicles Revenue 2018-2023 (\$ Millions)
- Figure 27. APAC Catalyst For Gasoline Vehicles Sales 2018-2023 (Tons)
- Figure 28. APAC Catalyst For Gasoline Vehicles Revenue 2018-2023 (\$ Millions)
- Figure 29. Europe Catalyst For Gasoline Vehicles Sales 2018-2023 (Tons)
- Figure 30. Europe Catalyst For Gasoline Vehicles Revenue 2018-2023 (\$ Millions)
- Figure 31. Middle East & Africa Catalyst For Gasoline Vehicles Sales 2018-2023 (Tons)
- Figure 32. Middle East & Africa Catalyst For Gasoline Vehicles Revenue 2018-2023 (\$ Millions)
- Figure 33. Americas Catalyst For Gasoline Vehicles Sales Market Share by Country in 2022
- Figure 34. Americas Catalyst For Gasoline Vehicles Revenue Market Share by Country in 2022
- Figure 35. Americas Catalyst For Gasoline Vehicles Sales Market Share by Type (2018-2023)
- Figure 36. Americas Catalyst For Gasoline Vehicles Sales Market Share by Application (2018-2023)
- Figure 37. United States Catalyst For Gasoline Vehicles Revenue Growth 2018-2023 (\$ Millions)
- Figure 38. Canada Catalyst For Gasoline Vehicles Revenue Growth 2018-2023 (\$ Millions)
- Figure 39. Mexico Catalyst For Gasoline Vehicles Revenue Growth 2018-2023 (\$ Millions)
- Figure 40. Brazil Catalyst For Gasoline Vehicles Revenue Growth 2018-2023 (\$ Millions)
- Figure 41. APAC Catalyst For Gasoline Vehicles Sales Market Share by Region in 2022 Figure 42. APAC Catalyst For Gasoline Vehicles Revenue Market Share by Regions in
- 2022 Figure 43. APAC Catalyst For Gasoline Vehicles Sales Market Share by Type
- Figure 44. APAC Catalyst For Gasoline Vehicles Sales Market Share by Application (2018-2023)
- Figure 45. China Catalyst For Gasoline Vehicles Revenue Growth 2018-2023 (\$ Millions)
- Figure 46. Japan Catalyst For Gasoline Vehicles Revenue Growth 2018-2023 (\$ Millions)
- Figure 47. South Korea Catalyst For Gasoline Vehicles Revenue Growth 2018-2023 (\$ Millions)



- Figure 48. Southeast Asia Catalyst For Gasoline Vehicles Revenue Growth 2018-2023 (\$ Millions)
- Figure 49. India Catalyst For Gasoline Vehicles Revenue Growth 2018-2023 (\$ Millions)
- Figure 50. Australia Catalyst For Gasoline Vehicles Revenue Growth 2018-2023 (\$ Millions)
- Figure 51. China Taiwan Catalyst For Gasoline Vehicles Revenue Growth 2018-2023 (\$ Millions)
- Figure 52. Europe Catalyst For Gasoline Vehicles Sales Market Share by Country in 2022
- Figure 53. Europe Catalyst For Gasoline Vehicles Revenue Market Share by Country in 2022
- Figure 54. Europe Catalyst For Gasoline Vehicles Sales Market Share by Type (2018-2023)
- Figure 55. Europe Catalyst For Gasoline Vehicles Sales Market Share by Application (2018-2023)
- Figure 56. Germany Catalyst For Gasoline Vehicles Revenue Growth 2018-2023 (\$ Millions)
- Figure 57. France Catalyst For Gasoline Vehicles Revenue Growth 2018-2023 (\$ Millions)
- Figure 58. UK Catalyst For Gasoline Vehicles Revenue Growth 2018-2023 (\$ Millions)
- Figure 59. Italy Catalyst For Gasoline Vehicles Revenue Growth 2018-2023 (\$ Millions)
- Figure 60. Russia Catalyst For Gasoline Vehicles Revenue Growth 2018-2023 (\$ Millions)
- Figure 61. Middle East & Africa Catalyst For Gasoline Vehicles Sales Market Share by Country in 2022
- Figure 62. Middle East & Africa Catalyst For Gasoline Vehicles Revenue Market Share by Country in 2022
- Figure 63. Middle East & Africa Catalyst For Gasoline Vehicles Sales Market Share by Type (2018-2023)
- Figure 64. Middle East & Africa Catalyst For Gasoline Vehicles Sales Market Share by Application (2018-2023)
- Figure 65. Egypt Catalyst For Gasoline Vehicles Revenue Growth 2018-2023 (\$ Millions)
- Figure 66. South Africa Catalyst For Gasoline Vehicles Revenue Growth 2018-2023 (\$ Millions)
- Figure 67. Israel Catalyst For Gasoline Vehicles Revenue Growth 2018-2023 (\$ Millions)
- Figure 68. Turkey Catalyst For Gasoline Vehicles Revenue Growth 2018-2023 (\$ Millions)



Figure 69. GCC Country Catalyst For Gasoline Vehicles Revenue Growth 2018-2023 (\$ Millions)

Figure 70. Manufacturing Cost Structure Analysis of Catalyst For Gasoline Vehicles in 2022

Figure 71. Manufacturing Process Analysis of Catalyst For Gasoline Vehicles

Figure 72. Industry Chain Structure of Catalyst For Gasoline Vehicles

Figure 73. Channels of Distribution

Figure 74. Global Catalyst For Gasoline Vehicles Sales Market Forecast by Region (2024-2029)

Figure 75. Global Catalyst For Gasoline Vehicles Revenue Market Share Forecast by Region (2024-2029)

Figure 76. Global Catalyst For Gasoline Vehicles Sales Market Share Forecast by Type (2024-2029)

Figure 77. Global Catalyst For Gasoline Vehicles Revenue Market Share Forecast by Type (2024-2029)

Figure 78. Global Catalyst For Gasoline Vehicles Sales Market Share Forecast by Application (2024-2029)

Figure 79. Global Catalyst For Gasoline Vehicles Revenue Market Share Forecast by Application (2024-2029)



#### I would like to order

Product name: Global Catalyst For Gasoline Vehicles Market Growth 2023-2029

Product link: <a href="https://marketpublishers.com/r/G74AE77F94D5EN.html">https://marketpublishers.com/r/G74AE77F94D5EN.html</a>

Price: US\$ 3,660.00 (Single User License / Electronic Delivery)

If you want to order Corporate License or Hard Copy, please, contact our Customer

Service:

info@marketpublishers.com

# **Payment**

First name: Last name:

To pay by Credit Card (Visa, MasterCard, American Express, PayPal), please, click button on product page <a href="https://marketpublishers.com/r/G74AE77F94D5EN.html">https://marketpublishers.com/r/G74AE77F94D5EN.html</a>

To pay by Wire Transfer, please, fill in your contact details in the form below:

Email:	
Company:	
Address:	
City:	
Zip code:	
Country:	
Tel:	
Fax:	
Your message:	
	**All fields are required
	Custumer signature

Please, note that by ordering from marketpublishers.com you are agreeing to our Terms & Conditions at <a href="https://marketpublishers.com/docs/terms.html">https://marketpublishers.com/docs/terms.html</a>

To place an order via fax simply print this form, fill in the information below and fax the completed form to +44 20 7900 3970