

Global Catalyst for Coal to Gas Market Growth 2024-2030

https://marketpublishers.com/r/G40990B9AFFCEN.html

Date: March 2024

Pages: 112

Price: US\$ 3,660.00 (Single User License)

ID: G40990B9AFFCEN

Abstracts

The report requires updating with new data and is sent in 48 hours after order is placed.

According to our LPI (LP Information) latest study, the global Catalyst for Coal to Gas market size was valued at US\$ million in 2023. With growing demand in downstream market, the Catalyst for Coal to Gas is forecast to a readjusted size of US\$ million by 2030 with a CAGR of % during review period.

The research report highlights the growth potential of the global Catalyst for Coal to Gas market. Catalyst for Coal to Gas are expected to show stable growth in the future market. However, product differentiation, reducing costs, and supply chain optimization remain crucial for the widespread adoption of Catalyst for Coal to Gas. Market players need to invest in research and development, forge strategic partnerships, and align their offerings with evolving consumer preferences to capitalize on the immense opportunities presented by the Catalyst for Coal to Gas market.

Key Features:

The report on Catalyst for Coal to Gas market reflects various aspects and provide valuable insights into the industry.

Market Size and Growth: The research report provide an overview of the current size and growth of the Catalyst for Coal to Gas market. It may include historical data, market segmentation by Type (e.g., Aluminum Oxide Carrier, Composite Carrier), and regional breakdowns.

Market Drivers and Challenges: The report can identify and analyse the factors driving



the growth of the Catalyst for Coal to Gas market, such as government regulations, environmental concerns, technological advancements, and changing consumer preferences. It can also highlight the challenges faced by the industry, including infrastructure limitations, range anxiety, and high upfront costs.

Competitive Landscape: The research report provides analysis of the competitive landscape within the Catalyst for Coal to Gas market. It includes profiles of key players, their market share, strategies, and product offerings. The report can also highlight emerging players and their potential impact on the market.

Technological Developments: The research report can delve into the latest technological developments in the Catalyst for Coal to Gas industry. This include advancements in Catalyst for Coal to Gas technology, Catalyst for Coal to Gas new entrants, Catalyst for Coal to Gas new investment, and other innovations that are shaping the future of Catalyst for Coal to Gas.

Downstream Procumbent Preference: The report can shed light on customer procumbent behaviour and adoption trends in the Catalyst for Coal to Gas market. It includes factors influencing customer 'purchasing decisions, preferences for Catalyst for Coal to Gas product.

Government Policies and Incentives: The research report analyse the impact of government policies and incentives on the Catalyst for Coal to Gas market. This may include an assessment of regulatory frameworks, subsidies, tax incentives, and other measures aimed at promoting Catalyst for Coal to Gas market. The report also evaluates the effectiveness of these policies in driving market growth.

Environmental Impact and Sustainability: The research report assess the environmental impact and sustainability aspects of the Catalyst for Coal to Gas market.

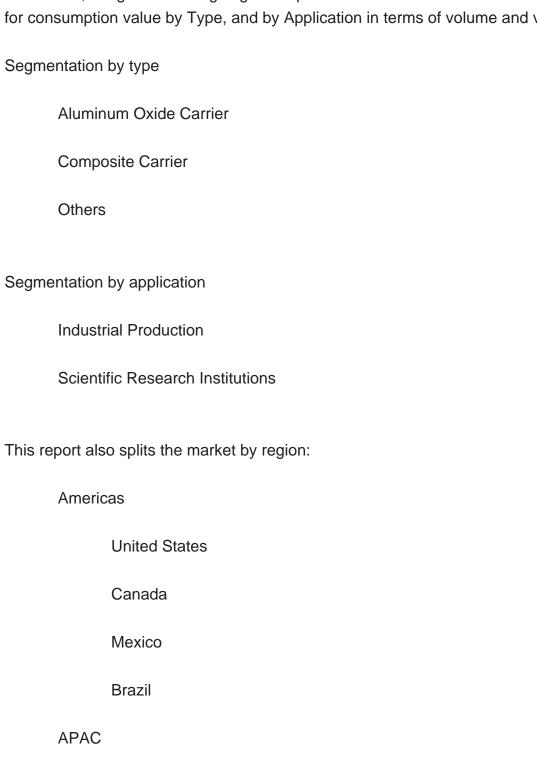
Market Forecasts and Future Outlook: Based on the analysis conducted, the research report provide market forecasts and outlook for the Catalyst for Coal to Gas industry. This includes projections of market size, growth rates, regional trends, and predictions on technological advancements and policy developments.

Recommendations and Opportunities: The report conclude with recommendations for industry stakeholders, policymakers, and investors. It highlights potential opportunities for market players to capitalize on emerging trends, overcome challenges, and contribute to the growth and development of the Catalyst for Coal to Gas market.



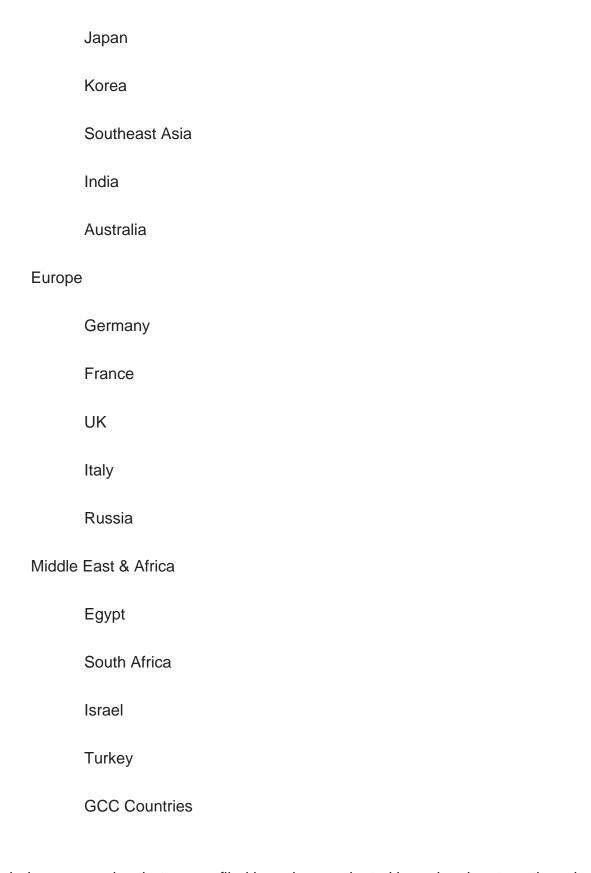
Market Segmentation:

Catalyst for Coal to Gas market is split by Type and by Application. For the period 2019-2030, the growth among segments provides accurate calculations and forecasts for consumption value by Type, and by Application in terms of volume and value.



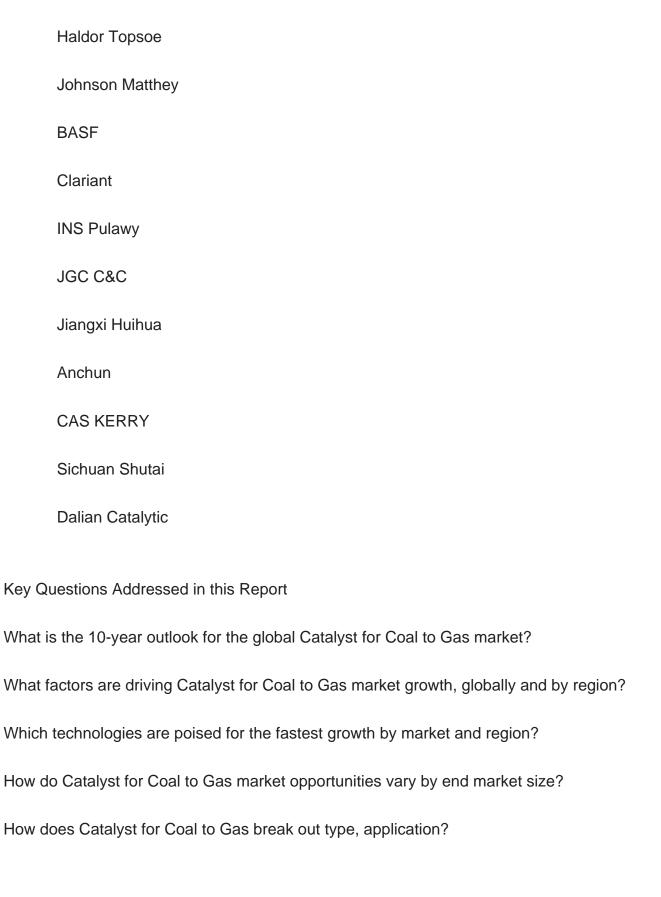
China





The below companies that are profiled have been selected based on inputs gathered from primary experts and analyzing the company's coverage, product portfolio, its market penetration.







Contents

1 SCOPE OF THE REPORT

- 1.1 Market Introduction
- 1.2 Years Considered
- 1.3 Research Objectives
- 1.4 Market Research Methodology
- 1.5 Research Process and Data Source
- 1.6 Economic Indicators
- 1.7 Currency Considered
- 1.8 Market Estimation Caveats

2 EXECUTIVE SUMMARY

- 2.1 World Market Overview
- 2.1.1 Global Catalyst for Coal to Gas Annual Sales 2019-2030
- 2.1.2 World Current & Future Analysis for Catalyst for Coal to Gas by Geographic Region, 2019, 2023 & 2030
- 2.1.3 World Current & Future Analysis for Catalyst for Coal to Gas by Country/Region, 2019, 2023 & 2030
- 2.2 Catalyst for Coal to Gas Segment by Type
 - 2.2.1 Aluminum Oxide Carrier
 - 2.2.2 Composite Carrier
 - 2.2.3 Others
- 2.3 Catalyst for Coal to Gas Sales by Type
 - 2.3.1 Global Catalyst for Coal to Gas Sales Market Share by Type (2019-2024)
 - 2.3.2 Global Catalyst for Coal to Gas Revenue and Market Share by Type (2019-2024)
 - 2.3.3 Global Catalyst for Coal to Gas Sale Price by Type (2019-2024)
- 2.4 Catalyst for Coal to Gas Segment by Application
 - 2.4.1 Industrial Production
 - 2.4.2 Scientific Research Institutions
- 2.5 Catalyst for Coal to Gas Sales by Application
- 2.5.1 Global Catalyst for Coal to Gas Sale Market Share by Application (2019-2024)
- 2.5.2 Global Catalyst for Coal to Gas Revenue and Market Share by Application (2019-2024)
 - 2.5.3 Global Catalyst for Coal to Gas Sale Price by Application (2019-2024)

3 GLOBAL CATALYST FOR COAL TO GAS BY COMPANY



- 3.1 Global Catalyst for Coal to Gas Breakdown Data by Company
- 3.1.1 Global Catalyst for Coal to Gas Annual Sales by Company (2019-2024)
- 3.1.2 Global Catalyst for Coal to Gas Sales Market Share by Company (2019-2024)
- 3.2 Global Catalyst for Coal to Gas Annual Revenue by Company (2019-2024)
 - 3.2.1 Global Catalyst for Coal to Gas Revenue by Company (2019-2024)
- 3.2.2 Global Catalyst for Coal to Gas Revenue Market Share by Company (2019-2024)
- 3.3 Global Catalyst for Coal to Gas Sale Price by Company
- 3.4 Key Manufacturers Catalyst for Coal to Gas Producing Area Distribution, Sales Area, Product Type
 - 3.4.1 Key Manufacturers Catalyst for Coal to Gas Product Location Distribution
 - 3.4.2 Players Catalyst for Coal to Gas Products Offered
- 3.5 Market Concentration Rate Analysis
 - 3.5.1 Competition Landscape Analysis
 - 3.5.2 Concentration Ratio (CR3, CR5 and CR10) & (2019-2024)
- 3.6 New Products and Potential Entrants
- 3.7 Mergers & Acquisitions, Expansion

4 WORLD HISTORIC REVIEW FOR CATALYST FOR COAL TO GAS BY GEOGRAPHIC REGION

- 4.1 World Historic Catalyst for Coal to Gas Market Size by Geographic Region (2019-2024)
 - 4.1.1 Global Catalyst for Coal to Gas Annual Sales by Geographic Region (2019-2024)
- 4.1.2 Global Catalyst for Coal to Gas Annual Revenue by Geographic Region (2019-2024)
- 4.2 World Historic Catalyst for Coal to Gas Market Size by Country/Region (2019-2024)
 - 4.2.1 Global Catalyst for Coal to Gas Annual Sales by Country/Region (2019-2024)
- 4.2.2 Global Catalyst for Coal to Gas Annual Revenue by Country/Region (2019-2024)
- 4.3 Americas Catalyst for Coal to Gas Sales Growth
- 4.4 APAC Catalyst for Coal to Gas Sales Growth
- 4.5 Europe Catalyst for Coal to Gas Sales Growth
- 4.6 Middle East & Africa Catalyst for Coal to Gas Sales Growth

5 AMERICAS

- 5.1 Americas Catalyst for Coal to Gas Sales by Country
 - 5.1.1 Americas Catalyst for Coal to Gas Sales by Country (2019-2024)



- 5.1.2 Americas Catalyst for Coal to Gas Revenue by Country (2019-2024)
- 5.2 Americas Catalyst for Coal to Gas Sales by Type
- 5.3 Americas Catalyst for Coal to Gas Sales by Application
- 5.4 United States
- 5.5 Canada
- 5.6 Mexico
- 5.7 Brazil

6 APAC

- 6.1 APAC Catalyst for Coal to Gas Sales by Region
- 6.1.1 APAC Catalyst for Coal to Gas Sales by Region (2019-2024)
- 6.1.2 APAC Catalyst for Coal to Gas Revenue by Region (2019-2024)
- 6.2 APAC Catalyst for Coal to Gas Sales by Type
- 6.3 APAC Catalyst for Coal to Gas Sales by Application
- 6.4 China
- 6.5 Japan
- 6.6 South Korea
- 6.7 Southeast Asia
- 6.8 India
- 6.9 Australia
- 6.10 China Taiwan

7 EUROPE

- 7.1 Europe Catalyst for Coal to Gas by Country
- 7.1.1 Europe Catalyst for Coal to Gas Sales by Country (2019-2024)
- 7.1.2 Europe Catalyst for Coal to Gas Revenue by Country (2019-2024)
- 7.2 Europe Catalyst for Coal to Gas Sales by Type
- 7.3 Europe Catalyst for Coal to Gas Sales by Application
- 7.4 Germany
- 7.5 France
- 7.6 UK
- 7.7 Italy
- 7.8 Russia

8 MIDDLE EAST & AFRICA

8.1 Middle East & Africa Catalyst for Coal to Gas by Country



- 8.1.1 Middle East & Africa Catalyst for Coal to Gas Sales by Country (2019-2024)
- 8.1.2 Middle East & Africa Catalyst for Coal to Gas Revenue by Country (2019-2024)
- 8.2 Middle East & Africa Catalyst for Coal to Gas Sales by Type
- 8.3 Middle East & Africa Catalyst for Coal to Gas Sales by Application
- 8.4 Egypt
- 8.5 South Africa
- 8.6 Israel
- 8.7 Turkey
- 8.8 GCC Countries

9 MARKET DRIVERS, CHALLENGES AND TRENDS

- 9.1 Market Drivers & Growth Opportunities
- 9.2 Market Challenges & Risks
- 9.3 Industry Trends

10 MANUFACTURING COST STRUCTURE ANALYSIS

- 10.1 Raw Material and Suppliers
- 10.2 Manufacturing Cost Structure Analysis of Catalyst for Coal to Gas
- 10.3 Manufacturing Process Analysis of Catalyst for Coal to Gas
- 10.4 Industry Chain Structure of Catalyst for Coal to Gas

11 MARKETING, DISTRIBUTORS AND CUSTOMER

- 11.1 Sales Channel
 - 11.1.1 Direct Channels
 - 11.1.2 Indirect Channels
- 11.2 Catalyst for Coal to Gas Distributors
- 11.3 Catalyst for Coal to Gas Customer

12 WORLD FORECAST REVIEW FOR CATALYST FOR COAL TO GAS BY GEOGRAPHIC REGION

- 12.1 Global Catalyst for Coal to Gas Market Size Forecast by Region
 - 12.1.1 Global Catalyst for Coal to Gas Forecast by Region (2025-2030)
- 12.1.2 Global Catalyst for Coal to Gas Annual Revenue Forecast by Region (2025-2030)
- 12.2 Americas Forecast by Country



- 12.3 APAC Forecast by Region
- 12.4 Europe Forecast by Country
- 12.5 Middle East & Africa Forecast by Country
- 12.6 Global Catalyst for Coal to Gas Forecast by Type
- 12.7 Global Catalyst for Coal to Gas Forecast by Application

13 KEY PLAYERS ANALYSIS

- 13.1 Haldor Topsoe
 - 13.1.1 Haldor Topsoe Company Information
 - 13.1.2 Haldor Topsoe Catalyst for Coal to Gas Product Portfolios and Specifications
- 13.1.3 Haldor Topsoe Catalyst for Coal to Gas Sales, Revenue, Price and Gross Margin (2019-2024)
 - 13.1.4 Haldor Topsoe Main Business Overview
 - 13.1.5 Haldor Topsoe Latest Developments
- 13.2 Johnson Matthey
 - 13.2.1 Johnson Matthey Company Information
 - 13.2.2 Johnson Matthey Catalyst for Coal to Gas Product Portfolios and Specifications
- 13.2.3 Johnson Matthey Catalyst for Coal to Gas Sales, Revenue, Price and Gross Margin (2019-2024)
 - 13.2.4 Johnson Matthey Main Business Overview
 - 13.2.5 Johnson Matthey Latest Developments
- 13.3 BASF
 - 13.3.1 BASF Company Information
 - 13.3.2 BASF Catalyst for Coal to Gas Product Portfolios and Specifications
- 13.3.3 BASF Catalyst for Coal to Gas Sales, Revenue, Price and Gross Margin (2019-2024)
 - 13.3.4 BASF Main Business Overview
 - 13.3.5 BASF Latest Developments
- 13.4 Clariant
 - 13.4.1 Clariant Company Information
 - 13.4.2 Clariant Catalyst for Coal to Gas Product Portfolios and Specifications
- 13.4.3 Clariant Catalyst for Coal to Gas Sales, Revenue, Price and Gross Margin (2019-2024)
 - 13.4.4 Clariant Main Business Overview
 - 13.4.5 Clariant Latest Developments
- 13.5 INS Pulawy
- 13.5.1 INS Pulawy Company Information
- 13.5.2 INS Pulawy Catalyst for Coal to Gas Product Portfolios and Specifications



- 13.5.3 INS Pulawy Catalyst for Coal to Gas Sales, Revenue, Price and Gross Margin (2019-2024)
 - 13.5.4 INS Pulawy Main Business Overview
 - 13.5.5 INS Pulawy Latest Developments
- 13.6 JGC C&C
 - 13.6.1 JGC C&C Company Information
 - 13.6.2 JGC C&C Catalyst for Coal to Gas Product Portfolios and Specifications
- 13.6.3 JGC C&C Catalyst for Coal to Gas Sales, Revenue, Price and Gross Margin (2019-2024)
 - 13.6.4 JGC C&C Main Business Overview
 - 13.6.5 JGC C&C Latest Developments
- 13.7 Jiangxi Huihua
- 13.7.1 Jiangxi Huihua Company Information
- 13.7.2 Jiangxi Huihua Catalyst for Coal to Gas Product Portfolios and Specifications
- 13.7.3 Jiangxi Huihua Catalyst for Coal to Gas Sales, Revenue, Price and Gross Margin (2019-2024)
 - 13.7.4 Jiangxi Huihua Main Business Overview
 - 13.7.5 Jiangxi Huihua Latest Developments
- 13.8 Anchun
 - 13.8.1 Anchun Company Information
 - 13.8.2 Anchun Catalyst for Coal to Gas Product Portfolios and Specifications
- 13.8.3 Anchun Catalyst for Coal to Gas Sales, Revenue, Price and Gross Margin (2019-2024)
 - 13.8.4 Anchun Main Business Overview
 - 13.8.5 Anchun Latest Developments
- 13.9 CAS KERRY
 - 13.9.1 CAS KERRY Company Information
 - 13.9.2 CAS KERRY Catalyst for Coal to Gas Product Portfolios and Specifications
- 13.9.3 CAS KERRY Catalyst for Coal to Gas Sales, Revenue, Price and Gross Margin (2019-2024)
 - 13.9.4 CAS KERRY Main Business Overview
 - 13.9.5 CAS KERRY Latest Developments
- 13.10 Sichuan Shutai
 - 13.10.1 Sichuan Shutai Company Information
 - 13.10.2 Sichuan Shutai Catalyst for Coal to Gas Product Portfolios and Specifications
- 13.10.3 Sichuan Shutai Catalyst for Coal to Gas Sales, Revenue, Price and Gross Margin (2019-2024)
- 13.10.4 Sichuan Shutai Main Business Overview
 - 13.10.5 Sichuan Shutai Latest Developments



- 13.11 Dalian Catalytic
 - 13.11.1 Dalian Catalytic Company Information
 - 13.11.2 Dalian Catalytic Catalyst for Coal to Gas Product Portfolios and Specifications
- 13.11.3 Dalian Catalytic Catalyst for Coal to Gas Sales, Revenue, Price and Gross Margin (2019-2024)
 - 13.11.4 Dalian Catalytic Main Business Overview
 - 13.11.5 Dalian Catalytic Latest Developments

14 RESEARCH FINDINGS AND CONCLUSION



List Of Tables

LIST OF TABLES

- Table 1. Catalyst for Coal to Gas Annual Sales CAGR by Geographic Region (2019,
- 2023 & 2030) & (\$ millions)
- Table 2. Catalyst for Coal to Gas Annual Sales CAGR by Country/Region (2019, 2023 &
- 2030) & (\$ millions)
- Table 3. Major Players of Aluminum Oxide Carrier
- Table 4. Major Players of Composite Carrier
- Table 5. Major Players of Others
- Table 6. Global Catalyst for Coal to Gas Sales by Type (2019-2024) & (Kiloton)
- Table 7. Global Catalyst for Coal to Gas Sales Market Share by Type (2019-2024)
- Table 8. Global Catalyst for Coal to Gas Revenue by Type (2019-2024) & (\$ million)
- Table 9. Global Catalyst for Coal to Gas Revenue Market Share by Type (2019-2024)
- Table 10. Global Catalyst for Coal to Gas Sale Price by Type (2019-2024) & (US\$/Ton)
- Table 11. Global Catalyst for Coal to Gas Sales by Application (2019-2024) & (Kiloton)
- Table 12. Global Catalyst for Coal to Gas Sales Market Share by Application (2019-2024)
- Table 13. Global Catalyst for Coal to Gas Revenue by Application (2019-2024)
- Table 14. Global Catalyst for Coal to Gas Revenue Market Share by Application (2019-2024)
- Table 15. Global Catalyst for Coal to Gas Sale Price by Application (2019-2024) & (US\$/Ton)
- Table 16. Global Catalyst for Coal to Gas Sales by Company (2019-2024) & (Kiloton)
- Table 17. Global Catalyst for Coal to Gas Sales Market Share by Company (2019-2024)
- Table 18. Global Catalyst for Coal to Gas Revenue by Company (2019-2024) (\$ Millions)
- Table 19. Global Catalyst for Coal to Gas Revenue Market Share by Company (2019-2024)
- Table 20. Global Catalyst for Coal to Gas Sale Price by Company (2019-2024) & (US\$/Ton)
- Table 21. Key Manufacturers Catalyst for Coal to Gas Producing Area Distribution and Sales Area
- Table 22. Players Catalyst for Coal to Gas Products Offered
- Table 23. Catalyst for Coal to Gas Concentration Ratio (CR3, CR5 and CR10) & (2019-2024)
- Table 24. New Products and Potential Entrants
- Table 25. Mergers & Acquisitions, Expansion



- Table 26. Global Catalyst for Coal to Gas Sales by Geographic Region (2019-2024) & (Kiloton)
- Table 27. Global Catalyst for Coal to Gas Sales Market Share Geographic Region (2019-2024)
- Table 28. Global Catalyst for Coal to Gas Revenue by Geographic Region (2019-2024) & (\$ millions)
- Table 29. Global Catalyst for Coal to Gas Revenue Market Share by Geographic Region (2019-2024)
- Table 30. Global Catalyst for Coal to Gas Sales by Country/Region (2019-2024) & (Kiloton)
- Table 31. Global Catalyst for Coal to Gas Sales Market Share by Country/Region (2019-2024)
- Table 32. Global Catalyst for Coal to Gas Revenue by Country/Region (2019-2024) & (\$ millions)
- Table 33. Global Catalyst for Coal to Gas Revenue Market Share by Country/Region (2019-2024)
- Table 34. Americas Catalyst for Coal to Gas Sales by Country (2019-2024) & (Kiloton)
- Table 35. Americas Catalyst for Coal to Gas Sales Market Share by Country (2019-2024)
- Table 36. Americas Catalyst for Coal to Gas Revenue by Country (2019-2024) & (\$ Millions)
- Table 37. Americas Catalyst for Coal to Gas Revenue Market Share by Country (2019-2024)
- Table 38. Americas Catalyst for Coal to Gas Sales by Type (2019-2024) & (Kiloton)
- Table 39. Americas Catalyst for Coal to Gas Sales by Application (2019-2024) & (Kiloton)
- Table 40. APAC Catalyst for Coal to Gas Sales by Region (2019-2024) & (Kiloton)
- Table 41. APAC Catalyst for Coal to Gas Sales Market Share by Region (2019-2024)
- Table 42. APAC Catalyst for Coal to Gas Revenue by Region (2019-2024) & (\$ Millions)
- Table 43. APAC Catalyst for Coal to Gas Revenue Market Share by Region (2019-2024)
- Table 44. APAC Catalyst for Coal to Gas Sales by Type (2019-2024) & (Kiloton)
- Table 45. APAC Catalyst for Coal to Gas Sales by Application (2019-2024) & (Kiloton)
- Table 46. Europe Catalyst for Coal to Gas Sales by Country (2019-2024) & (Kiloton)
- Table 47. Europe Catalyst for Coal to Gas Sales Market Share by Country (2019-2024)
- Table 48. Europe Catalyst for Coal to Gas Revenue by Country (2019-2024) & (\$ Millions)
- Table 49. Europe Catalyst for Coal to Gas Revenue Market Share by Country (2019-2024)



- Table 50. Europe Catalyst for Coal to Gas Sales by Type (2019-2024) & (Kiloton)
- Table 51. Europe Catalyst for Coal to Gas Sales by Application (2019-2024) & (Kiloton)
- Table 52. Middle East & Africa Catalyst for Coal to Gas Sales by Country (2019-2024) & (Kiloton)
- Table 53. Middle East & Africa Catalyst for Coal to Gas Sales Market Share by Country (2019-2024)
- Table 54. Middle East & Africa Catalyst for Coal to Gas Revenue by Country (2019-2024) & (\$ Millions)
- Table 55. Middle East & Africa Catalyst for Coal to Gas Revenue Market Share by Country (2019-2024)
- Table 56. Middle East & Africa Catalyst for Coal to Gas Sales by Type (2019-2024) & (Kiloton)
- Table 57. Middle East & Africa Catalyst for Coal to Gas Sales by Application (2019-2024) & (Kiloton)
- Table 58. Key Market Drivers & Growth Opportunities of Catalyst for Coal to Gas
- Table 59. Key Market Challenges & Risks of Catalyst for Coal to Gas
- Table 60. Key Industry Trends of Catalyst for Coal to Gas
- Table 61. Catalyst for Coal to Gas Raw Material
- Table 62. Key Suppliers of Raw Materials
- Table 63. Catalyst for Coal to Gas Distributors List
- Table 64. Catalyst for Coal to Gas Customer List
- Table 65. Global Catalyst for Coal to Gas Sales Forecast by Region (2025-2030) & (Kiloton)
- Table 66. Global Catalyst for Coal to Gas Revenue Forecast by Region (2025-2030) & (\$ millions)
- Table 67. Americas Catalyst for Coal to Gas Sales Forecast by Country (2025-2030) & (Kiloton)
- Table 68. Americas Catalyst for Coal to Gas Revenue Forecast by Country (2025-2030) & (\$ millions)
- Table 69. APAC Catalyst for Coal to Gas Sales Forecast by Region (2025-2030) & (Kiloton)
- Table 70. APAC Catalyst for Coal to Gas Revenue Forecast by Region (2025-2030) & (\$ millions)
- Table 71. Europe Catalyst for Coal to Gas Sales Forecast by Country (2025-2030) & (Kiloton)
- Table 72. Europe Catalyst for Coal to Gas Revenue Forecast by Country (2025-2030) & (\$ millions)
- Table 73. Middle East & Africa Catalyst for Coal to Gas Sales Forecast by Country (2025-2030) & (Kiloton)



Table 74. Middle East & Africa Catalyst for Coal to Gas Revenue Forecast by Country (2025-2030) & (\$ millions)

Table 75. Global Catalyst for Coal to Gas Sales Forecast by Type (2025-2030) & (Kiloton)

Table 76. Global Catalyst for Coal to Gas Revenue Forecast by Type (2025-2030) & (\$ Millions)

Table 77. Global Catalyst for Coal to Gas Sales Forecast by Application (2025-2030) & (Kiloton)

Table 78. Global Catalyst for Coal to Gas Revenue Forecast by Application (2025-2030) & (\$ Millions)

Table 79. Haldor Topsoe Basic Information, Catalyst for Coal to Gas Manufacturing Base, Sales Area and Its Competitors

Table 80. Haldor Topsoe Catalyst for Coal to Gas Product Portfolios and Specifications

Table 81. Haldor Topsoe Catalyst for Coal to Gas Sales (Kiloton), Revenue (\$ Million),

Price (US\$/Ton) and Gross Margin (2019-2024)

Table 82. Haldor Topsoe Main Business

Table 83. Haldor Topsoe Latest Developments

Table 84. Johnson Matthey Basic Information, Catalyst for Coal to Gas Manufacturing Base, Sales Area and Its Competitors

Table 85. Johnson Matthey Catalyst for Coal to Gas Product Portfolios and Specifications

Table 86. Johnson Matthey Catalyst for Coal to Gas Sales (Kiloton), Revenue (\$ Million), Price (US\$/Ton) and Gross Margin (2019-2024)

Table 87. Johnson Matthey Main Business

Table 88. Johnson Matthey Latest Developments

Table 89. BASF Basic Information, Catalyst for Coal to Gas Manufacturing Base, Sales Area and Its Competitors

Table 90. BASF Catalyst for Coal to Gas Product Portfolios and Specifications

Table 91. BASF Catalyst for Coal to Gas Sales (Kiloton), Revenue (\$ Million), Price (US\$/Ton) and Gross Margin (2019-2024)

Table 92. BASF Main Business

Table 93. BASF Latest Developments

Table 94. Clariant Basic Information, Catalyst for Coal to Gas Manufacturing Base,

Sales Area and Its Competitors

Table 95. Clariant Catalyst for Coal to Gas Product Portfolios and Specifications

Table 96. Clariant Catalyst for Coal to Gas Sales (Kiloton), Revenue (\$ Million), Price (US\$/Ton) and Gross Margin (2019-2024)

Table 97. Clariant Main Business

Table 98. Clariant Latest Developments



Table 99. INS Pulawy Basic Information, Catalyst for Coal to Gas Manufacturing Base, Sales Area and Its Competitors

Table 100. INS Pulawy Catalyst for Coal to Gas Product Portfolios and Specifications

Table 101. INS Pulawy Catalyst for Coal to Gas Sales (Kiloton), Revenue (\$ Million),

Price (US\$/Ton) and Gross Margin (2019-2024)

Table 102. INS Pulawy Main Business

Table 103. INS Pulawy Latest Developments

Table 104. JGC C&C Basic Information, Catalyst for Coal to Gas Manufacturing Base,

Sales Area and Its Competitors

Table 105. JGC C&C Catalyst for Coal to Gas Product Portfolios and Specifications

Table 106. JGC C&C Catalyst for Coal to Gas Sales (Kiloton), Revenue (\$ Million),

Price (US\$/Ton) and Gross Margin (2019-2024)

Table 107. JGC C&C Main Business

Table 108. JGC C&C Latest Developments

Table 109. Jiangxi Huihua Basic Information, Catalyst for Coal to Gas Manufacturing

Base, Sales Area and Its Competitors

Table 110. Jiangxi Huihua Catalyst for Coal to Gas Product Portfolios and Specifications

Table 111. Jiangxi Huihua Catalyst for Coal to Gas Sales (Kiloton), Revenue (\$ Million),

Price (US\$/Ton) and Gross Margin (2019-2024)

Table 112. Jiangxi Huihua Main Business

Table 113. Jiangxi Huihua Latest Developments

Table 114. Anchun Basic Information, Catalyst for Coal to Gas Manufacturing Base,

Sales Area and Its Competitors

Table 115. Anchun Catalyst for Coal to Gas Product Portfolios and Specifications

Table 116. Anchun Catalyst for Coal to Gas Sales (Kiloton), Revenue (\$ Million), Price

(US\$/Ton) and Gross Margin (2019-2024)

Table 117. Anchun Main Business

Table 118. Anchun Latest Developments

Table 119. CAS KERRY Basic Information, Catalyst for Coal to Gas Manufacturing

Base, Sales Area and Its Competitors

Table 120. CAS KERRY Catalyst for Coal to Gas Product Portfolios and Specifications

Table 121. CAS KERRY Catalyst for Coal to Gas Sales (Kiloton), Revenue (\$ Million),

Price (US\$/Ton) and Gross Margin (2019-2024)

Table 122. CAS KERRY Main Business

Table 123. CAS KERRY Latest Developments

Table 124. Sichuan Shutai Basic Information, Catalyst for Coal to Gas Manufacturing

Base, Sales Area and Its Competitors

Table 125. Sichuan Shutai Catalyst for Coal to Gas Product Portfolios and



Specifications

Table 126. Sichuan Shutai Catalyst for Coal to Gas Sales (Kiloton), Revenue (\$ Million),

Price (US\$/Ton) and Gross Margin (2019-2024)

Table 127. Sichuan Shutai Main Business

Table 128. Sichuan Shutai Latest Developments

Table 129. Dalian Catalytic Basic Information, Catalyst for Coal to Gas Manufacturing

Base, Sales Area and Its Competitors

Table 130. Dalian Catalytic Catalyst for Coal to Gas Product Portfolios and

Specifications

Table 131. Dalian Catalytic Catalyst for Coal to Gas Sales (Kiloton), Revenue (\$

Million), Price (US\$/Ton) and Gross Margin (2019-2024)

Table 132. Dalian Catalytic Main Business

Table 133. Dalian Catalytic Latest Developments



List Of Figures

LIST OF FIGURES

- Figure 1. Picture of Catalyst for Coal to Gas
- Figure 2. Catalyst for Coal to Gas Report Years Considered
- Figure 3. Research Objectives
- Figure 4. Research Methodology
- Figure 5. Research Process and Data Source
- Figure 6. Global Catalyst for Coal to Gas Sales Growth Rate 2019-2030 (Kiloton)
- Figure 7. Global Catalyst for Coal to Gas Revenue Growth Rate 2019-2030 (\$ Millions)
- Figure 8. Catalyst for Coal to Gas Sales by Region (2019, 2023 & 2030) & (\$ Millions)
- Figure 9. Product Picture of Aluminum Oxide Carrier
- Figure 10. Product Picture of Composite Carrier
- Figure 11. Product Picture of Others
- Figure 12. Global Catalyst for Coal to Gas Sales Market Share by Type in 2023
- Figure 13. Global Catalyst for Coal to Gas Revenue Market Share by Type (2019-2024)
- Figure 14. Catalyst for Coal to Gas Consumed in Industrial Production
- Figure 15. Global Catalyst for Coal to Gas Market: Industrial Production (2019-2024) & (Kiloton)
- Figure 16. Catalyst for Coal to Gas Consumed in Scientific Research Institutions
- Figure 17. Global Catalyst for Coal to Gas Market: Scientific Research Institutions (2019-2024) & (Kiloton)
- Figure 18. Global Catalyst for Coal to Gas Sales Market Share by Application (2023)
- Figure 19. Global Catalyst for Coal to Gas Revenue Market Share by Application in 2023
- Figure 20. Catalyst for Coal to Gas Sales Market by Company in 2023 (Kiloton)
- Figure 21. Global Catalyst for Coal to Gas Sales Market Share by Company in 2023
- Figure 22. Catalyst for Coal to Gas Revenue Market by Company in 2023 (\$ Million)
- Figure 23. Global Catalyst for Coal to Gas Revenue Market Share by Company in 2023
- Figure 24. Global Catalyst for Coal to Gas Sales Market Share by Geographic Region (2019-2024)
- Figure 25. Global Catalyst for Coal to Gas Revenue Market Share by Geographic Region in 2023
- Figure 26. Americas Catalyst for Coal to Gas Sales 2019-2024 (Kiloton)
- Figure 27. Americas Catalyst for Coal to Gas Revenue 2019-2024 (\$ Millions)
- Figure 28. APAC Catalyst for Coal to Gas Sales 2019-2024 (Kiloton)
- Figure 29. APAC Catalyst for Coal to Gas Revenue 2019-2024 (\$ Millions)
- Figure 30. Europe Catalyst for Coal to Gas Sales 2019-2024 (Kiloton)



- Figure 31. Europe Catalyst for Coal to Gas Revenue 2019-2024 (\$ Millions)
- Figure 32. Middle East & Africa Catalyst for Coal to Gas Sales 2019-2024 (Kiloton)
- Figure 33. Middle East & Africa Catalyst for Coal to Gas Revenue 2019-2024 (\$ Millions)
- Figure 34. Americas Catalyst for Coal to Gas Sales Market Share by Country in 2023
- Figure 35. Americas Catalyst for Coal to Gas Revenue Market Share by Country in 2023
- Figure 36. Americas Catalyst for Coal to Gas Sales Market Share by Type (2019-2024)
- Figure 37. Americas Catalyst for Coal to Gas Sales Market Share by Application (2019-2024)
- Figure 38. United States Catalyst for Coal to Gas Revenue Growth 2019-2024 (\$ Millions)
- Figure 39. Canada Catalyst for Coal to Gas Revenue Growth 2019-2024 (\$ Millions)
- Figure 40. Mexico Catalyst for Coal to Gas Revenue Growth 2019-2024 (\$ Millions)
- Figure 41. Brazil Catalyst for Coal to Gas Revenue Growth 2019-2024 (\$ Millions)
- Figure 42. APAC Catalyst for Coal to Gas Sales Market Share by Region in 2023
- Figure 43. APAC Catalyst for Coal to Gas Revenue Market Share by Regions in 2023
- Figure 44. APAC Catalyst for Coal to Gas Sales Market Share by Type (2019-2024)
- Figure 45. APAC Catalyst for Coal to Gas Sales Market Share by Application (2019-2024)
- Figure 46. China Catalyst for Coal to Gas Revenue Growth 2019-2024 (\$ Millions)
- Figure 47. Japan Catalyst for Coal to Gas Revenue Growth 2019-2024 (\$ Millions)
- Figure 48. South Korea Catalyst for Coal to Gas Revenue Growth 2019-2024 (\$ Millions)
- Figure 49. Southeast Asia Catalyst for Coal to Gas Revenue Growth 2019-2024 (\$ Millions)
- Figure 50. India Catalyst for Coal to Gas Revenue Growth 2019-2024 (\$ Millions)
- Figure 51. Australia Catalyst for Coal to Gas Revenue Growth 2019-2024 (\$ Millions)
- Figure 52. China Taiwan Catalyst for Coal to Gas Revenue Growth 2019-2024 (\$ Millions)
- Figure 53. Europe Catalyst for Coal to Gas Sales Market Share by Country in 2023
- Figure 54. Europe Catalyst for Coal to Gas Revenue Market Share by Country in 2023
- Figure 55. Europe Catalyst for Coal to Gas Sales Market Share by Type (2019-2024)
- Figure 56. Europe Catalyst for Coal to Gas Sales Market Share by Application (2019-2024)
- Figure 57. Germany Catalyst for Coal to Gas Revenue Growth 2019-2024 (\$ Millions)
- Figure 58. France Catalyst for Coal to Gas Revenue Growth 2019-2024 (\$ Millions)
- Figure 59. UK Catalyst for Coal to Gas Revenue Growth 2019-2024 (\$ Millions)
- Figure 60. Italy Catalyst for Coal to Gas Revenue Growth 2019-2024 (\$ Millions)



- Figure 61. Russia Catalyst for Coal to Gas Revenue Growth 2019-2024 (\$ Millions)
- Figure 62. Middle East & Africa Catalyst for Coal to Gas Sales Market Share by Country in 2023
- Figure 63. Middle East & Africa Catalyst for Coal to Gas Revenue Market Share by Country in 2023
- Figure 64. Middle East & Africa Catalyst for Coal to Gas Sales Market Share by Type (2019-2024)
- Figure 65. Middle East & Africa Catalyst for Coal to Gas Sales Market Share by Application (2019-2024)
- Figure 66. Egypt Catalyst for Coal to Gas Revenue Growth 2019-2024 (\$ Millions)
- Figure 67. South Africa Catalyst for Coal to Gas Revenue Growth 2019-2024 (\$ Millions)
- Figure 68. Israel Catalyst for Coal to Gas Revenue Growth 2019-2024 (\$ Millions)
- Figure 69. Turkey Catalyst for Coal to Gas Revenue Growth 2019-2024 (\$ Millions)
- Figure 70. GCC Country Catalyst for Coal to Gas Revenue Growth 2019-2024 (\$ Millions)
- Figure 71. Manufacturing Cost Structure Analysis of Catalyst for Coal to Gas in 2023
- Figure 72. Manufacturing Process Analysis of Catalyst for Coal to Gas
- Figure 73. Industry Chain Structure of Catalyst for Coal to Gas
- Figure 74. Channels of Distribution
- Figure 75. Global Catalyst for Coal to Gas Sales Market Forecast by Region (2025-2030)
- Figure 76. Global Catalyst for Coal to Gas Revenue Market Share Forecast by Region (2025-2030)
- Figure 77. Global Catalyst for Coal to Gas Sales Market Share Forecast by Type (2025-2030)
- Figure 78. Global Catalyst for Coal to Gas Revenue Market Share Forecast by Type (2025-2030)
- Figure 79. Global Catalyst for Coal to Gas Sales Market Share Forecast by Application (2025-2030)
- Figure 80. Global Catalyst for Coal to Gas Revenue Market Share Forecast by Application (2025-2030)



I would like to order

Product name: Global Catalyst for Coal to Gas Market Growth 2024-2030

Product link: https://marketpublishers.com/r/G40990B9AFFCEN.html

Price: US\$ 3,660.00 (Single User License / Electronic Delivery)

If you want to order Corporate License or Hard Copy, please, contact our Customer

Service:

info@marketpublishers.com

Payment

First name:

To pay by Credit Card (Visa, MasterCard, American Express, PayPal), please, click button on product page https://marketpublishers.com/r/G40990B9AFFCEN.html

To pay by Wire Transfer, please, fill in your contact details in the form below:

**All fields are required
Custumer signature

Please, note that by ordering from marketpublishers.com you are agreeing to our Terms & Conditions at https://marketpublishers.com/docs/terms.html

To place an order via fax simply print this form, fill in the information below and fax the completed form to +44 20 7900 3970