

Global Carpooling Market Growth (Status and Outlook) 2020-2025

https://marketpublishers.com/r/GE2DD736B26EN.html

Date: August 2020

Pages: 130

Price: US\$ 3,660.00 (Single User License)

ID: GE2DD736B26EN

Abstracts

The report requires updating with new data and is sent in 48 hours after order is placed.

According to this study, over the next five years the Carpooling market will register a 15.0%% CAGR in terms of revenue, the global market size will reach \$ 5809.5 million by 2025, from \$ 3325.1 million in 2019. In particular, this report presents the global revenue market share of key companies in Carpooling business, shared in Chapter 3.

This report presents a comprehensive overview, market shares, and growth opportunities of Carpooling market by product type, application, key manufacturers and key regions and countries.

This study specially analyses the impact of Covid-19 outbreak on the Carpooling, covering the supply chain analysis, impact assessment to the Carpooling market size growth rate in several scenarios, and the measures to be undertaken by Carpooling companies in response to the COVID-19 epidemic.

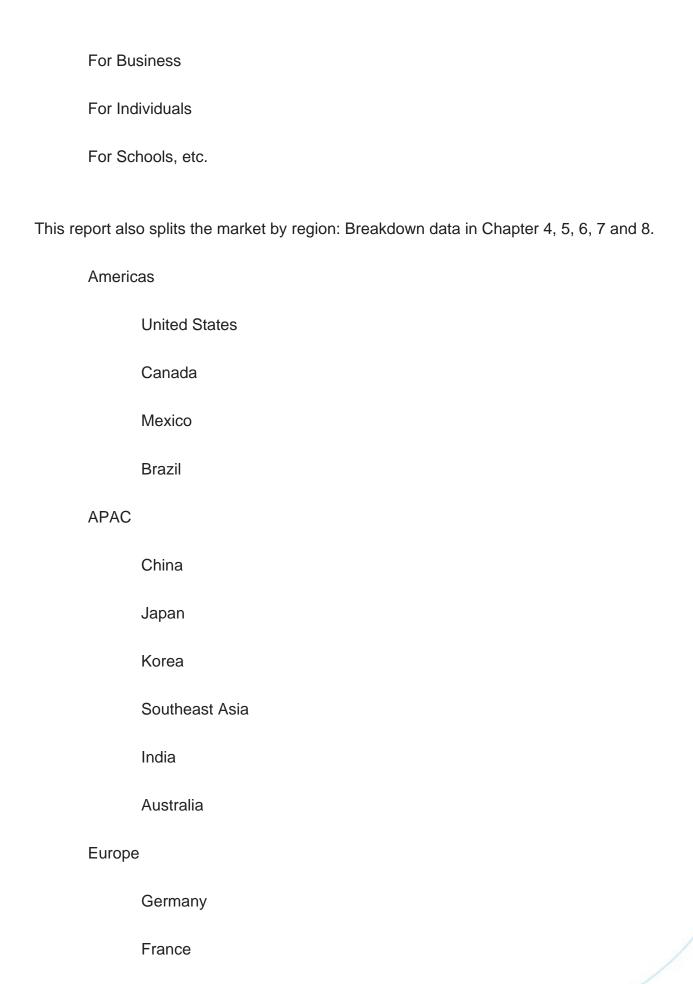
Segmentation by type: breakdown data from 2015 to 2020 in Section 2.3; and forecast to 2025 in section 10.7.

Online Carpooling Platforms

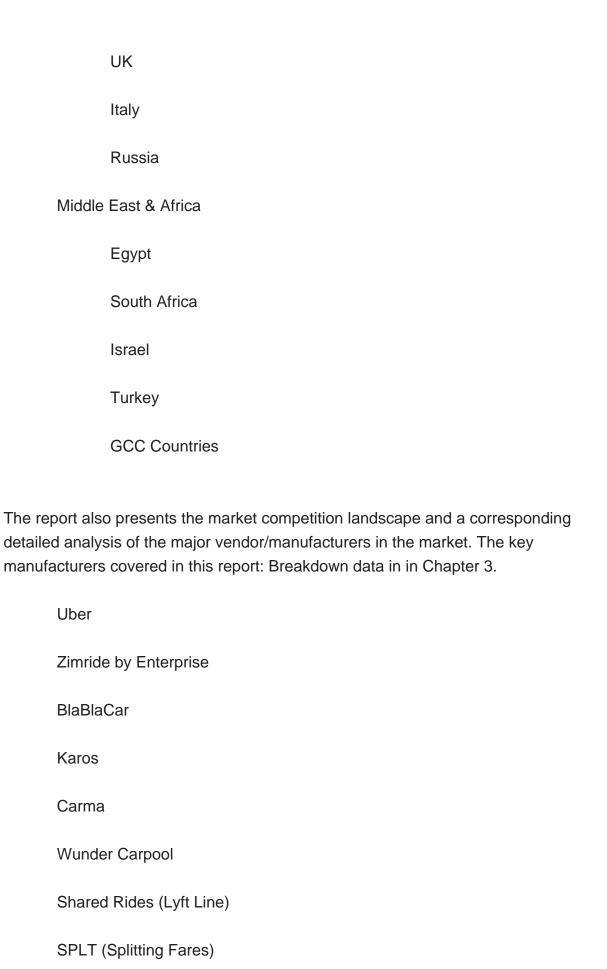
App-based Carpooling

Segmentation by application: breakdown data from 2015 to 2020, in Section 2.4; and forecast to 2025 in section 10.8.

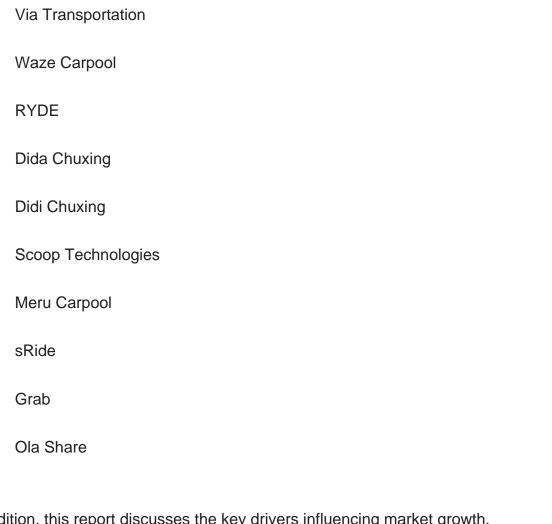












In addition, this report discusses the key drivers influencing market growth, opportunities, the challenges and the risks faced by key players and the market as a whole. It also analyzes key emerging trends and their impact on present and future development.

Research objectives

To study and analyze the global Carpooling market size by key regions/countries, type and application, history data from 2015 to 2019, and forecast to 2025.

To understand the structure of Carpooling market by identifying its various subsegments.

Focuses on the key global Carpooling players, to define, describe and analyze the value, market share, market competition landscape, SWOT analysis and development plans in next few years.



To analyze the Carpooling with respect to individual growth trends, future prospects, and their contribution to the total market.

To share detailed information about the key factors influencing the growth of the market (growth potential, opportunities, drivers, industry-specific challenges and risks).

To project the size of Carpooling submarkets, with respect to key regions (along with their respective key countries).

To analyze competitive developments such as expansions, agreements, new product launches and acquisitions in the market.

To strategically profile the key players and comprehensively analyze their growth strategies.



Contents

1 SCOPE OF THE REPORT

- 1.1 Market Introduction
- 1.2 Research Objectives
- 1.3 Years Considered
- 1.4 Market Research Methodology
- 1.5 Economic Indicators
- 1.6 Currency Considered

2 EXECUTIVE SUMMARY

- 2.1 World Market Overview
 - 2.1.1 Global Carpooling Market Size 2015-2025
 - 2.1.2 Carpooling Market Size CAGR by Region
- 2.2 Carpooling Segment by Type
 - 2.2.1 Online Carpooling Platforms
 - 2.2.2 Online Carpooling Platforms
- 2.3 Carpooling Market Size by Type
 - 2.3.1 Global Carpooling Market Size Market Share by Type (2015-2020)
 - 2.3.2 Global Carpooling Market Size Growth Rate by Type (2015-2020)
- 2.4 Carpooling Segment by Application
 - 2.4.1 For Business
 - 2.4.2 For Individuals
 - 2.4.3 For Schools, etc.
- 2.5 Carpooling Market Size by Application
 - 2.5.1 Global Carpooling Market Size Market Share by Application (2015-2020)
 - 2.5.2 Global Carpooling Market Size Growth Rate by Application (2015-2020)

3 GLOBAL CARPOOLING BY PLAYERS

- 3.1 Global Carpooling Market Size Market Share by Players
 - 3.1.1 Global Carpooling Market Size by Players (2018-2020)
 - 3.1.2 Global Carpooling Market Size Market Share by Players (2018-2020)
- 3.2 Global Carpooling Key Players Head office and Products Offered
- 3.3 Market Concentration Rate Analysis
 - 3.3.1 Competition Landscape Analysis
 - 3.3.2 Concentration Ratio (CR3, CR5 and CR10) (2018-2020)



- 3.4 New Products and Potential Entrants
- 3.5 Mergers & Acquisitions, Expansion

4 CARPOOLING BY REGIONS

- 4.1 Carpooling Market Size by Regions
- 4.2 Americas Carpooling Market Size Growth
- 4.3 APAC Carpooling Market Size Growth
- 4.4 Europe Carpooling Market Size Growth
- 4.5 Middle East & Africa Carpooling Market Size Growth

5 AMERICAS

- 5.1 Americas Carpooling Market Size by Countries
- 5.2 Americas Carpooling Market Size by Type
- 5.3 Americas Carpooling Market Size by Application
- 5.4 United States
- 5.5 Canada
- 5.6 Mexico
- 5.7 Key Economic Indicators of Few Americas Countries

6 APAC

- 6.1 APAC Carpooling Market Size by Regions
- 6.2 APAC Carpooling Market Size by Type
- 6.3 APAC Carpooling Market Size by Application
- 6.4 China
- 6.5 Japan
- 6.6 Korea
- 6.7 Southeast Asia
- 6.8 India
- 6.9 Australia
- 6.10 Key Economic Indicators of Few APAC Regions

7 EUROPE

- 7.1 Europe Carpooling by Countries
- 7.2 Europe Carpooling Market Size by Type
- 7.3 Europe Carpooling Market Size by Application



- 7.4 Germany
- 7.5 France
- 7.6 UK
- 7.7 Italy
- 7.8 Russia
- 7.9 Key Economic Indicators of Few Europe Countries

8 MIDDLE EAST & AFRICA

- 8.1 Middle East & Africa Carpooling by Countries
- 8.2 Middle East & Africa Carpooling Market Size by Type
- 8.3 Middle East & Africa Carpooling Market Size by Application
- 8.4 Egypt
- 8.5 South Africa
- 8.6 Israel
- 8.7 Turkey
- 8.8 GCC Countries

9 MARKET DRIVERS, CHALLENGES AND TRENDS

- 9.1 Market Drivers and Impact
 - 9.1.1 Growing Demand from Key Regions
 - 9.1.2 Growing Demand from Key Applications and Potential Industries
- 9.2 Market Challenges and Impact
- 9.3 Market Trends

10 GLOBAL CARPOOLING MARKET FORECAST

- 10.1 Global Carpooling Market Size Forecast (2021-2025)
- 10.2 Global Carpooling Forecast by Regions
 - 10.2.1 Global Carpooling Forecast by Regions (2021-2025)
 - 10.2.2 Americas Market Forecast
 - 10.2.3 APAC Market Forecast
 - 10.2.4 Europe Market Forecast
- 10.2.5 Middle East & Africa Market Forecast
- 10.3 Americas Forecast by Countries
 - 10.3.1 United States Market Forecast
 - 10.3.2 Canada Market Forecast
 - 10.3.3 Mexico Market Forecast



- 10.3.4 Brazil Market Forecast
- 10.4 APAC Forecast by Countries
 - 10.4.1 China Market Forecast
 - 10.4.2 Japan Market Forecast
 - 10.4.3 Korea Market Forecast
 - 10.4.4 Southeast Asia Market Forecast
 - 10.4.5 India Market Forecast
 - 10.4.6 Australia Market Forecast
- 10.5 Europe Forecast by Countries
- 10.5.1 Germany Market Forecast
- 10.5.2 France Market Forecast
- 10.5.3 UK Market Forecast
- 10.5.4 Italy Market Forecast
- 10.5.5 Russia Market Forecast
- 10.5.6 Spain Market Forecast
- 10.6 Middle East & Africa Forecast by Countries
 - 10.6.1 Egypt Market Forecast
 - 10.6.2 South Africa Market Forecast
 - 10.6.3 Israel Market Forecast
 - 10.6.4 Turkey Market Forecast
 - 10.6.5 GCC Countries Market Forecast
- 10.7 Global Carpooling Forecast by Type
- 10.8 Global Carpooling Forecast by Application

11 KEY PLAYERS ANALYSIS

- 11.1 Uber
 - 11.1.1 Company Details
 - 11.1.2 Carpooling Product Offered
 - 11.1.3 Uber Carpooling Revenue, Gross Margin and Market Share (2018-2020)
 - 11.1.4 Main Business Overview
 - 11.1.5 Uber News
- 11.2 Zimride by Enterprise
 - 11.2.1 Company Details
 - 11.2.2 Carpooling Product Offered
- 11.2.3 Zimride by Enterprise Carpooling Revenue, Gross Margin and Market Share (2018-2020)
 - 11.2.4 Main Business Overview
 - 11.2.5 Zimride by Enterprise News



- 11.3 BlaBlaCar
 - 11.3.1 Company Details
 - 11.3.2 Carpooling Product Offered
 - 11.3.3 BlaBlaCar Carpooling Revenue, Gross Margin and Market Share (2018-2020)
 - 11.3.4 Main Business Overview
 - 11.3.5 BlaBlaCar News
- 11.4 Karos
 - 11.4.1 Company Details
 - 11.4.2 Carpooling Product Offered
 - 11.4.3 Karos Carpooling Revenue, Gross Margin and Market Share (2018-2020)
 - 11.4.4 Main Business Overview
 - 11.4.5 Karos News
- 11.5 Carma
 - 11.5.1 Company Details
 - 11.5.2 Carpooling Product Offered
 - 11.5.3 Carma Carpooling Revenue, Gross Margin and Market Share (2018-2020)
 - 11.5.4 Main Business Overview
 - 11.5.5 Carma News
- 11.6 Wunder Carpool
 - 11.6.1 Company Details
 - 11.6.2 Carpooling Product Offered
- 11.6.3 Wunder Carpool Carpooling Revenue, Gross Margin and Market Share (2018-2020)
 - 11.6.4 Main Business Overview
 - 11.6.5 Wunder Carpool News
- 11.7 Shared Rides (Lyft Line)
 - 11.7.1 Company Details
 - 11.7.2 Carpooling Product Offered
- 11.7.3 Shared Rides (Lyft Line) Carpooling Revenue, Gross Margin and Market Share (2018-2020)
 - 11.7.4 Main Business Overview
 - 11.7.5 Shared Rides (Lyft Line) News
- 11.8 SPLT (Splitting Fares)
 - 11.8.1 Company Details
 - 11.8.2 Carpooling Product Offered
- 11.8.3 SPLT (Splitting Fares) Carpooling Revenue, Gross Margin and Market Share (2018-2020)
 - 11.8.4 Main Business Overview
 - 11.8.5 SPLT (Splitting Fares) News



- 11.9 Via Transportation
 - 11.9.1 Company Details
 - 11.9.2 Carpooling Product Offered
- 11.9.3 Via Transportation Carpooling Revenue, Gross Margin and Market Share (2018-2020)
 - 11.9.4 Main Business Overview
 - 11.9.5 Via Transportation News
- 11.10 Waze Carpool
 - 11.10.1 Company Details
 - 11.10.2 Carpooling Product Offered
- 11.10.3 Waze Carpool Carpooling Revenue, Gross Margin and Market Share (2018-2020)
 - 11.10.4 Main Business Overview
 - 11.10.5 Waze Carpool News
- 11.11 RYDE
- 11.12 Dida Chuxing
- 11.13 Didi Chuxing
- 11.14 Scoop Technologies
- 11.15 Meru Carpool
- 11.16 sRide
- 11.17 Grab
- 11.18 Ola Share

12 RESEARCH FINDINGS AND CONCLUSION



List Of Tables

LIST OF TABLES

- Table 1. Research Methodology
- Table 2. Data Source
- Table 3. Carpooling Market Size CAGR by Region 2015-2025 (\$ Millions)
- Table 4. Major Players of Online Carpooling Platforms
- Table 5. Major Players of App-based Carpooling
- Table 6. Carpooling Market Size by Type (2014-2019) (\$ Millions)
- Table 7. Global Carpooling Market Size Market Share by Type (2015-2020)
- Table 8. Global Carpooling Market Size by Application (2015-2020) (\$ Millions)
- Table 9. Global Carpooling Market Size Market Share by Application (2015-2020)
- Table 10. Global Carpooling Revenue by Players (2018-2020) (\$ Millions)
- Table 11. Global Carpooling Revenue Market Share by Players (2018-2020)
- Table 12. Global Carpooling Key Players Head office and Products Offered
- Table 13. Carpooling Concentration Ratio (CR3, CR5 and CR10) (2018-2020)
- Table 14. New Products and Potential Entrants
- Table 15. Mergers & Acquisitions, Expansion
- Table 16. Global Carpooling Market Size by Regions 2015-2020 (\$ Millions)
- Table 17. Global Carpooling Market Size Market Share by Regions 2015-2020
- Table 18. Americas Carpooling Market Size by Countries (2015-2020) (\$ Millions)
- Table 19. Americas Carpooling Market Size Market Share by Countries (2015-2020)
- Table 20. Americas Carpooling Market Size by Type (2015-2020) (\$ Millions)
- Table 21. Americas Carpooling Market Size Market Share by Type (2015-2020)
- Table 22. Americas Carpooling Market Size by Application (2015-2020) (\$ Millions)
- Table 23. Americas Carpooling Market Size Market Share by Application (2015-2020)
- Table 24. APAC Carpooling Market Size by Regions (2015-2020) (\$ Millions)
- Table 25. APAC Carpooling Market Size Market Share by Regions (2015-2020)
- Table 26. APAC Carpooling Market Size by Type (2015-2020) (\$ Millions)
- Table 27. APAC Carpooling Market Size Market Share by Type (2015-2020)
- Table 28. APAC Carpooling Market Size by Application (2015-2020) (\$ Millions)
- Table 29. APAC Carpooling Market Size Market Share by Application (2015-2020)
- Table 30. Europe Carpooling Market Size by Countries (2015-2020) (\$ Millions)
- Table 31. Europe Carpooling Market Size Market Share by Countries (2015-2020)
- Table 32. Europe Carpooling Market Size by Type (2015-2020) (\$ Millions)
- Table 33. Europe Carpooling Market Size Market Share by Type (2015-2020)
- Table 34. Europe Carpooling Market Size by Application (2015-2020) (\$ Millions)
- Table 35. Europe Carpooling Market Size Market Share by Application (2015-2020)



Table 36. Middle East & Africa Carpooling Market Size by Countries (2015-2020) (\$ Millions)

Table 37. Middle East & Africa Carpooling Market Size Market Share by Countries (2015-2020)

Table 38. Middle East & Africa Carpooling Market Size by Type (2015-2020) (\$ Millions)

Table 39. Middle East & Africa Carpooling Market Size Market Share by Type (2015-2020)

Table 40. Middle East & Africa Carpooling Market Size by Application (2015-2020) (\$ Millions)

Table 41. Middle East & Africa Carpooling Market Size Market Share by Application (2015-2020)

Table 42. Key and Potential Regions of Carpooling

Table 43. Key Application and Potential Industries of Carpooling

Table 44. Key Challenges of Carpooling

Table 45. Key Trends of Carpooling

Table 46. Global Carpooling Market Size Forecast by Regions (2021-2025) (\$ Millions)

Table 47. Global Carpooling Market Size Market Share Forecast by Regions

Table 48. Global Carpooling Market Size Forecast by Type (2021-2025) (\$ Millions)

Table 49. Global Carpooling Market Size Market Share Forecast by Type (2021-2025)

Table 50. Global Carpooling Market Size Forecast by Application (2021-2025) (\$ Millions)

Table 51. Global Carpooling Market Size Market Share Forecast by Application (2021-2025)

Table 52. Uber Details, Company Total Revenue (in \$ million), Head Office, Carpooling Major Market Areas and Its Competitors

Table 53. Uber Carpooling Product Offered

Table 54. Uber Carpooling Revenue and Gross Margin (2018-2020E)

Table 55. Uber Main Business

Table 56. Uber Latest Developments

Table 57. Zimride by Enterprise Details, Company Total Revenue (in \$ million), Head

Office, Carpooling Major Market Areas and Its Competitors

Table 58. Zimride by Enterprise Carpooling Product Offered

Table 59. Zimride by Enterprise Main Business

Table 60. Zimride by Enterprise Carpooling Revenue and Gross Margin (2018-2020E)

Table 61. Zimride by Enterprise Latest Developments

Table 62. BlaBlaCar Details, Company Total Revenue (in \$ million), Head Office,

Carpooling Major Market Areas and Its Competitors

Table 63. BlaBlaCar Carpooling Product Offered

Table 64. BlaBlaCar Main Business



Table 65. BlaBlaCar Carpooling Revenue and Gross Margin (2018-2020E)

Table 66. BlaBlaCar Latest Developments

Table 67. Karos Details, Company Total Revenue (in \$ million), Head Office, Carpooling

Major Market Areas and Its Competitors

Table 68. Karos Carpooling Product Offered

Table 69. Karos Main Business

Table 70. Karos Carpooling Revenue and Gross Margin (2018-2020E)

Table 71. Karos Latest Developments

Table 72. Carma Details, Company Total Revenue (in \$ million), Head Office,

Carpooling Major Market Areas and Its Competitors

Table 73. Carma Carpooling Product Offered

Table 74. Carma Main Business

Table 75. Carma Carpooling Revenue and Gross Margin (2018-2020E)

Table 76. Carma Latest Developments

Table 77. Wunder Carpool Details, Company Total Revenue (in \$ million), Head Office,

Carpooling Major Market Areas and Its Competitors

Table 78. Wunder Carpool Carpooling Product Offered

Table 79. Wunder Carpool Main Business

Table 80. Wunder Carpool Carpooling Revenue and Gross Margin (2018-2020E)

Table 81. Wunder Carpool Latest Developments

Table 82. Shared Rides (Lyft Line) Details, Company Total Revenue (in \$ million), Head

Office, Carpooling Major Market Areas and Its Competitors

Table 83. Shared Rides (Lyft Line) Carpooling Product Offered

Table 84. Shared Rides (Lyft Line) Main Business

Table 85. Shared Rides (Lyft Line) Carpooling Revenue and Gross Margin

(2018-2020E)

Table 86. Shared Rides (Lyft Line) Latest Developments

Table 87. SPLT (Splitting Fares) Details, Company Total Revenue (in \$ million), Head

Office, Carpooling Major Market Areas and Its Competitors

Table 88. SPLT (Splitting Fares) Carpooling Product Offered

Table 89. SPLT (Splitting Fares) Main Business

Table 90. SPLT (Splitting Fares) Carpooling Revenue and Gross Margin (2018-2020E)

Table 91. SPLT (Splitting Fares) Latest Developments

Table 92. Via Transportation Details, Company Total Revenue (in \$ million), Head

Office, Carpooling Major Market Areas and Its Competitors

Table 93. Via Transportation Carpooling Product Offered

Table 94. Via Transportation Main Business

Table 95. Via Transportation Carpooling Revenue and Gross Margin (2018-2020E)

Table 96. Via Transportation Latest Developments



Table 97. Waze Carpool Details, Company Total Revenue (in \$ million), Head Office,

Carpooling Major Market Areas and Its Competitors

Table 98. Waze Carpool Carpooling Product Offered

Table 99. Waze Carpool Main Business

Table 100. Waze Carpool Carpooling Revenue and Gross Margin (2018-2020E)

Table 101. Waze Carpool Latest Developments

Table 102. RYDE Details, Company Total Revenue (in \$ million), Head Office,

Carpooling Major Market Areas and Its Competitors

Table 103. Dida Chuxing Details, Company Total Revenue (in \$ million), Head Office,

Carpooling Major Market Areas and Its Competitors

Table 104. Didi Chuxing Details, Company Total Revenue (in \$ million), Head Office,

Carpooling Major Market Areas and Its Competitors

Table 105. Scoop Technologies Details, Company Total Revenue (in \$ million), Head

Office, Carpooling Major Market Areas and Its Competitors

Table 106. Meru Carpool Details, Company Total Revenue (in \$ million), Head Office,

Carpooling Major Market Areas and Its Competitors

Table 107. sRide Details, Company Total Revenue (in \$ million), Head Office,

Carpooling Major Market Areas and Its Competitors

Table 108. Grab Details, Company Total Revenue (in \$ million), Head Office,

Carpooling Major Market Areas and Its Competitors

Table 109. Ola Share Details, Company Total Revenue (in \$ million), Head Office,

Carpooling Major Market Areas and Its Competitors



List Of Figures

LIST OF FIGURES

- Figure 1. Carpooling Report Years Considered
- Figure 2. Market Research Methodology
- Figure 3. Global Carpooling Market Size Growth Rate 2015-2025 (\$ Millions)
- Figure 4. Global Carpooling Market Size Market Share by Type (2015-2020)
- Figure 5. Global Online Carpooling Platforms Market Size Growth Rate
- Figure 6. Global App-based Carpooling Market Size Growth Rate
- Figure 7. Carpooling in For Business
- Figure 8. Global Carpooling Market: For Business (2015-2020) (\$ Millions)
- Figure 9. Carpooling in For Individuals
- Figure 10. Global Carpooling Market: For Individuals (2015-2020) (\$ Millions)
- Figure 11. Carpooling in For Schools, etc.
- Figure 12. Global Carpooling Market: For Schools, etc. (2015-2020) (\$ Millions)
- Figure 13. Global For Schools, etc. YoY Growth (\$ Millions)
- Figure 14. Global Carpooling Market Size Market Share by Application in 2019
- Figure 15. Global Carpooling Market Size Market Share by Regions 2015-2020
- Figure 16. Americas Carpooling Market Size 2015-2020 (\$ Millions)
- Figure 17. APAC Carpooling Market Size 2015-2020 (\$ Millions)
- Figure 18. Europe Carpooling Market Size 2015-2020 (\$ Millions)
- Figure 19. Middle East & Africa Carpooling Market Size 2015-2020 (\$ Millions)
- Figure 20. Americas Carpooling Market Size Market Share by Countries in 2019
- Figure 21. Americas Carpooling Market Size Market Share by Type in 2019
- Figure 22. Americas Carpooling Market Size Market Share by Application in 2019
- Figure 23. United States Carpooling Market Size Growth 2015-2020 (\$ Millions)
- Figure 24. Canada Carpooling Market Size Growth 2015-2020 (\$ Millions)
- Figure 25. Mexico Carpooling Market Size Growth 2015-2020 (\$ Millions)
- Figure 26. APAC Carpooling Market Size Market Share by Regions in 2019
- Figure 27. APAC Carpooling Market Size Market Share by Type in 2019
- Figure 28. APAC Carpooling Market Size Market Share by Application in 2019
- Figure 29. China Carpooling Market Size Growth 2015-2020 (\$ Millions)
- Figure 30. Japan Carpooling Market Size Growth 2015-2020 (\$ Millions)
- Figure 31. Korea Carpooling Market Size Growth 2015-2020 (\$ Millions)
- Figure 32. Southeast Asia Carpooling Market Size Growth 2015-2020 (\$ Millions)
- Figure 33. India Carpooling Market Size Growth 2015-2020 (\$ Millions)
- Figure 34. Australia Carpooling Market Size Growth 2015-2020 (\$ Millions)
- Figure 35. Europe Carpooling Market Size Market Share by Countries in 2019



- Figure 36. Europe Carpooling Market Size Market Share by Type in 2019
- Figure 37. Europe Carpooling Market Size Market Share by Application in 2019
- Figure 38. Germany Carpooling Market Size Growth 2015-2020 (\$ Millions)
- Figure 39. France Carpooling Market Size Growth 2015-2020 (\$ Millions)
- Figure 40. UK Carpooling Market Size Growth 2015-2020 (\$ Millions)
- Figure 41. Italy Carpooling Market Size Growth 2015-2020 (\$ Millions)
- Figure 42. Russia Carpooling Market Size Growth 2015-2020 (\$ Millions)
- Figure 43. Spain Carpooling Market Size Growth 2015-2020 (\$ Millions)
- Figure 44. Middle East & Africa Carpooling Market Size Market Share by Countries in 2019
- Figure 45. Middle East & Africa Carpooling Market Size Market Share by Type in 2019
- Figure 46. Middle East & Africa Carpooling Market Size Market Share by Application in 2019
- Figure 47. Egypt Carpooling Market Size Growth 2015-2020 (\$ Millions)
- Figure 48. South Africa Carpooling Market Size Growth 2015-2020 (\$ Millions)
- Figure 49. Israel Carpooling Market Size Growth 2015-2020 (\$ Millions)
- Figure 50. Turkey Carpooling Market Size Growth 2015-2020 (\$ Millions)
- Figure 51. GCC Countries Carpooling Market Size Growth 2015-2020 (\$ Millions)
- Figure 52. Global Carpooling arket Size Forecast (2021-2025) (\$ Millions)
- Figure 53. Americas Carpooling Market Size 2021-2025 (\$ Millions)
- Figure 54. APAC Carpooling Market Size 2021-2025 (\$ Millions)
- Figure 55. Europe Carpooling Market Size 2021-2025 (\$ Millions)
- Figure 56. Middle East & Africa Carpooling Market Size 2021-2025 (\$ Millions)
- Figure 57. United States Carpooling Market Size 2021-2025 (\$ Millions)
- Figure 58. Canada Carpooling Market Size 2021-2025 (\$ Millions)
- Figure 59. Mexico Carpooling Market Size 2021-2025 (\$ Millions)
- Figure 60. Brazil Carpooling Market Size 2021-2025 (\$ Millions)
- Figure 61. China Carpooling Market Size 2021-2025 (\$ Millions)
- Figure 62. Japan Carpooling Market Size 2021-2025 (\$ Millions)
- Figure 63. Korea Carpooling Market Size 2021-2025 (\$ Millions)
- Figure 64. Southeast Asia Carpooling Market Size 2021-2025 (\$ Millions)
- Figure 65. India Carpooling Market Size 2021-2025 (\$ Millions)
- Figure 66. Australia Carpooling Market Size 2021-2025 (\$ Millions)
- Figure 67. Germany Carpooling Market Size 2021-2025 (\$ Millions)
- Figure 68. France Carpooling Market Size 2021-2025 (\$ Millions)
- Figure 69. UK Carpooling Market Size 2021-2025 (\$ Millions)
- Figure 70. Italy Carpooling Market Size 2021-2025 (\$ Millions)
- Figure 71. Russia Carpooling Market Size 2021-2025 (\$ Millions)
- Figure 72. Spain Carpooling Market Size 2021-2025 (\$ Millions)



- Figure 73. Egypt Carpooling Market Size 2021-2025 (\$ Millions)
- Figure 74. South Africa Carpooling Market Size 2021-2025 (\$ Millions)
- Figure 75. Israel Carpooling Market Size 2021-2025 (\$ Millions)
- Figure 76. Turkey Carpooling Market Size 2021-2025 (\$ Millions)
- Figure 77. GCC Countries Carpooling Market Size 2021-2025 (\$ Millions)



I would like to order

Product name: Global Carpooling Market Growth (Status and Outlook) 2020-2025

Product link: https://marketpublishers.com/r/GE2DD736B26EN.html

Price: US\$ 3,660.00 (Single User License / Electronic Delivery)

If you want to order Corporate License or Hard Copy, please, contact our Customer

Service:

info@marketpublishers.com

Payment

To pay by Credit Card (Visa, MasterCard, American Express, PayPal), please, click button on product page https://marketpublishers.com/r/GE2DD736B26EN.html

To pay by Wire Transfer, please, fill in your contact details in the form below:

First name:		
Last name:		
Email:		
Company:		
Address:		
City:		
Zip code:		
Country:		
Tel:		
Fax:		
Your message:		
	**All fields are required	
	Custumer signature	

Please, note that by ordering from marketpublishers.com you are agreeing to our Terms & Conditions at https://marketpublishers.com/docs/terms.html

To place an order via fax simply print this form, fill in the information below and fax the completed form to +44 20 7900 3970