

Global Car Door System Market Growth 2023-2029

https://marketpublishers.com/r/G294A9DC0DE9EN.html

Date: November 2023

Pages: 110

Price: US\$ 3,660.00 (Single User License)

ID: G294A9DC0DE9EN

Abstracts

The report requires updating with new data and is sent in 48 hours after order is placed.

According to our LPI (LP Information) latest study, the global Car Door System market size was valued at US\$ million in 2022. With growing demand in downstream market, the Car Door System is forecast to a readjusted size of US\$ million by 2029 with a CAGR of % during review period.

The research report highlights the growth potential of the global Car Door System market. Car Door System are expected to show stable growth in the future market. However, product differentiation, reducing costs, and supply chain optimization remain crucial for the widespread adoption of Car Door System. Market players need to invest in research and development, forge strategic partnerships, and align their offerings with evolving consumer preferences to capitalize on the immense opportunities presented by the Car Door System market.

The car door system refers to the door on the car, which generally consists of three parts: the door body, the door accessories and the interior cover.

Key Features:

The report on Car Door System market reflects various aspects and provide valuable insights into the industry.

Market Size and Growth: The research report provide an overview of the current size and growth of the Car Door System market. It may include historical data, market segmentation by Type (e.g., Sliding Door, Double Door), and regional breakdowns.

Market Drivers and Challenges: The report can identify and analyse the factors driving



the growth of the Car Door System market, such as government regulations, environmental concerns, technological advancements, and changing consumer preferences. It can also highlight the challenges faced by the industry, including infrastructure limitations, range anxiety, and high upfront costs.

Competitive Landscape: The research report provides analysis of the competitive landscape within the Car Door System market. It includes profiles of key players, their market share, strategies, and product offerings. The report can also highlight emerging players and their potential impact on the market.

Technological Developments: The research report can delve into the latest technological developments in the Car Door System industry. This include advancements in Car Door System technology, Car Door System new entrants, Car Door System new investment, and other innovations that are shaping the future of Car Door System.

Downstream Procumbent Preference: The report can shed light on customer procumbent behaviour and adoption trends in the Car Door System market. It includes factors influencing customer ' purchasing decisions, preferences for Car Door System product.

Government Policies and Incentives: The research report analyse the impact of government policies and incentives on the Car Door System market. This may include an assessment of regulatory frameworks, subsidies, tax incentives, and other measures aimed at promoting Car Door System market. The report also evaluates the effectiveness of these policies in driving market growth.

Environmental Impact and Sustainability: The research report assess the environmental impact and sustainability aspects of the Car Door System market.

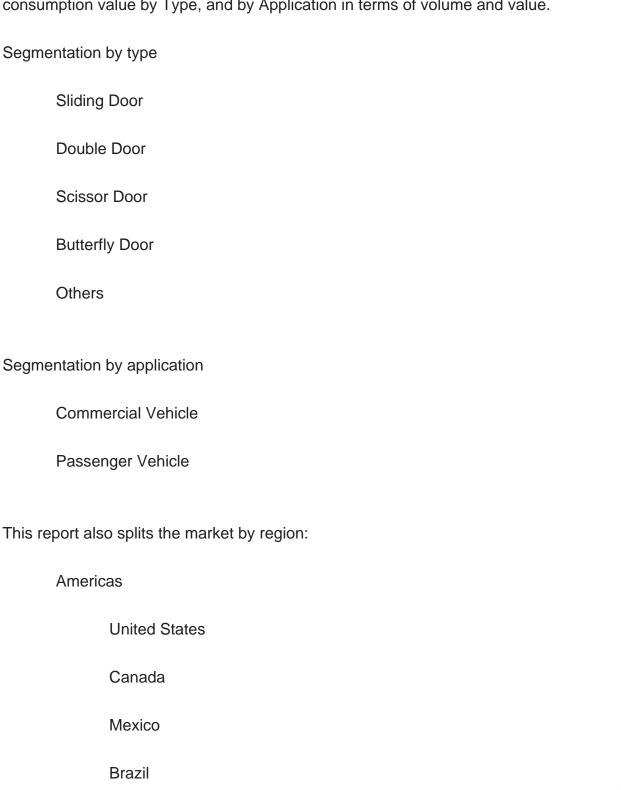
Market Forecasts and Future Outlook: Based on the analysis conducted, the research report provide market forecasts and outlook for the Car Door System industry. This includes projections of market size, growth rates, regional trends, and predictions on technological advancements and policy developments.

Recommendations and Opportunities: The report conclude with recommendations for industry stakeholders, policymakers, and investors. It highlights potential opportunities for market players to capitalize on emerging trends, overcome challenges, and contribute to the growth and development of the Car Door System market.



Market Segmentation:

Car Door System market is split by Type and by Application. For the period 2018-2029, the growth among segments provides accurate calculations and forecasts for consumption value by Type, and by Application in terms of volume and value.

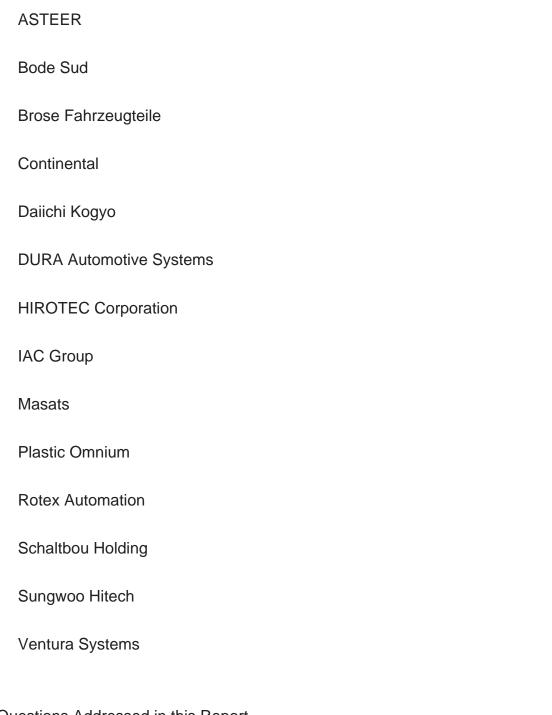




APAC		
	China	
	Japan	
	Korea	
	Southeast Asia	
	India	
	Australia	
Europe		
	Germany	
	France	
	UK	
	Italy	
	Russia	
Middle East & Africa		
	Egypt	
	South Africa	
	Israel	
	Turkey	
	GCC Countries	



The below companies that are profiled have been selected based on inputs gathered from primary experts and analyzing the company's coverage, product portfolio, its market penetration.



Key Questions Addressed in this Report

What is the 10-year outlook for the global Car Door System market?

What factors are driving Car Door System market growth, globally and by region?



Which technologies are poised for the fastest growth by market and region?

How do Car Door System market opportunities vary by end market size?

How does Car Door System break out type, application?



Contents

The report requires updating with new data and is sent in 48 hours after order is placed.

According to our LPI (LP Information) latest study, the global Car Door System market size was valued at US\$ million in 2022. With growing demand in downstream market, the Car Door System is forecast to a readjusted size of US\$ million by 2029 with a CAGR of % during review period.

The research report highlights the growth potential of the global Car Door System market. Car Door System are expected to show stable growth in the future market. However, product differentiation, reducing costs, and supply chain optimization remain crucial for the widespread adoption of Car Door System. Market players need to invest in research and development, forge strategic partnerships, and align their offerings with evolving consumer preferences to capitalize on the immense opportunities presented by the Car Door System market.

The car door system refers to the door on the car, which generally consists of three parts: the door body, the door accessories and the interior cover.

Key Features:

The report on Car Door System market reflects various aspects and provide valuable insights into the industry.

Market Size and Growth: The research report provide an overview of the current size and growth of the Car Door System market. It may include historical data, market segmentation by Type (e.g., Sliding Door, Double Door), and regional breakdowns.

Market Drivers and Challenges: The report can identify and analyse the factors driving the growth of the Car Door System market, such as government regulations, environmental concerns, technological advancements, and changing consumer preferences. It can also highlight the challenges faced by the industry, including infrastructure limitations, range anxiety, and high upfront costs.

Competitive Landscape: The research report provides analysis of the competitive landscape within the Car Door System market. It includes profiles of key players, their market share, strategies, and product offerings. The report can also highlight emerging



players and their potential impact on the market.

Technological Developments: The research report can delve into the latest technological developments in the Car Door System industry. This include advancements in Car Door System technology, Car Door System new entrants, Car Door System new investment, and other innovations that are shaping the future of Car Door System.

Downstream Procumbent Preference: The report can shed light on customer procumbent behaviour and adoption trends in the Car Door System market. It includes factors influencing customer ' purchasing decisions, preferences for Car Door System product.

Government Policies and Incentives: The research report analyse the impact of government policies and incentives on the Car Door System market. This may include an assessment of regulatory frameworks, subsidies, tax incentives, and other measures aimed at promoting Car Door System market. The report also evaluates the effectiveness of these policies in driving market growth.

Environmental Impact and Sustainability: The research report assess the environmental impact and sustainability aspects of the Car Door System market.

Market Forecasts and Future Outlook: Based on the analysis conducted, the research report provide market forecasts and outlook for the Car Door System industry. This includes projections of market size, growth rates, regional trends, and predictions on technological advancements and policy developments.

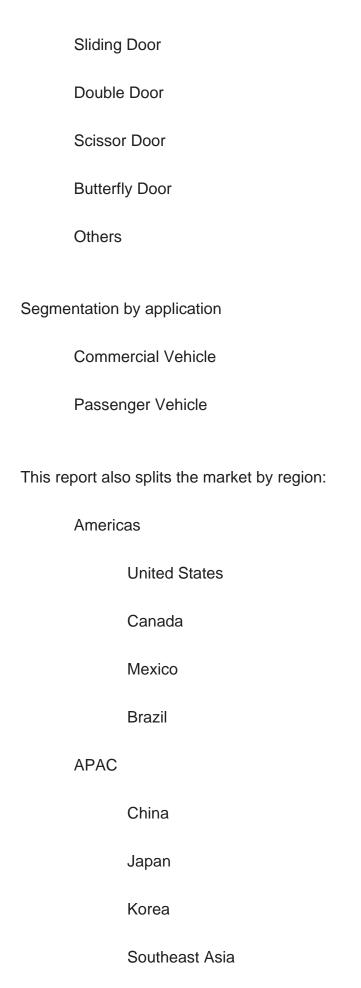
Recommendations and Opportunities: The report conclude with recommendations for industry stakeholders, policymakers, and investors. It highlights potential opportunities for market players to capitalize on emerging trends, overcome challenges, and contribute to the growth and development of the Car Door System market.

Market Segmentation:


Car Door System market is split by Type and by Application. For the period 2018-2029, the growth among segments provides accurate calculations and forecasts for consumption value by Type, and by Application in terms of volume and value.

Segmentation by type









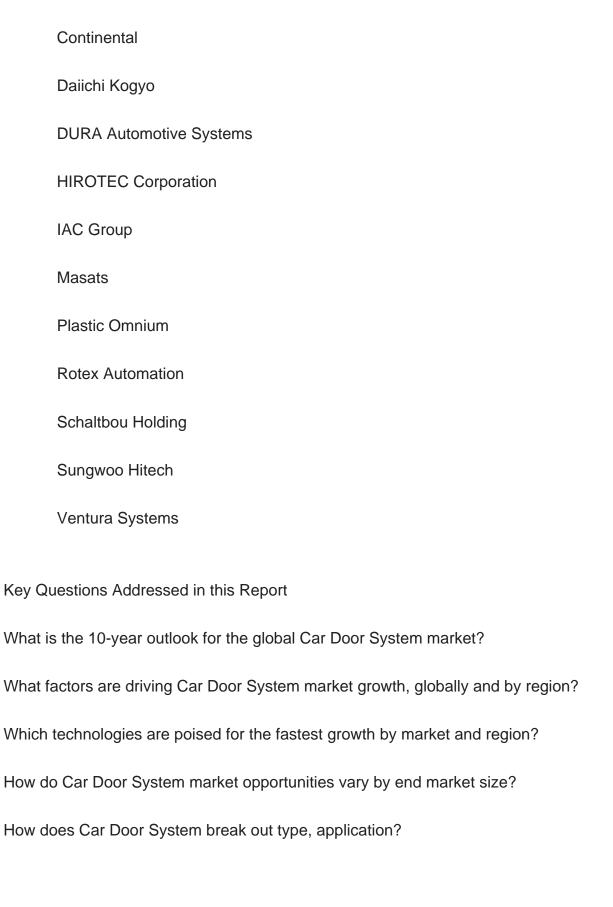
The below companies that are profiled have been selected based on inputs gathered from primary experts and analyzing the company's coverage, product portfolio, its market penetration.

ASTEER

Bode Sud

Brose Fahrzeugteile







List Of Tables

LIST OF TABLES

- Table 1. Car Door System Annual Sales CAGR by Geographic Region (2018, 2022 &
- 2029) & (\$ millions)
- Table 2. Car Door System Annual Sales CAGR by Country/Region (2018, 2022 & 2029)
- & (\$ millions)
- Table 3. Major Players of Sliding Door
- Table 4. Major Players of Double Door
- Table 5. Major Players of Scissor Door
- Table 6. Major Players of Butterfly Door
- Table 7. Major Players of Others
- Table 8. Global Car Door System Sales by Type (2018-2023) & (K Units)
- Table 9. Global Car Door System Sales Market Share by Type (2018-2023)
- Table 10. Global Car Door System Revenue by Type (2018-2023) & (\$ million)
- Table 11. Global Car Door System Revenue Market Share by Type (2018-2023)
- Table 12. Global Car Door System Sale Price by Type (2018-2023) & (US\$/Unit)
- Table 13. Global Car Door System Sales by Application (2018-2023) & (K Units)
- Table 14. Global Car Door System Sales Market Share by Application (2018-2023)
- Table 15. Global Car Door System Revenue by Application (2018-2023)
- Table 16. Global Car Door System Revenue Market Share by Application (2018-2023)
- Table 17. Global Car Door System Sale Price by Application (2018-2023) & (US\$/Unit)
- Table 18. Global Car Door System Sales by Company (2018-2023) & (K Units)
- Table 19. Global Car Door System Sales Market Share by Company (2018-2023)
- Table 20. Global Car Door System Revenue by Company (2018-2023) (\$ Millions)
- Table 21. Global Car Door System Revenue Market Share by Company (2018-2023)
- Table 22. Global Car Door System Sale Price by Company (2018-2023) & (US\$/Unit)
- Table 23. Key Manufacturers Car Door System Producing Area Distribution and Sales Area
- Table 24. Players Car Door System Products Offered
- Table 25. Car Door System Concentration Ratio (CR3, CR5 and CR10) & (2018-2023)
- Table 26. New Products and Potential Entrants
- Table 27. Mergers & Acquisitions, Expansion
- Table 28. Global Car Door System Sales by Geographic Region (2018-2023) & (K Units)
- Table 29. Global Car Door System Sales Market Share Geographic Region (2018-2023)
- Table 30. Global Car Door System Revenue by Geographic Region (2018-2023) & (\$ millions)



- Table 31. Global Car Door System Revenue Market Share by Geographic Region (2018-2023)
- Table 32. Global Car Door System Sales by Country/Region (2018-2023) & (K Units)
- Table 33. Global Car Door System Sales Market Share by Country/Region (2018-2023)
- Table 34. Global Car Door System Revenue by Country/Region (2018-2023) & (\$ millions)
- Table 35. Global Car Door System Revenue Market Share by Country/Region (2018-2023)
- Table 36. Americas Car Door System Sales by Country (2018-2023) & (K Units)
- Table 37. Americas Car Door System Sales Market Share by Country (2018-2023)
- Table 38. Americas Car Door System Revenue by Country (2018-2023) & (\$ Millions)
- Table 39. Americas Car Door System Revenue Market Share by Country (2018-2023)
- Table 40. Americas Car Door System Sales by Type (2018-2023) & (K Units)
- Table 41. Americas Car Door System Sales by Application (2018-2023) & (K Units)
- Table 42. APAC Car Door System Sales by Region (2018-2023) & (K Units)
- Table 43. APAC Car Door System Sales Market Share by Region (2018-2023)
- Table 44. APAC Car Door System Revenue by Region (2018-2023) & (\$ Millions)
- Table 45. APAC Car Door System Revenue Market Share by Region (2018-2023)
- Table 46. APAC Car Door System Sales by Type (2018-2023) & (K Units)
- Table 47. APAC Car Door System Sales by Application (2018-2023) & (K Units)
- Table 48. Europe Car Door System Sales by Country (2018-2023) & (K Units)
- Table 49. Europe Car Door System Sales Market Share by Country (2018-2023)
- Table 50. Europe Car Door System Revenue by Country (2018-2023) & (\$ Millions)
- Table 51. Europe Car Door System Revenue Market Share by Country (2018-2023)
- Table 52. Europe Car Door System Sales by Type (2018-2023) & (K Units)
- Table 53. Europe Car Door System Sales by Application (2018-2023) & (K Units)
- Table 54. Middle East & Africa Car Door System Sales by Country (2018-2023) & (K Units)
- Table 55. Middle East & Africa Car Door System Sales Market Share by Country (2018-2023)
- Table 56. Middle East & Africa Car Door System Revenue by Country (2018-2023) & (\$ Millions)
- Table 57. Middle East & Africa Car Door System Revenue Market Share by Country (2018-2023)
- Table 58. Middle East & Africa Car Door System Sales by Type (2018-2023) & (K Units)
- Table 59. Middle East & Africa Car Door System Sales by Application (2018-2023) & (K Units)
- Table 60. Key Market Drivers & Growth Opportunities of Car Door System
- Table 61. Key Market Challenges & Risks of Car Door System



- Table 62. Key Industry Trends of Car Door System
- Table 63. Car Door System Raw Material
- Table 64. Key Suppliers of Raw Materials
- Table 65. Car Door System Distributors List
- Table 66. Car Door System Customer List
- Table 67. Global Car Door System Sales Forecast by Region (2024-2029) & (K Units)
- Table 68. Global Car Door System Revenue Forecast by Region (2024-2029) & (\$ millions)
- Table 69. Americas Car Door System Sales Forecast by Country (2024-2029) & (K Units)
- Table 70. Americas Car Door System Revenue Forecast by Country (2024-2029) & (\$ millions)
- Table 71. APAC Car Door System Sales Forecast by Region (2024-2029) & (K Units)
- Table 72. APAC Car Door System Revenue Forecast by Region (2024-2029) & (\$ millions)
- Table 73. Europe Car Door System Sales Forecast by Country (2024-2029) & (K Units)
- Table 74. Europe Car Door System Revenue Forecast by Country (2024-2029) & (\$ millions)
- Table 75. Middle East & Africa Car Door System Sales Forecast by Country (2024-2029) & (K Units)
- Table 76. Middle East & Africa Car Door System Revenue Forecast by Country (2024-2029) & (\$ millions)
- Table 77. Global Car Door System Sales Forecast by Type (2024-2029) & (K Units)
- Table 78. Global Car Door System Revenue Forecast by Type (2024-2029) & (\$ Millions)
- Table 79. Global Car Door System Sales Forecast by Application (2024-2029) & (K Units)
- Table 80. Global Car Door System Revenue Forecast by Application (2024-2029) & (\$ Millions)
- Table 81. ASTEER Basic Information, Car Door System Manufacturing Base, Sales Area and Its Competitors
- Table 82. ASTEER Car Door System Product Portfolios and Specifications
- Table 83. ASTEER Car Door System Sales (K Units), Revenue (\$ Million), Price (US\$/Unit) and Gross Margin (2018-2023)
- Table 84. ASTEER Main Business
- Table 85. ASTEER Latest Developments
- Table 86. Bode Sud Basic Information, Car Door System Manufacturing Base, Sales Area and Its Competitors
- Table 87. Bode Sud Car Door System Product Portfolios and Specifications



Table 88. Bode Sud Car Door System Sales (K Units), Revenue (\$ Million), Price (US\$/Unit) and Gross Margin (2018-2023)

Table 89. Bode Sud Main Business

Table 90. Bode Sud Latest Developments

Table 91. Brose Fahrzeugteile Basic Information, Car Door System Manufacturing

Base, Sales Area and Its Competitors

Table 92. Brose Fahrzeugteile Car Door System Product Portfolios and Specifications

Table 93. Brose Fahrzeugteile Car Door System Sales (K Units), Revenue (\$ Million),

Price (US\$/Unit) and Gross Margin (2018-2023)

Table 94. Brose Fahrzeugteile Main Business

Table 95. Brose Fahrzeugteile Latest Developments

Table 96. Continental Basic Information, Car Door System Manufacturing Base, Sales Area and Its Competitors

Table 97. Continental Car Door System Product Portfolios and Specifications

Table 98. Continental Car Door System Sales (K Units), Revenue (\$ Million), Price (US\$/Unit) and Gross Margin (2018-2023)

Table 99. Continental Main Business

Table 100. Continental Latest Developments

Table 101. Daiichi Kogyo Basic Information, Car Door System Manufacturing Base,

Sales Area and Its Competitors

Table 102. Daiichi Kogyo Car Door System Product Portfolios and Specifications

Table 103. Daiichi Kogyo Car Door System Sales (K Units), Revenue (\$ Million), Price (US\$/Unit) and Gross Margin (2018-2023)

Table 104. Daiichi Kogyo Main Business

Table 105. Daiichi Kogyo Latest Developments

Table 106. DURA Automotive Systems Basic Information, Car Door System

Manufacturing Base, Sales Area and Its Competitors

Table 107. DURA Automotive Systems Car Door System Product Portfolios and Specifications

Table 108. DURA Automotive Systems Car Door System Sales (K Units), Revenue (\$ Million), Price (US\$/Unit) and Gross Margin (2018-2023)

Table 109. DURA Automotive Systems Main Business

Table 110. DURA Automotive Systems Latest Developments

Table 111. HIROTEC Corporation Basic Information, Car Door System Manufacturing Base, Sales Area and Its Competitors

Table 112. HIROTEC Corporation Car Door System Product Portfolios and Specifications

Table 113. HIROTEC Corporation Car Door System Sales (K Units), Revenue (\$ Million), Price (US\$/Unit) and Gross Margin (2018-2023)



- Table 114. HIROTEC Corporation Main Business
- Table 115. HIROTEC Corporation Latest Developments
- Table 116. IAC Group Basic Information, Car Door System Manufacturing Base, Sales Area and Its Competitors
- Table 117. IAC Group Car Door System Product Portfolios and Specifications
- Table 118. IAC Group Car Door System Sales (K Units), Revenue (\$ Million), Price
- (US\$/Unit) and Gross Margin (2018-2023)
- Table 119. IAC Group Main Business
- Table 120. IAC Group Latest Developments
- Table 121. Masats Basic Information, Car Door System Manufacturing Base, Sales Area and Its Competitors
- Table 122. Masats Car Door System Product Portfolios and Specifications
- Table 123. Masats Car Door System Sales (K Units), Revenue (\$ Million), Price
- (US\$/Unit) and Gross Margin (2018-2023)
- Table 124. Masats Main Business
- Table 125. Masats Latest Developments
- Table 126. Plastic Omnium Basic Information, Car Door System Manufacturing Base,
- Sales Area and Its Competitors
- Table 127. Plastic Omnium Car Door System Product Portfolios and Specifications
- Table 128. Plastic Omnium Car Door System Sales (K Units), Revenue (\$ Million), Price
- (US\$/Unit) and Gross Margin (2018-2023)
- Table 129. Plastic Omnium Main Business
- Table 130. Plastic Omnium Latest Developments
- Table 131. Rotex Automation Basic Information, Car Door System Manufacturing Base,
- Sales Area and Its Competitors
- Table 132. Rotex Automation Car Door System Product Portfolios and Specifications
- Table 133. Rotex Automation Car Door System Sales (K Units), Revenue (\$ Million),
- Price (US\$/Unit) and Gross Margin (2018-2023)
- Table 134. Rotex Automation Main Business
- Table 135. Rotex Automation Latest Developments
- Table 136. Schaltbou Holding Basic Information, Car Door System Manufacturing Base,
- Sales Area and Its Competitors
- Table 137. Schaltbou Holding Car Door System Product Portfolios and Specifications
- Table 138. Schaltbou Holding Car Door System Sales (K Units), Revenue (\$ Million),
- Price (US\$/Unit) and Gross Margin (2018-2023)
- Table 139. Schaltbou Holding Main Business
- Table 140. Schaltbou Holding Latest Developments
- Table 141. Sungwoo Hitech Basic Information, Car Door System Manufacturing Base,
- Sales Area and Its Competitors



Table 142. Sungwoo Hitech Car Door System Product Portfolios and Specifications

Table 143. Sungwoo Hitech Car Door System Sales (K Units), Revenue (\$ Million),

Price (US\$/Unit) and Gross Margin (2018-2023)

Table 144. Sungwoo Hitech Main Business

Table 145. Sungwoo Hitech Latest Developments

Table 146. Ventura Systems Basic Information, Car Door System Manufacturing Base,

Sales Area and Its Competitors

Table 147. Ventura Systems Car Door System Product Portfolios and Specifications

Table 148. Ventura Systems Car Door System Sales (K Units), Revenue (\$ Million),

Price (US\$/Unit) and Gross Margin (2018-2023)

Table 149. Ventura Systems Main Business

Table 150. Ventura Systems Latest Developments



List Of Figures

LIST OF FIGURES

- Figure 1. Picture of Car Door System
- Figure 2. Car Door System Report Years Considered
- Figure 3. Research Objectives
- Figure 4. Research Methodology
- Figure 5. Research Process and Data Source
- Figure 6. Global Car Door System Sales Growth Rate 2018-2029 (K Units)
- Figure 7. Global Car Door System Revenue Growth Rate 2018-2029 (\$ Millions)
- Figure 8. Car Door System Sales by Region (2018, 2022 & 2029) & (\$ Millions)
- Figure 9. Product Picture of Sliding Door
- Figure 10. Product Picture of Double Door
- Figure 11. Product Picture of Scissor Door
- Figure 12. Product Picture of Butterfly Door
- Figure 13. Product Picture of Others
- Figure 14. Global Car Door System Sales Market Share by Type in 2022
- Figure 15. Global Car Door System Revenue Market Share by Type (2018-2023)
- Figure 16. Car Door System Consumed in Commercial Vehicle
- Figure 17. Global Car Door System Market: Commercial Vehicle (2018-2023) & (K Units)
- Figure 18. Car Door System Consumed in Passenger Vehicle
- Figure 19. Global Car Door System Market: Passenger Vehicle (2018-2023) & (K Units)
- Figure 20. Global Car Door System Sales Market Share by Application (2022)
- Figure 21. Global Car Door System Revenue Market Share by Application in 2022
- Figure 22. Car Door System Sales Market by Company in 2022 (K Units)
- Figure 23. Global Car Door System Sales Market Share by Company in 2022
- Figure 24. Car Door System Revenue Market by Company in 2022 (\$ Million)
- Figure 25. Global Car Door System Revenue Market Share by Company in 2022
- Figure 26. Global Car Door System Sales Market Share by Geographic Region (2018-2023)
- Figure 27. Global Car Door System Revenue Market Share by Geographic Region in 2022
- Figure 28. Americas Car Door System Sales 2018-2023 (K Units)
- Figure 29. Americas Car Door System Revenue 2018-2023 (\$ Millions)
- Figure 30. APAC Car Door System Sales 2018-2023 (K Units)
- Figure 31. APAC Car Door System Revenue 2018-2023 (\$ Millions)
- Figure 32. Europe Car Door System Sales 2018-2023 (K Units)



- Figure 33. Europe Car Door System Revenue 2018-2023 (\$ Millions)
- Figure 34. Middle East & Africa Car Door System Sales 2018-2023 (K Units)
- Figure 35. Middle East & Africa Car Door System Revenue 2018-2023 (\$ Millions)
- Figure 36. Americas Car Door System Sales Market Share by Country in 2022
- Figure 37. Americas Car Door System Revenue Market Share by Country in 2022
- Figure 38. Americas Car Door System Sales Market Share by Type (2018-2023)
- Figure 39. Americas Car Door System Sales Market Share by Application (2018-2023)
- Figure 40. United States Car Door System Revenue Growth 2018-2023 (\$ Millions)
- Figure 41. Canada Car Door System Revenue Growth 2018-2023 (\$ Millions)
- Figure 42. Mexico Car Door System Revenue Growth 2018-2023 (\$ Millions)
- Figure 43. Brazil Car Door System Revenue Growth 2018-2023 (\$ Millions)
- Figure 44. APAC Car Door System Sales Market Share by Region in 2022
- Figure 45. APAC Car Door System Revenue Market Share by Regions in 2022
- Figure 46. APAC Car Door System Sales Market Share by Type (2018-2023)
- Figure 47. APAC Car Door System Sales Market Share by Application (2018-2023)
- Figure 48. China Car Door System Revenue Growth 2018-2023 (\$ Millions)
- Figure 49. Japan Car Door System Revenue Growth 2018-2023 (\$ Millions)
- Figure 50. South Korea Car Door System Revenue Growth 2018-2023 (\$ Millions)
- Figure 51. Southeast Asia Car Door System Revenue Growth 2018-2023 (\$ Millions)
- Figure 52. India Car Door System Revenue Growth 2018-2023 (\$ Millions)
- Figure 53. Australia Car Door System Revenue Growth 2018-2023 (\$ Millions)
- Figure 54. China Taiwan Car Door System Revenue Growth 2018-2023 (\$ Millions)
- Figure 55. Europe Car Door System Sales Market Share by Country in 2022
- Figure 56. Europe Car Door System Revenue Market Share by Country in 2022
- Figure 57. Europe Car Door System Sales Market Share by Type (2018-2023)
- Figure 58. Europe Car Door System Sales Market Share by Application (2018-2023)
- Figure 59. Germany Car Door System Revenue Growth 2018-2023 (\$ Millions)
- Figure 60. France Car Door System Revenue Growth 2018-2023 (\$ Millions)
- Figure 61. UK Car Door System Revenue Growth 2018-2023 (\$ Millions)
- Figure 62. Italy Car Door System Revenue Growth 2018-2023 (\$ Millions)
- Figure 63. Russia Car Door System Revenue Growth 2018-2023 (\$ Millions)
- Figure 64. Middle East & Africa Car Door System Sales Market Share by Country in 2022
- Figure 65. Middle East & Africa Car Door System Revenue Market Share by Country in 2022
- Figure 66. Middle East & Africa Car Door System Sales Market Share by Type (2018-2023)
- Figure 67. Middle East & Africa Car Door System Sales Market Share by Application (2018-2023)



- Figure 68. Egypt Car Door System Revenue Growth 2018-2023 (\$ Millions)
- Figure 69. South Africa Car Door System Revenue Growth 2018-2023 (\$ Millions)
- Figure 70. Israel Car Door System Revenue Growth 2018-2023 (\$ Millions)
- Figure 71. Turkey Car Door System Revenue Growth 2018-2023 (\$ Millions)
- Figure 72. GCC Country Car Door System Revenue Growth 2018-2023 (\$ Millions)
- Figure 73. Manufacturing Cost Structure Analysis of Car Door System in 2022
- Figure 74. Manufacturing Process Analysis of Car Door System
- Figure 75. Industry Chain Structure of Car Door System
- Figure 76. Channels of Distribution
- Figure 77. Global Car Door System Sales Market Forecast by Region (2024-2029)
- Figure 78. Global Car Door System Revenue Market Share Forecast by Region (2024-2029)
- Figure 79. Global Car Door System Sales Market Share Forecast by Type (2024-2029)
- Figure 80. Global Car Door System Revenue Market Share Forecast by Type (2024-2029)
- Figure 81. Global Car Door System Sales Market Share Forecast by Application (2024-2029)
- Figure 82. Global Car Door System Revenue Market Share Forecast by Application (2024-2029)



I would like to order

Product name: Global Car Door System Market Growth 2023-2029

Product link: https://marketpublishers.com/r/G294A9DC0DE9EN.html

Price: US\$ 3,660.00 (Single User License / Electronic Delivery)

If you want to order Corporate License or Hard Copy, please, contact our Customer

Service:

info@marketpublishers.com

Payment

First name:

To pay by Credit Card (Visa, MasterCard, American Express, PayPal), please, click button on product page https://marketpublishers.com/r/G294A9DC0DE9EN.html

To pay by Wire Transfer, please, fill in your contact details in the form below:

Last name:	
Email:	
Company:	
Address:	
City:	
Zip code:	
Country:	
Tel:	
Fax:	
Your message:	
	**All fields are required
	Custumer signature

Please, note that by ordering from marketpublishers.com you are agreeing to our Terms & Conditions at https://marketpublishers.com/docs/terms.html

To place an order via fax simply print this form, fill in the information below and fax the completed form to +44 20 7900 3970