

Global Car Camera Filters Market Growth 2024-2030

https://marketpublishers.com/r/G0938434B893EN.html

Date: June 2024

Pages: 115

Price: US\$ 3,660.00 (Single User License)

ID: G0938434B893EN

Abstracts

The report requires updating with new data and is sent in 48 hours after order is placed.

According to our LPI (LP Information) latest study, the global Car Camera Filters market size was valued at US\$ million in 2023. With growing demand in downstream market, the Car Camera Filters is forecast to a readjusted size of US\$ million by 2030 with a CAGR of % during review period.

The research report highlights the growth potential of the global Car Camera Filters market. Car Camera Filters are expected to show stable growth in the future market. However, product differentiation, reducing costs, and supply chain optimization remain crucial for the widespread adoption of Car Camera Filters. Market players need to invest in research and development, forge strategic partnerships, and align their offerings with evolving consumer preferences to capitalize on the immense opportunities presented by the Car Camera Filters market.

Car Camera Filters

Key Features:

The report on Car Camera Filters market reflects various aspects and provide valuable insights into the industry.

Market Size and Growth: The research report provide an overview of the current size and growth of the Car Camera Filters market. It may include historical data, market segmentation by Type (e.g., White Glass, Blue Glass), and regional breakdowns.

Market Drivers and Challenges: The report can identify and analyse the factors driving the growth of the Car Camera Filters market, such as government regulations,



environmental concerns, technological advancements, and changing consumer preferences. It can also highlight the challenges faced by the industry, including infrastructure limitations, range anxiety, and high upfront costs.

Competitive Landscape: The research report provides analysis of the competitive landscape within the Car Camera Filters market. It includes profiles of key players, their market share, strategies, and product offerings. The report can also highlight emerging players and their potential impact on the market.

Technological Developments: The research report can delve into the latest technological developments in the Car Camera Filters industry. This include advancements in Car Camera Filters technology, Car Camera Filters new entrants, Car Camera Filters new investment, and other innovations that are shaping the future of Car Camera Filters.

Downstream Procumbent Preference: The report can shed light on customer procumbent behaviour and adoption trends in the Car Camera Filters market. It includes factors influencing customer ' purchasing decisions, preferences for Car Camera Filters product.

Government Policies and Incentives: The research report analyse the impact of government policies and incentives on the Car Camera Filters market. This may include an assessment of regulatory frameworks, subsidies, tax incentives, and other measures aimed at promoting Car Camera Filters market. The report also evaluates the effectiveness of these policies in driving market growth.

Environmental Impact and Sustainability: The research report assess the environmental impact and sustainability aspects of the Car Camera Filters market.

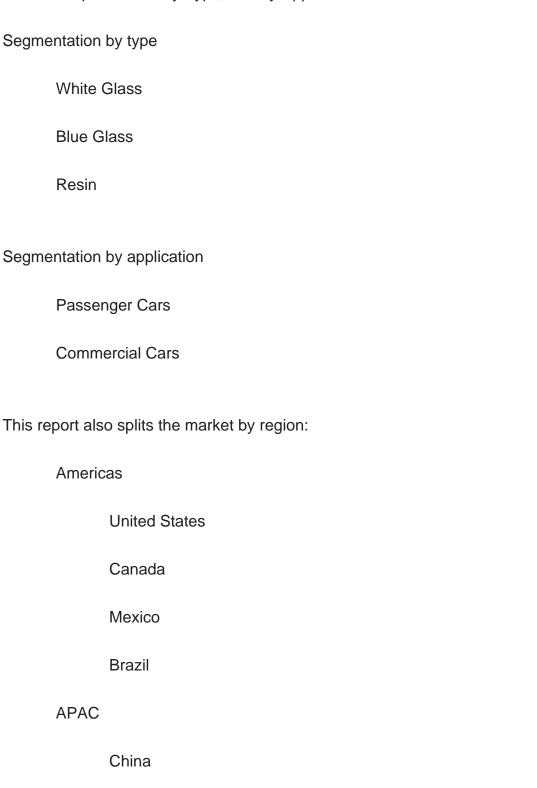
Market Forecasts and Future Outlook: Based on the analysis conducted, the research report provide market forecasts and outlook for the Car Camera Filters industry. This includes projections of market size, growth rates, regional trends, and predictions on technological advancements and policy developments.

Recommendations and Opportunities: The report conclude with recommendations for industry stakeholders, policymakers, and investors. It highlights potential opportunities for market players to capitalize on emerging trends, overcome challenges, and contribute to the growth and development of the Car Camera Filters market.



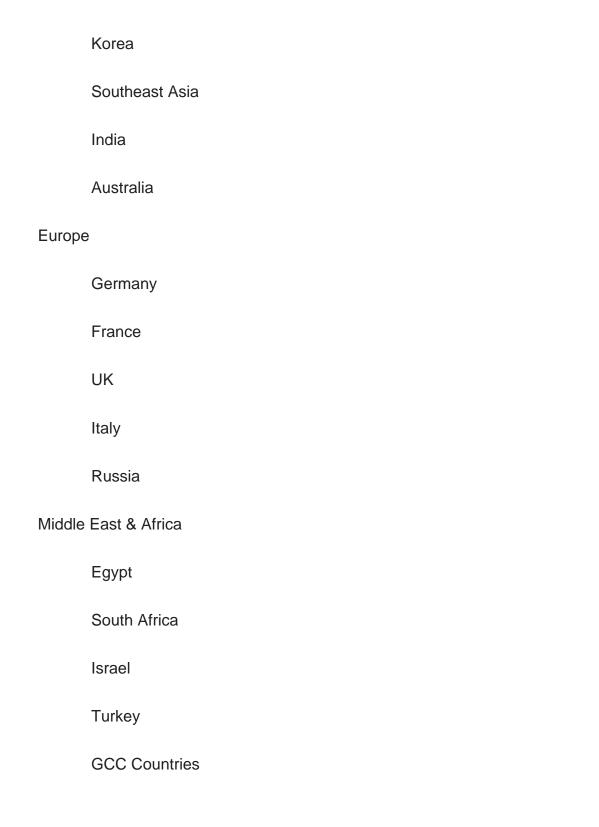
Market Segmentation:

Car Camera Filters market is split by Type and by Application. For the period 2019-2030, the growth among segments provides accurate calculations and forecasts for consumption value by Type, and by Application in terms of volume and value.



Japan

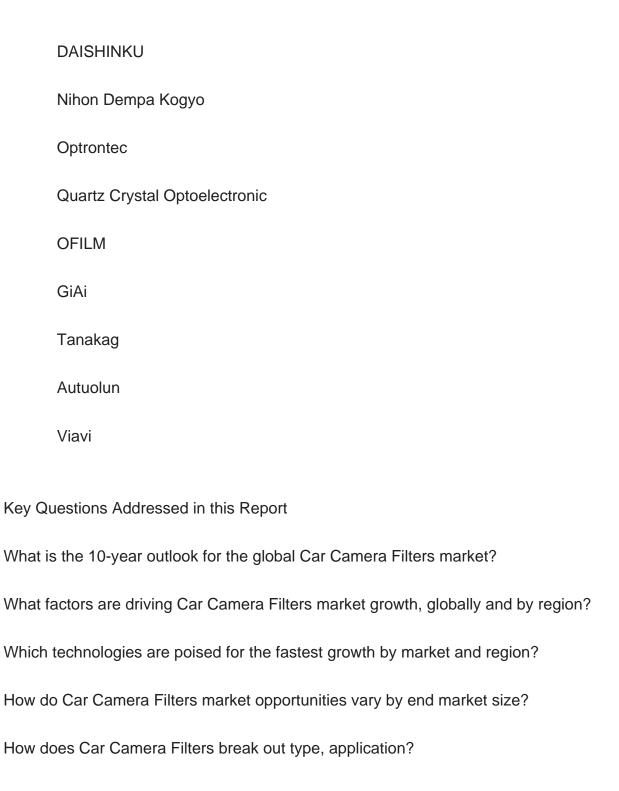




The below companies that are profiled have been selected based on inputs gathered from primary experts and analyzing the company's coverage, product portfolio, its market penetration.

AGC Inc







Contents

1 SCOPE OF THE REPORT

- 1.1 Market Introduction
- 1.2 Years Considered
- 1.3 Research Objectives
- 1.4 Market Research Methodology
- 1.5 Research Process and Data Source
- 1.6 Economic Indicators
- 1.7 Currency Considered
- 1.8 Market Estimation Caveats

2 EXECUTIVE SUMMARY

- 2.1 World Market Overview
- 2.1.1 Global Car Camera Filters Annual Sales 2019-2030
- 2.1.2 World Current & Future Analysis for Car Camera Filters by Geographic Region, 2019, 2023 & 2030
- 2.1.3 World Current & Future Analysis for Car Camera Filters by Country/Region, 2019, 2023 & 2030
- 2.2 Car Camera Filters Segment by Type
 - 2.2.1 White Glass
 - 2.2.2 Blue Glass
 - 2.2.3 Resin
- 2.3 Car Camera Filters Sales by Type
 - 2.3.1 Global Car Camera Filters Sales Market Share by Type (2019-2024)
 - 2.3.2 Global Car Camera Filters Revenue and Market Share by Type (2019-2024)
 - 2.3.3 Global Car Camera Filters Sale Price by Type (2019-2024)
- 2.4 Car Camera Filters Segment by Application
 - 2.4.1 Passenger Cars
 - 2.4.2 Commercial Cars
- 2.5 Car Camera Filters Sales by Application
 - 2.5.1 Global Car Camera Filters Sale Market Share by Application (2019-2024)
- 2.5.2 Global Car Camera Filters Revenue and Market Share by Application (2019-2024)
- 2.5.3 Global Car Camera Filters Sale Price by Application (2019-2024)

3 GLOBAL CAR CAMERA FILTERS BY COMPANY



- 3.1 Global Car Camera Filters Breakdown Data by Company
 - 3.1.1 Global Car Camera Filters Annual Sales by Company (2019-2024)
 - 3.1.2 Global Car Camera Filters Sales Market Share by Company (2019-2024)
- 3.2 Global Car Camera Filters Annual Revenue by Company (2019-2024)
 - 3.2.1 Global Car Camera Filters Revenue by Company (2019-2024)
- 3.2.2 Global Car Camera Filters Revenue Market Share by Company (2019-2024)
- 3.3 Global Car Camera Filters Sale Price by Company
- 3.4 Key Manufacturers Car Camera Filters Producing Area Distribution, Sales Area, Product Type
 - 3.4.1 Key Manufacturers Car Camera Filters Product Location Distribution
 - 3.4.2 Players Car Camera Filters Products Offered
- 3.5 Market Concentration Rate Analysis
 - 3.5.1 Competition Landscape Analysis
 - 3.5.2 Concentration Ratio (CR3, CR5 and CR10) & (2019-2024)
- 3.6 New Products and Potential Entrants
- 3.7 Mergers & Acquisitions, Expansion

4 WORLD HISTORIC REVIEW FOR CAR CAMERA FILTERS BY GEOGRAPHIC REGION

- 4.1 World Historic Car Camera Filters Market Size by Geographic Region (2019-2024)
- 4.1.1 Global Car Camera Filters Annual Sales by Geographic Region (2019-2024)
- 4.1.2 Global Car Camera Filters Annual Revenue by Geographic Region (2019-2024)
- 4.2 World Historic Car Camera Filters Market Size by Country/Region (2019-2024)
 - 4.2.1 Global Car Camera Filters Annual Sales by Country/Region (2019-2024)
 - 4.2.2 Global Car Camera Filters Annual Revenue by Country/Region (2019-2024)
- 4.3 Americas Car Camera Filters Sales Growth
- 4.4 APAC Car Camera Filters Sales Growth
- 4.5 Europe Car Camera Filters Sales Growth
- 4.6 Middle East & Africa Car Camera Filters Sales Growth

5 AMERICAS

- 5.1 Americas Car Camera Filters Sales by Country
 - 5.1.1 Americas Car Camera Filters Sales by Country (2019-2024)
 - 5.1.2 Americas Car Camera Filters Revenue by Country (2019-2024)
- 5.2 Americas Car Camera Filters Sales by Type
- 5.3 Americas Car Camera Filters Sales by Application



- 5.4 United States
- 5.5 Canada
- 5.6 Mexico
- 5.7 Brazil

6 APAC

- 6.1 APAC Car Camera Filters Sales by Region
 - 6.1.1 APAC Car Camera Filters Sales by Region (2019-2024)
 - 6.1.2 APAC Car Camera Filters Revenue by Region (2019-2024)
- 6.2 APAC Car Camera Filters Sales by Type
- 6.3 APAC Car Camera Filters Sales by Application
- 6.4 China
- 6.5 Japan
- 6.6 South Korea
- 6.7 Southeast Asia
- 6.8 India
- 6.9 Australia
- 6.10 China Taiwan

7 EUROPE

- 7.1 Europe Car Camera Filters by Country
 - 7.1.1 Europe Car Camera Filters Sales by Country (2019-2024)
 - 7.1.2 Europe Car Camera Filters Revenue by Country (2019-2024)
- 7.2 Europe Car Camera Filters Sales by Type
- 7.3 Europe Car Camera Filters Sales by Application
- 7.4 Germany
- 7.5 France
- 7.6 UK
- 7.7 Italy
- 7.8 Russia

8 MIDDLE EAST & AFRICA

- 8.1 Middle East & Africa Car Camera Filters by Country
 - 8.1.1 Middle East & Africa Car Camera Filters Sales by Country (2019-2024)
- 8.1.2 Middle East & Africa Car Camera Filters Revenue by Country (2019-2024)
- 8.2 Middle East & Africa Car Camera Filters Sales by Type



- 8.3 Middle East & Africa Car Camera Filters Sales by Application
- 8.4 Egypt
- 8.5 South Africa
- 8.6 Israel
- 8.7 Turkey
- 8.8 GCC Countries

9 MARKET DRIVERS, CHALLENGES AND TRENDS

- 9.1 Market Drivers & Growth Opportunities
- 9.2 Market Challenges & Risks
- 9.3 Industry Trends

10 MANUFACTURING COST STRUCTURE ANALYSIS

- 10.1 Raw Material and Suppliers
- 10.2 Manufacturing Cost Structure Analysis of Car Camera Filters
- 10.3 Manufacturing Process Analysis of Car Camera Filters
- 10.4 Industry Chain Structure of Car Camera Filters

11 MARKETING, DISTRIBUTORS AND CUSTOMER

- 11.1 Sales Channel
 - 11.1.1 Direct Channels
 - 11.1.2 Indirect Channels
- 11.2 Car Camera Filters Distributors
- 11.3 Car Camera Filters Customer

12 WORLD FORECAST REVIEW FOR CAR CAMERA FILTERS BY GEOGRAPHIC REGION

- 12.1 Global Car Camera Filters Market Size Forecast by Region
 - 12.1.1 Global Car Camera Filters Forecast by Region (2025-2030)
 - 12.1.2 Global Car Camera Filters Annual Revenue Forecast by Region (2025-2030)
- 12.2 Americas Forecast by Country
- 12.3 APAC Forecast by Region
- 12.4 Europe Forecast by Country
- 12.5 Middle East & Africa Forecast by Country
- 12.6 Global Car Camera Filters Forecast by Type



12.7 Global Car Camera Filters Forecast by Application

13 KEY PLAYERS ANALYSIS

- 13.1 AGC Inc
- 13.1.1 AGC Inc Company Information
- 13.1.2 AGC Inc Car Camera Filters Product Portfolios and Specifications
- 13.1.3 AGC Inc Car Camera Filters Sales, Revenue, Price and Gross Margin (2019-2024)
 - 13.1.4 AGC Inc Main Business Overview
 - 13.1.5 AGC Inc Latest Developments
- 13.2 DAISHINKU
- 13.2.1 DAISHINKU Company Information
- 13.2.2 DAISHINKU Car Camera Filters Product Portfolios and Specifications
- 13.2.3 DAISHINKU Car Camera Filters Sales, Revenue, Price and Gross Margin (2019-2024)
 - 13.2.4 DAISHINKU Main Business Overview
 - 13.2.5 DAISHINKU Latest Developments
- 13.3 Nihon Dempa Kogyo
- 13.3.1 Nihon Dempa Kogyo Company Information
- 13.3.2 Nihon Dempa Kogyo Car Camera Filters Product Portfolios and Specifications
- 13.3.3 Nihon Dempa Kogyo Car Camera Filters Sales, Revenue, Price and Gross Margin (2019-2024)
 - 13.3.4 Nihon Dempa Kogyo Main Business Overview
 - 13.3.5 Nihon Dempa Kogyo Latest Developments
- 13.4 Optrontec
 - 13.4.1 Optrontec Company Information
 - 13.4.2 Optrontec Car Camera Filters Product Portfolios and Specifications
- 13.4.3 Optrontec Car Camera Filters Sales, Revenue, Price and Gross Margin (2019-2024)
 - 13.4.4 Optrontec Main Business Overview
 - 13.4.5 Optrontec Latest Developments
- 13.5 Quartz Crystal Optoelectronic
 - 13.5.1 Quartz Crystal Optoelectronic Company Information
- 13.5.2 Quartz Crystal Optoelectronic Car Camera Filters Product Portfolios and Specifications
- 13.5.3 Quartz Crystal Optoelectronic Car Camera Filters Sales, Revenue, Price and Gross Margin (2019-2024)
 - 13.5.4 Quartz Crystal Optoelectronic Main Business Overview



13.5.5 Quartz Crystal Optoelectronic Latest Developments

13.6 OFILM

- 13.6.1 OFILM Company Information
- 13.6.2 OFILM Car Camera Filters Product Portfolios and Specifications
- 13.6.3 OFILM Car Camera Filters Sales, Revenue, Price and Gross Margin (2019-2024)
 - 13.6.4 OFILM Main Business Overview
 - 13.6.5 OFILM Latest Developments

13.7 GiAi

- 13.7.1 GiAi Company Information
- 13.7.2 GiAi Car Camera Filters Product Portfolios and Specifications
- 13.7.3 GiAi Car Camera Filters Sales, Revenue, Price and Gross Margin (2019-2024)
- 13.7.4 GiAi Main Business Overview
- 13.7.5 GiAi Latest Developments

13.8 Tanakag

- 13.8.1 Tanakag Company Information
- 13.8.2 Tanakag Car Camera Filters Product Portfolios and Specifications
- 13.8.3 Tanakag Car Camera Filters Sales, Revenue, Price and Gross Margin (2019-2024)
 - 13.8.4 Tanakag Main Business Overview
 - 13.8.5 Tanakag Latest Developments
- 13.9 Autuolun
 - 13.9.1 Autuolun Company Information
 - 13.9.2 Autuolun Car Camera Filters Product Portfolios and Specifications
- 13.9.3 Autuolun Car Camera Filters Sales, Revenue, Price and Gross Margin (2019-2024)
 - 13.9.4 Autuolun Main Business Overview
 - 13.9.5 Autuolun Latest Developments
- 13.10 Viavi
 - 13.10.1 Viavi Company Information
 - 13.10.2 Viavi Car Camera Filters Product Portfolios and Specifications
- 13.10.3 Viavi Car Camera Filters Sales, Revenue, Price and Gross Margin (2019-2024)
 - 13.10.4 Viavi Main Business Overview
 - 13.10.5 Viavi Latest Developments

14 RESEARCH FINDINGS AND CONCLUSION



List Of Tables

LIST OF TABLES

- Table 1. Car Camera Filters Annual Sales CAGR by Geographic Region (2019, 2023 &
- 2030) & (\$ millions)
- Table 2. Car Camera Filters Annual Sales CAGR by Country/Region (2019, 2023 &
- 2030) & (\$ millions)
- Table 3. Major Players of White Glass
- Table 4. Major Players of Blue Glass
- Table 5. Major Players of Resin
- Table 6. Global Car Camera Filters Sales by Type (2019-2024) & (K Pcs)
- Table 7. Global Car Camera Filters Sales Market Share by Type (2019-2024)
- Table 8. Global Car Camera Filters Revenue by Type (2019-2024) & (\$ million)
- Table 9. Global Car Camera Filters Revenue Market Share by Type (2019-2024)
- Table 10. Global Car Camera Filters Sale Price by Type (2019-2024) & (USD/Pc)
- Table 11. Global Car Camera Filters Sales by Application (2019-2024) & (K Pcs)
- Table 12. Global Car Camera Filters Sales Market Share by Application (2019-2024)
- Table 13. Global Car Camera Filters Revenue by Application (2019-2024)
- Table 14. Global Car Camera Filters Revenue Market Share by Application (2019-2024)
- Table 15. Global Car Camera Filters Sale Price by Application (2019-2024) & (USD/Pc)
- Table 16. Global Car Camera Filters Sales by Company (2019-2024) & (K Pcs)
- Table 17. Global Car Camera Filters Sales Market Share by Company (2019-2024)
- Table 18. Global Car Camera Filters Revenue by Company (2019-2024) (\$ Millions)
- Table 19. Global Car Camera Filters Revenue Market Share by Company (2019-2024)
- Table 20. Global Car Camera Filters Sale Price by Company (2019-2024) & (USD/Pc)
- Table 21. Key Manufacturers Car Camera Filters Producing Area Distribution and Sales Area
- Table 22. Players Car Camera Filters Products Offered
- Table 23. Car Camera Filters Concentration Ratio (CR3, CR5 and CR10) & (2019-2024)
- Table 24. New Products and Potential Entrants
- Table 25. Mergers & Acquisitions, Expansion
- Table 26. Global Car Camera Filters Sales by Geographic Region (2019-2024) & (K Pcs)
- Table 27. Global Car Camera Filters Sales Market Share Geographic Region (2019-2024)
- Table 28. Global Car Camera Filters Revenue by Geographic Region (2019-2024) & (\$ millions)
- Table 29. Global Car Camera Filters Revenue Market Share by Geographic Region



(2019-2024)

Table 30. Global Car Camera Filters Sales by Country/Region (2019-2024) & (K Pcs)

Table 31. Global Car Camera Filters Sales Market Share by Country/Region (2019-2024)

Table 32. Global Car Camera Filters Revenue by Country/Region (2019-2024) & (\$ millions)

Table 33. Global Car Camera Filters Revenue Market Share by Country/Region (2019-2024)

Table 34. Americas Car Camera Filters Sales by Country (2019-2024) & (K Pcs)

Table 35. Americas Car Camera Filters Sales Market Share by Country (2019-2024)

Table 36. Americas Car Camera Filters Revenue by Country (2019-2024) & (\$ Millions)

Table 37. Americas Car Camera Filters Revenue Market Share by Country (2019-2024)

Table 38. Americas Car Camera Filters Sales by Type (2019-2024) & (K Pcs)

Table 39. Americas Car Camera Filters Sales by Application (2019-2024) & (K Pcs)

Table 40. APAC Car Camera Filters Sales by Region (2019-2024) & (K Pcs)

Table 41. APAC Car Camera Filters Sales Market Share by Region (2019-2024)

Table 42. APAC Car Camera Filters Revenue by Region (2019-2024) & (\$ Millions)

Table 43. APAC Car Camera Filters Revenue Market Share by Region (2019-2024)

Table 44. APAC Car Camera Filters Sales by Type (2019-2024) & (K Pcs)

Table 45. APAC Car Camera Filters Sales by Application (2019-2024) & (K Pcs)

Table 46. Europe Car Camera Filters Sales by Country (2019-2024) & (K Pcs)

Table 47. Europe Car Camera Filters Sales Market Share by Country (2019-2024)

Table 48. Europe Car Camera Filters Revenue by Country (2019-2024) & (\$ Millions)

Table 49. Europe Car Camera Filters Revenue Market Share by Country (2019-2024)

Table 50. Europe Car Camera Filters Sales by Type (2019-2024) & (K Pcs)

Table 51. Europe Car Camera Filters Sales by Application (2019-2024) & (K Pcs)

Table 52. Middle East & Africa Car Camera Filters Sales by Country (2019-2024) & (K Pcs)

Table 53. Middle East & Africa Car Camera Filters Sales Market Share by Country (2019-2024)

Table 54. Middle East & Africa Car Camera Filters Revenue by Country (2019-2024) & (\$ Millions)

Table 55. Middle East & Africa Car Camera Filters Revenue Market Share by Country (2019-2024)

Table 56. Middle East & Africa Car Camera Filters Sales by Type (2019-2024) & (K Pcs)

Table 57. Middle East & Africa Car Camera Filters Sales by Application (2019-2024) & (K Pcs)

Table 58. Key Market Drivers & Growth Opportunities of Car Camera Filters



- Table 59. Key Market Challenges & Risks of Car Camera Filters
- Table 60. Key Industry Trends of Car Camera Filters
- Table 61. Car Camera Filters Raw Material
- Table 62. Key Suppliers of Raw Materials
- Table 63. Car Camera Filters Distributors List
- Table 64. Car Camera Filters Customer List
- Table 65. Global Car Camera Filters Sales Forecast by Region (2025-2030) & (K Pcs)
- Table 66. Global Car Camera Filters Revenue Forecast by Region (2025-2030) & (\$ millions)
- Table 67. Americas Car Camera Filters Sales Forecast by Country (2025-2030) & (K Pcs)
- Table 68. Americas Car Camera Filters Revenue Forecast by Country (2025-2030) & (\$ millions)
- Table 69. APAC Car Camera Filters Sales Forecast by Region (2025-2030) & (K Pcs)
- Table 70. APAC Car Camera Filters Revenue Forecast by Region (2025-2030) & (\$ millions)
- Table 71. Europe Car Camera Filters Sales Forecast by Country (2025-2030) & (K Pcs)
- Table 72. Europe Car Camera Filters Revenue Forecast by Country (2025-2030) & (\$ millions)
- Table 73. Middle East & Africa Car Camera Filters Sales Forecast by Country (2025-2030) & (K Pcs)
- Table 74. Middle East & Africa Car Camera Filters Revenue Forecast by Country (2025-2030) & (\$ millions)
- Table 75. Global Car Camera Filters Sales Forecast by Type (2025-2030) & (K Pcs)
- Table 76. Global Car Camera Filters Revenue Forecast by Type (2025-2030) & (\$ Millions)
- Table 77. Global Car Camera Filters Sales Forecast by Application (2025-2030) & (K Pcs)
- Table 78. Global Car Camera Filters Revenue Forecast by Application (2025-2030) & (\$ Millions)
- Table 79. AGC Inc Basic Information, Car Camera Filters Manufacturing Base, Sales Area and Its Competitors
- Table 80. AGC Inc Car Camera Filters Product Portfolios and Specifications
- Table 81. AGC Inc Car Camera Filters Sales (K Pcs), Revenue (\$ Million), Price
- (USD/Pc) and Gross Margin (2019-2024)
- Table 82. AGC Inc Main Business
- Table 83. AGC Inc Latest Developments
- Table 84. DAISHINKU Basic Information, Car Camera Filters Manufacturing Base,
- Sales Area and Its Competitors



Table 85. DAISHINKU Car Camera Filters Product Portfolios and Specifications

Table 86. DAISHINKU Car Camera Filters Sales (K Pcs), Revenue (\$ Million), Price

(USD/Pc) and Gross Margin (2019-2024)

Table 87. DAISHINKU Main Business

Table 88. DAISHINKU Latest Developments

Table 89. Nihon Dempa Kogyo Basic Information, Car Camera Filters Manufacturing

Base, Sales Area and Its Competitors

Table 90. Nihon Dempa Kogyo Car Camera Filters Product Portfolios and Specifications

Table 91. Nihon Dempa Kogyo Car Camera Filters Sales (K Pcs), Revenue (\$ Million),

Price (USD/Pc) and Gross Margin (2019-2024)

Table 92. Nihon Dempa Kogyo Main Business

Table 93. Nihon Dempa Kogyo Latest Developments

Table 94. Optrontec Basic Information, Car Camera Filters Manufacturing Base, Sales

Area and Its Competitors

Table 95. Optrontec Car Camera Filters Product Portfolios and Specifications

Table 96. Optrontec Car Camera Filters Sales (K Pcs), Revenue (\$ Million), Price

(USD/Pc) and Gross Margin (2019-2024)

Table 97. Optrontec Main Business

Table 98. Optrontec Latest Developments

Table 99. Quartz Crystal Optoelectronic Basic Information, Car Camera Filters

Manufacturing Base, Sales Area and Its Competitors

Table 100. Quartz Crystal Optoelectronic Car Camera Filters Product Portfolios and Specifications

Table 101. Quartz Crystal Optoelectronic Car Camera Filters Sales (K Pcs), Revenue (\$

Million), Price (USD/Pc) and Gross Margin (2019-2024)

Table 102. Quartz Crystal Optoelectronic Main Business

Table 103. Quartz Crystal Optoelectronic Latest Developments

Table 104. OFILM Basic Information, Car Camera Filters Manufacturing Base, Sales

Area and Its Competitors

Table 105. OFILM Car Camera Filters Product Portfolios and Specifications

Table 106. OFILM Car Camera Filters Sales (K Pcs), Revenue (\$ Million), Price

(USD/Pc) and Gross Margin (2019-2024)

Table 107. OFILM Main Business

Table 108. OFILM Latest Developments

Table 109. GiAi Basic Information, Car Camera Filters Manufacturing Base, Sales Area

and Its Competitors

Table 110. GiAi Car Camera Filters Product Portfolios and Specifications

Table 111. GiAi Car Camera Filters Sales (K Pcs), Revenue (\$ Million), Price (USD/Pc)

and Gross Margin (2019-2024)



Table 112. GiAi Main Business

Table 113. GiAi Latest Developments

Table 114. Tanakag Basic Information, Car Camera Filters Manufacturing Base, Sales Area and Its Competitors

Table 115. Tanakag Car Camera Filters Product Portfolios and Specifications

Table 116. Tanakag Car Camera Filters Sales (K Pcs), Revenue (\$ Million), Price (USD/Pc) and Gross Margin (2019-2024)

Table 117. Tanakag Main Business

Table 118. Tanakag Latest Developments

Table 119. Autuolun Basic Information, Car Camera Filters Manufacturing Base, Sales Area and Its Competitors

Table 120. Autuolun Car Camera Filters Product Portfolios and Specifications

Table 121. Autuolun Car Camera Filters Sales (K Pcs), Revenue (\$ Million), Price (USD/Pc) and Gross Margin (2019-2024)

Table 122. Autuolun Main Business

Table 123. Autuolun Latest Developments

Table 124. Viavi Basic Information, Car Camera Filters Manufacturing Base, Sales Area and Its Competitors

Table 125. Viavi Car Camera Filters Product Portfolios and Specifications

Table 126. Viavi Car Camera Filters Sales (K Pcs), Revenue (\$ Million), Price (USD/Pc) and Gross Margin (2019-2024)

Table 127. Viavi Main Business

Table 128. Viavi Latest Developments



List Of Figures

LIST OF FIGURES

- Figure 1. Picture of Car Camera Filters
- Figure 2. Car Camera Filters Report Years Considered
- Figure 3. Research Objectives
- Figure 4. Research Methodology
- Figure 5. Research Process and Data Source
- Figure 6. Global Car Camera Filters Sales Growth Rate 2019-2030 (K Pcs)
- Figure 7. Global Car Camera Filters Revenue Growth Rate 2019-2030 (\$ Millions)
- Figure 8. Car Camera Filters Sales by Region (2019, 2023 & 2030) & (\$ Millions)
- Figure 9. Product Picture of White Glass
- Figure 10. Product Picture of Blue Glass
- Figure 11. Product Picture of Resin
- Figure 12. Global Car Camera Filters Sales Market Share by Type in 2023
- Figure 13. Global Car Camera Filters Revenue Market Share by Type (2019-2024)
- Figure 14. Car Camera Filters Consumed in Passenger Cars
- Figure 15. Global Car Camera Filters Market: Passenger Cars (2019-2024) & (K Pcs)
- Figure 16. Car Camera Filters Consumed in Commercial Cars
- Figure 17. Global Car Camera Filters Market: Commercial Cars (2019-2024) & (K Pcs)
- Figure 18. Global Car Camera Filters Sales Market Share by Application (2023)
- Figure 19. Global Car Camera Filters Revenue Market Share by Application in 2023
- Figure 20. Car Camera Filters Sales Market by Company in 2023 (K Pcs)
- Figure 21. Global Car Camera Filters Sales Market Share by Company in 2023
- Figure 22. Car Camera Filters Revenue Market by Company in 2023 (\$ Million)
- Figure 23. Global Car Camera Filters Revenue Market Share by Company in 2023
- Figure 24. Global Car Camera Filters Sales Market Share by Geographic Region (2019-2024)
- Figure 25. Global Car Camera Filters Revenue Market Share by Geographic Region in 2023
- Figure 26. Americas Car Camera Filters Sales 2019-2024 (K Pcs)
- Figure 27. Americas Car Camera Filters Revenue 2019-2024 (\$ Millions)
- Figure 28. APAC Car Camera Filters Sales 2019-2024 (K Pcs)
- Figure 29. APAC Car Camera Filters Revenue 2019-2024 (\$ Millions)
- Figure 30. Europe Car Camera Filters Sales 2019-2024 (K Pcs)
- Figure 31. Europe Car Camera Filters Revenue 2019-2024 (\$ Millions)
- Figure 32. Middle East & Africa Car Camera Filters Sales 2019-2024 (K Pcs)
- Figure 33. Middle East & Africa Car Camera Filters Revenue 2019-2024 (\$ Millions)



- Figure 34. Americas Car Camera Filters Sales Market Share by Country in 2023
- Figure 35. Americas Car Camera Filters Revenue Market Share by Country in 2023
- Figure 36. Americas Car Camera Filters Sales Market Share by Type (2019-2024)
- Figure 37. Americas Car Camera Filters Sales Market Share by Application (2019-2024)
- Figure 38. United States Car Camera Filters Revenue Growth 2019-2024 (\$ Millions)
- Figure 39. Canada Car Camera Filters Revenue Growth 2019-2024 (\$ Millions)
- Figure 40. Mexico Car Camera Filters Revenue Growth 2019-2024 (\$ Millions)
- Figure 41. Brazil Car Camera Filters Revenue Growth 2019-2024 (\$ Millions)
- Figure 42. APAC Car Camera Filters Sales Market Share by Region in 2023
- Figure 43. APAC Car Camera Filters Revenue Market Share by Regions in 2023
- Figure 44. APAC Car Camera Filters Sales Market Share by Type (2019-2024)
- Figure 45. APAC Car Camera Filters Sales Market Share by Application (2019-2024)
- Figure 46. China Car Camera Filters Revenue Growth 2019-2024 (\$ Millions)
- Figure 47. Japan Car Camera Filters Revenue Growth 2019-2024 (\$ Millions)
- Figure 48. South Korea Car Camera Filters Revenue Growth 2019-2024 (\$ Millions)
- Figure 49. Southeast Asia Car Camera Filters Revenue Growth 2019-2024 (\$ Millions)
- Figure 50. India Car Camera Filters Revenue Growth 2019-2024 (\$ Millions)
- Figure 51. Australia Car Camera Filters Revenue Growth 2019-2024 (\$ Millions)
- Figure 52. China Taiwan Car Camera Filters Revenue Growth 2019-2024 (\$ Millions)
- Figure 53. Europe Car Camera Filters Sales Market Share by Country in 2023
- Figure 54. Europe Car Camera Filters Revenue Market Share by Country in 2023
- Figure 55. Europe Car Camera Filters Sales Market Share by Type (2019-2024)
- Figure 56. Europe Car Camera Filters Sales Market Share by Application (2019-2024)
- Figure 57. Germany Car Camera Filters Revenue Growth 2019-2024 (\$ Millions)
- Figure 58. France Car Camera Filters Revenue Growth 2019-2024 (\$ Millions)
- Figure 59. UK Car Camera Filters Revenue Growth 2019-2024 (\$ Millions)
- Figure 60. Italy Car Camera Filters Revenue Growth 2019-2024 (\$ Millions)
- Figure 61. Russia Car Camera Filters Revenue Growth 2019-2024 (\$ Millions)
- Figure 62. Middle East & Africa Car Camera Filters Sales Market Share by Country in 2023
- Figure 63. Middle East & Africa Car Camera Filters Revenue Market Share by Country in 2023
- Figure 64. Middle East & Africa Car Camera Filters Sales Market Share by Type (2019-2024)
- Figure 65. Middle East & Africa Car Camera Filters Sales Market Share by Application (2019-2024)
- Figure 66. Egypt Car Camera Filters Revenue Growth 2019-2024 (\$ Millions)
- Figure 67. South Africa Car Camera Filters Revenue Growth 2019-2024 (\$ Millions)
- Figure 68. Israel Car Camera Filters Revenue Growth 2019-2024 (\$ Millions)



- Figure 69. Turkey Car Camera Filters Revenue Growth 2019-2024 (\$ Millions)
- Figure 70. GCC Country Car Camera Filters Revenue Growth 2019-2024 (\$ Millions)
- Figure 71. Manufacturing Cost Structure Analysis of Car Camera Filters in 2023
- Figure 72. Manufacturing Process Analysis of Car Camera Filters
- Figure 73. Industry Chain Structure of Car Camera Filters
- Figure 74. Channels of Distribution
- Figure 75. Global Car Camera Filters Sales Market Forecast by Region (2025-2030)
- Figure 76. Global Car Camera Filters Revenue Market Share Forecast by Region (2025-2030)
- Figure 77. Global Car Camera Filters Sales Market Share Forecast by Type (2025-2030)
- Figure 78. Global Car Camera Filters Revenue Market Share Forecast by Type (2025-2030)
- Figure 79. Global Car Camera Filters Sales Market Share Forecast by Application (2025-2030)
- Figure 80. Global Car Camera Filters Revenue Market Share Forecast by Application (2025-2030)



I would like to order

Product name: Global Car Camera Filters Market Growth 2024-2030
Product link: https://marketpublishers.com/r/G0938434B893EN.html

Price: US\$ 3,660.00 (Single User License / Electronic Delivery)

If you want to order Corporate License or Hard Copy, please, contact our Customer

Service:

info@marketpublishers.com

Payment

To pay by Credit Card (Visa, MasterCard, American Express, PayPal), please, click button on product page https://marketpublishers.com/r/G0938434B893EN.html

To pay by Wire Transfer, please, fill in your contact details in the form below:

First name:	
Last name:	
Email:	
Company:	
Address:	
City:	
Zip code:	
Country:	
Tel:	
Fax:	
Your message:	
	**All fields are required
	Custumer signature

Please, note that by ordering from marketpublishers.com you are agreeing to our Terms & Conditions at https://marketpublishers.com/docs/terms.html

To place an order via fax simply print this form, fill in the information below and fax the completed form to +44 20 7900 3970