

# Global Car Active Subwoofer Market Growth 2023-2029

https://marketpublishers.com/r/G5DD4CB8E548EN.html

Date: August 2023

Pages: 118

Price: US\$ 3,660.00 (Single User License)

ID: G5DD4CB8E548EN

# **Abstracts**

The report requires updating with new data and is sent in 48 hours after order is placed.

According to our (LP Info Research) latest study, the global Car Active Subwoofer market size was valued at US\$ 113.9 million in 2022. With growing demand in downstream market and recovery from influence of COVID-19 and the Russia-Ukraine War, the Car Active Subwoofer is forecast to a readjusted size of US\$ 165.3 million by 2029 with a CAGR of 5.5% during review period.

The research report highlights the growth potential of the global Car Active Subwoofer market. With recovery from influence of COVID-19 and the Russia-Ukraine War, Car Active Subwoofer are expected to show stable growth in the future market. However, product differentiation, reducing costs, and supply chain optimization remain crucial for the widespread adoption of Car Active Subwoofer. Market players need to invest in research and development, forge strategic partnerships, and align their offerings with evolving consumer preferences to capitalize on the immense opportunities presented by the Car Active Subwoofer market.

# Key Features:

The report on Car Active Subwoofer market reflects various aspects and provide valuable insights into the industry.

Market Size and Growth: The research report provide an overview of the current size and growth of the Car Active Subwoofer market. It may include historical data, market segmentation by Type (e.g., Less than 6 Inch, 6-8 Inch), and regional breakdowns.



Market Drivers and Challenges: The report can identify and analyse the factors driving the growth of the Car Active Subwoofer market, such as government regulations, environmental concerns, technological advancements, and changing consumer preferences. It can also highlight the challenges faced by the industry, including infrastructure limitations, range anxiety, and high upfront costs.

Competitive Landscape: The research report provides analysis of the competitive landscape within the Car Active Subwoofer market. It includes profiles of key players, their market share, strategies, and product offerings. The report can also highlight emerging players and their potential impact on the market.

Technological Developments: The research report can delve into the latest technological developments in the Car Active Subwoofer industry. This include advancements in Car Active Subwoofer technology, Car Active Subwoofer new entrants, Car Active Subwoofer new investment, and other innovations that are shaping the future of Car Active Subwoofer.

Downstream Procumbent Preference: The report can shed light on customer procumbent behaviour and adoption trends in the Car Active Subwoofer market. It includes factors influencing customer 'purchasing decisions, preferences for Car Active Subwoofer product.

Government Policies and Incentives: The research report analyse the impact of government policies and incentives on the Car Active Subwoofer market. This may include an assessment of regulatory frameworks, subsidies, tax incentives, and other measures aimed at promoting Car Active Subwoofer market. The report also evaluates the effectiveness of these policies in driving market growth.

Environmental Impact and Sustainability: The research report assess the environmental impact and sustainability aspects of the Car Active Subwoofer market.

Market Forecasts and Future Outlook: Based on the analysis conducted, the research report provide market forecasts and outlook for the Car Active Subwoofer industry. This includes projections of market size, growth rates, regional trends, and predictions on technological advancements and policy developments.

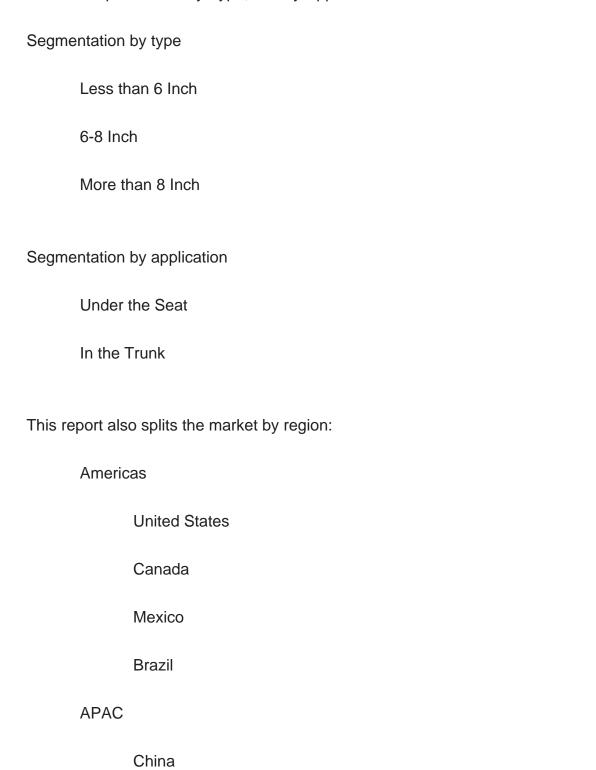
Recommendations and Opportunities: The report conclude with recommendations for industry stakeholders, policymakers, and investors. It highlights potential opportunities for market players to capitalize on emerging trends, overcome challenges, and



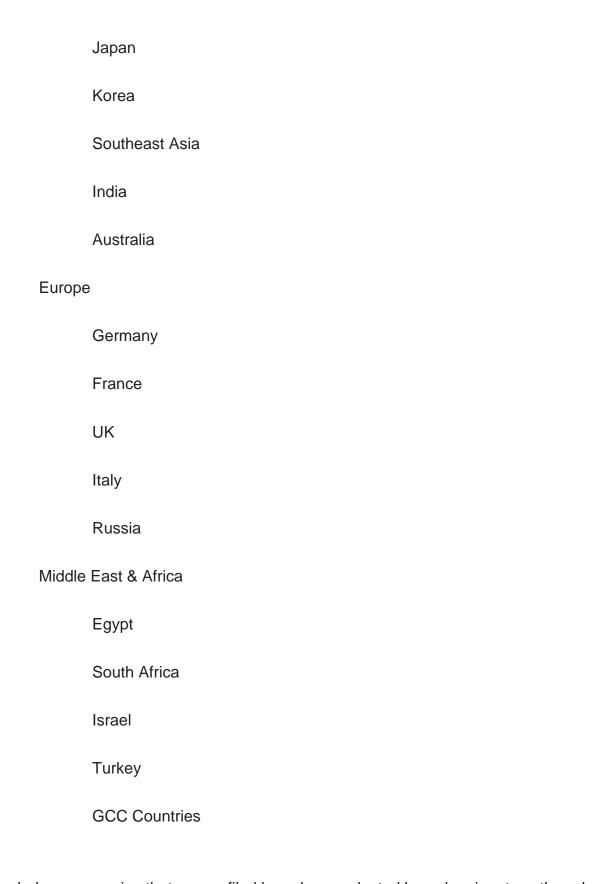
contribute to the growth and development of the Car Active Subwoofer market.

Market Segmentation:

Car Active Subwoofer market is split by Type and by Application. For the period 2018-2029, the growth among segments provides accurate calculations and forecasts for consumption value by Type, and by Application in terms of volume and value.

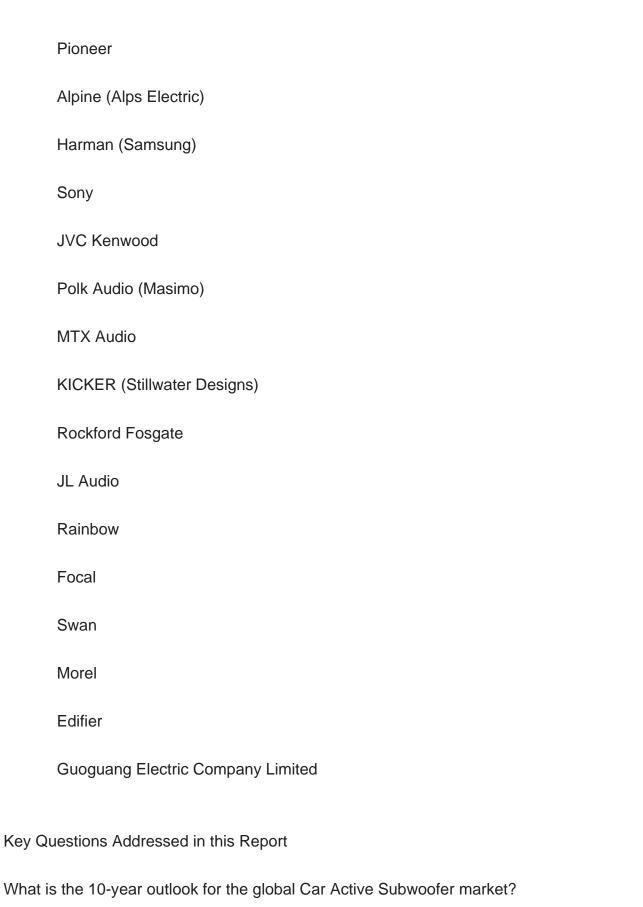






The below companies that are profiled have been selected based on inputs gathered from primary experts and analyzing the company's coverage, product portfolio, its market penetration.





What factors are driving Car Active Subwoofer market growth, globally and by region?



Which technologies are poised for the fastest growth by market and region?

How do Car Active Subwoofer market opportunities vary by end market size?

How does Car Active Subwoofer break out type, application?

What are the influences of COVID-19 and Russia-Ukraine war?



# **Contents**

#### 1 SCOPE OF THE REPORT

- 1.1 Market Introduction
- 1.2 Years Considered
- 1.3 Research Objectives
- 1.4 Market Research Methodology
- 1.5 Research Process and Data Source
- 1.6 Economic Indicators
- 1.7 Currency Considered
- 1.8 Market Estimation Caveats

### **2 EXECUTIVE SUMMARY**

- 2.1 World Market Overview
- 2.1.1 Global Car Active Subwoofer Annual Sales 2018-2029
- 2.1.2 World Current & Future Analysis for Car Active Subwoofer by Geographic Region, 2018, 2022 & 2029
- 2.1.3 World Current & Future Analysis for Car Active Subwoofer by Country/Region, 2018, 2022 & 2029
- 2.2 Car Active Subwoofer Segment by Type
  - 2.2.1 Less than 6 Inch
  - 2.2.2 6-8 Inch
  - 2.2.3 More than 8 Inch
- 2.3 Car Active Subwoofer Sales by Type
  - 2.3.1 Global Car Active Subwoofer Sales Market Share by Type (2018-2023)
  - 2.3.2 Global Car Active Subwoofer Revenue and Market Share by Type (2018-2023)
  - 2.3.3 Global Car Active Subwoofer Sale Price by Type (2018-2023)
- 2.4 Car Active Subwoofer Segment by Application
  - 2.4.1 Under the Seat
  - 2.4.2 In the Trunk
- 2.5 Car Active Subwoofer Sales by Application
  - 2.5.1 Global Car Active Subwoofer Sale Market Share by Application (2018-2023)
- 2.5.2 Global Car Active Subwoofer Revenue and Market Share by Application (2018-2023)
  - 2.5.3 Global Car Active Subwoofer Sale Price by Application (2018-2023)

# 3 GLOBAL CAR ACTIVE SUBWOOFER BY COMPANY



- 3.1 Global Car Active Subwoofer Breakdown Data by Company
  - 3.1.1 Global Car Active Subwoofer Annual Sales by Company (2018-2023)
  - 3.1.2 Global Car Active Subwoofer Sales Market Share by Company (2018-2023)
- 3.2 Global Car Active Subwoofer Annual Revenue by Company (2018-2023)
  - 3.2.1 Global Car Active Subwoofer Revenue by Company (2018-2023)
- 3.2.2 Global Car Active Subwoofer Revenue Market Share by Company (2018-2023)
- 3.3 Global Car Active Subwoofer Sale Price by Company
- 3.4 Key Manufacturers Car Active Subwoofer Producing Area Distribution, Sales Area, Product Type
  - 3.4.1 Key Manufacturers Car Active Subwoofer Product Location Distribution
  - 3.4.2 Players Car Active Subwoofer Products Offered
- 3.5 Market Concentration Rate Analysis
  - 3.5.1 Competition Landscape Analysis
  - 3.5.2 Concentration Ratio (CR3, CR5 and CR10) & (2018-2023)
- 3.6 New Products and Potential Entrants
- 3.7 Mergers & Acquisitions, Expansion

# 4 WORLD HISTORIC REVIEW FOR CAR ACTIVE SUBWOOFER BY GEOGRAPHIC REGION

- 4.1 World Historic Car Active Subwoofer Market Size by Geographic Region (2018-2023)
- 4.1.1 Global Car Active Subwoofer Annual Sales by Geographic Region (2018-2023)
- 4.1.2 Global Car Active Subwoofer Annual Revenue by Geographic Region (2018-2023)
- 4.2 World Historic Car Active Subwoofer Market Size by Country/Region (2018-2023)
- 4.2.1 Global Car Active Subwoofer Annual Sales by Country/Region (2018-2023)
- 4.2.2 Global Car Active Subwoofer Annual Revenue by Country/Region (2018-2023)
- 4.3 Americas Car Active Subwoofer Sales Growth
- 4.4 APAC Car Active Subwoofer Sales Growth
- 4.5 Europe Car Active Subwoofer Sales Growth
- 4.6 Middle East & Africa Car Active Subwoofer Sales Growth

# **5 AMERICAS**

- 5.1 Americas Car Active Subwoofer Sales by Country
- 5.1.1 Americas Car Active Subwoofer Sales by Country (2018-2023)
- 5.1.2 Americas Car Active Subwoofer Revenue by Country (2018-2023)



- 5.2 Americas Car Active Subwoofer Sales by Type
- 5.3 Americas Car Active Subwoofer Sales by Application
- 5.4 United States
- 5.5 Canada
- 5.6 Mexico
- 5.7 Brazil

# 6 APAC

- 6.1 APAC Car Active Subwoofer Sales by Region
  - 6.1.1 APAC Car Active Subwoofer Sales by Region (2018-2023)
- 6.1.2 APAC Car Active Subwoofer Revenue by Region (2018-2023)
- 6.2 APAC Car Active Subwoofer Sales by Type
- 6.3 APAC Car Active Subwoofer Sales by Application
- 6.4 China
- 6.5 Japan
- 6.6 South Korea
- 6.7 Southeast Asia
- 6.8 India
- 6.9 Australia
- 6.10 China Taiwan

### **7 EUROPE**

- 7.1 Europe Car Active Subwoofer by Country
  - 7.1.1 Europe Car Active Subwoofer Sales by Country (2018-2023)
  - 7.1.2 Europe Car Active Subwoofer Revenue by Country (2018-2023)
- 7.2 Europe Car Active Subwoofer Sales by Type
- 7.3 Europe Car Active Subwoofer Sales by Application
- 7.4 Germany
- 7.5 France
- 7.6 UK
- 7.7 Italy
- 7.8 Russia

### **8 MIDDLE EAST & AFRICA**

- 8.1 Middle East & Africa Car Active Subwoofer by Country
  - 8.1.1 Middle East & Africa Car Active Subwoofer Sales by Country (2018-2023)



- 8.1.2 Middle East & Africa Car Active Subwoofer Revenue by Country (2018-2023)
- 8.2 Middle East & Africa Car Active Subwoofer Sales by Type
- 8.3 Middle East & Africa Car Active Subwoofer Sales by Application
- 8.4 Egypt
- 8.5 South Africa
- 8.6 Israel
- 8.7 Turkey
- 8.8 GCC Countries

# 9 MARKET DRIVERS, CHALLENGES AND TRENDS

- 9.1 Market Drivers & Growth Opportunities
- 9.2 Market Challenges & Risks
- 9.3 Industry Trends

### 10 MANUFACTURING COST STRUCTURE ANALYSIS

- 10.1 Raw Material and Suppliers
- 10.2 Manufacturing Cost Structure Analysis of Car Active Subwoofer
- 10.3 Manufacturing Process Analysis of Car Active Subwoofer
- 10.4 Industry Chain Structure of Car Active Subwoofer

# 11 MARKETING, DISTRIBUTORS AND CUSTOMER

- 11.1 Sales Channel
  - 11.1.1 Direct Channels
  - 11.1.2 Indirect Channels
- 11.2 Car Active Subwoofer Distributors
- 11.3 Car Active Subwoofer Customer

# 12 WORLD FORECAST REVIEW FOR CAR ACTIVE SUBWOOFER BY GEOGRAPHIC REGION

- 12.1 Global Car Active Subwoofer Market Size Forecast by Region
  - 12.1.1 Global Car Active Subwoofer Forecast by Region (2024-2029)
  - 12.1.2 Global Car Active Subwoofer Annual Revenue Forecast by Region (2024-2029)
- 12.2 Americas Forecast by Country
- 12.3 APAC Forecast by Region
- 12.4 Europe Forecast by Country



- 12.5 Middle East & Africa Forecast by Country
- 12.6 Global Car Active Subwoofer Forecast by Type
- 12.7 Global Car Active Subwoofer Forecast by Application

### 13 KEY PLAYERS ANALYSIS

- 13.1 Pioneer
- 13.1.1 Pioneer Company Information
- 13.1.2 Pioneer Car Active Subwoofer Product Portfolios and Specifications
- 13.1.3 Pioneer Car Active Subwoofer Sales, Revenue, Price and Gross Margin (2018-2023)
  - 13.1.4 Pioneer Main Business Overview
  - 13.1.5 Pioneer Latest Developments
- 13.2 Alpine (Alps Electric)
  - 13.2.1 Alpine (Alps Electric) Company Information
- 13.2.2 Alpine (Alps Electric) Car Active Subwoofer Product Portfolios and Specifications
- 13.2.3 Alpine (Alps Electric) Car Active Subwoofer Sales, Revenue, Price and Gross Margin (2018-2023)
  - 13.2.4 Alpine (Alps Electric) Main Business Overview
  - 13.2.5 Alpine (Alps Electric) Latest Developments
- 13.3 Harman (Samsung)
  - 13.3.1 Harman (Samsung) Company Information
  - 13.3.2 Harman (Samsung) Car Active Subwoofer Product Portfolios and Specifications
- 13.3.3 Harman (Samsung) Car Active Subwoofer Sales, Revenue, Price and Gross Margin (2018-2023)
  - 13.3.4 Harman (Samsung) Main Business Overview
  - 13.3.5 Harman (Samsung) Latest Developments
- 13.4 Sony
  - 13.4.1 Sony Company Information
  - 13.4.2 Sony Car Active Subwoofer Product Portfolios and Specifications
- 13.4.3 Sony Car Active Subwoofer Sales, Revenue, Price and Gross Margin (2018-2023)
  - 13.4.4 Sony Main Business Overview
  - 13.4.5 Sony Latest Developments
- 13.5 JVC Kenwood
  - 13.5.1 JVC Kenwood Company Information
  - 13.5.2 JVC Kenwood Car Active Subwoofer Product Portfolios and Specifications
  - 13.5.3 JVC Kenwood Car Active Subwoofer Sales, Revenue, Price and Gross Margin



# (2018-2023)

- 13.5.4 JVC Kenwood Main Business Overview
- 13.5.5 JVC Kenwood Latest Developments
- 13.6 Polk Audio (Masimo)
  - 13.6.1 Polk Audio (Masimo) Company Information
- 13.6.2 Polk Audio (Masimo) Car Active Subwoofer Product Portfolios and

# Specifications

- 13.6.3 Polk Audio (Masimo) Car Active Subwoofer Sales, Revenue, Price and Gross Margin (2018-2023)
  - 13.6.4 Polk Audio (Masimo) Main Business Overview
  - 13.6.5 Polk Audio (Masimo) Latest Developments
- 13.7 MTX Audio
  - 13.7.1 MTX Audio Company Information
- 13.7.2 MTX Audio Car Active Subwoofer Product Portfolios and Specifications
- 13.7.3 MTX Audio Car Active Subwoofer Sales, Revenue, Price and Gross Margin (2018-2023)
  - 13.7.4 MTX Audio Main Business Overview
  - 13.7.5 MTX Audio Latest Developments
- 13.8 KICKER (Stillwater Designs)
  - 13.8.1 KICKER (Stillwater Designs) Company Information
- 13.8.2 KICKER (Stillwater Designs) Car Active Subwoofer Product Portfolios and Specifications
- 13.8.3 KICKER (Stillwater Designs) Car Active Subwoofer Sales, Revenue, Price and Gross Margin (2018-2023)
  - 13.8.4 KICKER (Stillwater Designs) Main Business Overview
  - 13.8.5 KICKER (Stillwater Designs) Latest Developments
- 13.9 Rockford Fosgate
  - 13.9.1 Rockford Fosgate Company Information
  - 13.9.2 Rockford Fosgate Car Active Subwoofer Product Portfolios and Specifications
- 13.9.3 Rockford Fosgate Car Active Subwoofer Sales, Revenue, Price and Gross Margin (2018-2023)
  - 13.9.4 Rockford Fosgate Main Business Overview
  - 13.9.5 Rockford Fosgate Latest Developments
- 13.10 JL Audio
  - 13.10.1 JL Audio Company Information
  - 13.10.2 JL Audio Car Active Subwoofer Product Portfolios and Specifications
- 13.10.3 JL Audio Car Active Subwoofer Sales, Revenue, Price and Gross Margin (2018-2023)
  - 13.10.4 JL Audio Main Business Overview



- 13.10.5 JL Audio Latest Developments
- 13.11 Rainbow
  - 13.11.1 Rainbow Company Information
  - 13.11.2 Rainbow Car Active Subwoofer Product Portfolios and Specifications
- 13.11.3 Rainbow Car Active Subwoofer Sales, Revenue, Price and Gross Margin (2018-2023)
  - 13.11.4 Rainbow Main Business Overview
  - 13.11.5 Rainbow Latest Developments
- 13.12 Focal
  - 13.12.1 Focal Company Information
  - 13.12.2 Focal Car Active Subwoofer Product Portfolios and Specifications
- 13.12.3 Focal Car Active Subwoofer Sales, Revenue, Price and Gross Margin (2018-2023)
  - 13.12.4 Focal Main Business Overview
  - 13.12.5 Focal Latest Developments
- 13.13 Swan
  - 13.13.1 Swan Company Information
  - 13.13.2 Swan Car Active Subwoofer Product Portfolios and Specifications
- 13.13.3 Swan Car Active Subwoofer Sales, Revenue, Price and Gross Margin (2018-2023)
  - 13.13.4 Swan Main Business Overview
  - 13.13.5 Swan Latest Developments
- 13.14 Morel
  - 13.14.1 Morel Company Information
  - 13.14.2 Morel Car Active Subwoofer Product Portfolios and Specifications
- 13.14.3 Morel Car Active Subwoofer Sales, Revenue, Price and Gross Margin (2018-2023)
  - 13.14.4 Morel Main Business Overview
  - 13.14.5 Morel Latest Developments
- 13.15 Edifier
  - 13.15.1 Edifier Company Information
  - 13.15.2 Edifier Car Active Subwoofer Product Portfolios and Specifications
- 13.15.3 Edifier Car Active Subwoofer Sales, Revenue, Price and Gross Margin (2018-2023)
  - 13.15.4 Edifier Main Business Overview
  - 13.15.5 Edifier Latest Developments
- 13.16 Guoguang Electric Company Limited
  - 13.16.1 Guoguang Electric Company Limited Company Information
  - 13.16.2 Guoguang Electric Company Limited Car Active Subwoofer Product Portfolios



# and Specifications

13.16.3 Guoguang Electric Company Limited Car Active Subwoofer Sales, Revenue, Price and Gross Margin (2018-2023)

13.16.4 Guoguang Electric Company Limited Main Business Overview

13.16.5 Guoguang Electric Company Limited Latest Developments

# 14 RESEARCH FINDINGS AND CONCLUSION



# **List Of Tables**

### LIST OF TABLES

- Table 1. Car Active Subwoofer Annual Sales CAGR by Geographic Region (2018, 2022
- & 2029) & (\$ millions)
- Table 2. Car Active Subwoofer Annual Sales CAGR by Country/Region (2018, 2022 &
- 2029) & (\$ millions)
- Table 3. Major Players of Less than 6 Inch
- Table 4. Major Players of 6-8 Inch
- Table 5. Major Players of More than 8 Inch
- Table 6. Global Car Active Subwoofer Sales by Type (2018-2023) & (K Units)
- Table 7. Global Car Active Subwoofer Sales Market Share by Type (2018-2023)
- Table 8. Global Car Active Subwoofer Revenue by Type (2018-2023) & (\$ million)
- Table 9. Global Car Active Subwoofer Revenue Market Share by Type (2018-2023)
- Table 10. Global Car Active Subwoofer Sale Price by Type (2018-2023) & (US\$/Unit)
- Table 11. Global Car Active Subwoofer Sales by Application (2018-2023) & (K Units)
- Table 12. Global Car Active Subwoofer Sales Market Share by Application (2018-2023)
- Table 13. Global Car Active Subwoofer Revenue by Application (2018-2023)
- Table 14. Global Car Active Subwoofer Revenue Market Share by Application (2018-2023)
- Table 15. Global Car Active Subwoofer Sale Price by Application (2018-2023) & (US\$/Unit)
- Table 16. Global Car Active Subwoofer Sales by Company (2018-2023) & (K Units)
- Table 17. Global Car Active Subwoofer Sales Market Share by Company (2018-2023)
- Table 18. Global Car Active Subwoofer Revenue by Company (2018-2023) (\$ Millions)
- Table 19. Global Car Active Subwoofer Revenue Market Share by Company (2018-2023)
- Table 20. Global Car Active Subwoofer Sale Price by Company (2018-2023) & (US\$/Unit)
- Table 21. Key Manufacturers Car Active Subwoofer Producing Area Distribution and Sales Area
- Table 22. Players Car Active Subwoofer Products Offered
- Table 23. Car Active Subwoofer Concentration Ratio (CR3, CR5 and CR10) & (2018-2023)
- Table 24. New Products and Potential Entrants
- Table 25. Mergers & Acquisitions, Expansion
- Table 26. Global Car Active Subwoofer Sales by Geographic Region (2018-2023) & (K Units)



- Table 27. Global Car Active Subwoofer Sales Market Share Geographic Region (2018-2023)
- Table 28. Global Car Active Subwoofer Revenue by Geographic Region (2018-2023) & (\$ millions)
- Table 29. Global Car Active Subwoofer Revenue Market Share by Geographic Region (2018-2023)
- Table 30. Global Car Active Subwoofer Sales by Country/Region (2018-2023) & (K Units)
- Table 31. Global Car Active Subwoofer Sales Market Share by Country/Region (2018-2023)
- Table 32. Global Car Active Subwoofer Revenue by Country/Region (2018-2023) & (\$ millions)
- Table 33. Global Car Active Subwoofer Revenue Market Share by Country/Region (2018-2023)
- Table 34. Americas Car Active Subwoofer Sales by Country (2018-2023) & (K Units)
- Table 35. Americas Car Active Subwoofer Sales Market Share by Country (2018-2023)
- Table 36. Americas Car Active Subwoofer Revenue by Country (2018-2023) & (\$ Millions)
- Table 37. Americas Car Active Subwoofer Revenue Market Share by Country (2018-2023)
- Table 38. Americas Car Active Subwoofer Sales by Type (2018-2023) & (K Units)
- Table 39. Americas Car Active Subwoofer Sales by Application (2018-2023) & (K Units)
- Table 40. APAC Car Active Subwoofer Sales by Region (2018-2023) & (K Units)
- Table 41. APAC Car Active Subwoofer Sales Market Share by Region (2018-2023)
- Table 42. APAC Car Active Subwoofer Revenue by Region (2018-2023) & (\$ Millions)
- Table 43. APAC Car Active Subwoofer Revenue Market Share by Region (2018-2023)
- Table 44. APAC Car Active Subwoofer Sales by Type (2018-2023) & (K Units)
- Table 45. APAC Car Active Subwoofer Sales by Application (2018-2023) & (K Units)
- Table 46. Europe Car Active Subwoofer Sales by Country (2018-2023) & (K Units)
- Table 47. Europe Car Active Subwoofer Sales Market Share by Country (2018-2023)
- Table 48. Europe Car Active Subwoofer Revenue by Country (2018-2023) & (\$ Millions)
- Table 49. Europe Car Active Subwoofer Revenue Market Share by Country (2018-2023)
- Table 50. Europe Car Active Subwoofer Sales by Type (2018-2023) & (K Units)
- Table 51. Europe Car Active Subwoofer Sales by Application (2018-2023) & (K Units)
- Table 52. Middle East & Africa Car Active Subwoofer Sales by Country (2018-2023) & (K Units)
- Table 53. Middle East & Africa Car Active Subwoofer Sales Market Share by Country (2018-2023)



Table 54. Middle East & Africa Car Active Subwoofer Revenue by Country (2018-2023) & (\$ Millions)

Table 55. Middle East & Africa Car Active Subwoofer Revenue Market Share by Country (2018-2023)

Table 56. Middle East & Africa Car Active Subwoofer Sales by Type (2018-2023) & (K Units)

Table 57. Middle East & Africa Car Active Subwoofer Sales by Application (2018-2023) & (K Units)

Table 58. Key Market Drivers & Growth Opportunities of Car Active Subwoofer

Table 59. Key Market Challenges & Risks of Car Active Subwoofer

Table 60. Key Industry Trends of Car Active Subwoofer

Table 61. Car Active Subwoofer Raw Material

Table 62. Key Suppliers of Raw Materials

Table 63. Car Active Subwoofer Distributors List

Table 64. Car Active Subwoofer Customer List

Table 65. Global Car Active Subwoofer Sales Forecast by Region (2024-2029) & (K Units)

Table 66. Global Car Active Subwoofer Revenue Forecast by Region (2024-2029) & (\$ millions)

Table 67. Americas Car Active Subwoofer Sales Forecast by Country (2024-2029) & (K Units)

Table 68. Americas Car Active Subwoofer Revenue Forecast by Country (2024-2029) & (\$ millions)

Table 69. APAC Car Active Subwoofer Sales Forecast by Region (2024-2029) & (K Units)

Table 70. APAC Car Active Subwoofer Revenue Forecast by Region (2024-2029) & (\$ millions)

Table 71. Europe Car Active Subwoofer Sales Forecast by Country (2024-2029) & (K Units)

Table 72. Europe Car Active Subwoofer Revenue Forecast by Country (2024-2029) & (\$ millions)

Table 73. Middle East & Africa Car Active Subwoofer Sales Forecast by Country (2024-2029) & (K Units)

Table 74. Middle East & Africa Car Active Subwoofer Revenue Forecast by Country (2024-2029) & (\$ millions)

Table 75. Global Car Active Subwoofer Sales Forecast by Type (2024-2029) & (K Units)

Table 76. Global Car Active Subwoofer Revenue Forecast by Type (2024-2029) & (\$ Millions)

Table 77. Global Car Active Subwoofer Sales Forecast by Application (2024-2029) & (K



Units)

Table 78. Global Car Active Subwoofer Revenue Forecast by Application (2024-2029) & (\$ Millions)

Table 79. Pioneer Basic Information, Car Active Subwoofer Manufacturing Base, Sales Area and Its Competitors

Table 80. Pioneer Car Active Subwoofer Product Portfolios and Specifications

Table 81. Pioneer Car Active Subwoofer Sales (K Units), Revenue (\$ Million), Price (US\$/Unit) and Gross Margin (2018-2023)

Table 82. Pioneer Main Business

Table 83. Pioneer Latest Developments

Table 84. Alpine (Alps Electric) Basic Information, Car Active Subwoofer Manufacturing

Base, Sales Area and Its Competitors

Table 85. Alpine (Alps Electric) Car Active Subwoofer Product Portfolios and Specifications

Table 86. Alpine (Alps Electric) Car Active Subwoofer Sales (K Units), Revenue (\$ Million), Price (US\$/Unit) and Gross Margin (2018-2023)

Table 87. Alpine (Alps Electric) Main Business

Table 88. Alpine (Alps Electric) Latest Developments

Table 89. Harman (Samsung) Basic Information, Car Active Subwoofer Manufacturing Base, Sales Area and Its Competitors

Table 90. Harman (Samsung) Car Active Subwoofer Product Portfolios and Specifications

Table 91. Harman (Samsung) Car Active Subwoofer Sales (K Units), Revenue (\$ Million), Price (US\$/Unit) and Gross Margin (2018-2023)

Table 92. Harman (Samsung) Main Business

Table 93. Harman (Samsung) Latest Developments

Table 94. Sony Basic Information, Car Active Subwoofer Manufacturing Base, Sales Area and Its Competitors

Table 95. Sony Car Active Subwoofer Product Portfolios and Specifications

Table 96. Sony Car Active Subwoofer Sales (K Units), Revenue (\$ Million), Price (US\$/Unit) and Gross Margin (2018-2023)

Table 97. Sony Main Business

Table 98. Sony Latest Developments

Table 99. JVC Kenwood Basic Information, Car Active Subwoofer Manufacturing Base, Sales Area and Its Competitors

Table 100. JVC Kenwood Car Active Subwoofer Product Portfolios and Specifications

Table 101. JVC Kenwood Car Active Subwoofer Sales (K Units), Revenue (\$ Million),

Price (US\$/Unit) and Gross Margin (2018-2023)

Table 102. JVC Kenwood Main Business



Table 103. JVC Kenwood Latest Developments

Table 104. Polk Audio (Masimo) Basic Information, Car Active Subwoofer

Manufacturing Base, Sales Area and Its Competitors

Table 105. Polk Audio (Masimo) Car Active Subwoofer Product Portfolios and Specifications

Table 106. Polk Audio (Masimo) Car Active Subwoofer Sales (K Units), Revenue (\$

Million), Price (US\$/Unit) and Gross Margin (2018-2023)

Table 107. Polk Audio (Masimo) Main Business

Table 108. Polk Audio (Masimo) Latest Developments

Table 109. MTX Audio Basic Information, Car Active Subwoofer Manufacturing Base,

Sales Area and Its Competitors

Table 110. MTX Audio Car Active Subwoofer Product Portfolios and Specifications

Table 111. MTX Audio Car Active Subwoofer Sales (K Units), Revenue (\$ Million), Price

(US\$/Unit) and Gross Margin (2018-2023)

Table 112. MTX Audio Main Business

Table 113. MTX Audio Latest Developments

Table 114. KICKER (Stillwater Designs) Basic Information, Car Active Subwoofer

Manufacturing Base, Sales Area and Its Competitors

Table 115. KICKER (Stillwater Designs) Car Active Subwoofer Product Portfolios and Specifications

Table 116. KICKER (Stillwater Designs) Car Active Subwoofer Sales (K Units),

Revenue (\$ Million), Price (US\$/Unit) and Gross Margin (2018-2023)

Table 117. KICKER (Stillwater Designs) Main Business

Table 118. KICKER (Stillwater Designs) Latest Developments

Table 119. Rockford Fosgate Basic Information, Car Active Subwoofer Manufacturing

Base, Sales Area and Its Competitors

Table 120. Rockford Fosgate Car Active Subwoofer Product Portfolios and

Specifications

Table 121. Rockford Fosgate Car Active Subwoofer Sales (K Units), Revenue (\$

Million), Price (US\$/Unit) and Gross Margin (2018-2023)

Table 122. Rockford Fosgate Main Business

Table 123. Rockford Fosgate Latest Developments

Table 124. JL Audio Basic Information, Car Active Subwoofer Manufacturing Base,

Sales Area and Its Competitors

Table 125. JL Audio Car Active Subwoofer Product Portfolios and Specifications

Table 126. JL Audio Car Active Subwoofer Sales (K Units), Revenue (\$ Million), Price

(US\$/Unit) and Gross Margin (2018-2023)

Table 127. JL Audio Main Business

Table 128. JL Audio Latest Developments



Table 129. Rainbow Basic Information, Car Active Subwoofer Manufacturing Base, Sales Area and Its Competitors

Table 130. Rainbow Car Active Subwoofer Product Portfolios and Specifications

Table 131. Rainbow Car Active Subwoofer Sales (K Units), Revenue (\$ Million), Price (US\$/Unit) and Gross Margin (2018-2023)

Table 132. Rainbow Main Business

Table 133. Rainbow Latest Developments

Table 134. Focal Basic Information, Car Active Subwoofer Manufacturing Base, Sales Area and Its Competitors

Table 135. Focal Car Active Subwoofer Product Portfolios and Specifications

Table 136. Focal Car Active Subwoofer Sales (K Units), Revenue (\$ Million), Price (US\$/Unit) and Gross Margin (2018-2023)

Table 137. Focal Main Business

Table 138. Focal Latest Developments

Table 139. Swan Basic Information, Car Active Subwoofer Manufacturing Base, Sales Area and Its Competitors

Table 140. Swan Car Active Subwoofer Product Portfolios and Specifications

Table 141. Swan Car Active Subwoofer Sales (K Units), Revenue (\$ Million), Price (US\$/Unit) and Gross Margin (2018-2023)

Table 142. Swan Main Business

Table 143. Swan Latest Developments

Table 144. Morel Basic Information, Car Active Subwoofer Manufacturing Base, Sales Area and Its Competitors

Table 145. Morel Car Active Subwoofer Product Portfolios and Specifications

Table 146. Morel Car Active Subwoofer Sales (K Units), Revenue (\$ Million), Price (US\$/Unit) and Gross Margin (2018-2023)

Table 147. Morel Main Business

Table 148. Morel Latest Developments

Table 149. Edifier Basic Information, Car Active Subwoofer Manufacturing Base, Sales Area and Its Competitors

Table 150. Edifier Car Active Subwoofer Product Portfolios and Specifications

Table 151. Edifier Car Active Subwoofer Sales (K Units), Revenue (\$ Million), Price (US\$/Unit) and Gross Margin (2018-2023)

Table 152. Edifier Main Business

Table 153. Edifier Latest Developments

Table 154. Guoguang Electric Company Limited Basic Information, Car Active

Subwoofer Manufacturing Base, Sales Area and Its Competitors

Table 155. Guoguang Electric Company Limited Car Active Subwoofer Product Portfolios and Specifications



Table 156. Guoguang Electric Company Limited Car Active Subwoofer Sales (K Units), Revenue (\$ Million), Price (US\$/Unit) and Gross Margin (2018-2023)

Table 157. Guoguang Electric Company Limited Main Business

Table 158. Guoguang Electric Company Limited Latest Developments



# **List Of Figures**

### **LIST OF FIGURES**

- Figure 1. Picture of Car Active Subwoofer
- Figure 2. Car Active Subwoofer Report Years Considered
- Figure 3. Research Objectives
- Figure 4. Research Methodology
- Figure 5. Research Process and Data Source
- Figure 6. Global Car Active Subwoofer Sales Growth Rate 2018-2029 (K Units)
- Figure 7. Global Car Active Subwoofer Revenue Growth Rate 2018-2029 (\$ Millions)
- Figure 8. Car Active Subwoofer Sales by Region (2018, 2022 & 2029) & (\$ Millions)
- Figure 9. Product Picture of Less than 6 Inch
- Figure 10. Product Picture of 6-8 Inch
- Figure 11. Product Picture of More than 8 Inch
- Figure 12. Global Car Active Subwoofer Sales Market Share by Type in 2022
- Figure 13. Global Car Active Subwoofer Revenue Market Share by Type (2018-2023)
- Figure 14. Car Active Subwoofer Consumed in Under the Seat
- Figure 15. Global Car Active Subwoofer Market: Under the Seat (2018-2023) & (K Units)
- Figure 16. Car Active Subwoofer Consumed in In the Trunk
- Figure 17. Global Car Active Subwoofer Market: In the Trunk (2018-2023) & (K Units)
- Figure 18. Global Car Active Subwoofer Sales Market Share by Application (2022)
- Figure 19. Global Car Active Subwoofer Revenue Market Share by Application in 2022
- Figure 20. Car Active Subwoofer Sales Market by Company in 2022 (K Units)
- Figure 21. Global Car Active Subwoofer Sales Market Share by Company in 2022
- Figure 22. Car Active Subwoofer Revenue Market by Company in 2022 (\$ Million)
- Figure 23. Global Car Active Subwoofer Revenue Market Share by Company in 2022
- Figure 24. Global Car Active Subwoofer Sales Market Share by Geographic Region (2018-2023)
- Figure 25. Global Car Active Subwoofer Revenue Market Share by Geographic Region in 2022
- Figure 26. Americas Car Active Subwoofer Sales 2018-2023 (K Units)
- Figure 27. Americas Car Active Subwoofer Revenue 2018-2023 (\$ Millions)
- Figure 28. APAC Car Active Subwoofer Sales 2018-2023 (K Units)
- Figure 29. APAC Car Active Subwoofer Revenue 2018-2023 (\$ Millions)
- Figure 30. Europe Car Active Subwoofer Sales 2018-2023 (K Units)
- Figure 31. Europe Car Active Subwoofer Revenue 2018-2023 (\$ Millions)
- Figure 32. Middle East & Africa Car Active Subwoofer Sales 2018-2023 (K Units)



- Figure 33. Middle East & Africa Car Active Subwoofer Revenue 2018-2023 (\$ Millions)
- Figure 34. Americas Car Active Subwoofer Sales Market Share by Country in 2022
- Figure 35. Americas Car Active Subwoofer Revenue Market Share by Country in 2022
- Figure 36. Americas Car Active Subwoofer Sales Market Share by Type (2018-2023)
- Figure 37. Americas Car Active Subwoofer Sales Market Share by Application (2018-2023)
- Figure 38. United States Car Active Subwoofer Revenue Growth 2018-2023 (\$ Millions)
- Figure 39. Canada Car Active Subwoofer Revenue Growth 2018-2023 (\$ Millions)
- Figure 40. Mexico Car Active Subwoofer Revenue Growth 2018-2023 (\$ Millions)
- Figure 41. Brazil Car Active Subwoofer Revenue Growth 2018-2023 (\$ Millions)
- Figure 42. APAC Car Active Subwoofer Sales Market Share by Region in 2022
- Figure 43. APAC Car Active Subwoofer Revenue Market Share by Regions in 2022
- Figure 44. APAC Car Active Subwoofer Sales Market Share by Type (2018-2023)
- Figure 45. APAC Car Active Subwoofer Sales Market Share by Application (2018-2023)
- Figure 46. China Car Active Subwoofer Revenue Growth 2018-2023 (\$ Millions)
- Figure 47. Japan Car Active Subwoofer Revenue Growth 2018-2023 (\$ Millions)
- Figure 48. South Korea Car Active Subwoofer Revenue Growth 2018-2023 (\$ Millions)
- Figure 49. Southeast Asia Car Active Subwoofer Revenue Growth 2018-2023 (\$ Millions)
- Figure 50. India Car Active Subwoofer Revenue Growth 2018-2023 (\$ Millions)
- Figure 51. Australia Car Active Subwoofer Revenue Growth 2018-2023 (\$ Millions)
- Figure 52. China Taiwan Car Active Subwoofer Revenue Growth 2018-2023 (\$ Millions)
- Figure 53. Europe Car Active Subwoofer Sales Market Share by Country in 2022
- Figure 54. Europe Car Active Subwoofer Revenue Market Share by Country in 2022
- Figure 55. Europe Car Active Subwoofer Sales Market Share by Type (2018-2023)
- Figure 56. Europe Car Active Subwoofer Sales Market Share by Application (2018-2023)
- Figure 57. Germany Car Active Subwoofer Revenue Growth 2018-2023 (\$ Millions)
- Figure 58. France Car Active Subwoofer Revenue Growth 2018-2023 (\$ Millions)
- Figure 59. UK Car Active Subwoofer Revenue Growth 2018-2023 (\$ Millions)
- Figure 60. Italy Car Active Subwoofer Revenue Growth 2018-2023 (\$ Millions)
- Figure 61. Russia Car Active Subwoofer Revenue Growth 2018-2023 (\$ Millions)
- Figure 62. Middle East & Africa Car Active Subwoofer Sales Market Share by Country in 2022
- Figure 63. Middle East & Africa Car Active Subwoofer Revenue Market Share by Country in 2022
- Figure 64. Middle East & Africa Car Active Subwoofer Sales Market Share by Type (2018-2023)
- Figure 65. Middle East & Africa Car Active Subwoofer Sales Market Share by



Application (2018-2023)

Figure 66. Egypt Car Active Subwoofer Revenue Growth 2018-2023 (\$ Millions)

Figure 67. South Africa Car Active Subwoofer Revenue Growth 2018-2023 (\$ Millions)

Figure 68. Israel Car Active Subwoofer Revenue Growth 2018-2023 (\$ Millions)

Figure 69. Turkey Car Active Subwoofer Revenue Growth 2018-2023 (\$ Millions)

Figure 70. GCC Country Car Active Subwoofer Revenue Growth 2018-2023 (\$ Millions)

Figure 71. Manufacturing Cost Structure Analysis of Car Active Subwoofer in 2022

Figure 72. Manufacturing Process Analysis of Car Active Subwoofer

Figure 73. Industry Chain Structure of Car Active Subwoofer

Figure 74. Channels of Distribution

Figure 75. Global Car Active Subwoofer Sales Market Forecast by Region (2024-2029)

Figure 76. Global Car Active Subwoofer Revenue Market Share Forecast by Region (2024-2029)

Figure 77. Global Car Active Subwoofer Sales Market Share Forecast by Type (2024-2029)

Figure 78. Global Car Active Subwoofer Revenue Market Share Forecast by Type (2024-2029)

Figure 79. Global Car Active Subwoofer Sales Market Share Forecast by Application (2024-2029)

Figure 80. Global Car Active Subwoofer Revenue Market Share Forecast by Application (2024-2029)



# I would like to order

Product name: Global Car Active Subwoofer Market Growth 2023-2029
Product link: <a href="https://marketpublishers.com/r/G5DD4CB8E548EN.html">https://marketpublishers.com/r/G5DD4CB8E548EN.html</a>

Price: US\$ 3,660.00 (Single User License / Electronic Delivery)

If you want to order Corporate License or Hard Copy, please, contact our Customer

Service:

info@marketpublishers.com

# **Payment**

To pay by Credit Card (Visa, MasterCard, American Express, PayPal), please, click button on product page <a href="https://marketpublishers.com/r/G5DD4CB8E548EN.html">https://marketpublishers.com/r/G5DD4CB8E548EN.html</a>

To pay by Wire Transfer, please, fill in your contact details in the form below:

First name:	
Last name:	
Email:	
Company:	
Address:	
City:	
Zip code:	
Country:	
Tel:	
Fax:	
Your message:	
	**All fields are required
	Custumer signature

Please, note that by ordering from marketpublishers.com you are agreeing to our Terms & Conditions at <a href="https://marketpublishers.com/docs/terms.html">https://marketpublishers.com/docs/terms.html</a>

To place an order via fax simply print this form, fill in the information below and fax the completed form to +44 20 7900 3970