

# Global Capsule Filling Apparatus Market Growth 2023-2029

https://marketpublishers.com/r/G6832316F010EN.html

Date: November 2023

Pages: 134

Price: US\$ 3,660.00 (Single User License)

ID: G6832316F010EN

# **Abstracts**

The report requires updating with new data and is sent in 48 hours after order is placed.

According to our LPI (LP Information) latest study, the global Capsule Filling Apparatus market size was valued at US\$ million in 2022. With growing demand in downstream market, the Capsule Filling Apparatus is forecast to a readjusted size of US\$ million by 2029 with a CAGR of % during review period.

The research report highlights the growth potential of the global Capsule Filling Apparatus market. Capsule Filling Apparatus are expected to show stable growth in the future market. However, product differentiation, reducing costs, and supply chain optimization remain crucial for the widespread adoption of Capsule Filling Apparatus. Market players need to invest in research and development, forge strategic partnerships, and align their offerings with evolving consumer preferences to capitalize on the immense opportunities presented by the Capsule Filling Apparatus market.

A capsule filling apparatus, often referred to as a capsule filling machine or encapsulation machine, is a specialized device used in the pharmaceutical and nutraceutical industries to fill empty gelatin or vegetarian capsules with powders, granules, or other solid substances. These machines are designed to automate the process of capsule production, ensuring accuracy, consistency, and efficiency.

### Key Features:

The report on Capsule Filling Apparatus market reflects various aspects and provide valuable insights into the industry.



Market Size and Growth: The research report provide an overview of the current size and growth of the Capsule Filling Apparatus market. It may include historical data, market segmentation by Type (e.g., Automatic, Semi-Automatic), and regional breakdowns.

Market Drivers and Challenges: The report can identify and analyse the factors driving the growth of the Capsule Filling Apparatus market, such as government regulations, environmental concerns, technological advancements, and changing consumer preferences. It can also highlight the challenges faced by the industry, including infrastructure limitations, range anxiety, and high upfront costs.

Competitive Landscape: The research report provides analysis of the competitive landscape within the Capsule Filling Apparatus market. It includes profiles of key players, their market share, strategies, and product offerings. The report can also highlight emerging players and their potential impact on the market.

Technological Developments: The research report can delve into the latest technological developments in the Capsule Filling Apparatus industry. This include advancements in Capsule Filling Apparatus technology, Capsule Filling Apparatus new entrants, Capsule Filling Apparatus new investment, and other innovations that are shaping the future of Capsule Filling Apparatus.

Downstream Procumbent Preference: The report can shed light on customer procumbent behaviour and adoption trends in the Capsule Filling Apparatus market. It includes factors influencing customer 'purchasing decisions, preferences for Capsule Filling Apparatus product.

Government Policies and Incentives: The research report analyse the impact of government policies and incentives on the Capsule Filling Apparatus market. This may include an assessment of regulatory frameworks, subsidies, tax incentives, and other measures aimed at promoting Capsule Filling Apparatus market. The report also evaluates the effectiveness of these policies in driving market growth.

Environmental Impact and Sustainability: The research report assess the environmental impact and sustainability aspects of the Capsule Filling Apparatus market.

Market Forecasts and Future Outlook: Based on the analysis conducted, the research report provide market forecasts and outlook for the Capsule Filling Apparatus industry. This includes projections of market size, growth rates, regional trends, and predictions

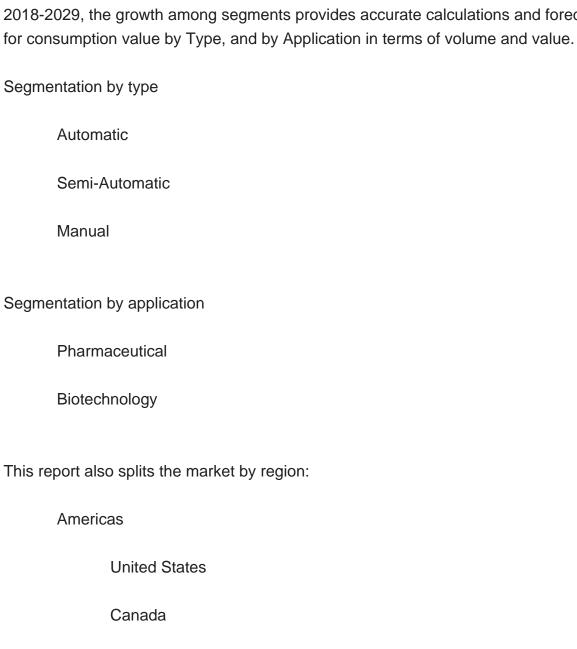


on technological advancements and policy developments.

Recommendations and Opportunities: The report conclude with recommendations for industry stakeholders, policymakers, and investors. It highlights potential opportunities for market players to capitalize on emerging trends, overcome challenges, and contribute to the growth and development of the Capsule Filling Apparatus market.

# Market Segmentation:

Capsule Filling Apparatus market is split by Type and by Application. For the period 2018-2029, the growth among segments provides accurate calculations and forecasts



Mexico



	Brazil	
APAC		
	China	
	Japan	
	Korea	
	Southeast Asia	
	India	
	Australia	
Europe		
	Germany	
	France	
	UK	
	Italy	
	Russia	
Middle	East & Africa	
	Egypt	
	South Africa	
	Israel	
	Turkey	
	000 0	

**GCC** Countries



The below companies that are profiled have been selected based on inputs gathered from primary experts and analyzing the company's coverage, product portfolio, its market penetration.

Mettler Toledo		
Bosch Packaging Technology		
Sejong		
Schaefer Technologies		
IMA		
ACG Worldwide		
Lonza (Capsugel)		
Anchor Mark		
MG2		
Qualicaps		
Chin Yi Machinery		
Feton		
Fette Compacting		
Karnavati Engineering		
Harro H?fliger		
Beijing Hanlin Hangyu Technology Development		
Zhejiang Fuchang Machinery		



## Adinath International

Key Questions Addressed in this Report

What is the 10-year outlook for the global Capsule Filling Apparatus market?

What factors are driving Capsule Filling Apparatus market growth, globally and by region?

Which technologies are poised for the fastest growth by market and region?

How do Capsule Filling Apparatus market opportunities vary by end market size?

How does Capsule Filling Apparatus break out type, application?



# **Contents**

The report requires updating with new data and is sent in 48 hours after order is placed.

According to our LPI (LP Information) latest study, the global Capsule Filling Apparatus market size was valued at US\$ million in 2022. With growing demand in downstream market, the Capsule Filling Apparatus is forecast to a readjusted size of US\$ million by 2029 with a CAGR of % during review period.

The research report highlights the growth potential of the global Capsule Filling Apparatus market. Capsule Filling Apparatus are expected to show stable growth in the future market. However, product differentiation, reducing costs, and supply chain optimization remain crucial for the widespread adoption of Capsule Filling Apparatus. Market players need to invest in research and development, forge strategic partnerships, and align their offerings with evolving consumer preferences to capitalize on the immense opportunities presented by the Capsule Filling Apparatus market.

A capsule filling apparatus, often referred to as a capsule filling machine or encapsulation machine, is a specialized device used in the pharmaceutical and nutraceutical industries to fill empty gelatin or vegetarian capsules with powders, granules, or other solid substances. These machines are designed to automate the process of capsule production, ensuring accuracy, consistency, and efficiency.

#### Key Features:

The report on Capsule Filling Apparatus market reflects various aspects and provide valuable insights into the industry.

Market Size and Growth: The research report provide an overview of the current size and growth of the Capsule Filling Apparatus market. It may include historical data, market segmentation by Type (e.g., Automatic, Semi-Automatic), and regional breakdowns.

Market Drivers and Challenges: The report can identify and analyse the factors driving the growth of the Capsule Filling Apparatus market, such as government regulations, environmental concerns, technological advancements, and changing consumer preferences. It can also highlight the challenges faced by the industry, including infrastructure limitations, range anxiety, and high upfront costs.



Competitive Landscape: The research report provides analysis of the competitive landscape within the Capsule Filling Apparatus market. It includes profiles of key players, their market share, strategies, and product offerings. The report can also highlight emerging players and their potential impact on the market.

Technological Developments: The research report can delve into the latest technological developments in the Capsule Filling Apparatus industry. This include advancements in Capsule Filling Apparatus technology, Capsule Filling Apparatus new entrants, Capsule Filling Apparatus new investment, and other innovations that are shaping the future of Capsule Filling Apparatus.

Downstream Procumbent Preference: The report can shed light on customer procumbent behaviour and adoption trends in the Capsule Filling Apparatus market. It includes factors influencing customer 'purchasing decisions, preferences for Capsule Filling Apparatus product.

Government Policies and Incentives: The research report analyse the impact of government policies and incentives on the Capsule Filling Apparatus market. This may include an assessment of regulatory frameworks, subsidies, tax incentives, and other measures aimed at promoting Capsule Filling Apparatus market. The report also evaluates the effectiveness of these policies in driving market growth.

Environmental Impact and Sustainability: The research report assess the environmental impact and sustainability aspects of the Capsule Filling Apparatus market.

Market Forecasts and Future Outlook: Based on the analysis conducted, the research report provide market forecasts and outlook for the Capsule Filling Apparatus industry. This includes projections of market size, growth rates, regional trends, and predictions on technological advancements and policy developments.

Recommendations and Opportunities: The report conclude with recommendations for industry stakeholders, policymakers, and investors. It highlights potential opportunities for market players to capitalize on emerging trends, overcome challenges, and contribute to the growth and development of the Capsule Filling Apparatus market.

Market Segmentation:


Capsule Filling Apparatus market is split by Type and by Application. For the period



2018-2029, the growth among segments provides accurate calculations and forecasts for consumption value by Type, and by Application in terms of volume and value.

Segmentation	by type	
Autom	atic	
Semi-A	Automatic	
Manua	ıl	
Segmentation	by application	
Pharm	Pharmaceutical	
Biotech	nnology	
This report als	o splits the market by region:	
Americ	cas	
	United States	
	Canada	
	Mexico	
	Brazil	
APAC		
	China	
	Japan	
	Korea	



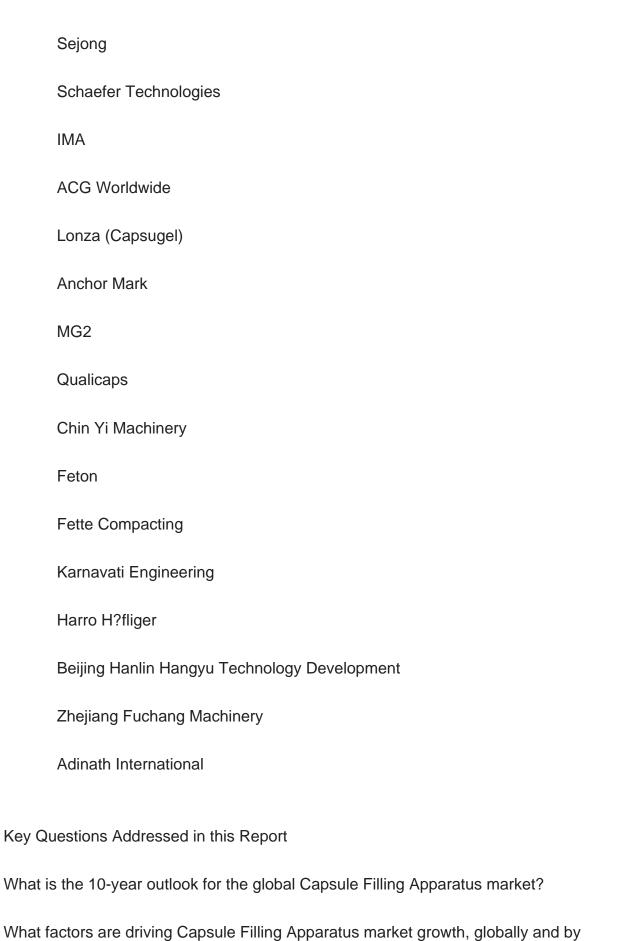


The below companies that are profiled have been selected based on inputs gathered from primary experts and analyzing the company's coverage, product portfolio, its market penetration.

Mettler Toledo

Bosch Packaging Technology





region?



Which technologies are poised for the fastest growth by market and region?

How do Capsule Filling Apparatus market opportunities vary by end market size?

How does Capsule Filling Apparatus break out type, application?



# **List Of Tables**

#### LIST OF TABLES

- Table 1. Capsule Filling Apparatus Annual Sales CAGR by Geographic Region (2018, 2022 & 2029) & (\$ millions)
- Table 2. Capsule Filling Apparatus Annual Sales CAGR by Country/Region (2018, 2022 & 2029) & (\$ millions)
- Table 3. Major Players of Automatic
- Table 4. Major Players of Semi-Automatic
- Table 5. Major Players of Manual
- Table 6. Global Capsule Filling Apparatus Sales by Type (2018-2023) & (Units)
- Table 7. Global Capsule Filling Apparatus Sales Market Share by Type (2018-2023)
- Table 8. Global Capsule Filling Apparatus Revenue by Type (2018-2023) & (\$ million)
- Table 9. Global Capsule Filling Apparatus Revenue Market Share by Type (2018-2023)
- Table 10. Global Capsule Filling Apparatus Sale Price by Type (2018-2023) & (US\$/Unit)
- Table 11. Global Capsule Filling Apparatus Sales by Application (2018-2023) & (Units)
- Table 12. Global Capsule Filling Apparatus Sales Market Share by Application (2018-2023)
- Table 13. Global Capsule Filling Apparatus Revenue by Application (2018-2023)
- Table 14. Global Capsule Filling Apparatus Revenue Market Share by Application (2018-2023)
- Table 15. Global Capsule Filling Apparatus Sale Price by Application (2018-2023) & (US\$/Unit)
- Table 16. Global Capsule Filling Apparatus Sales by Company (2018-2023) & (Units)
- Table 17. Global Capsule Filling Apparatus Sales Market Share by Company (2018-2023)
- Table 18. Global Capsule Filling Apparatus Revenue by Company (2018-2023) (\$ Millions)
- Table 19. Global Capsule Filling Apparatus Revenue Market Share by Company (2018-2023)
- Table 20. Global Capsule Filling Apparatus Sale Price by Company (2018-2023) & (US\$/Unit)
- Table 21. Key Manufacturers Capsule Filling Apparatus Producing Area Distribution and Sales Area
- Table 22. Players Capsule Filling Apparatus Products Offered
- Table 23. Capsule Filling Apparatus Concentration Ratio (CR3, CR5 and CR10) & (2018-2023)



- Table 24. New Products and Potential Entrants
- Table 25. Mergers & Acquisitions, Expansion
- Table 26. Global Capsule Filling Apparatus Sales by Geographic Region (2018-2023) & (Units)
- Table 27. Global Capsule Filling Apparatus Sales Market Share Geographic Region (2018-2023)
- Table 28. Global Capsule Filling Apparatus Revenue by Geographic Region (2018-2023) & (\$ millions)
- Table 29. Global Capsule Filling Apparatus Revenue Market Share by Geographic Region (2018-2023)
- Table 30. Global Capsule Filling Apparatus Sales by Country/Region (2018-2023) & (Units)
- Table 31. Global Capsule Filling Apparatus Sales Market Share by Country/Region (2018-2023)
- Table 32. Global Capsule Filling Apparatus Revenue by Country/Region (2018-2023) & (\$ millions)
- Table 33. Global Capsule Filling Apparatus Revenue Market Share by Country/Region (2018-2023)
- Table 34. Americas Capsule Filling Apparatus Sales by Country (2018-2023) & (Units)
- Table 35. Americas Capsule Filling Apparatus Sales Market Share by Country (2018-2023)
- Table 36. Americas Capsule Filling Apparatus Revenue by Country (2018-2023) & (\$ Millions)
- Table 37. Americas Capsule Filling Apparatus Revenue Market Share by Country (2018-2023)
- Table 38. Americas Capsule Filling Apparatus Sales by Type (2018-2023) & (Units)
- Table 39. Americas Capsule Filling Apparatus Sales by Application (2018-2023) & (Units)
- Table 40. APAC Capsule Filling Apparatus Sales by Region (2018-2023) & (Units)
- Table 41. APAC Capsule Filling Apparatus Sales Market Share by Region (2018-2023)
- Table 42. APAC Capsule Filling Apparatus Revenue by Region (2018-2023) & (\$ Millions)
- Table 43. APAC Capsule Filling Apparatus Revenue Market Share by Region (2018-2023)
- Table 44. APAC Capsule Filling Apparatus Sales by Type (2018-2023) & (Units)
- Table 45. APAC Capsule Filling Apparatus Sales by Application (2018-2023) & (Units)
- Table 46. Europe Capsule Filling Apparatus Sales by Country (2018-2023) & (Units)
- Table 47. Europe Capsule Filling Apparatus Sales Market Share by Country (2018-2023)



- Table 48. Europe Capsule Filling Apparatus Revenue by Country (2018-2023) & (\$ Millions)
- Table 49. Europe Capsule Filling Apparatus Revenue Market Share by Country (2018-2023)
- Table 50. Europe Capsule Filling Apparatus Sales by Type (2018-2023) & (Units)
- Table 51. Europe Capsule Filling Apparatus Sales by Application (2018-2023) & (Units)
- Table 52. Middle East & Africa Capsule Filling Apparatus Sales by Country (2018-2023) & (Units)
- Table 53. Middle East & Africa Capsule Filling Apparatus Sales Market Share by Country (2018-2023)
- Table 54. Middle East & Africa Capsule Filling Apparatus Revenue by Country (2018-2023) & (\$ Millions)
- Table 55. Middle East & Africa Capsule Filling Apparatus Revenue Market Share by Country (2018-2023)
- Table 56. Middle East & Africa Capsule Filling Apparatus Sales by Type (2018-2023) & (Units)
- Table 57. Middle East & Africa Capsule Filling Apparatus Sales by Application (2018-2023) & (Units)
- Table 58. Key Market Drivers & Growth Opportunities of Capsule Filling Apparatus
- Table 59. Key Market Challenges & Risks of Capsule Filling Apparatus
- Table 60. Key Industry Trends of Capsule Filling Apparatus
- Table 61. Capsule Filling Apparatus Raw Material
- Table 62. Key Suppliers of Raw Materials
- Table 63. Capsule Filling Apparatus Distributors List
- Table 64. Capsule Filling Apparatus Customer List
- Table 65. Global Capsule Filling Apparatus Sales Forecast by Region (2024-2029) & (Units)
- Table 66. Global Capsule Filling Apparatus Revenue Forecast by Region (2024-2029) & (\$ millions)
- Table 67. Americas Capsule Filling Apparatus Sales Forecast by Country (2024-2029) & (Units)
- Table 68. Americas Capsule Filling Apparatus Revenue Forecast by Country (2024-2029) & (\$ millions)
- Table 69. APAC Capsule Filling Apparatus Sales Forecast by Region (2024-2029) & (Units)
- Table 70. APAC Capsule Filling Apparatus Revenue Forecast by Region (2024-2029) & (\$ millions)
- Table 71. Europe Capsule Filling Apparatus Sales Forecast by Country (2024-2029) & (Units)



Table 72. Europe Capsule Filling Apparatus Revenue Forecast by Country (2024-2029) & (\$ millions)

Table 73. Middle East & Africa Capsule Filling Apparatus Sales Forecast by Country (2024-2029) & (Units)

Table 74. Middle East & Africa Capsule Filling Apparatus Revenue Forecast by Country (2024-2029) & (\$ millions)

Table 75. Global Capsule Filling Apparatus Sales Forecast by Type (2024-2029) & (Units)

Table 76. Global Capsule Filling Apparatus Revenue Forecast by Type (2024-2029) & (\$ Millions)

Table 77. Global Capsule Filling Apparatus Sales Forecast by Application (2024-2029) & (Units)

Table 78. Global Capsule Filling Apparatus Revenue Forecast by Application (2024-2029) & (\$ Millions)

Table 79. Mettler Toledo Basic Information, Capsule Filling Apparatus Manufacturing Base, Sales Area and Its Competitors

Table 80. Mettler Toledo Capsule Filling Apparatus Product Portfolios and Specifications

Table 81. Mettler Toledo Capsule Filling Apparatus Sales (Units), Revenue (\$ Million), Price (US\$/Unit) and Gross Margin (2018-2023)

Table 82. Mettler Toledo Main Business

Table 83. Mettler Toledo Latest Developments

Table 84. Bosch Packaging Technology Basic Information, Capsule Filling Apparatus Manufacturing Base, Sales Area and Its Competitors

Table 85. Bosch Packaging Technology Capsule Filling Apparatus Product Portfolios and Specifications

Table 86. Bosch Packaging Technology Capsule Filling Apparatus Sales (Units),

Revenue (\$ Million), Price (US\$/Unit) and Gross Margin (2018-2023)

Table 87. Bosch Packaging Technology Main Business

Table 88. Bosch Packaging Technology Latest Developments

Table 89. Sejong Basic Information, Capsule Filling Apparatus Manufacturing Base, Sales Area and Its Competitors

Table 90. Sejong Capsule Filling Apparatus Product Portfolios and Specifications

Table 91. Sejong Capsule Filling Apparatus Sales (Units), Revenue (\$ Million), Price (US\$/Unit) and Gross Margin (2018-2023)

Table 92. Sejong Main Business

Table 93. Sejong Latest Developments

Table 94. Schaefer Technologies Basic Information, Capsule Filling Apparatus Manufacturing Base, Sales Area and Its Competitors



Table 95. Schaefer Technologies Capsule Filling Apparatus Product Portfolios and Specifications

Table 96. Schaefer Technologies Capsule Filling Apparatus Sales (Units), Revenue (\$ Million), Price (US\$/Unit) and Gross Margin (2018-2023)

Table 97. Schaefer Technologies Main Business

Table 98. Schaefer Technologies Latest Developments

Table 99. IMA Basic Information, Capsule Filling Apparatus Manufacturing Base, Sales Area and Its Competitors

Table 100. IMA Capsule Filling Apparatus Product Portfolios and Specifications

Table 101. IMA Capsule Filling Apparatus Sales (Units), Revenue (\$ Million), Price (US\$/Unit) and Gross Margin (2018-2023)

Table 102. IMA Main Business

Table 103. IMA Latest Developments

Table 104. ACG Worldwide Basic Information, Capsule Filling Apparatus Manufacturing Base, Sales Area and Its Competitors

Table 105. ACG Worldwide Capsule Filling Apparatus Product Portfolios and Specifications

Table 106. ACG Worldwide Capsule Filling Apparatus Sales (Units), Revenue (\$

Million), Price (US\$/Unit) and Gross Margin (2018-2023)

Table 107. ACG Worldwide Main Business

Table 108. ACG Worldwide Latest Developments

Table 109. Lonza (Capsugel) Basic Information, Capsule Filling Apparatus

Manufacturing Base, Sales Area and Its Competitors

Table 110. Lonza (Capsugel) Capsule Filling Apparatus Product Portfolios and Specifications

Table 111. Lonza (Capsugel) Capsule Filling Apparatus Sales (Units), Revenue (\$

Million), Price (US\$/Unit) and Gross Margin (2018-2023)

Table 112. Lonza (Capsugel) Main Business

Table 113. Lonza (Capsugel) Latest Developments

Table 114. Anchor Mark Basic Information, Capsule Filling Apparatus Manufacturing

Base, Sales Area and Its Competitors

Table 115. Anchor Mark Capsule Filling Apparatus Product Portfolios and Specifications

Table 116. Anchor Mark Capsule Filling Apparatus Sales (Units), Revenue (\$ Million),

Price (US\$/Unit) and Gross Margin (2018-2023)

Table 117. Anchor Mark Main Business

Table 118. Anchor Mark Latest Developments

Table 119. MG2 Basic Information, Capsule Filling Apparatus Manufacturing Base,

Sales Area and Its Competitors

Table 120. MG2 Capsule Filling Apparatus Product Portfolios and Specifications



Table 121. MG2 Capsule Filling Apparatus Sales (Units), Revenue (\$ Million), Price (US\$/Unit) and Gross Margin (2018-2023)

Table 122. MG2 Main Business

Table 123. MG2 Latest Developments

Table 124. Qualicaps Basic Information, Capsule Filling Apparatus Manufacturing Base,

Sales Area and Its Competitors

Table 125. Qualicaps Capsule Filling Apparatus Product Portfolios and Specifications

Table 126. Qualicaps Capsule Filling Apparatus Sales (Units), Revenue (\$ Million),

Price (US\$/Unit) and Gross Margin (2018-2023)

Table 127. Qualicaps Main Business

Table 128. Qualicaps Latest Developments

Table 129. Chin Yi Machinery Basic Information, Capsule Filling Apparatus

Manufacturing Base, Sales Area and Its Competitors

Table 130. Chin Yi Machinery Capsule Filling Apparatus Product Portfolios and Specifications

Table 131. Chin Yi Machinery Capsule Filling Apparatus Sales (Units), Revenue (\$

Million), Price (US\$/Unit) and Gross Margin (2018-2023)

Table 132. Chin Yi Machinery Main Business

Table 133. Chin Yi Machinery Latest Developments

Table 134. Feton Basic Information, Capsule Filling Apparatus Manufacturing Base,

Sales Area and Its Competitors

Table 135. Feton Capsule Filling Apparatus Product Portfolios and Specifications

Table 136. Feton Capsule Filling Apparatus Sales (Units), Revenue (\$ Million), Price

(US\$/Unit) and Gross Margin (2018-2023)

Table 137. Feton Main Business

Table 138. Feton Latest Developments

Table 139. Fette Compacting Basic Information, Capsule Filling Apparatus

Manufacturing Base, Sales Area and Its Competitors

Table 140. Fette Compacting Capsule Filling Apparatus Product Portfolios and Specifications

Table 141. Fette Compacting Capsule Filling Apparatus Sales (Units), Revenue (\$

Million), Price (US\$/Unit) and Gross Margin (2018-2023)

Table 142. Fette Compacting Main Business

Table 143. Fette Compacting Latest Developments

Table 144. Karnavati Engineering Basic Information, Capsule Filling Apparatus

Manufacturing Base, Sales Area and Its Competitors

Table 145. Karnavati Engineering Capsule Filling Apparatus Product Portfolios and Specifications

Table 146. Karnavati Engineering Capsule Filling Apparatus Sales (Units), Revenue (\$



Million), Price (US\$/Unit) and Gross Margin (2018-2023)

Table 147. Karnavati Engineering Main Business

Table 148. Karnavati Engineering Latest Developments

Table 149. Harro H?fliger Basic Information, Capsule Filling Apparatus Manufacturing

Base, Sales Area and Its Competitors

Table 150. Harro H?fliger Capsule Filling Apparatus Product Portfolios and Specifications

Table 151. Harro H?fliger Capsule Filling Apparatus Sales (Units), Revenue (\$ Million),

Price (US\$/Unit) and Gross Margin (2018-2023)

Table 152. Harro H?fliger Main Business

Table 153. Harro H?fliger Latest Developments

Table 154. Beijing Hanlin Hangyu Technology Development Basic Information, Capsule

Filling Apparatus Manufacturing Base, Sales Area and Its Competitors

Table 155. Beijing Hanlin Hangyu Technology Development Capsule Filling Apparatus Product Portfolios and Specifications

Table 156. Beijing Hanlin Hangyu Technology Development Capsule Filling Apparatus

Sales (Units), Revenue (\$ Million), Price (US\$/Unit) and Gross Margin (2018-2023)

Table 157. Beijing Hanlin Hangyu Technology Development Main Business

Table 158. Beijing Hanlin Hangyu Technology Development Latest Developments

Table 159. Zhejiang Fuchang Machinery Basic Information, Capsule Filling Apparatus Manufacturing Base, Sales Area and Its Competitors

Table 160. Zhejiang Fuchang Machinery Capsule Filling Apparatus Product Portfolios and Specifications

Table 161. Zhejiang Fuchang Machinery Capsule Filling Apparatus Sales (Units),

Revenue (\$ Million), Price (US\$/Unit) and Gross Margin (2018-2023)

Table 162. Zhejiang Fuchang Machinery Main Business

Table 163. Zhejiang Fuchang Machinery Latest Developments

Table 164. Adinath International Basic Information, Capsule Filling Apparatus

Manufacturing Base, Sales Area and Its Competitors

Table 165. Adinath International Capsule Filling Apparatus Product Portfolios and Specifications

Table 166. Adinath International Capsule Filling Apparatus Sales (Units), Revenue (\$

Million), Price (US\$/Unit) and Gross Margin (2018-2023)

Table 167. Adinath International Main Business

Table 168. Adinath International Latest Developments



# **List Of Figures**

#### **LIST OF FIGURES**

- Figure 1. Picture of Capsule Filling Apparatus
- Figure 2. Capsule Filling Apparatus Report Years Considered
- Figure 3. Research Objectives
- Figure 4. Research Methodology
- Figure 5. Research Process and Data Source
- Figure 6. Global Capsule Filling Apparatus Sales Growth Rate 2018-2029 (Units)
- Figure 7. Global Capsule Filling Apparatus Revenue Growth Rate 2018-2029 (\$ Millions)
- Figure 8. Capsule Filling Apparatus Sales by Region (2018, 2022 & 2029) & (\$ Millions)
- Figure 9. Product Picture of Automatic
- Figure 10. Product Picture of Semi-Automatic
- Figure 11. Product Picture of Manual
- Figure 12. Global Capsule Filling Apparatus Sales Market Share by Type in 2022
- Figure 13. Global Capsule Filling Apparatus Revenue Market Share by Type (2018-2023)
- Figure 14. Capsule Filling Apparatus Consumed in Pharmaceutical
- Figure 15. Global Capsule Filling Apparatus Market: Pharmaceutical (2018-2023) & (Units)
- Figure 16. Capsule Filling Apparatus Consumed in Biotechnology
- Figure 17. Global Capsule Filling Apparatus Market: Biotechnology (2018-2023) & (Units)
- Figure 18. Global Capsule Filling Apparatus Sales Market Share by Application (2022)
- Figure 19. Global Capsule Filling Apparatus Revenue Market Share by Application in 2022
- Figure 20. Capsule Filling Apparatus Sales Market by Company in 2022 (Units)
- Figure 21. Global Capsule Filling Apparatus Sales Market Share by Company in 2022
- Figure 22. Capsule Filling Apparatus Revenue Market by Company in 2022 (\$ Million)
- Figure 23. Global Capsule Filling Apparatus Revenue Market Share by Company in 2022
- Figure 24. Global Capsule Filling Apparatus Sales Market Share by Geographic Region (2018-2023)
- Figure 25. Global Capsule Filling Apparatus Revenue Market Share by Geographic Region in 2022
- Figure 26. Americas Capsule Filling Apparatus Sales 2018-2023 (Units)
- Figure 27. Americas Capsule Filling Apparatus Revenue 2018-2023 (\$ Millions)



- Figure 28. APAC Capsule Filling Apparatus Sales 2018-2023 (Units)
- Figure 29. APAC Capsule Filling Apparatus Revenue 2018-2023 (\$ Millions)
- Figure 30. Europe Capsule Filling Apparatus Sales 2018-2023 (Units)
- Figure 31. Europe Capsule Filling Apparatus Revenue 2018-2023 (\$ Millions)
- Figure 32. Middle East & Africa Capsule Filling Apparatus Sales 2018-2023 (Units)
- Figure 33. Middle East & Africa Capsule Filling Apparatus Revenue 2018-2023 (\$ Millions)
- Figure 34. Americas Capsule Filling Apparatus Sales Market Share by Country in 2022
- Figure 35. Americas Capsule Filling Apparatus Revenue Market Share by Country in 2022
- Figure 36. Americas Capsule Filling Apparatus Sales Market Share by Type (2018-2023)
- Figure 37. Americas Capsule Filling Apparatus Sales Market Share by Application (2018-2023)
- Figure 38. United States Capsule Filling Apparatus Revenue Growth 2018-2023 (\$ Millions)
- Figure 39. Canada Capsule Filling Apparatus Revenue Growth 2018-2023 (\$ Millions)
- Figure 40. Mexico Capsule Filling Apparatus Revenue Growth 2018-2023 (\$ Millions)
- Figure 41. Brazil Capsule Filling Apparatus Revenue Growth 2018-2023 (\$ Millions)
- Figure 42. APAC Capsule Filling Apparatus Sales Market Share by Region in 2022
- Figure 43. APAC Capsule Filling Apparatus Revenue Market Share by Regions in 2022.
- Figure 44. APAC Capsule Filling Apparatus Sales Market Share by Type (2018-2023)
- Figure 45. APAC Capsule Filling Apparatus Sales Market Share by Application (2018-2023)
- Figure 46. China Capsule Filling Apparatus Revenue Growth 2018-2023 (\$ Millions)
- Figure 47. Japan Capsule Filling Apparatus Revenue Growth 2018-2023 (\$ Millions)
- Figure 48. South Korea Capsule Filling Apparatus Revenue Growth 2018-2023 (\$ Millions)
- Figure 49. Southeast Asia Capsule Filling Apparatus Revenue Growth 2018-2023 (\$ Millions)
- Figure 50. India Capsule Filling Apparatus Revenue Growth 2018-2023 (\$ Millions)
- Figure 51. Australia Capsule Filling Apparatus Revenue Growth 2018-2023 (\$ Millions)
- Figure 52. China Taiwan Capsule Filling Apparatus Revenue Growth 2018-2023 (\$ Millions)
- Figure 53. Europe Capsule Filling Apparatus Sales Market Share by Country in 2022
- Figure 54. Europe Capsule Filling Apparatus Revenue Market Share by Country in 2022
- Figure 55. Europe Capsule Filling Apparatus Sales Market Share by Type (2018-2023)
- Figure 56. Europe Capsule Filling Apparatus Sales Market Share by Application (2018-2023)



- Figure 57. Germany Capsule Filling Apparatus Revenue Growth 2018-2023 (\$ Millions)
- Figure 58. France Capsule Filling Apparatus Revenue Growth 2018-2023 (\$ Millions)
- Figure 59. UK Capsule Filling Apparatus Revenue Growth 2018-2023 (\$ Millions)
- Figure 60. Italy Capsule Filling Apparatus Revenue Growth 2018-2023 (\$ Millions)
- Figure 61. Russia Capsule Filling Apparatus Revenue Growth 2018-2023 (\$ Millions)
- Figure 62. Middle East & Africa Capsule Filling Apparatus Sales Market Share by Country in 2022
- Figure 63. Middle East & Africa Capsule Filling Apparatus Revenue Market Share by Country in 2022
- Figure 64. Middle East & Africa Capsule Filling Apparatus Sales Market Share by Type (2018-2023)
- Figure 65. Middle East & Africa Capsule Filling Apparatus Sales Market Share by Application (2018-2023)
- Figure 66. Egypt Capsule Filling Apparatus Revenue Growth 2018-2023 (\$ Millions)
- Figure 67. South Africa Capsule Filling Apparatus Revenue Growth 2018-2023 (\$ Millions)
- Figure 68. Israel Capsule Filling Apparatus Revenue Growth 2018-2023 (\$ Millions)
- Figure 69. Turkey Capsule Filling Apparatus Revenue Growth 2018-2023 (\$ Millions)
- Figure 70. GCC Country Capsule Filling Apparatus Revenue Growth 2018-2023 (\$ Millions)
- Figure 71. Manufacturing Cost Structure Analysis of Capsule Filling Apparatus in 2022
- Figure 72. Manufacturing Process Analysis of Capsule Filling Apparatus
- Figure 73. Industry Chain Structure of Capsule Filling Apparatus
- Figure 74. Channels of Distribution
- Figure 75. Global Capsule Filling Apparatus Sales Market Forecast by Region (2024-2029)
- Figure 76. Global Capsule Filling Apparatus Revenue Market Share Forecast by Region (2024-2029)
- Figure 77. Global Capsule Filling Apparatus Sales Market Share Forecast by Type (2024-2029)
- Figure 78. Global Capsule Filling Apparatus Revenue Market Share Forecast by Type (2024-2029)
- Figure 79. Global Capsule Filling Apparatus Sales Market Share Forecast by Application (2024-2029)
- Figure 80. Global Capsule Filling Apparatus Revenue Market Share Forecast by Application (2024-2029)



#### I would like to order

Product name: Global Capsule Filling Apparatus Market Growth 2023-2029

Product link: https://marketpublishers.com/r/G6832316F010EN.html

Price: US\$ 3,660.00 (Single User License / Electronic Delivery)

If you want to order Corporate License or Hard Copy, please, contact our Customer

Service:

info@marketpublishers.com

# **Payment**

To pay by Credit Card (Visa, MasterCard, American Express, PayPal), please, click button on product page <a href="https://marketpublishers.com/r/G6832316F010EN.html">https://marketpublishers.com/r/G6832316F010EN.html</a>

To pay by Wire Transfer, please, fill in your contact details in the form below:

First name:	
Last name:	
Email:	
Company:	
Address:	
City:	
Zip code:	
Country:	
Tel:	
Fax:	
Your message:	
	**All fields are required
	Custumer signature

Please, note that by ordering from marketpublishers.com you are agreeing to our Terms & Conditions at <a href="https://marketpublishers.com/docs/terms.html">https://marketpublishers.com/docs/terms.html</a>

To place an order via fax simply print this form, fill in the information below and fax the completed form to +44 20 7900 3970