

Global Capacitor Market Growth 2024-2030

https://marketpublishers.com/r/GA218E7956A6EN.html

Date: February 2024

Pages: 147

Price: US\$ 3,660.00 (Single User License)

ID: GA218E7956A6EN

Abstracts

The report requires updating with new data and is sent in 48 hours after order is placed.

According to our LPI (LP Information) latest study, the global Capacitor market size was valued at US\$ 23460 million in 2023. With growing demand in downstream market, the Capacitor is forecast to a readjusted size of US\$ 29330 million by 2030 with a CAGR of 3.2% during review period.

The research report highlights the growth potential of the global Capacitor market. Capacitor are expected to show stable growth in the future market. However, product differentiation, reducing costs, and supply chain optimization remain crucial for the widespread adoption of Capacitor. Market players need to invest in research and development, forge strategic partnerships, and align their offerings with evolving consumer preferences to capitalize on the immense opportunities presented by the Capacitor market.

The Capacitor market, which involves the production and use of capacitors in various electronic and electrical applications, is influenced by several drivers and restrictions. These factors impact the growth and development of the market. Here are some key drivers and restrictions affecting the Capacitor market:

Drivers:

Electronics Industry: The rapid growth of the electronics industry, including smartphones, computers, and consumer electronics, drives the demand for capacitors used in electronic circuits.

Energy Storage: Capacitors play a crucial role in energy storage and management, supporting applications like renewable energy systems, electric vehicles, and power



electronics.

Miniaturization: The trend toward smaller and more compact electronic devices requires miniaturized capacitors, driving innovation and demand in the market.

Connectivity and IoT: The expansion of the Internet of Things (IoT) and the need for wireless communication devices increase the demand for capacitors in IoT sensors and connectivity solutions.

Automotive Electronics: The automotive industry relies on capacitors for various applications, including engine control units, safety systems, and infotainment systems, which are becoming more prevalent in vehicles.

Green Energy: Capacitors are used in renewable energy systems like wind turbines and solar inverters, supporting the growth of green energy technologies.

Technological Advancements: Ongoing technological advancements in capacitor materials and designs enhance their performance and capabilities, driving market growth.

High-Frequency Applications: Capacitors are essential in high-frequency applications, such as RF (radio frequency) and microwave devices, used in telecommunications and aerospace.

Restrictions:

Price Volatility: Fluctuations in the prices of raw materials, such as tantalum or aluminum, can impact capacitor production costs and pricing.

Supply Chain Disruptions: Disruptions in the supply chain, including shortages of raw materials or manufacturing components, can affect capacitor availability.

Regulatory Compliance: Compliance with environmental and safety regulations, such as RoHS (Restriction of Hazardous Substances) and REACH (Registration, Evaluation, Authorization, and Restriction of Chemicals), can be complex and costly for capacitor manufacturers.

Global Economic Conditions: Economic downturns or recessions can affect demand for electronic devices and, consequently, capacitor sales.



Technological Challenges: Developing advanced capacitor technologies, such as higher energy density or faster charging, can pose technical challenges and limitations.

Environmental Impact: Environmental concerns about the disposal of electronic waste, including capacitors, may lead to stricter regulations and recycling requirements.

Competitive Market: The capacitor market is highly competitive, with numerous manufacturers worldwide, leading to price pressures and the need for innovation.

Alternative Technologies: Advancements in alternative energy storage technologies, like batteries and supercapacitors, may pose competition to traditional capacitors in certain applications.

Despite these restrictions, the Capacitor market is expected to continue growing as electronic devices become more integrated into daily life and as emerging technologies like 5G, electric vehicles, and renewable energy systems drive demand for capacitors with specific performance characteristics. Addressing concerns related to price volatility, supply chain resilience, and environmental impact, as well as staying at the forefront of technological advancements, will be essential for the sustained growth of this market.

Key Features:

The report on Capacitor market reflects various aspects and provide valuable insights into the industry.

Market Size and Growth: The research report provide an overview of the current size and growth of the Capacitor market. It may include historical data, market segmentation by Type (e.g., Ceramic Capacitor, Film Capacitor), and regional breakdowns.

Market Drivers and Challenges: The report can identify and analyse the factors driving the growth of the Capacitor market, such as government regulations, environmental concerns, technological advancements, and changing consumer preferences. It can also highlight the challenges faced by the industry, including infrastructure limitations, range anxiety, and high upfront costs.

Competitive Landscape: The research report provides analysis of the competitive landscape within the Capacitor market. It includes profiles of key players, their market share, strategies, and product offerings. The report can also highlight emerging players



and their potential impact on the market.

Technological Developments: The research report can delve into the latest technological developments in the Capacitor industry. This include advancements in Capacitor technology, Capacitor new entrants, Capacitor new investment, and other innovations that are shaping the future of Capacitor.

Downstream Procumbent Preference: The report can shed light on customer procumbent behaviour and adoption trends in the Capacitor market. It includes factors influencing customer ' purchasing decisions, preferences for Capacitor product.

Government Policies and Incentives: The research report analyse the impact of government policies and incentives on the Capacitor market. This may include an assessment of regulatory frameworks, subsidies, tax incentives, and other measures aimed at promoting Capacitor market. The report also evaluates the effectiveness of these policies in driving market growth.

Environmental Impact and Sustainability: The research report assess the environmental impact and sustainability aspects of the Capacitor market.

Market Forecasts and Future Outlook: Based on the analysis conducted, the research report provide market forecasts and outlook for the Capacitor industry. This includes projections of market size, growth rates, regional trends, and predictions on technological advancements and policy developments.

Recommendations and Opportunities: The report conclude with recommendations for industry stakeholders, policymakers, and investors. It highlights potential opportunities for market players to capitalize on emerging trends, overcome challenges, and contribute to the growth and development of the Capacitor market.

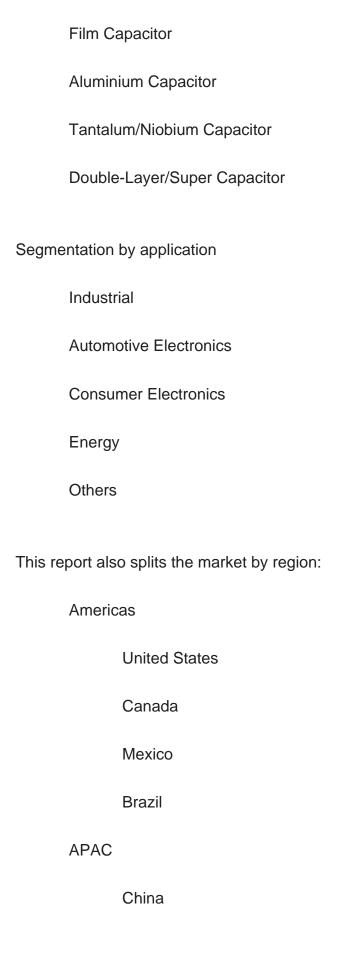
Market Segmentation:

Capacitor market is split by Type and by Application. For the period 2019-2030, the growth among segments provides accurate calculations and forecasts for consumption value by Type, and by Application in terms of volume and value.

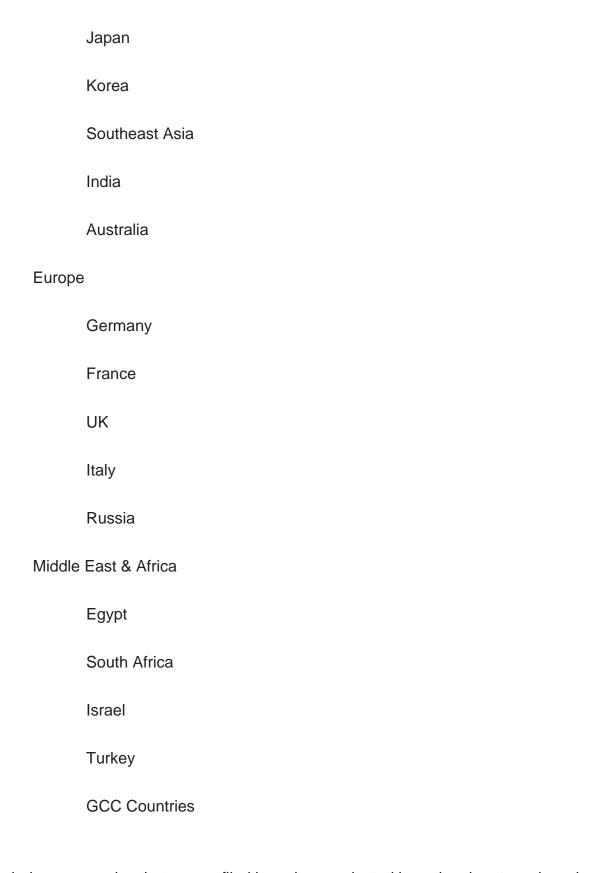
Segmentation by type

Ceramic Capacitor







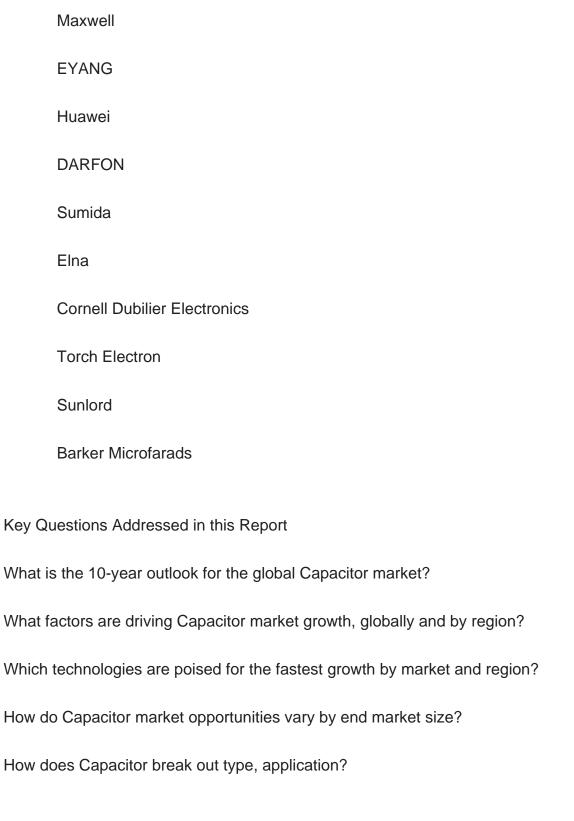


The below companies that are profiled have been selected based on inputs gathered from primary experts and analyzing the company's coverage, product portfolio, its market penetration.



Murata
KYOCERA
TDK
Samsung Electro
Taiyo yuden
Nippon Chemi-Con Corporation
Panasonic
Nichicon
Rubycon Corp
Kemet
Yageo
Vishay
HOLY STONE
Aihua
Walsin
Jianghai
Lelon Electronics Corp
CapXon
Su'scon
FengHua







Contents

1 SCOPE OF THE REPORT

- 1.1 Market Introduction
- 1.2 Years Considered
- 1.3 Research Objectives
- 1.4 Market Research Methodology
- 1.5 Research Process and Data Source
- 1.6 Economic Indicators
- 1.7 Currency Considered
- 1.8 Market Estimation Caveats

2 EXECUTIVE SUMMARY

- 2.1 World Market Overview
 - 2.1.1 Global Capacitor Annual Sales 2019-2030
- 2.1.2 World Current & Future Analysis for Capacitor by Geographic Region, 2019, 2023 & 2030
- 2.1.3 World Current & Future Analysis for Capacitor by Country/Region, 2019, 2023 & 2030
- 2.2 Capacitor Segment by Type
 - 2.2.1 Ceramic Capacitor
 - 2.2.2 Film Capacitor
 - 2.2.3 Aluminium Capacitor
 - 2.2.4 Tantalum/Niobium Capacitor
 - 2.2.5 Double-Layer/Super Capacitor
- 2.3 Capacitor Sales by Type
 - 2.3.1 Global Capacitor Sales Market Share by Type (2019-2024)
 - 2.3.2 Global Capacitor Revenue and Market Share by Type (2019-2024)
 - 2.3.3 Global Capacitor Sale Price by Type (2019-2024)
- 2.4 Capacitor Segment by Application
 - 2.4.1 Industrial
 - 2.4.2 Automotive Electronics
 - 2.4.3 Consumer Electronics
 - 2.4.4 Energy
 - 2.4.5 Others
- 2.5 Capacitor Sales by Application
 - 2.5.1 Global Capacitor Sale Market Share by Application (2019-2024)



- 2.5.2 Global Capacitor Revenue and Market Share by Application (2019-2024)
- 2.5.3 Global Capacitor Sale Price by Application (2019-2024)

3 GLOBAL CAPACITOR BY COMPANY

- 3.1 Global Capacitor Breakdown Data by Company
 - 3.1.1 Global Capacitor Annual Sales by Company (2019-2024)
 - 3.1.2 Global Capacitor Sales Market Share by Company (2019-2024)
- 3.2 Global Capacitor Annual Revenue by Company (2019-2024)
 - 3.2.1 Global Capacitor Revenue by Company (2019-2024)
 - 3.2.2 Global Capacitor Revenue Market Share by Company (2019-2024)
- 3.3 Global Capacitor Sale Price by Company
- 3.4 Key Manufacturers Capacitor Producing Area Distribution, Sales Area, Product Type
 - 3.4.1 Key Manufacturers Capacitor Product Location Distribution
 - 3.4.2 Players Capacitor Products Offered
- 3.5 Market Concentration Rate Analysis
 - 3.5.1 Competition Landscape Analysis
 - 3.5.2 Concentration Ratio (CR3, CR5 and CR10) & (2019-2024)
- 3.6 New Products and Potential Entrants
- 3.7 Mergers & Acquisitions, Expansion

4 WORLD HISTORIC REVIEW FOR CAPACITOR BY GEOGRAPHIC REGION

- 4.1 World Historic Capacitor Market Size by Geographic Region (2019-2024)
 - 4.1.1 Global Capacitor Annual Sales by Geographic Region (2019-2024)
 - 4.1.2 Global Capacitor Annual Revenue by Geographic Region (2019-2024)
- 4.2 World Historic Capacitor Market Size by Country/Region (2019-2024)
 - 4.2.1 Global Capacitor Annual Sales by Country/Region (2019-2024)
 - 4.2.2 Global Capacitor Annual Revenue by Country/Region (2019-2024)
- 4.3 Americas Capacitor Sales Growth
- 4.4 APAC Capacitor Sales Growth
- 4.5 Europe Capacitor Sales Growth
- 4.6 Middle East & Africa Capacitor Sales Growth

5 AMERICAS

- 5.1 Americas Capacitor Sales by Country
 - 5.1.1 Americas Capacitor Sales by Country (2019-2024)



- 5.1.2 Americas Capacitor Revenue by Country (2019-2024)
- 5.2 Americas Capacitor Sales by Type
- 5.3 Americas Capacitor Sales by Application
- 5.4 United States
- 5.5 Canada
- 5.6 Mexico
- 5.7 Brazil

6 APAC

- 6.1 APAC Capacitor Sales by Region
 - 6.1.1 APAC Capacitor Sales by Region (2019-2024)
 - 6.1.2 APAC Capacitor Revenue by Region (2019-2024)
- 6.2 APAC Capacitor Sales by Type
- 6.3 APAC Capacitor Sales by Application
- 6.4 China
- 6.5 Japan
- 6.6 South Korea
- 6.7 Southeast Asia
- 6.8 India
- 6.9 Australia
- 6.10 China Taiwan

7 EUROPE

- 7.1 Europe Capacitor by Country
 - 7.1.1 Europe Capacitor Sales by Country (2019-2024)
 - 7.1.2 Europe Capacitor Revenue by Country (2019-2024)
- 7.2 Europe Capacitor Sales by Type
- 7.3 Europe Capacitor Sales by Application
- 7.4 Germany
- 7.5 France
- 7.6 UK
- 7.7 Italy
- 7.8 Russia

8 MIDDLE EAST & AFRICA

8.1 Middle East & Africa Capacitor by Country



- 8.1.1 Middle East & Africa Capacitor Sales by Country (2019-2024)
- 8.1.2 Middle East & Africa Capacitor Revenue by Country (2019-2024)
- 8.2 Middle East & Africa Capacitor Sales by Type
- 8.3 Middle East & Africa Capacitor Sales by Application
- 8.4 Egypt
- 8.5 South Africa
- 8.6 Israel
- 8.7 Turkey
- 8.8 GCC Countries

9 MARKET DRIVERS, CHALLENGES AND TRENDS

- 9.1 Market Drivers & Growth Opportunities
- 9.2 Market Challenges & Risks
- 9.3 Industry Trends

10 MANUFACTURING COST STRUCTURE ANALYSIS

- 10.1 Raw Material and Suppliers
- 10.2 Manufacturing Cost Structure Analysis of Capacitor
- 10.3 Manufacturing Process Analysis of Capacitor
- 10.4 Industry Chain Structure of Capacitor

11 MARKETING, DISTRIBUTORS AND CUSTOMER

- 11.1 Sales Channel
 - 11.1.1 Direct Channels
 - 11.1.2 Indirect Channels
- 11.2 Capacitor Distributors
- 11.3 Capacitor Customer

12 WORLD FORECAST REVIEW FOR CAPACITOR BY GEOGRAPHIC REGION

- 12.1 Global Capacitor Market Size Forecast by Region
 - 12.1.1 Global Capacitor Forecast by Region (2025-2030)
 - 12.1.2 Global Capacitor Annual Revenue Forecast by Region (2025-2030)
- 12.2 Americas Forecast by Country
- 12.3 APAC Forecast by Region
- 12.4 Europe Forecast by Country



- 12.5 Middle East & Africa Forecast by Country
- 12.6 Global Capacitor Forecast by Type
- 12.7 Global Capacitor Forecast by Application

13 KEY PLAYERS ANALYSIS

- 13.1 Murata
- 13.1.1 Murata Company Information
- 13.1.2 Murata Capacitor Product Portfolios and Specifications
- 13.1.3 Murata Capacitor Sales, Revenue, Price and Gross Margin (2019-2024)
- 13.1.4 Murata Main Business Overview
- 13.1.5 Murata Latest Developments
- 13.2 KYOCERA
 - 13.2.1 KYOCERA Company Information
 - 13.2.2 KYOCERA Capacitor Product Portfolios and Specifications
 - 13.2.3 KYOCERA Capacitor Sales, Revenue, Price and Gross Margin (2019-2024)
 - 13.2.4 KYOCERA Main Business Overview
 - 13.2.5 KYOCERA Latest Developments
- 13.3 TDK
 - 13.3.1 TDK Company Information
 - 13.3.2 TDK Capacitor Product Portfolios and Specifications
 - 13.3.3 TDK Capacitor Sales, Revenue, Price and Gross Margin (2019-2024)
 - 13.3.4 TDK Main Business Overview
 - 13.3.5 TDK Latest Developments
- 13.4 Samsung Electro
 - 13.4.1 Samsung Electro Company Information
 - 13.4.2 Samsung Electro Capacitor Product Portfolios and Specifications
- 13.4.3 Samsung Electro Capacitor Sales, Revenue, Price and Gross Margin (2019-2024)
 - 13.4.4 Samsung Electro Main Business Overview
 - 13.4.5 Samsung Electro Latest Developments
- 13.5 Taiyo yuden
 - 13.5.1 Taiyo yuden Company Information
 - 13.5.2 Taiyo yuden Capacitor Product Portfolios and Specifications
 - 13.5.3 Taiyo yuden Capacitor Sales, Revenue, Price and Gross Margin (2019-2024)
 - 13.5.4 Taiyo yuden Main Business Overview
 - 13.5.5 Taiyo yuden Latest Developments
- 13.6 Nippon Chemi-Con Corporation
 - 13.6.1 Nippon Chemi-Con Corporation Company Information



- 13.6.2 Nippon Chemi-Con Corporation Capacitor Product Portfolios and Specifications
- 13.6.3 Nippon Chemi-Con Corporation Capacitor Sales, Revenue, Price and Gross Margin (2019-2024)
 - 13.6.4 Nippon Chemi-Con Corporation Main Business Overview
 - 13.6.5 Nippon Chemi-Con Corporation Latest Developments
- 13.7 Panasonic
 - 13.7.1 Panasonic Company Information
 - 13.7.2 Panasonic Capacitor Product Portfolios and Specifications
 - 13.7.3 Panasonic Capacitor Sales, Revenue, Price and Gross Margin (2019-2024)
 - 13.7.4 Panasonic Main Business Overview
 - 13.7.5 Panasonic Latest Developments
- 13.8 Nichicon
 - 13.8.1 Nichicon Company Information
- 13.8.2 Nichicon Capacitor Product Portfolios and Specifications
- 13.8.3 Nichicon Capacitor Sales, Revenue, Price and Gross Margin (2019-2024)
- 13.8.4 Nichicon Main Business Overview
- 13.8.5 Nichicon Latest Developments
- 13.9 Rubycon Corp
 - 13.9.1 Rubycon Corp Company Information
 - 13.9.2 Rubycon Corp Capacitor Product Portfolios and Specifications
 - 13.9.3 Rubycon Corp Capacitor Sales, Revenue, Price and Gross Margin (2019-2024)
 - 13.9.4 Rubycon Corp Main Business Overview
 - 13.9.5 Rubycon Corp Latest Developments
- 13.10 Kemet
 - 13.10.1 Kemet Company Information
 - 13.10.2 Kemet Capacitor Product Portfolios and Specifications
 - 13.10.3 Kemet Capacitor Sales, Revenue, Price and Gross Margin (2019-2024)
 - 13.10.4 Kemet Main Business Overview
 - 13.10.5 Kemet Latest Developments
- 13.11 Yageo
 - 13.11.1 Yageo Company Information
 - 13.11.2 Yageo Capacitor Product Portfolios and Specifications
 - 13.11.3 Yageo Capacitor Sales, Revenue, Price and Gross Margin (2019-2024)
 - 13.11.4 Yageo Main Business Overview
 - 13.11.5 Yageo Latest Developments
- 13.12 Vishay
 - 13.12.1 Vishay Company Information
 - 13.12.2 Vishay Capacitor Product Portfolios and Specifications
 - 13.12.3 Vishay Capacitor Sales, Revenue, Price and Gross Margin (2019-2024)



- 13.12.4 Vishay Main Business Overview
- 13.12.5 Vishay Latest Developments
- 13.13 HOLY STONE
 - 13.13.1 HOLY STONE Company Information
 - 13.13.2 HOLY STONE Capacitor Product Portfolios and Specifications
- 13.13.3 HOLY STONE Capacitor Sales, Revenue, Price and Gross Margin (2019-2024)
 - 13.13.4 HOLY STONE Main Business Overview
 - 13.13.5 HOLY STONE Latest Developments
- 13.14 Aihua
 - 13.14.1 Aihua Company Information
 - 13.14.2 Aihua Capacitor Product Portfolios and Specifications
- 13.14.3 Aihua Capacitor Sales, Revenue, Price and Gross Margin (2019-2024)
- 13.14.4 Aihua Main Business Overview
- 13.14.5 Aihua Latest Developments
- 13.15 Walsin
 - 13.15.1 Walsin Company Information
 - 13.15.2 Walsin Capacitor Product Portfolios and Specifications
 - 13.15.3 Walsin Capacitor Sales, Revenue, Price and Gross Margin (2019-2024)
 - 13.15.4 Walsin Main Business Overview
- 13.15.5 Walsin Latest Developments
- 13.16 Jianghai
 - 13.16.1 Jianghai Company Information
 - 13.16.2 Jianghai Capacitor Product Portfolios and Specifications
 - 13.16.3 Jianghai Capacitor Sales, Revenue, Price and Gross Margin (2019-2024)
 - 13.16.4 Jianghai Main Business Overview
 - 13.16.5 Jianghai Latest Developments
- 13.17 Lelon Electronics Corp
 - 13.17.1 Lelon Electronics Corp Company Information
 - 13.17.2 Lelon Electronics Corp Capacitor Product Portfolios and Specifications
- 13.17.3 Lelon Electronics Corp Capacitor Sales, Revenue, Price and Gross Margin (2019-2024)
- 13.17.4 Lelon Electronics Corp Main Business Overview
- 13.17.5 Lelon Electronics Corp Latest Developments
- 13.18 CapXon
 - 13.18.1 CapXon Company Information
 - 13.18.2 CapXon Capacitor Product Portfolios and Specifications
 - 13.18.3 CapXon Capacitor Sales, Revenue, Price and Gross Margin (2019-2024)
 - 13.18.4 CapXon Main Business Overview



13.18.5 CapXon Latest Developments

13.19 Su'scon

- 13.19.1 Su'scon Company Information
- 13.19.2 Su'scon Capacitor Product Portfolios and Specifications
- 13.19.3 Su'scon Capacitor Sales, Revenue, Price and Gross Margin (2019-2024)
- 13.19.4 Su'scon Main Business Overview
- 13.19.5 Su'scon Latest Developments

13.20 FengHua

- 13.20.1 FengHua Company Information
- 13.20.2 FengHua Capacitor Product Portfolios and Specifications
- 13.20.3 FengHua Capacitor Sales, Revenue, Price and Gross Margin (2019-2024)
- 13.20.4 FengHua Main Business Overview
- 13.20.5 FengHua Latest Developments

13.21 Maxwell

- 13.21.1 Maxwell Company Information
- 13.21.2 Maxwell Capacitor Product Portfolios and Specifications
- 13.21.3 Maxwell Capacitor Sales, Revenue, Price and Gross Margin (2019-2024)
- 13.21.4 Maxwell Main Business Overview
- 13.21.5 Maxwell Latest Developments

13.22 **EYANG**

- 13.22.1 EYANG Company Information
- 13.22.2 EYANG Capacitor Product Portfolios and Specifications
- 13.22.3 EYANG Capacitor Sales, Revenue, Price and Gross Margin (2019-2024)
- 13.22.4 EYANG Main Business Overview
- 13.22.5 EYANG Latest Developments

13.23 Huawei

- 13.23.1 Huawei Company Information
- 13.23.2 Huawei Capacitor Product Portfolios and Specifications
- 13.23.3 Huawei Capacitor Sales, Revenue, Price and Gross Margin (2019-2024)
- 13.23.4 Huawei Main Business Overview
- 13.23.5 Huawei Latest Developments

13.24 DARFON

- 13.24.1 DARFON Company Information
- 13.24.2 DARFON Capacitor Product Portfolios and Specifications
- 13.24.3 DARFON Capacitor Sales, Revenue, Price and Gross Margin (2019-2024)
- 13.24.4 DARFON Main Business Overview
- 13.24.5 DARFON Latest Developments

13.25 Sumida

13.25.1 Sumida Company Information



- 13.25.2 Sumida Capacitor Product Portfolios and Specifications
- 13.25.3 Sumida Capacitor Sales, Revenue, Price and Gross Margin (2019-2024)
- 13.25.4 Sumida Main Business Overview
- 13.25.5 Sumida Latest Developments
- 13.26 Elna
 - 13.26.1 Elna Company Information
 - 13.26.2 Elna Capacitor Product Portfolios and Specifications
 - 13.26.3 Elna Capacitor Sales, Revenue, Price and Gross Margin (2019-2024)
 - 13.26.4 Elna Main Business Overview
 - 13.26.5 Elna Latest Developments
- 13.27 Cornell Dubilier Electronics
- 13.27.1 Cornell Dubilier Electronics Company Information
- 13.27.2 Cornell Dubilier Electronics Capacitor Product Portfolios and Specifications
- 13.27.3 Cornell Dubilier Electronics Capacitor Sales, Revenue, Price and Gross Margin (2019-2024)
 - 13.27.4 Cornell Dubilier Electronics Main Business Overview
 - 13.27.5 Cornell Dubilier Electronics Latest Developments
- 13.28 Torch Electron
 - 13.28.1 Torch Electron Company Information
 - 13.28.2 Torch Electron Capacitor Product Portfolios and Specifications
- 13.28.3 Torch Electron Capacitor Sales, Revenue, Price and Gross Margin (2019-2024)
 - 13.28.4 Torch Electron Main Business Overview
 - 13.28.5 Torch Electron Latest Developments
- 13.29 Sunlord
 - 13.29.1 Sunlord Company Information
 - 13.29.2 Sunlord Capacitor Product Portfolios and Specifications
 - 13.29.3 Sunlord Capacitor Sales, Revenue, Price and Gross Margin (2019-2024)
 - 13.29.4 Sunlord Main Business Overview
- 13.29.5 Sunlord Latest Developments
- 13.30 Barker Microfarads
 - 13.30.1 Barker Microfarads Company Information
 - 13.30.2 Barker Microfarads Capacitor Product Portfolios and Specifications
- 13.30.3 Barker Microfarads Capacitor Sales, Revenue, Price and Gross Margin (2019-2024)
 - 13.30.4 Barker Microfarads Main Business Overview
 - 13.30.5 Barker Microfarads Latest Developments

14 RESEARCH FINDINGS AND CONCLUSION







List Of Tables

LIST OF TABLES

- Table 1. Capacitor Annual Sales CAGR by Geographic Region (2019, 2023 & 2030) & (\$ millions)
- Table 2. Capacitor Annual Sales CAGR by Country/Region (2019, 2023 & 2030) & (\$ millions)
- Table 3. Major Players of Ceramic Capacitor
- Table 4. Major Players of Film Capacitor
- Table 5. Major Players of Aluminium Capacitor
- Table 6. Major Players of Tantalum/Niobium Capacitor
- Table 7. Major Players of Double-Layer/Super Capacitor
- Table 8. Global Capacitor Sales by Type (2019-2024) & (K Units)
- Table 9. Global Capacitor Sales Market Share by Type (2019-2024)
- Table 10. Global Capacitor Revenue by Type (2019-2024) & (\$ million)
- Table 11. Global Capacitor Revenue Market Share by Type (2019-2024)
- Table 12. Global Capacitor Sale Price by Type (2019-2024) & (USD/Unit)
- Table 13. Global Capacitor Sales by Application (2019-2024) & (K Units)
- Table 14. Global Capacitor Sales Market Share by Application (2019-2024)
- Table 15. Global Capacitor Revenue by Application (2019-2024)
- Table 16. Global Capacitor Revenue Market Share by Application (2019-2024)
- Table 17. Global Capacitor Sale Price by Application (2019-2024) & (USD/Unit)
- Table 18. Global Capacitor Sales by Company (2019-2024) & (K Units)
- Table 19. Global Capacitor Sales Market Share by Company (2019-2024)
- Table 20. Global Capacitor Revenue by Company (2019-2024) (\$ Millions)
- Table 21. Global Capacitor Revenue Market Share by Company (2019-2024)
- Table 22. Global Capacitor Sale Price by Company (2019-2024) & (USD/Unit)
- Table 23. Key Manufacturers Capacitor Producing Area Distribution and Sales Area
- Table 24. Players Capacitor Products Offered
- Table 25. Capacitor Concentration Ratio (CR3, CR5 and CR10) & (2019-2024)
- Table 26. New Products and Potential Entrants
- Table 27. Mergers & Acquisitions, Expansion
- Table 28. Global Capacitor Sales by Geographic Region (2019-2024) & (K Units)
- Table 29. Global Capacitor Sales Market Share Geographic Region (2019-2024)
- Table 30. Global Capacitor Revenue by Geographic Region (2019-2024) & (\$ millions)
- Table 31. Global Capacitor Revenue Market Share by Geographic Region (2019-2024)
- Table 32. Global Capacitor Sales by Country/Region (2019-2024) & (K Units)
- Table 33. Global Capacitor Sales Market Share by Country/Region (2019-2024)



- Table 34. Global Capacitor Revenue by Country/Region (2019-2024) & (\$ millions)
- Table 35. Global Capacitor Revenue Market Share by Country/Region (2019-2024)
- Table 36. Americas Capacitor Sales by Country (2019-2024) & (K Units)
- Table 37. Americas Capacitor Sales Market Share by Country (2019-2024)
- Table 38. Americas Capacitor Revenue by Country (2019-2024) & (\$ Millions)
- Table 39. Americas Capacitor Revenue Market Share by Country (2019-2024)
- Table 40. Americas Capacitor Sales by Type (2019-2024) & (K Units)
- Table 41. Americas Capacitor Sales by Application (2019-2024) & (K Units)
- Table 42. APAC Capacitor Sales by Region (2019-2024) & (K Units)
- Table 43. APAC Capacitor Sales Market Share by Region (2019-2024)
- Table 44. APAC Capacitor Revenue by Region (2019-2024) & (\$ Millions)
- Table 45. APAC Capacitor Revenue Market Share by Region (2019-2024)
- Table 46. APAC Capacitor Sales by Type (2019-2024) & (K Units)
- Table 47. APAC Capacitor Sales by Application (2019-2024) & (K Units)
- Table 48. Europe Capacitor Sales by Country (2019-2024) & (K Units)
- Table 49. Europe Capacitor Sales Market Share by Country (2019-2024)
- Table 50. Europe Capacitor Revenue by Country (2019-2024) & (\$ Millions)
- Table 51. Europe Capacitor Revenue Market Share by Country (2019-2024)
- Table 52. Europe Capacitor Sales by Type (2019-2024) & (K Units)
- Table 53. Europe Capacitor Sales by Application (2019-2024) & (K Units)
- Table 54. Middle East & Africa Capacitor Sales by Country (2019-2024) & (K Units)
- Table 55. Middle East & Africa Capacitor Sales Market Share by Country (2019-2024)
- Table 56. Middle East & Africa Capacitor Revenue by Country (2019-2024) & (\$ Millions)
- Table 57. Middle East & Africa Capacitor Revenue Market Share by Country (2019-2024)
- Table 58. Middle East & Africa Capacitor Sales by Type (2019-2024) & (K Units)
- Table 59. Middle East & Africa Capacitor Sales by Application (2019-2024) & (K Units)
- Table 60. Key Market Drivers & Growth Opportunities of Capacitor
- Table 61. Key Market Challenges & Risks of Capacitor
- Table 62. Key Industry Trends of Capacitor
- Table 63. Capacitor Raw Material
- Table 64. Key Suppliers of Raw Materials
- Table 65. Capacitor Distributors List
- Table 66. Capacitor Customer List
- Table 67. Global Capacitor Sales Forecast by Region (2025-2030) & (K Units)
- Table 68. Global Capacitor Revenue Forecast by Region (2025-2030) & (\$ millions)
- Table 69. Americas Capacitor Sales Forecast by Country (2025-2030) & (K Units)
- Table 70. Americas Capacitor Revenue Forecast by Country (2025-2030) & (\$ millions)



- Table 71. APAC Capacitor Sales Forecast by Region (2025-2030) & (K Units)
- Table 72. APAC Capacitor Revenue Forecast by Region (2025-2030) & (\$ millions)
- Table 73. Europe Capacitor Sales Forecast by Country (2025-2030) & (K Units)
- Table 74. Europe Capacitor Revenue Forecast by Country (2025-2030) & (\$ millions)
- Table 75. Middle East & Africa Capacitor Sales Forecast by Country (2025-2030) & (K Units)
- Table 76. Middle East & Africa Capacitor Revenue Forecast by Country (2025-2030) & (\$ millions)
- Table 77. Global Capacitor Sales Forecast by Type (2025-2030) & (K Units)
- Table 78. Global Capacitor Revenue Forecast by Type (2025-2030) & (\$ Millions)
- Table 79. Global Capacitor Sales Forecast by Application (2025-2030) & (K Units)
- Table 80. Global Capacitor Revenue Forecast by Application (2025-2030) & (\$ Millions)
- Table 81. Murata Basic Information, Capacitor Manufacturing Base, Sales Area and Its Competitors
- Table 82. Murata Capacitor Product Portfolios and Specifications
- Table 83. Murata Capacitor Sales (K Units), Revenue (\$ Million), Price (USD/Unit) and Gross Margin (2019-2024)
- Table 84. Murata Main Business
- Table 85. Murata Latest Developments
- Table 86. KYOCERA Basic Information, Capacitor Manufacturing Base, Sales Area and Its Competitors
- Table 87. KYOCERA Capacitor Product Portfolios and Specifications
- Table 88. KYOCERA Capacitor Sales (K Units), Revenue (\$ Million), Price (USD/Unit) and Gross Margin (2019-2024)
- Table 89. KYOCERA Main Business
- Table 90. KYOCERA Latest Developments
- Table 91. TDK Basic Information, Capacitor Manufacturing Base, Sales Area and Its Competitors
- Table 92. TDK Capacitor Product Portfolios and Specifications
- Table 93. TDK Capacitor Sales (K Units), Revenue (\$ Million), Price (USD/Unit) and Gross Margin (2019-2024)
- Table 94. TDK Main Business
- Table 95. TDK Latest Developments
- Table 96. Samsung Electro Basic Information, Capacitor Manufacturing Base, Sales Area and Its Competitors
- Table 97. Samsung Electro Capacitor Product Portfolios and Specifications
- Table 98. Samsung Electro Capacitor Sales (K Units), Revenue (\$ Million), Price (USD/Unit) and Gross Margin (2019-2024)
- Table 99. Samsung Electro Main Business



Table 100. Samsung Electro Latest Developments

Table 101. Taiyo yuden Basic Information, Capacitor Manufacturing Base, Sales Area and Its Competitors

Table 102. Taiyo yuden Capacitor Product Portfolios and Specifications

Table 103. Taiyo yuden Capacitor Sales (K Units), Revenue (\$ Million), Price

(USD/Unit) and Gross Margin (2019-2024)

Table 104. Taiyo yuden Main Business

Table 105. Taiyo yuden Latest Developments

Table 106. Nippon Chemi-Con Corporation Basic Information, Capacitor Manufacturing

Base, Sales Area and Its Competitors

Table 107. Nippon Chemi-Con Corporation Capacitor Product Portfolios and Specifications

Table 108. Nippon Chemi-Con Corporation Capacitor Sales (K Units), Revenue (\$

Million), Price (USD/Unit) and Gross Margin (2019-2024)

Table 109. Nippon Chemi-Con Corporation Main Business

Table 110. Nippon Chemi-Con Corporation Latest Developments

Table 111. Panasonic Basic Information, Capacitor Manufacturing Base, Sales Area and Its Competitors

Table 112. Panasonic Capacitor Product Portfolios and Specifications

Table 113. Panasonic Capacitor Sales (K Units), Revenue (\$ Million), Price (USD/Unit) and Gross Margin (2019-2024)

Table 114. Panasonic Main Business

Table 115. Panasonic Latest Developments

Table 116. Nichicon Basic Information, Capacitor Manufacturing Base, Sales Area and Its Competitors

Table 117. Nichicon Capacitor Product Portfolios and Specifications

Table 118. Nichicon Capacitor Sales (K Units), Revenue (\$ Million), Price (USD/Unit) and Gross Margin (2019-2024)

Table 119. Nichicon Main Business

Table 120. Nichicon Latest Developments

Table 121. Rubycon Corp Basic Information, Capacitor Manufacturing Base, Sales Area and Its Competitors

Table 122. Rubycon Corp Capacitor Product Portfolios and Specifications

Table 123. Rubycon Corp Capacitor Sales (K Units), Revenue (\$ Million), Price

(USD/Unit) and Gross Margin (2019-2024)

Table 124. Rubycon Corp Main Business

Table 125. Rubycon Corp Latest Developments

Table 126. Kemet Basic Information, Capacitor Manufacturing Base, Sales Area and Its Competitors



Table 127. Kemet Capacitor Product Portfolios and Specifications

Table 128. Kemet Capacitor Sales (K Units), Revenue (\$ Million), Price (USD/Unit) and Gross Margin (2019-2024)

Table 129. Kemet Main Business

Table 130. Kemet Latest Developments

Table 131. Yageo Basic Information, Capacitor Manufacturing Base, Sales Area and Its Competitors

Table 132. Yageo Capacitor Product Portfolios and Specifications

Table 133. Yageo Capacitor Sales (K Units), Revenue (\$ Million), Price (USD/Unit) and Gross Margin (2019-2024)

Table 134. Yageo Main Business

Table 135. Yageo Latest Developments

Table 136. Vishay Basic Information, Capacitor Manufacturing Base, Sales Area and Its Competitors

Table 137. Vishay Capacitor Product Portfolios and Specifications

Table 138. Vishay Capacitor Sales (K Units), Revenue (\$ Million), Price (USD/Unit) and Gross Margin (2019-2024)

Table 139. Vishay Main Business

Table 140. Vishay Latest Developments

Table 141. HOLY STONE Basic Information, Capacitor Manufacturing Base, Sales Area and Its Competitors

Table 142. HOLY STONE Capacitor Product Portfolios and Specifications

Table 143. HOLY STONE Capacitor Sales (K Units), Revenue (\$ Million), Price

(USD/Unit) and Gross Margin (2019-2024)

Table 144. HOLY STONE Main Business

Table 145. HOLY STONE Latest Developments

Table 146. Aihua Basic Information, Capacitor Manufacturing Base, Sales Area and Its Competitors

Table 147. Aihua Capacitor Product Portfolios and Specifications

Table 148. Aihua Capacitor Sales (K Units), Revenue (\$ Million), Price (USD/Unit) and Gross Margin (2019-2024)

Table 149. Aihua Main Business

Table 150. Aihua Latest Developments

Table 151. Walsin Basic Information, Capacitor Manufacturing Base, Sales Area and Its Competitors

Table 152. Walsin Capacitor Product Portfolios and Specifications

Table 153. Walsin Capacitor Sales (K Units), Revenue (\$ Million), Price (USD/Unit) and Gross Margin (2019-2024)

Table 154. Walsin Main Business



Table 155. Walsin Latest Developments

Table 156. Jianghai Basic Information, Capacitor Manufacturing Base, Sales Area and Its Competitors

Table 157. Jianghai Capacitor Product Portfolios and Specifications

Table 158. Jianghai Capacitor Sales (K Units), Revenue (\$ Million), Price (USD/Unit) and Gross Margin (2019-2024)

Table 159. Jianghai Main Business

Table 160. Jianghai Latest Developments

Table 161. Lelon Electronics Corp Basic Information, Capacitor Manufacturing Base,

Sales Area and Its Competitors

Table 162. Lelon Electronics Corp Capacitor Product Portfolios and Specifications

Table 163. Lelon Electronics Corp Capacitor Sales (K Units), Revenue (\$ Million), Price (USD/Unit) and Gross Margin (2019-2024)

Table 164. Lelon Electronics Corp Main Business

Table 165. Lelon Electronics Corp Latest Developments

Table 166. CapXon Basic Information, Capacitor Manufacturing Base, Sales Area and Its Competitors

Table 167. CapXon Capacitor Product Portfolios and Specifications

Table 168. CapXon Capacitor Sales (K Units), Revenue (\$ Million), Price (USD/Unit) and Gross Margin (2019-2024)

Table 169. CapXon Main Business

Table 170. CapXon Latest Developments

Table 171. Su'scon Basic Information, Capacitor Manufacturing Base, Sales Area and Its Competitors

Table 172. Su'scon Capacitor Product Portfolios and Specifications

Table 173. Su'scon Capacitor Sales (K Units), Revenue (\$ Million), Price (USD/Unit) and Gross Margin (2019-2024)

Table 174. Su'scon Main Business

Table 175. Su'scon Latest Developments

Table 176. FengHua Basic Information, Capacitor Manufacturing Base, Sales Area and Its Competitors

Table 177. FengHua Capacitor Product Portfolios and Specifications

Table 178. FengHua Capacitor Sales (K Units), Revenue (\$ Million), Price (USD/Unit) and Gross Margin (2019-2024)

Table 179. FengHua Main Business

Table 180. FengHua Latest Developments

Table 181. Maxwell Basic Information, Capacitor Manufacturing Base, Sales Area and Its Competitors

Table 182. Maxwell Capacitor Product Portfolios and Specifications



Table 183. Maxwell Capacitor Sales (K Units), Revenue (\$ Million), Price (USD/Unit) and Gross Margin (2019-2024)

Table 184. Maxwell Main Business

Table 185. Maxwell Latest Developments

Table 186. EYANG Basic Information, Capacitor Manufacturing Base, Sales Area and Its Competitors

Table 187. EYANG Capacitor Product Portfolios and Specifications

Table 188. EYANG Capacitor Sales (K Units), Revenue (\$ Million), Price (USD/Unit) and Gross Margin (2019-2024)

Table 189. EYANG Main Business

Table 190. EYANG Latest Developments

Table 191. Huawei Basic Information, Capacitor Manufacturing Base, Sales Area and Its Competitors

Table 192. Huawei Capacitor Product Portfolios and Specifications

Table 193. Huawei Capacitor Sales (K Units), Revenue (\$ Million), Price (USD/Unit) and Gross Margin (2019-2024)

Table 194. Huawei Main Business

Table 195. Huawei Latest Developments

Table 196. DARFON Basic Information, Capacitor Manufacturing Base, Sales Area and Its Competitors

Table 197. DARFON Capacitor Product Portfolios and Specifications

Table 198. DARFON Capacitor Sales (K Units), Revenue (\$ Million), Price (USD/Unit) and Gross Margin (2019-2024)

Table 199. DARFON Main Business

Table 200. DARFON Latest Developments

Table 201. Sumida Basic Information, Capacitor Manufacturing Base, Sales Area and Its Competitors

Table 202. Sumida Capacitor Product Portfolios and Specifications

Table 203. Sumida Capacitor Sales (K Units), Revenue (\$ Million), Price (USD/Unit) and Gross Margin (2019-2024)

Table 204. Sumida Main Business

Table 205. Sumida Latest Developments

Table 206. Elna Basic Information, Capacitor Manufacturing Base, Sales Area and Its Competitors

Table 207. Elna Capacitor Product Portfolios and Specifications

Table 208. Elna Capacitor Sales (K Units), Revenue (\$ Million), Price (USD/Unit) and Gross Margin (2019-2024)

Table 209. Elna Main Business

Table 210. Elna Latest Developments



- Table 211. Cornell Dubilier Electronics Basic Information, Capacitor Manufacturing Base, Sales Area and Its Competitors
- Table 212. Cornell Dubilier Electronics Capacitor Product Portfolios and Specifications
- Table 213. Cornell Dubilier Electronics Capacitor Sales (K Units), Revenue (\$ Million),
- Price (USD/Unit) and Gross Margin (2019-2024)
- Table 214. Cornell Dubilier Electronics Main Business
- Table 215. Cornell Dubilier Electronics Latest Developments
- Table 216. Torch Electron Basic Information, Capacitor Manufacturing Base, Sales Area and Its Competitors
- Table 217. Torch Electron Capacitor Product Portfolios and Specifications
- Table 218. Torch Electron Capacitor Sales (K Units), Revenue (\$ Million), Price
- (USD/Unit) and Gross Margin (2019-2024)
- Table 219. Torch Electron Main Business
- Table 220. Torch Electron Latest Developments
- Table 221. Sunlord Basic Information, Capacitor Manufacturing Base, Sales Area and Its Competitors
- Table 222. Sunlord Capacitor Product Portfolios and Specifications
- Table 223. Sunlord Capacitor Sales (K Units), Revenue (\$ Million), Price (USD/Unit)
- and Gross Margin (2019-2024)
- Table 224. Sunlord Main Business
- Table 225. Sunlord Latest Developments
- Table 226. Barker Microfarads Basic Information, Capacitor Manufacturing Base, Sales Area and Its Competitors
- Table 227. Barker Microfarads Capacitor Product Portfolios and Specifications
- Table 228. Barker Microfarads Capacitor Sales (K Units), Revenue (\$ Million), Price
- (USD/Unit) and Gross Margin (2019-2024)
- Table 229. Barker Microfarads Main Business
- Table 230. Barker Microfarads Latest Developments



List Of Figures

LIST OF FIGURES

- Figure 1. Picture of Capacitor
- Figure 2. Capacitor Report Years Considered
- Figure 3. Research Objectives
- Figure 4. Research Methodology
- Figure 5. Research Process and Data Source
- Figure 6. Global Capacitor Sales Growth Rate 2019-2030 (K Units)
- Figure 7. Global Capacitor Revenue Growth Rate 2019-2030 (\$ Millions)
- Figure 8. Capacitor Sales by Region (2019, 2023 & 2030) & (\$ Millions)
- Figure 9. Product Picture of Ceramic Capacitor
- Figure 10. Product Picture of Film Capacitor
- Figure 11. Product Picture of Aluminium Capacitor
- Figure 12. Product Picture of Tantalum/Niobium Capacitor
- Figure 13. Product Picture of Double-Layer/Super Capacitor
- Figure 14. Global Capacitor Sales Market Share by Type in 2023
- Figure 15. Global Capacitor Revenue Market Share by Type (2019-2024)
- Figure 16. Capacitor Consumed in Industrial
- Figure 17. Global Capacitor Market: Industrial (2019-2024) & (K Units)
- Figure 18. Capacitor Consumed in Automotive Electronics
- Figure 19. Global Capacitor Market: Automotive Electronics (2019-2024) & (K Units)
- Figure 20. Capacitor Consumed in Consumer Electronics
- Figure 21. Global Capacitor Market: Consumer Electronics (2019-2024) & (K Units)
- Figure 22. Capacitor Consumed in Energy
- Figure 23. Global Capacitor Market: Energy (2019-2024) & (K Units)
- Figure 24. Capacitor Consumed in Others
- Figure 25. Global Capacitor Market: Others (2019-2024) & (K Units)
- Figure 26. Global Capacitor Sales Market Share by Application (2023)
- Figure 27. Global Capacitor Revenue Market Share by Application in 2023
- Figure 28. Capacitor Sales Market by Company in 2023 (K Units)
- Figure 29. Global Capacitor Sales Market Share by Company in 2023
- Figure 30. Capacitor Revenue Market by Company in 2023 (\$ Million)
- Figure 31. Global Capacitor Revenue Market Share by Company in 2023
- Figure 32. Global Capacitor Sales Market Share by Geographic Region (2019-2024)
- Figure 33. Global Capacitor Revenue Market Share by Geographic Region in 2023
- Figure 34. Americas Capacitor Sales 2019-2024 (K Units)
- Figure 35. Americas Capacitor Revenue 2019-2024 (\$ Millions)



- Figure 36. APAC Capacitor Sales 2019-2024 (K Units)
- Figure 37. APAC Capacitor Revenue 2019-2024 (\$ Millions)
- Figure 38. Europe Capacitor Sales 2019-2024 (K Units)
- Figure 39. Europe Capacitor Revenue 2019-2024 (\$ Millions)
- Figure 40. Middle East & Africa Capacitor Sales 2019-2024 (K Units)
- Figure 41. Middle East & Africa Capacitor Revenue 2019-2024 (\$ Millions)
- Figure 42. Americas Capacitor Sales Market Share by Country in 2023
- Figure 43. Americas Capacitor Revenue Market Share by Country in 2023
- Figure 44. Americas Capacitor Sales Market Share by Type (2019-2024)
- Figure 45. Americas Capacitor Sales Market Share by Application (2019-2024)
- Figure 46. United States Capacitor Revenue Growth 2019-2024 (\$ Millions)
- Figure 47. Canada Capacitor Revenue Growth 2019-2024 (\$ Millions)
- Figure 48. Mexico Capacitor Revenue Growth 2019-2024 (\$ Millions)
- Figure 49. Brazil Capacitor Revenue Growth 2019-2024 (\$ Millions)
- Figure 50. APAC Capacitor Sales Market Share by Region in 2023
- Figure 51. APAC Capacitor Revenue Market Share by Regions in 2023
- Figure 52. APAC Capacitor Sales Market Share by Type (2019-2024)
- Figure 53. APAC Capacitor Sales Market Share by Application (2019-2024)
- Figure 54. China Capacitor Revenue Growth 2019-2024 (\$ Millions)
- Figure 55. Japan Capacitor Revenue Growth 2019-2024 (\$ Millions)
- Figure 56. South Korea Capacitor Revenue Growth 2019-2024 (\$ Millions)
- Figure 57. Southeast Asia Capacitor Revenue Growth 2019-2024 (\$ Millions)
- Figure 58. India Capacitor Revenue Growth 2019-2024 (\$ Millions)
- Figure 59. Australia Capacitor Revenue Growth 2019-2024 (\$ Millions)
- Figure 60. China Taiwan Capacitor Revenue Growth 2019-2024 (\$ Millions)
- Figure 61. Europe Capacitor Sales Market Share by Country in 2023
- Figure 62. Europe Capacitor Revenue Market Share by Country in 2023
- Figure 63. Europe Capacitor Sales Market Share by Type (2019-2024)
- Figure 64. Europe Capacitor Sales Market Share by Application (2019-2024)
- Figure 65. Germany Capacitor Revenue Growth 2019-2024 (\$ Millions)
- Figure 66. France Capacitor Revenue Growth 2019-2024 (\$ Millions)
- Figure 67. UK Capacitor Revenue Growth 2019-2024 (\$ Millions)
- Figure 68. Italy Capacitor Revenue Growth 2019-2024 (\$ Millions)
- Figure 69. Russia Capacitor Revenue Growth 2019-2024 (\$ Millions)
- Figure 70. Middle East & Africa Capacitor Sales Market Share by Country in 2023
- Figure 71. Middle East & Africa Capacitor Revenue Market Share by Country in 2023
- Figure 72. Middle East & Africa Capacitor Sales Market Share by Type (2019-2024)
- Figure 73. Middle East & Africa Capacitor Sales Market Share by Application (2019-2024)



- Figure 74. Egypt Capacitor Revenue Growth 2019-2024 (\$ Millions)
- Figure 75. South Africa Capacitor Revenue Growth 2019-2024 (\$ Millions)
- Figure 76. Israel Capacitor Revenue Growth 2019-2024 (\$ Millions)
- Figure 77. Turkey Capacitor Revenue Growth 2019-2024 (\$ Millions)
- Figure 78. GCC Country Capacitor Revenue Growth 2019-2024 (\$ Millions)
- Figure 79. Manufacturing Cost Structure Analysis of Capacitor in 2023
- Figure 80. Manufacturing Process Analysis of Capacitor
- Figure 81. Industry Chain Structure of Capacitor
- Figure 82. Channels of Distribution
- Figure 83. Global Capacitor Sales Market Forecast by Region (2025-2030)
- Figure 84. Global Capacitor Revenue Market Share Forecast by Region (2025-2030)
- Figure 85. Global Capacitor Sales Market Share Forecast by Type (2025-2030)
- Figure 86. Global Capacitor Revenue Market Share Forecast by Type (2025-2030)
- Figure 87. Global Capacitor Sales Market Share Forecast by Application (2025-2030)
- Figure 88. Global Capacitor Revenue Market Share Forecast by Application (2025-2030)



I would like to order

Product name: Global Capacitor Market Growth 2024-2030

Product link: https://marketpublishers.com/r/GA218E7956A6EN.html

Price: US\$ 3,660.00 (Single User License / Electronic Delivery)

If you want to order Corporate License or Hard Copy, please, contact our Customer

Service:

info@marketpublishers.com

Payment

To pay by Credit Card (Visa, MasterCard, American Express, PayPal), please, click button on product page https://marketpublishers.com/r/GA218E7956A6EN.html

To pay by Wire Transfer, please, fill in your contact details in the form below:

riist name.		
Last name:		
Email:		
Company:		
Address:		
City:		
Zip code:		
Country:		
Tel:		
Fax:		
Your message:		
	**All fields are required	
	Custumer signature	

Please, note that by ordering from marketpublishers.com you are agreeing to our Terms & Conditions at https://marketpublishers.com/docs/terms.html

To place an order via fax simply print this form, fill in the information below and fax the completed form to +44 20 7900 3970