

## **Global Butyryl Chloride Market Growth 2022-2028**

https://marketpublishers.com/r/G120AA4BEC4DEN.html

Date: January 2021

Pages: 94

Price: US\$ 3,660.00 (Single User License)

ID: G120AA4BEC4DEN

#### **Abstracts**

The report requires updating with new data and is sent in 48 hours after order is placed.

As the global economy mends, the 2021 growth of Butyryl Chloride will have significant change from previous year. According to our (LP Information) latest study, the global Butyryl Chloride market size is USD million in 2022 from USD million in 2021, with a change of % between 2021 and 2022. The global Butyryl Chloride market size will reach USD million in 2028, growing at a CAGR of % over the analysis period.

The United States Butyryl Chloride market is expected at value of US\$ million in 2021 and grow at approximately % CAGR during review period. China constitutes a % market for the global Butyryl Chloride market, reaching US\$ million by the year 2028. As for the Europe Butyryl Chloride landscape, Germany is projected to reach US\$ million by 2028 trailing a CAGR of % over the forecast period. In APAC, the growth rates of other notable markets (Japan and South Korea) are projected to be at % and % respectively for the next 5-year period.

Global main Butyryl Chloride players cover CABB, Excel Industries, Shandong Jiahong Chemical, and Jiangyin Yuecheng Jiangnan Fine Chemical, etc. In terms of revenue, the global largest two companies occupy a share nearly % in 2021.

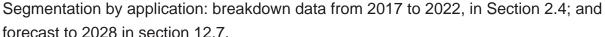
This report presents a comprehensive overview, market shares, and growth opportunities of Butyryl Chloride market by product type, application, key manufacturers and key regions and countries.

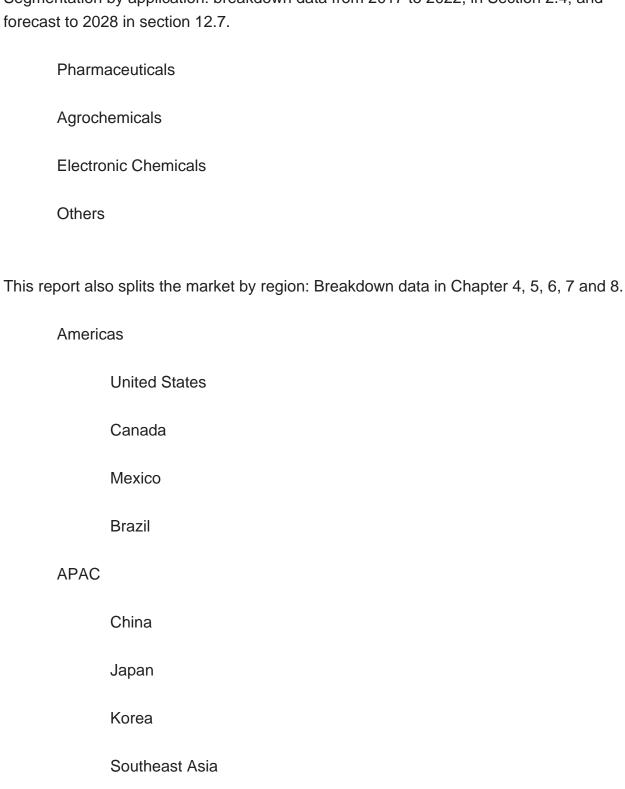
Segmentation by type: breakdown data from 2017 to 2022, in Section 2.3; and forecast to 2028 in section 12.6

**High Purity** 



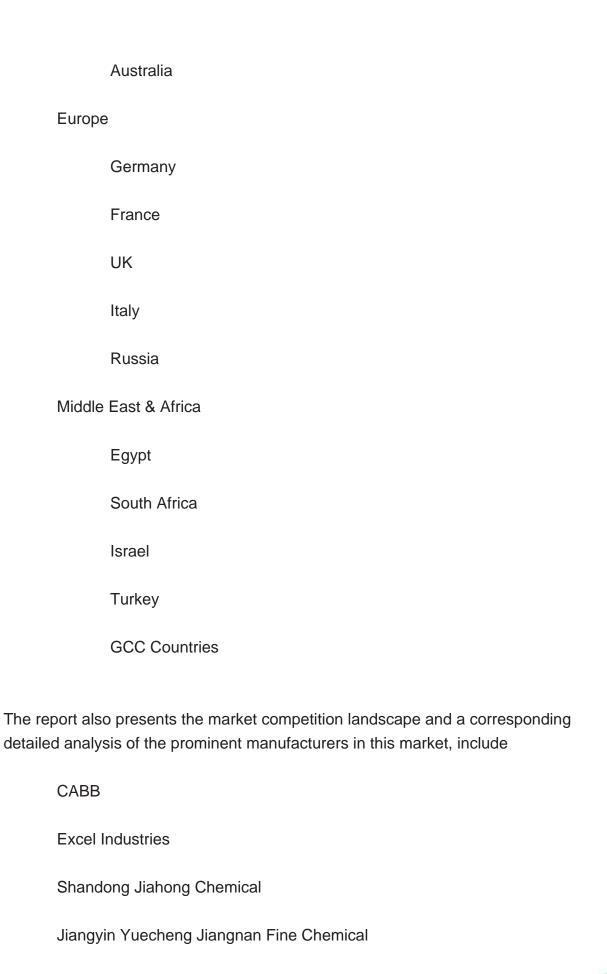
### Low Purity





India







**Huzhou Salon Chemical** 



#### **Contents**

#### 1 SCOPE OF THE REPORT

- 1.1 Market Introduction
- 1.2 Years Considered
- 1.3 Research Objectives
- 1.4 Market Research Methodology
- 1.5 Research Process and Data Source
- 1.6 Economic Indicators
- 1.7 Currency Considered

#### **2 EXECUTIVE SUMMARY**

- 2.1 World Market Overview
  - 2.1.1 Global Butyryl Chloride Annual Sales 2017-2028
- 2.1.2 World Current & Future Analysis for Butyryl Chloride by Geographic Region,
- 2017, 2022 & 2028
- 2.1.3 World Current & Future Analysis for Butyryl Chloride by Country/Region, 2017, 2022 & 2028
- 2.2 Butyryl Chloride Segment by Type
  - 2.2.1 High Purity
  - 2.2.2 Low Purity
- 2.3 Butyryl Chloride Sales by Type
  - 2.3.1 Global Butyryl Chloride Sales Market Share by Type (2017-2022)
  - 2.3.2 Global Butyryl Chloride Revenue and Market Share by Type (2017-2022)
  - 2.3.3 Global Butyryl Chloride Sale Price by Type (2017-2022)
- 2.4 Butyryl Chloride Segment by Application
  - 2.4.1 Pharmaceuticals
  - 2.4.2 Agrochemicals
  - 2.4.3 Electronic Chemicals
  - 2.4.4 Others
- 2.5 Butyryl Chloride Sales by Application
  - 2.5.1 Global Butyryl Chloride Sale Market Share by Application (2017-2022)
- 2.5.2 Global Butyryl Chloride Revenue and Market Share by Application (2017-2022)
- 2.5.3 Global Butyryl Chloride Sale Price by Application (2017-2022)

#### 3 GLOBAL BUTYRYL CHLORIDE BY COMPANY



- 3.1 Global Butyryl Chloride Breakdown Data by Company
  - 3.1.1 Global Butyryl Chloride Annual Sales by Company (2020-2022)
  - 3.1.2 Global Butyryl Chloride Sales Market Share by Company (2020-2022)
- 3.2 Global Butyryl Chloride Annual Revenue by Company (2020-2022)
  - 3.2.1 Global Butyryl Chloride Revenue by Company (2020-2022)
  - 3.2.2 Global Butyryl Chloride Revenue Market Share by Company (2020-2022)
- 3.3 Global Butyryl Chloride Sale Price by Company
- 3.4 Key Manufacturers Butyryl Chloride Producing Area Distribution, Sales Area, Product Type
- 3.4.1 Key Manufacturers Butyryl Chloride Product Location Distribution
- 3.4.2 Players Butyryl Chloride Products Offered
- 3.5 Market Concentration Rate Analysis
  - 3.5.1 Competition Landscape Analysis
  - 3.5.2 Concentration Ratio (CR3, CR5 and CR10) & (2020-2022)
- 3.6 New Products and Potential Entrants
- 3.7 Mergers & Acquisitions, Expansion

# 4 WORLD HISTORIC REVIEW FOR BUTYRYL CHLORIDE BY GEOGRAPHIC REGION

- 4.1 World Historic Butyryl Chloride Market Size by Geographic Region (2017-2022)
  - 4.1.1 Global Butyryl Chloride Annual Sales by Geographic Region (2017-2022)
- 4.1.2 Global Butyryl Chloride Annual Revenue by Geographic Region
- 4.2 World Historic Butyryl Chloride Market Size by Country/Region (2017-2022)
  - 4.2.1 Global Butyryl Chloride Annual Sales by Country/Region (2017-2022)
- 4.2.2 Global Butyryl Chloride Annual Revenue by Country/Region
- 4.3 Americas Butyryl Chloride Sales Growth
- 4.4 APAC Butyryl Chloride Sales Growth
- 4.5 Europe Butyryl Chloride Sales Growth
- 4.6 Middle East & Africa Butyryl Chloride Sales Growth

#### **5 AMERICAS**

- 5.1 Americas Butyryl Chloride Sales by Country
  - 5.1.1 Americas Butyryl Chloride Sales by Country (2017-2022)
  - 5.1.2 Americas Butyryl Chloride Revenue by Country (2017-2022)
- 5.2 Americas Butyryl Chloride Sales by Type
- 5.3 Americas Butyryl Chloride Sales by Application
- 5.4 United States



- 5.5 Canada
- 5.6 Mexico
- 5.7 Brazil

#### 6 APAC

- 6.1 APAC Butyryl Chloride Sales by Region
  - 6.1.1 APAC Butyryl Chloride Sales by Region (2017-2022)
  - 6.1.2 APAC Butyryl Chloride Revenue by Region (2017-2022)
- 6.2 APAC Butyryl Chloride Sales by Type
- 6.3 APAC Butyryl Chloride Sales by Application
- 6.4 China
- 6.5 Japan
- 6.6 South Korea
- 6.7 Southeast Asia
- 6.8 India
- 6.9 Australia
- 6.10 China Taiwan

#### **7 EUROPE**

- 7.1 Europe Butyryl Chloride by Country
  - 7.1.1 Europe Butyryl Chloride Sales by Country (2017-2022)
  - 7.1.2 Europe Butyryl Chloride Revenue by Country (2017-2022)
- 7.2 Europe Butyryl Chloride Sales by Type
- 7.3 Europe Butyryl Chloride Sales by Application
- 7.4 Germany
- 7.5 France
- 7.6 UK
- 7.7 Italy
- 7.8 Russia

#### **8 MIDDLE EAST & AFRICA**

- 8.1 Middle East & Africa Butyryl Chloride by Country
  - 8.1.1 Middle East & Africa Butyryl Chloride Sales by Country (2017-2022)
  - 8.1.2 Middle East & Africa Butyryl Chloride Revenue by Country (2017-2022)
- 8.2 Middle East & Africa Butyryl Chloride Sales by Type
- 8.3 Middle East & Africa Butyryl Chloride Sales by Application



- 8.4 Egypt
- 8.5 South Africa
- 8.6 Israel
- 8.7 Turkey
- 8.8 GCC Countries

#### 9 MARKET DRIVERS, CHALLENGES AND TRENDS

- 9.1 Market Drivers & Growth Opportunities
- 9.2 Market Challenges & Risks
- 9.3 Industry Trends

#### 10 MANUFACTURING COST STRUCTURE ANALYSIS

- 10.1 Raw Material and Suppliers
- 10.2 Manufacturing Cost Structure Analysis of Butyryl Chloride
- 10.3 Manufacturing Process Analysis of Butyryl Chloride
- 10.4 Industry Chain Structure of Butyryl Chloride

#### 11 MARKETING, DISTRIBUTORS AND CUSTOMER

- 11.1 Sales Channel
  - 11.1.1 Direct Channels
  - 11.1.2 Indirect Channels
- 11.2 Butyryl Chloride Distributors
- 11.3 Butyryl Chloride Customer

# 12 WORLD FORECAST REVIEW FOR BUTYRYL CHLORIDE BY GEOGRAPHIC REGION

- 12.1 Global Butyryl Chloride Market Size Forecast by Region
  - 12.1.1 Global Butyryl Chloride Forecast by Region (2023-2028)
  - 12.1.2 Global Butyryl Chloride Annual Revenue Forecast by Region (2023-2028)
- 12.2 Americas Forecast by Country
- 12.3 APAC Forecast by Region
- 12.4 Europe Forecast by Country
- 12.5 Middle East & Africa Forecast by Country
- 12.6 Global Butyryl Chloride Forecast by Type
- 12.7 Global Butyryl Chloride Forecast by Application



#### 13 KEY PLAYERS ANALYSIS

A	0	4	$\sim$ $^{\wedge}$		7
1	.1	. Т	CA	BI	≾

- 13.1.1 CABB Company Information
- 13.1.2 CABB Butyryl Chloride Product Offered
- 13.1.3 CABB Butyryl Chloride Sales, Revenue, Price and Gross Margin (2020-2022)
- 13.1.4 CABB Main Business Overview
- 13.1.5 CABB Latest Developments
- 13.2 Excel Industries
  - 13.2.1 Excel Industries Company Information
  - 13.2.2 Excel Industries Butyryl Chloride Product Offered
- 13.2.3 Excel Industries Butyryl Chloride Sales, Revenue, Price and Gross Margin (2020-2022)
  - 13.2.4 Excel Industries Main Business Overview
  - 13.2.5 Excel Industries Latest Developments
- 13.3 Shandong Jiahong Chemical
  - 13.3.1 Shandong Jiahong Chemical Company Information
  - 13.3.2 Shandong Jiahong Chemical Butyryl Chloride Product Offered
- 13.3.3 Shandong Jiahong Chemical Butyryl Chloride Sales, Revenue, Price and Gross Margin (2020-2022)
  - 13.3.4 Shandong Jiahong Chemical Main Business Overview
  - 13.3.5 Shandong Jiahong Chemical Latest Developments
- 13.4 Jiangyin Yuecheng Jiangnan Fine Chemical
  - 13.4.1 Jiangyin Yuecheng Jiangnan Fine Chemical Company Information
  - 13.4.2 Jiangyin Yuecheng Jiangnan Fine Chemical Butyryl Chloride Product Offered
- 13.4.3 Jiangyin Yuecheng Jiangnan Fine Chemical Butyryl Chloride Sales, Revenue, Price and Gross Margin (2020-2022)
- 13.4.4 Jiangyin Yuecheng Jiangnan Fine Chemical Main Business Overview
- 13.4.5 Jiangyin Yuecheng Jiangnan Fine Chemical Latest Developments
- 13.5 Huzhou Salon Chemical
  - 13.5.1 Huzhou Salon Chemical Company Information
  - 13.5.2 Huzhou Salon Chemical Butyryl Chloride Product Offered
- 13.5.3 Huzhou Salon Chemical Butyryl Chloride Sales, Revenue, Price and Gross Margin (2020-2022)
  - 13.5.4 Huzhou Salon Chemical Main Business Overview
  - 13.5.5 Huzhou Salon Chemical Latest Developments

#### 14 RESEARCH FINDINGS AND CONCLUSION



#### **List Of Tables**

#### LIST OF TABLES

- Table 1. Butyryl Chloride Annual Sales CAGR by Geographic Region (2017, 2022 &
- 2028) & (\$ millions)
- Table 2. Butyryl Chloride Annual Sales CAGR by Country/Region (2017, 2022 & 2028)
- & (\$ millions)
- Table 3. Major Players of High Purity
- Table 4. Major Players of Low Purity
- Table 5. Global Butyryl Chloride Sales by Type (2017-2022) & (MT)
- Table 6. Global Butyryl Chloride Sales Market Share by Type (2017-2022)
- Table 7. Global Butyryl Chloride Revenue by Type (2017-2022) & (\$ million)
- Table 8. Global Butyryl Chloride Revenue Market Share by Type (2017-2022)
- Table 9. Global Butyryl Chloride Sale Price by Type (2017-2022) & (USD/MT)
- Table 10. Global Butyryl Chloride Sales by Application (2017-2022) & (MT)
- Table 11. Global Butyryl Chloride Sales Market Share by Application (2017-2022)
- Table 12. Global Butyryl Chloride Revenue by Application (2017-2022)
- Table 13. Global Butyryl Chloride Revenue Market Share by Application (2017-2022)
- Table 14. Global Butyryl Chloride Sale Price by Application (2017-2022) & (USD/MT)
- Table 15. Global Butyryl Chloride Sales by Company (2020-2022) & (MT)
- Table 16. Global Butyryl Chloride Sales Market Share by Company (2020-2022)
- Table 17. Global Butyryl Chloride Revenue by Company (2020-2022) (\$ Millions)
- Table 18. Global Butyryl Chloride Revenue Market Share by Company (2020-2022)
- Table 19. Global Butyryl Chloride Sale Price by Company (2020-2022) & (USD/MT)
- Table 20. Key Manufacturers Butyryl Chloride Producing Area Distribution and Sales Area
- Table 21. Players Butyryl Chloride Products Offered
- Table 22. Butyryl Chloride Concentration Ratio (CR3, CR5 and CR10) & (2020-2022)
- Table 23. New Products and Potential Entrants
- Table 24. Mergers & Acquisitions, Expansion
- Table 25. Global Butyryl Chloride Sales by Geographic Region (2017-2022) & (MT)
- Table 26. Global Butyryl Chloride Sales Market Share Geographic Region (2017-2022)
- Table 27. Global Butyryl Chloride Revenue by Geographic Region (2017-2022) & (\$ millions)
- Table 28. Global Butyryl Chloride Revenue Market Share by Geographic Region (2017-2022)
- Table 29. Global Butyryl Chloride Sales by Country/Region (2017-2022) & (MT)
- Table 30. Global Butyryl Chloride Sales Market Share by Country/Region (2017-2022)



- Table 31. Global Butyryl Chloride Revenue by Country/Region (2017-2022) & (\$ millions)
- Table 32. Global Butyryl Chloride Revenue Market Share by Country/Region (2017-2022)
- Table 33. Americas Butyryl Chloride Sales by Country (2017-2022) & (MT)
- Table 34. Americas Butyryl Chloride Sales Market Share by Country (2017-2022)
- Table 35. Americas Butyryl Chloride Revenue by Country (2017-2022) & (\$ Millions)
- Table 36. Americas Butyryl Chloride Revenue Market Share by Country (2017-2022)
- Table 37. Americas Butyryl Chloride Sales by Type (2017-2022) & (MT)
- Table 38. Americas Butyryl Chloride Sales Market Share by Type (2017-2022)
- Table 39. Americas Butyryl Chloride Sales by Application (2017-2022) & (MT)
- Table 40. Americas Butyryl Chloride Sales Market Share by Application (2017-2022)
- Table 41. APAC Butyryl Chloride Sales by Region (2017-2022) & (MT)
- Table 42. APAC Butyryl Chloride Sales Market Share by Region (2017-2022)
- Table 43. APAC Butyryl Chloride Revenue by Region (2017-2022) & (\$ Millions)
- Table 44. APAC Butyryl Chloride Revenue Market Share by Region (2017-2022)
- Table 45. APAC Butyryl Chloride Sales by Type (2017-2022) & (MT)
- Table 46. APAC Butyryl Chloride Sales Market Share by Type (2017-2022)
- Table 47. APAC Butyryl Chloride Sales by Application (2017-2022) & (MT)
- Table 48. APAC Butyryl Chloride Sales Market Share by Application (2017-2022)
- Table 49. Europe Butyryl Chloride Sales by Country (2017-2022) & (MT)
- Table 50. Europe Butyryl Chloride Sales Market Share by Country (2017-2022)
- Table 51. Europe Butyryl Chloride Revenue by Country (2017-2022) & (\$ Millions)
- Table 52. Europe Butyryl Chloride Revenue Market Share by Country (2017-2022)
- Table 53. Europe Butyryl Chloride Sales by Type (2017-2022) & (MT)
- Table 54. Europe Butyryl Chloride Sales Market Share by Type (2017-2022)
- Table 55. Europe Butyryl Chloride Sales by Application (2017-2022) & (MT)
- Table 56. Europe Butyryl Chloride Sales Market Share by Application (2017-2022)
- Table 57. Middle East & Africa Butyryl Chloride Sales by Country (2017-2022) & (MT)
- Table 58. Middle East & Africa Butyryl Chloride Sales Market Share by Country (2017-2022)
- Table 59. Middle East & Africa Butyryl Chloride Revenue by Country (2017-2022) & (\$ Millions)
- Table 60. Middle East & Africa Butyryl Chloride Revenue Market Share by Country (2017-2022)
- Table 61. Middle East & Africa Butyryl Chloride Sales by Type (2017-2022) & (MT)
- Table 62. Middle East & Africa Butyryl Chloride Sales Market Share by Type (2017-2022)
- Table 63. Middle East & Africa Butyryl Chloride Sales by Application (2017-2022) &



(MT)

- Table 64. Middle East & Africa Butyryl Chloride Sales Market Share by Application (2017-2022)
- Table 65. Key Market Drivers & Growth Opportunities of Butyryl Chloride
- Table 66. Key Market Challenges & Risks of Butyryl Chloride
- Table 67. Key Industry Trends of Butyryl Chloride
- Table 68. Butyryl Chloride Raw Material
- Table 69. Key Suppliers of Raw Materials
- Table 70. Butyryl Chloride Distributors List
- Table 71. Butyryl Chloride Customer List
- Table 72. Global Butyryl Chloride Sales Forecast by Region (2023-2028) & (MT)
- Table 73. Global Butyryl Chloride Sales Market Forecast by Region
- Table 74. Global Butyryl Chloride Revenue Forecast by Region (2023-2028) & (\$ millions)
- Table 75. Global Butyryl Chloride Revenue Market Share Forecast by Region (2023-2028)
- Table 76. Americas Butyryl Chloride Sales Forecast by Country (2023-2028) & (MT)
- Table 77. Americas Butyryl Chloride Revenue Forecast by Country (2023-2028) & (\$ millions)
- Table 78. APAC Butyryl Chloride Sales Forecast by Region (2023-2028) & (MT)
- Table 79. APAC Butyryl Chloride Revenue Forecast by Region (2023-2028) & (\$ millions)
- Table 80. Europe Butyryl Chloride Sales Forecast by Country (2023-2028) & (MT)
- Table 81. Europe Butyryl Chloride Revenue Forecast by Country (2023-2028) & (\$ millions)
- Table 82. Middle East & Africa Butyryl Chloride Sales Forecast by Country (2023-2028) & (MT)
- Table 83. Middle East & Africa Butyryl Chloride Revenue Forecast by Country (2023-2028) & (\$ millions)
- Table 84. Global Butyryl Chloride Sales Forecast by Type (2023-2028) & (MT)
- Table 85. Global Butyryl Chloride Sales Market Share Forecast by Type (2023-2028)
- Table 86. Global Butyryl Chloride Revenue Forecast by Type (2023-2028) & (\$ Millions)
- Table 87. Global Butyryl Chloride Revenue Market Share Forecast by Type (2023-2028)
- Table 88. Global Butyryl Chloride Sales Forecast by Application (2023-2028) & (MT)
- Table 89. Global Butyryl Chloride Sales Market Share Forecast by Application (2023-2028)
- Table 90. Global Butyryl Chloride Revenue Forecast by Application (2023-2028) & (\$ Millions)
- Table 91. Global Butyryl Chloride Revenue Market Share Forecast by Application



(2023-2028)

Table 92. CABB Basic Information, Butyryl Chloride Manufacturing Base, Sales Area and Its Competitors

Table 93. CABB Butyryl Chloride Product Offered

Table 94. CABB Butyryl Chloride Sales (MT), Revenue (\$ Million), Price (USD/MT) and Gross Margin (2020-2022)

Table 95. CABB Main Business

Table 96. CABB Latest Developments

Table 97. Excel Industries Basic Information, Butyryl Chloride Manufacturing Base,

Sales Area and Its Competitors

Table 98. Excel Industries Butyryl Chloride Product Offered

Table 99. Excel Industries Butyryl Chloride Sales (MT), Revenue (\$ Million), Price (USD/MT) and Gross Margin (2020-2022)

Table 100. Excel Industries Main Business

Table 101. Excel Industries Latest Developments

Table 102. Shandong Jiahong Chemical Basic Information, Butyryl Chloride

Manufacturing Base, Sales Area and Its Competitors

Table 103. Shandong Jiahong Chemical Butyryl Chloride Product Offered

Table 104. Shandong Jiahong Chemical Butyryl Chloride Sales (MT), Revenue (\$

Million), Price (USD/MT) and Gross Margin (2020-2022)

Table 105. Shandong Jiahong Chemical Main Business

Table 106. Shandong Jiahong Chemical Latest Developments

Table 107. Jiangyin Yuecheng Jiangnan Fine Chemical Basic Information, Butyryl

Chloride Manufacturing Base, Sales Area and Its Competitors

Table 108. Jiangyin Yuecheng Jiangnan Fine Chemical Butyryl Chloride Product Offered

Table 109. Jiangyin Yuecheng Jiangnan Fine Chemical Butyryl Chloride Sales (MT),

Revenue (\$ Million), Price (USD/MT) and Gross Margin (2020-2022)

Table 110. Jiangyin Yuecheng Jiangnan Fine Chemical Main Business

Table 111. Jiangyin Yuecheng Jiangnan Fine Chemical Latest Developments

Table 112. Huzhou Salon Chemical Basic Information, Butyryl Chloride Manufacturing

Base, Sales Area and Its Competitors

Table 113. Huzhou Salon Chemical Butyryl Chloride Product Offered

Table 114. Huzhou Salon Chemical Butyryl Chloride Sales (MT), Revenue (\$ Million),

Price (USD/MT) and Gross Margin (2020-2022)

Table 115. Huzhou Salon Chemical Main Business

Table 116. Huzhou Salon Chemical Latest Developments



### **List Of Figures**

#### LIST OF FIGURES

- Figure 1. Picture of Butyryl Chloride
- Figure 2. Butyryl Chloride Report Years Considered
- Figure 3. Research Objectives
- Figure 4. Research Methodology
- Figure 5. Research Process and Data Source
- Figure 6. Global Butyryl Chloride Sales Growth Rate 2017-2028 (MT)
- Figure 7. Global Butyryl Chloride Revenue Growth Rate 2017-2028 (\$ Millions)
- Figure 8. Butyryl Chloride Sales by Region (2021 & 2028) & (\$ millions)
- Figure 9. Product Picture of High Purity
- Figure 10. Product Picture of Low Purity
- Figure 11. Global Butyryl Chloride Sales Market Share by Type in 2021
- Figure 12. Global Butyryl Chloride Revenue Market Share by Type (2017-2022)
- Figure 13. Butyryl Chloride Consumed in Pharmaceuticals
- Figure 14. Global Butyryl Chloride Market: Pharmaceuticals (2017-2022) & (MT)
- Figure 15. Butyryl Chloride Consumed in Agrochemicals
- Figure 16. Global Butyryl Chloride Market: Agrochemicals (2017-2022) & (MT)
- Figure 17. Butyryl Chloride Consumed in Electronic Chemicals
- Figure 18. Global Butyryl Chloride Market: Electronic Chemicals (2017-2022) & (MT)
- Figure 19. Butyryl Chloride Consumed in Others
- Figure 20. Global Butyryl Chloride Market: Others (2017-2022) & (MT)
- Figure 21. Global Butyryl Chloride Sales Market Share by Application (2017-2022)
- Figure 22. Global Butyryl Chloride Revenue Market Share by Application in 2021
- Figure 23. Butyryl Chloride Revenue Market by Company in 2021 (\$ Million)
- Figure 24. Global Butyryl Chloride Revenue Market Share by Company in 2021
- Figure 25. Global Butyryl Chloride Sales Market Share by Geographic Region (2017-2022)
- Figure 26. Global Butyryl Chloride Revenue Market Share by Geographic Region in 2021
- Figure 27. Global Butyryl Chloride Sales Market Share by Region (2017-2022)
- Figure 28. Global Butyryl Chloride Revenue Market Share by Country/Region in 2021
- Figure 29. Americas Butyryl Chloride Sales 2017-2022 (MT)
- Figure 30. Americas Butyryl Chloride Revenue 2017-2022 (\$ Millions)
- Figure 31. APAC Butyryl Chloride Sales 2017-2022 (MT)
- Figure 32. APAC Butyryl Chloride Revenue 2017-2022 (\$ Millions)
- Figure 33. Europe Butyryl Chloride Sales 2017-2022 (MT)



- Figure 34. Europe Butyryl Chloride Revenue 2017-2022 (\$ Millions)
- Figure 35. Middle East & Africa Butyryl Chloride Sales 2017-2022 (MT)
- Figure 36. Middle East & Africa Butyryl Chloride Revenue 2017-2022 (\$ Millions)
- Figure 37. Americas Butyryl Chloride Sales Market Share by Country in 2021
- Figure 38. Americas Butyryl Chloride Revenue Market Share by Country in 2021
- Figure 39. United States Butyryl Chloride Revenue Growth 2017-2022 (\$ Millions)
- Figure 40. Canada Butyryl Chloride Revenue Growth 2017-2022 (\$ Millions)
- Figure 41. Mexico Butyryl Chloride Revenue Growth 2017-2022 (\$ Millions)
- Figure 42. Brazil Butyryl Chloride Revenue Growth 2017-2022 (\$ Millions)
- Figure 43. APAC Butyryl Chloride Sales Market Share by Region in 2021
- Figure 44. APAC Butyryl Chloride Revenue Market Share by Regions in 2021
- Figure 45. China Butyryl Chloride Revenue Growth 2017-2022 (\$ Millions)
- Figure 46. Japan Butyryl Chloride Revenue Growth 2017-2022 (\$ Millions)
- Figure 47. South Korea Butyryl Chloride Revenue Growth 2017-2022 (\$ Millions)
- Figure 48. Southeast Asia Butyryl Chloride Revenue Growth 2017-2022 (\$ Millions)
- Figure 49. India Butyryl Chloride Revenue Growth 2017-2022 (\$ Millions)
- Figure 50. Australia Butyryl Chloride Revenue Growth 2017-2022 (\$ Millions)
- Figure 51. Europe Butyryl Chloride Sales Market Share by Country in 2021
- Figure 52. Europe Butyryl Chloride Revenue Market Share by Country in 2021
- Figure 53. Germany Butyryl Chloride Revenue Growth 2017-2022 (\$ Millions)
- Figure 54. France Butyryl Chloride Revenue Growth 2017-2022 (\$ Millions)
- Figure 55. UK Butyryl Chloride Revenue Growth 2017-2022 (\$ Millions)
- Figure 56. Italy Butyryl Chloride Revenue Growth 2017-2022 (\$ Millions)
- Figure 57. Russia Butyryl Chloride Revenue Growth 2017-2022 (\$ Millions)
- Figure 58. Middle East & Africa Butyryl Chloride Sales Market Share by Country in 2021
- Figure 59. Middle East & Africa Butyryl Chloride Revenue Market Share by Country in 2021
- Figure 60. Egypt Butyryl Chloride Revenue Growth 2017-2022 (\$ Millions)
- Figure 61. South Africa Butyryl Chloride Revenue Growth 2017-2022 (\$ Millions)
- Figure 62. Israel Butyryl Chloride Revenue Growth 2017-2022 (\$ Millions)
- Figure 63. Turkey Butyryl Chloride Revenue Growth 2017-2022 (\$ Millions)
- Figure 64. GCC Country Butyryl Chloride Revenue Growth 2017-2022 (\$ Millions)
- Figure 65. Manufacturing Cost Structure Analysis of Butyryl Chloride in 2021
- Figure 66. Manufacturing Process Analysis of Butyryl Chloride
- Figure 67. Industry Chain Structure of Butyryl Chloride
- Figure 68. Channels of Distribution
- Figure 69. Distributors Profiles



#### I would like to order

Product name: Global Butyryl Chloride Market Growth 2022-2028

Product link: https://marketpublishers.com/r/G120AA4BEC4DEN.html

Price: US\$ 3,660.00 (Single User License / Electronic Delivery)

If you want to order Corporate License or Hard Copy, please, contact our Customer

Service:

info@marketpublishers.com

## **Payment**

To pay by Credit Card (Visa, MasterCard, American Express, PayPal), please, click button on product page <a href="https://marketpublishers.com/r/G120AA4BEC4DEN.html">https://marketpublishers.com/r/G120AA4BEC4DEN.html</a>

To pay by Wire Transfer, please, fill in your contact details in the form below:

First name:	
Last name:	
Email:	
Company:	
Address:	
City:	
Zip code:	
Country:	
Tel:	
Fax:	
Your message:	
	**All fields are required
	Custumer signature

Please, note that by ordering from marketpublishers.com you are agreeing to our Terms & Conditions at <a href="https://marketpublishers.com/docs/terms.html">https://marketpublishers.com/docs/terms.html</a>

To place an order via fax simply print this form, fill in the information below and fax the completed form to +44 20 7900 3970