

Global Butyl Sealants Market Growth 2024-2030

https://marketpublishers.com/r/G008B36CAD23EN.html

Date: June 2024

Pages: 116

Price: US\$ 3,660.00 (Single User License)

ID: G008B36CAD23EN

Abstracts

The report requires updating with new data and is sent in 48 hours after order is placed.

According to our LPI (LP Information) latest study, the global Butyl Sealants market size was valued at US\$ million in 2023. With growing demand in downstream market, the Butyl Sealants is forecast to a readjusted size of US\$ million by 2030 with a CAGR of % during review period.

The research report highlights the growth potential of the global Butyl Sealants market. Butyl Sealants are expected to show stable growth in the future market. However, product differentiation, reducing costs, and supply chain optimization remain crucial for the widespread adoption of Butyl Sealants. Market players need to invest in research and development, forge strategic partnerships, and align their offerings with evolving consumer preferences to capitalize on the immense opportunities presented by the Butyl Sealants market.

Butyl Sealant is formulated from a blend of butyl rubber and polyisobutylene to form an economical, flexible sealant.

Key Features:

The report on Butyl Sealants market reflects various aspects and provide valuable insights into the industry.

Market Size and Growth: The research report provide an overview of the current size and growth of the Butyl Sealants market. It may include historical data, market segmentation by Type (e.g., Vulcanized, Non-Vulcanized), and regional breakdowns.

Market Drivers and Challenges: The report can identify and analyse the factors driving



the growth of the Butyl Sealants market, such as government regulations, environmental concerns, technological advancements, and changing consumer preferences. It can also highlight the challenges faced by the industry, including infrastructure limitations, range anxiety, and high upfront costs.

Competitive Landscape: The research report provides analysis of the competitive landscape within the Butyl Sealants market. It includes profiles of key players, their market share, strategies, and product offerings. The report can also highlight emerging players and their potential impact on the market.

Technological Developments: The research report can delve into the latest technological developments in the Butyl Sealants industry. This include advancements in Butyl Sealants technology, Butyl Sealants new entrants, Butyl Sealants new investment, and other innovations that are shaping the future of Butyl Sealants.

Downstream Procumbent Preference: The report can shed light on customer procumbent behaviour and adoption trends in the Butyl Sealants market. It includes factors influencing customer 'purchasing decisions, preferences for Butyl Sealants product.

Government Policies and Incentives: The research report analyse the impact of government policies and incentives on the Butyl Sealants market. This may include an assessment of regulatory frameworks, subsidies, tax incentives, and other measures aimed at promoting Butyl Sealants market. The report also evaluates the effectiveness of these policies in driving market growth.

Environmental Impact and Sustainability: The research report assess the environmental impact and sustainability aspects of the Butyl Sealants market.

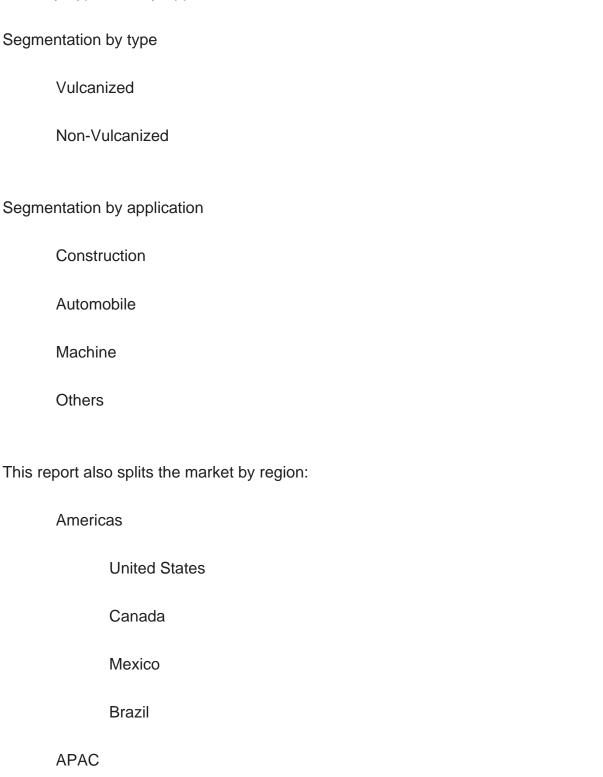
Market Forecasts and Future Outlook: Based on the analysis conducted, the research report provide market forecasts and outlook for the Butyl Sealants industry. This includes projections of market size, growth rates, regional trends, and predictions on technological advancements and policy developments.

Recommendations and Opportunities: The report conclude with recommendations for industry stakeholders, policymakers, and investors. It highlights potential opportunities for market players to capitalize on emerging trends, overcome challenges, and contribute to the growth and development of the Butyl Sealants market.



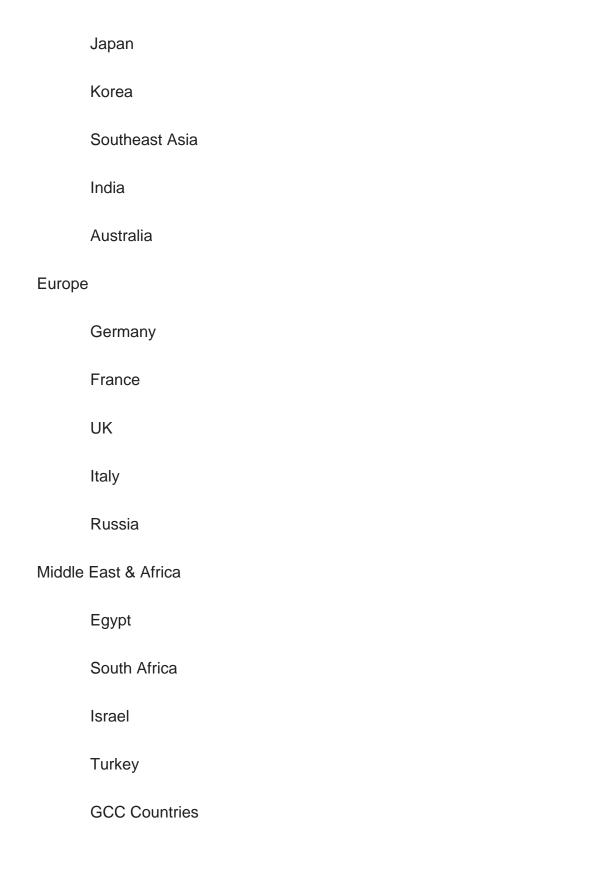
Market Segmentation:

Butyl Sealants market is split by Type and by Application. For the period 2019-2030, the growth among segments provides accurate calculations and forecasts for consumption value by Type, and by Application in terms of volume and value.



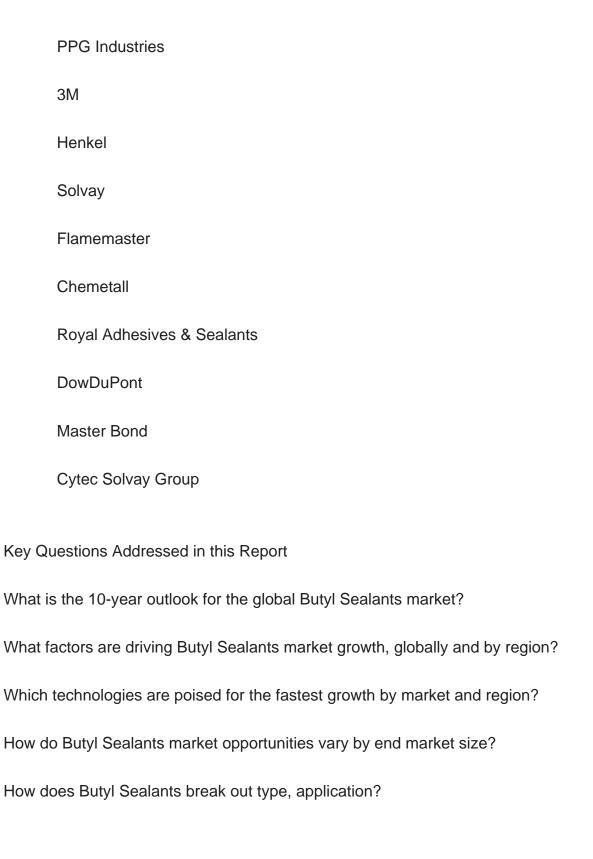
China





The below companies that are profiled have been selected based on inputs gathered from primary experts and analyzing the company's coverage, product portfolio, its market penetration.







Contents

1 SCOPE OF THE REPORT

- 1.1 Market Introduction
- 1.2 Years Considered
- 1.3 Research Objectives
- 1.4 Market Research Methodology
- 1.5 Research Process and Data Source
- 1.6 Economic Indicators
- 1.7 Currency Considered
- 1.8 Market Estimation Caveats

2 EXECUTIVE SUMMARY

- 2.1 World Market Overview
 - 2.1.1 Global Butyl Sealants Annual Sales 2019-2030
- 2.1.2 World Current & Future Analysis for Butyl Sealants by Geographic Region, 2019, 2023 & 2030
- 2.1.3 World Current & Future Analysis for Butyl Sealants by Country/Region, 2019, 2023 & 2030
- 2.2 Butyl Sealants Segment by Type
 - 2.2.1 Vulcanized
 - 2.2.2 Non-Vulcanized
- 2.3 Butyl Sealants Sales by Type
 - 2.3.1 Global Butyl Sealants Sales Market Share by Type (2019-2024)
 - 2.3.2 Global Butyl Sealants Revenue and Market Share by Type (2019-2024)
 - 2.3.3 Global Butyl Sealants Sale Price by Type (2019-2024)
- 2.4 Butyl Sealants Segment by Application
 - 2.4.1 Construction
 - 2.4.2 Automobile
 - 2.4.3 Machine
 - 2.4.4 Others
- 2.5 Butyl Sealants Sales by Application
 - 2.5.1 Global Butyl Sealants Sale Market Share by Application (2019-2024)
 - 2.5.2 Global Butyl Sealants Revenue and Market Share by Application (2019-2024)
 - 2.5.3 Global Butyl Sealants Sale Price by Application (2019-2024)

3 GLOBAL BUTYL SEALANTS BY COMPANY



- 3.1 Global Butyl Sealants Breakdown Data by Company
 - 3.1.1 Global Butyl Sealants Annual Sales by Company (2019-2024)
 - 3.1.2 Global Butyl Sealants Sales Market Share by Company (2019-2024)
- 3.2 Global Butyl Sealants Annual Revenue by Company (2019-2024)
 - 3.2.1 Global Butyl Sealants Revenue by Company (2019-2024)
- 3.2.2 Global Butyl Sealants Revenue Market Share by Company (2019-2024)
- 3.3 Global Butyl Sealants Sale Price by Company
- 3.4 Key Manufacturers Butyl Sealants Producing Area Distribution, Sales Area, Product Type
- 3.4.1 Key Manufacturers Butyl Sealants Product Location Distribution
- 3.4.2 Players Butyl Sealants Products Offered
- 3.5 Market Concentration Rate Analysis
 - 3.5.1 Competition Landscape Analysis
 - 3.5.2 Concentration Ratio (CR3, CR5 and CR10) & (2019-2024)
- 3.6 New Products and Potential Entrants
- 3.7 Mergers & Acquisitions, Expansion

4 WORLD HISTORIC REVIEW FOR BUTYL SEALANTS BY GEOGRAPHIC REGION

- 4.1 World Historic Butyl Sealants Market Size by Geographic Region (2019-2024)
 - 4.1.1 Global Butyl Sealants Annual Sales by Geographic Region (2019-2024)
 - 4.1.2 Global Butyl Sealants Annual Revenue by Geographic Region (2019-2024)
- 4.2 World Historic Butyl Sealants Market Size by Country/Region (2019-2024)
 - 4.2.1 Global Butyl Sealants Annual Sales by Country/Region (2019-2024)
 - 4.2.2 Global Butyl Sealants Annual Revenue by Country/Region (2019-2024)
- 4.3 Americas Butyl Sealants Sales Growth
- 4.4 APAC Butyl Sealants Sales Growth
- 4.5 Europe Butyl Sealants Sales Growth
- 4.6 Middle East & Africa Butyl Sealants Sales Growth

5 AMERICAS

- 5.1 Americas Butyl Sealants Sales by Country
 - 5.1.1 Americas Butyl Sealants Sales by Country (2019-2024)
 - 5.1.2 Americas Butyl Sealants Revenue by Country (2019-2024)
- 5.2 Americas Butyl Sealants Sales by Type
- 5.3 Americas Butyl Sealants Sales by Application
- 5.4 United States



- 5.5 Canada
- 5.6 Mexico
- 5.7 Brazil

6 APAC

- 6.1 APAC Butyl Sealants Sales by Region
 - 6.1.1 APAC Butyl Sealants Sales by Region (2019-2024)
 - 6.1.2 APAC Butyl Sealants Revenue by Region (2019-2024)
- 6.2 APAC Butyl Sealants Sales by Type
- 6.3 APAC Butyl Sealants Sales by Application
- 6.4 China
- 6.5 Japan
- 6.6 South Korea
- 6.7 Southeast Asia
- 6.8 India
- 6.9 Australia
- 6.10 China Taiwan

7 EUROPE

- 7.1 Europe Butyl Sealants by Country
 - 7.1.1 Europe Butyl Sealants Sales by Country (2019-2024)
 - 7.1.2 Europe Butyl Sealants Revenue by Country (2019-2024)
- 7.2 Europe Butyl Sealants Sales by Type
- 7.3 Europe Butyl Sealants Sales by Application
- 7.4 Germany
- 7.5 France
- 7.6 UK
- 7.7 Italy
- 7.8 Russia

8 MIDDLE EAST & AFRICA

- 8.1 Middle East & Africa Butyl Sealants by Country
 - 8.1.1 Middle East & Africa Butyl Sealants Sales by Country (2019-2024)
 - 8.1.2 Middle East & Africa Butyl Sealants Revenue by Country (2019-2024)
- 8.2 Middle East & Africa Butyl Sealants Sales by Type
- 8.3 Middle East & Africa Butyl Sealants Sales by Application



- 8.4 Egypt
- 8.5 South Africa
- 8.6 Israel
- 8.7 Turkey
- 8.8 GCC Countries

9 MARKET DRIVERS, CHALLENGES AND TRENDS

- 9.1 Market Drivers & Growth Opportunities
- 9.2 Market Challenges & Risks
- 9.3 Industry Trends

10 MANUFACTURING COST STRUCTURE ANALYSIS

- 10.1 Raw Material and Suppliers
- 10.2 Manufacturing Cost Structure Analysis of Butyl Sealants
- 10.3 Manufacturing Process Analysis of Butyl Sealants
- 10.4 Industry Chain Structure of Butyl Sealants

11 MARKETING, DISTRIBUTORS AND CUSTOMER

- 11.1 Sales Channel
 - 11.1.1 Direct Channels
 - 11.1.2 Indirect Channels
- 11.2 Butyl Sealants Distributors
- 11.3 Butyl Sealants Customer

12 WORLD FORECAST REVIEW FOR BUTYL SEALANTS BY GEOGRAPHIC REGION

- 12.1 Global Butyl Sealants Market Size Forecast by Region
 - 12.1.1 Global Butyl Sealants Forecast by Region (2025-2030)
- 12.1.2 Global Butyl Sealants Annual Revenue Forecast by Region (2025-2030)
- 12.2 Americas Forecast by Country
- 12.3 APAC Forecast by Region
- 12.4 Europe Forecast by Country
- 12.5 Middle East & Africa Forecast by Country
- 12.6 Global Butyl Sealants Forecast by Type
- 12.7 Global Butyl Sealants Forecast by Application



13 KEY PLAYERS ANALYSIS

	_		$\overline{}$			
1	~ 1	P	$P(\exists$	Indi	ustr	IDS

- 13.1.1 PPG Industries Company Information
- 13.1.2 PPG Industries Butyl Sealants Product Portfolios and Specifications
- 13.1.3 PPG Industries Butyl Sealants Sales, Revenue, Price and Gross Margin (2019-2024)
 - 13.1.4 PPG Industries Main Business Overview
- 13.1.5 PPG Industries Latest Developments

13.2 3M

- 13.2.1 3M Company Information
- 13.2.2 3M Butyl Sealants Product Portfolios and Specifications
- 13.2.3 3M Butyl Sealants Sales, Revenue, Price and Gross Margin (2019-2024)
- 13.2.4 3M Main Business Overview
- 13.2.5 3M Latest Developments

13.3 Henkel

- 13.3.1 Henkel Company Information
- 13.3.2 Henkel Butyl Sealants Product Portfolios and Specifications
- 13.3.3 Henkel Butyl Sealants Sales, Revenue, Price and Gross Margin (2019-2024)
- 13.3.4 Henkel Main Business Overview
- 13.3.5 Henkel Latest Developments

13.4 Solvay

- 13.4.1 Solvay Company Information
- 13.4.2 Solvay Butyl Sealants Product Portfolios and Specifications
- 13.4.3 Solvay Butyl Sealants Sales, Revenue, Price and Gross Margin (2019-2024)
- 13.4.4 Solvay Main Business Overview
- 13.4.5 Solvay Latest Developments

13.5 Flamemaster

- 13.5.1 Flamemaster Company Information
- 13.5.2 Flamemaster Butyl Sealants Product Portfolios and Specifications
- 13.5.3 Flamemaster Butyl Sealants Sales, Revenue, Price and Gross Margin

(2019-2024)

- 13.5.4 Flamemaster Main Business Overview
- 13.5.5 Flamemaster Latest Developments

13.6 Chemetall

- 13.6.1 Chemetall Company Information
- 13.6.2 Chemetall Butyl Sealants Product Portfolios and Specifications
- 13.6.3 Chemetall Butyl Sealants Sales, Revenue, Price and Gross Margin (2019-2024)



- 13.6.4 Chemetall Main Business Overview
- 13.6.5 Chemetall Latest Developments
- 13.7 Royal Adhesives & Sealants
 - 13.7.1 Royal Adhesives & Sealants Company Information
- 13.7.2 Royal Adhesives & Sealants Butyl Sealants Product Portfolios and Specifications
- 13.7.3 Royal Adhesives & Sealants Butyl Sealants Sales, Revenue, Price and Gross Margin (2019-2024)
 - 13.7.4 Royal Adhesives & Sealants Main Business Overview
 - 13.7.5 Royal Adhesives & Sealants Latest Developments
- 13.8 DowDuPont
 - 13.8.1 DowDuPont Company Information
 - 13.8.2 DowDuPont Butyl Sealants Product Portfolios and Specifications
- 13.8.3 DowDuPont Butyl Sealants Sales, Revenue, Price and Gross Margin (2019-2024)
 - 13.8.4 DowDuPont Main Business Overview
 - 13.8.5 DowDuPont Latest Developments
- 13.9 Master Bond
 - 13.9.1 Master Bond Company Information
 - 13.9.2 Master Bond Butyl Sealants Product Portfolios and Specifications
- 13.9.3 Master Bond Butyl Sealants Sales, Revenue, Price and Gross Margin (2019-2024)
 - 13.9.4 Master Bond Main Business Overview
 - 13.9.5 Master Bond Latest Developments
- 13.10 Cytec Solvay Group
- 13.10.1 Cytec Solvay Group Company Information
- 13.10.2 Cytec Solvay Group Butyl Sealants Product Portfolios and Specifications
- 13.10.3 Cytec Solvay Group Butyl Sealants Sales, Revenue, Price and Gross Margin (2019-2024)
 - 13.10.4 Cytec Solvay Group Main Business Overview
 - 13.10.5 Cytec Solvay Group Latest Developments

14 RESEARCH FINDINGS AND CONCLUSION



List Of Tables

LIST OF TABLES

- Table 1. Butyl Sealants Annual Sales CAGR by Geographic Region (2019, 2023 &
- 2030) & (\$ millions)
- Table 2. Butyl Sealants Annual Sales CAGR by Country/Region (2019, 2023 & 2030) & (\$ millions)
- Table 3. Major Players of Vulcanized
- Table 4. Major Players of Non-Vulcanized
- Table 5. Global Butyl Sealants Sales by Type (2019-2024) & (Kiloton)
- Table 6. Global Butyl Sealants Sales Market Share by Type (2019-2024)
- Table 7. Global Butyl Sealants Revenue by Type (2019-2024) & (\$ million)
- Table 8. Global Butyl Sealants Revenue Market Share by Type (2019-2024)
- Table 9. Global Butyl Sealants Sale Price by Type (2019-2024) & (US\$/Ton)
- Table 10. Global Butyl Sealants Sales by Application (2019-2024) & (Kiloton)
- Table 11. Global Butyl Sealants Sales Market Share by Application (2019-2024)
- Table 12. Global Butyl Sealants Revenue by Application (2019-2024)
- Table 13. Global Butyl Sealants Revenue Market Share by Application (2019-2024)
- Table 14. Global Butyl Sealants Sale Price by Application (2019-2024) & (US\$/Ton)
- Table 15. Global Butyl Sealants Sales by Company (2019-2024) & (Kiloton)
- Table 16. Global Butyl Sealants Sales Market Share by Company (2019-2024)
- Table 17. Global Butyl Sealants Revenue by Company (2019-2024) (\$ Millions)
- Table 18. Global Butyl Sealants Revenue Market Share by Company (2019-2024)
- Table 19. Global Butyl Sealants Sale Price by Company (2019-2024) & (US\$/Ton)
- Table 20. Key Manufacturers Butyl Sealants Producing Area Distribution and Sales Area
- Table 21. Players Butyl Sealants Products Offered
- Table 22. Butyl Sealants Concentration Ratio (CR3, CR5 and CR10) & (2019-2024)
- Table 23. New Products and Potential Entrants
- Table 24. Mergers & Acquisitions, Expansion
- Table 25. Global Butyl Sealants Sales by Geographic Region (2019-2024) & (Kiloton)
- Table 26. Global Butyl Sealants Sales Market Share Geographic Region (2019-2024)
- Table 27. Global Butyl Sealants Revenue by Geographic Region (2019-2024) & (\$ millions)
- Table 28. Global Butyl Sealants Revenue Market Share by Geographic Region (2019-2024)
- Table 29. Global Butyl Sealants Sales by Country/Region (2019-2024) & (Kiloton)
- Table 30. Global Butyl Sealants Sales Market Share by Country/Region (2019-2024)



- Table 31. Global Butyl Sealants Revenue by Country/Region (2019-2024) & (\$ millions)
- Table 32. Global Butyl Sealants Revenue Market Share by Country/Region (2019-2024)
- Table 33. Americas Butyl Sealants Sales by Country (2019-2024) & (Kiloton)
- Table 34. Americas Butyl Sealants Sales Market Share by Country (2019-2024)
- Table 35. Americas Butyl Sealants Revenue by Country (2019-2024) & (\$ Millions)
- Table 36. Americas Butyl Sealants Revenue Market Share by Country (2019-2024)
- Table 37. Americas Butyl Sealants Sales by Type (2019-2024) & (Kiloton)
- Table 38. Americas Butyl Sealants Sales by Application (2019-2024) & (Kiloton)
- Table 39. APAC Butyl Sealants Sales by Region (2019-2024) & (Kiloton)
- Table 40. APAC Butyl Sealants Sales Market Share by Region (2019-2024)
- Table 41. APAC Butyl Sealants Revenue by Region (2019-2024) & (\$ Millions)
- Table 42. APAC Butyl Sealants Revenue Market Share by Region (2019-2024)
- Table 43. APAC Butyl Sealants Sales by Type (2019-2024) & (Kiloton)
- Table 44. APAC Butyl Sealants Sales by Application (2019-2024) & (Kiloton)
- Table 45. Europe Butyl Sealants Sales by Country (2019-2024) & (Kiloton)
- Table 46. Europe Butyl Sealants Sales Market Share by Country (2019-2024)
- Table 47. Europe Butyl Sealants Revenue by Country (2019-2024) & (\$ Millions)
- Table 48. Europe Butyl Sealants Revenue Market Share by Country (2019-2024)
- Table 49. Europe Butyl Sealants Sales by Type (2019-2024) & (Kiloton)
- Table 50. Europe Butyl Sealants Sales by Application (2019-2024) & (Kiloton)
- Table 51. Middle East & Africa Butyl Sealants Sales by Country (2019-2024) & (Kiloton)
- Table 52. Middle East & Africa Butyl Sealants Sales Market Share by Country (2019-2024)
- Table 53. Middle East & Africa Butyl Sealants Revenue by Country (2019-2024) & (\$ Millions)
- Table 54. Middle East & Africa Butyl Sealants Revenue Market Share by Country (2019-2024)
- Table 55. Middle East & Africa Butyl Sealants Sales by Type (2019-2024) & (Kiloton)
- Table 56. Middle East & Africa Butyl Sealants Sales by Application (2019-2024) & (Kiloton)
- Table 57. Key Market Drivers & Growth Opportunities of Butyl Sealants
- Table 58. Key Market Challenges & Risks of Butyl Sealants
- Table 59. Key Industry Trends of Butyl Sealants
- Table 60. Butyl Sealants Raw Material
- Table 61. Key Suppliers of Raw Materials
- Table 62. Butyl Sealants Distributors List
- Table 63. Butyl Sealants Customer List
- Table 64. Global Butyl Sealants Sales Forecast by Region (2025-2030) & (Kiloton)
- Table 65. Global Butyl Sealants Revenue Forecast by Region (2025-2030) & (\$



millions)

Table 66. Americas Butyl Sealants Sales Forecast by Country (2025-2030) & (Kiloton)

Table 67. Americas Butyl Sealants Revenue Forecast by Country (2025-2030) & (\$

millions)

Table 68. APAC Butyl Sealants Sales Forecast by Region (2025-2030) & (Kiloton)

Table 69. APAC Butyl Sealants Revenue Forecast by Region (2025-2030) & (\$ millions)

Table 70. Europe Butyl Sealants Sales Forecast by Country (2025-2030) & (Kiloton)

Table 71. Europe Butyl Sealants Revenue Forecast by Country (2025-2030) & (\$ millions)

Table 72. Middle East & Africa Butyl Sealants Sales Forecast by Country (2025-2030) & (Kiloton)

Table 73. Middle East & Africa Butyl Sealants Revenue Forecast by Country (2025-2030) & (\$ millions)

Table 74. Global Butyl Sealants Sales Forecast by Type (2025-2030) & (Kiloton)

Table 75. Global Butyl Sealants Revenue Forecast by Type (2025-2030) & (\$ Millions)

Table 76. Global Butyl Sealants Sales Forecast by Application (2025-2030) & (Kiloton)

Table 77. Global Butyl Sealants Revenue Forecast by Application (2025-2030) & (\$ Millions)

Table 78. PPG Industries Basic Information, Butyl Sealants Manufacturing Base, Sales Area and Its Competitors

Table 79. PPG Industries Butyl Sealants Product Portfolios and Specifications

Table 80. PPG Industries Butyl Sealants Sales (Kiloton), Revenue (\$ Million), Price (US\$/Ton) and Gross Margin (2019-2024)

Table 81. PPG Industries Main Business

Table 82. PPG Industries Latest Developments

Table 83. 3M Basic Information, Butyl Sealants Manufacturing Base, Sales Area and Its Competitors

Table 84. 3M Butyl Sealants Product Portfolios and Specifications

Table 85. 3M Butyl Sealants Sales (Kiloton), Revenue (\$ Million), Price (US\$/Ton) and Gross Margin (2019-2024)

Table 86. 3M Main Business

Table 87. 3M Latest Developments

Table 88. Henkel Basic Information, Butyl Sealants Manufacturing Base, Sales Area and Its Competitors

Table 89. Henkel Butyl Sealants Product Portfolios and Specifications

Table 90. Henkel Butyl Sealants Sales (Kiloton), Revenue (\$ Million), Price (US\$/Ton) and Gross Margin (2019-2024)

Table 91. Henkel Main Business

Table 92. Henkel Latest Developments



Table 93. Solvay Basic Information, Butyl Sealants Manufacturing Base, Sales Area and Its Competitors

Table 94. Solvay Butyl Sealants Product Portfolios and Specifications

Table 95. Solvay Butyl Sealants Sales (Kiloton), Revenue (\$ Million), Price (US\$/Ton) and Gross Margin (2019-2024)

Table 96. Solvay Main Business

Table 97. Solvay Latest Developments

Table 98. Flamemaster Basic Information, Butyl Sealants Manufacturing Base, Sales Area and Its Competitors

Table 99. Flamemaster Butyl Sealants Product Portfolios and Specifications

Table 100. Flamemaster Butyl Sealants Sales (Kiloton), Revenue (\$ Million), Price (US\$/Ton) and Gross Margin (2019-2024)

Table 101. Flamemaster Main Business

Table 102. Flamemaster Latest Developments

Table 103. Chemetall Basic Information, Butyl Sealants Manufacturing Base, Sales Area and Its Competitors

Table 104. Chemetall Butyl Sealants Product Portfolios and Specifications

Table 105. Chemetall Butyl Sealants Sales (Kiloton), Revenue (\$ Million), Price

(US\$/Ton) and Gross Margin (2019-2024)

Table 106. Chemetall Main Business

Table 107. Chemetall Latest Developments

Table 108. Royal Adhesives & Sealants Basic Information, Butyl Sealants

Manufacturing Base, Sales Area and Its Competitors

Table 109. Royal Adhesives & Sealants Butyl Sealants Product Portfolios and Specifications

Table 110. Royal Adhesives & Sealants Butyl Sealants Sales (Kiloton), Revenue (\$

Million), Price (US\$/Ton) and Gross Margin (2019-2024)

Table 111. Royal Adhesives & Sealants Main Business

Table 112. Royal Adhesives & Sealants Latest Developments

Table 113. DowDuPont Basic Information, Butyl Sealants Manufacturing Base, Sales Area and Its Competitors

Table 114. DowDuPont Butyl Sealants Product Portfolios and Specifications

Table 115. DowDuPont Butyl Sealants Sales (Kiloton), Revenue (\$ Million), Price

(US\$/Ton) and Gross Margin (2019-2024)

Table 116. DowDuPont Main Business

Table 117. DowDuPont Latest Developments

Table 118. Master Bond Basic Information, Butyl Sealants Manufacturing Base, Sales Area and Its Competitors

Table 119. Master Bond Butyl Sealants Product Portfolios and Specifications



Table 120. Master Bond Butyl Sealants Sales (Kiloton), Revenue (\$ Million), Price

(US\$/Ton) and Gross Margin (2019-2024)

Table 121. Master Bond Main Business

Table 122. Master Bond Latest Developments

Table 123. Cytec Solvay Group Basic Information, Butyl Sealants Manufacturing Base,

Sales Area and Its Competitors

Table 124. Cytec Solvay Group Butyl Sealants Product Portfolios and Specifications

Table 125. Cytec Solvay Group Butyl Sealants Sales (Kiloton), Revenue (\$ Million),

Price (US\$/Ton) and Gross Margin (2019-2024)

Table 126. Cytec Solvay Group Main Business

Table 127. Cytec Solvay Group Latest Developments



List Of Figures

LIST OF FIGURES

- Figure 1. Picture of Butyl Sealants
- Figure 2. Butyl Sealants Report Years Considered
- Figure 3. Research Objectives
- Figure 4. Research Methodology
- Figure 5. Research Process and Data Source
- Figure 6. Global Butyl Sealants Sales Growth Rate 2019-2030 (Kiloton)
- Figure 7. Global Butyl Sealants Revenue Growth Rate 2019-2030 (\$ Millions)
- Figure 8. Butyl Sealants Sales by Region (2019, 2023 & 2030) & (\$ Millions)
- Figure 9. Product Picture of Vulcanized
- Figure 10. Product Picture of Non-Vulcanized
- Figure 11. Global Butyl Sealants Sales Market Share by Type in 2023
- Figure 12. Global Butyl Sealants Revenue Market Share by Type (2019-2024)
- Figure 13. Butyl Sealants Consumed in Construction
- Figure 14. Global Butyl Sealants Market: Construction (2019-2024) & (Kiloton)
- Figure 15. Butyl Sealants Consumed in Automobile
- Figure 16. Global Butyl Sealants Market: Automobile (2019-2024) & (Kiloton)
- Figure 17. Butyl Sealants Consumed in Machine
- Figure 18. Global Butyl Sealants Market: Machine (2019-2024) & (Kiloton)
- Figure 19. Butyl Sealants Consumed in Others
- Figure 20. Global Butyl Sealants Market: Others (2019-2024) & (Kiloton)
- Figure 21. Global Butyl Sealants Sales Market Share by Application (2023)
- Figure 22. Global Butyl Sealants Revenue Market Share by Application in 2023
- Figure 23. Butyl Sealants Sales Market by Company in 2023 (Kiloton)
- Figure 24. Global Butyl Sealants Sales Market Share by Company in 2023
- Figure 25. Butyl Sealants Revenue Market by Company in 2023 (\$ Million)
- Figure 26. Global Butyl Sealants Revenue Market Share by Company in 2023
- Figure 27. Global Butyl Sealants Sales Market Share by Geographic Region (2019-2024)
- Figure 28. Global Butyl Sealants Revenue Market Share by Geographic Region in 2023
- Figure 29. Americas Butyl Sealants Sales 2019-2024 (Kiloton)
- Figure 30. Americas Butyl Sealants Revenue 2019-2024 (\$ Millions)
- Figure 31. APAC Butyl Sealants Sales 2019-2024 (Kiloton)
- Figure 32. APAC Butyl Sealants Revenue 2019-2024 (\$ Millions)
- Figure 33. Europe Butyl Sealants Sales 2019-2024 (Kiloton)
- Figure 34. Europe Butyl Sealants Revenue 2019-2024 (\$ Millions)



- Figure 35. Middle East & Africa Butyl Sealants Sales 2019-2024 (Kiloton)
- Figure 36. Middle East & Africa Butyl Sealants Revenue 2019-2024 (\$ Millions)
- Figure 37. Americas Butyl Sealants Sales Market Share by Country in 2023
- Figure 38. Americas Butyl Sealants Revenue Market Share by Country in 2023
- Figure 39. Americas Butyl Sealants Sales Market Share by Type (2019-2024)
- Figure 40. Americas Butyl Sealants Sales Market Share by Application (2019-2024)
- Figure 41. United States Butyl Sealants Revenue Growth 2019-2024 (\$ Millions)
- Figure 42. Canada Butyl Sealants Revenue Growth 2019-2024 (\$ Millions)
- Figure 43. Mexico Butyl Sealants Revenue Growth 2019-2024 (\$ Millions)
- Figure 44. Brazil Butyl Sealants Revenue Growth 2019-2024 (\$ Millions)
- Figure 45. APAC Butyl Sealants Sales Market Share by Region in 2023
- Figure 46. APAC Butyl Sealants Revenue Market Share by Regions in 2023
- Figure 47. APAC Butyl Sealants Sales Market Share by Type (2019-2024)
- Figure 48. APAC Butyl Sealants Sales Market Share by Application (2019-2024)
- Figure 49. China Butyl Sealants Revenue Growth 2019-2024 (\$ Millions)
- Figure 50. Japan Butyl Sealants Revenue Growth 2019-2024 (\$ Millions)
- Figure 51. South Korea Butyl Sealants Revenue Growth 2019-2024 (\$ Millions)
- Figure 52. Southeast Asia Butyl Sealants Revenue Growth 2019-2024 (\$ Millions)
- Figure 53. India Butyl Sealants Revenue Growth 2019-2024 (\$ Millions)
- Figure 54. Australia Butyl Sealants Revenue Growth 2019-2024 (\$ Millions)
- Figure 55. China Taiwan Butyl Sealants Revenue Growth 2019-2024 (\$ Millions)
- Figure 56. Europe Butyl Sealants Sales Market Share by Country in 2023
- Figure 57. Europe Butyl Sealants Revenue Market Share by Country in 2023
- Figure 58. Europe Butyl Sealants Sales Market Share by Type (2019-2024)
- Figure 59. Europe Butyl Sealants Sales Market Share by Application (2019-2024)
- Figure 60. Germany Butyl Sealants Revenue Growth 2019-2024 (\$ Millions)
- Figure 61. France Butyl Sealants Revenue Growth 2019-2024 (\$ Millions)
- Figure 62. UK Butyl Sealants Revenue Growth 2019-2024 (\$ Millions)
- Figure 63. Italy Butyl Sealants Revenue Growth 2019-2024 (\$ Millions)
- Figure 64. Russia Butyl Sealants Revenue Growth 2019-2024 (\$ Millions)
- Figure 65. Middle East & Africa Butyl Sealants Sales Market Share by Country in 2023
- Figure 66. Middle East & Africa Butyl Sealants Revenue Market Share by Country in 2023
- Figure 67. Middle East & Africa Butyl Sealants Sales Market Share by Type (2019-2024)
- Figure 68. Middle East & Africa Butyl Sealants Sales Market Share by Application (2019-2024)
- Figure 69. Egypt Butyl Sealants Revenue Growth 2019-2024 (\$ Millions)
- Figure 70. South Africa Butyl Sealants Revenue Growth 2019-2024 (\$ Millions)



- Figure 71. Israel Butyl Sealants Revenue Growth 2019-2024 (\$ Millions)
- Figure 72. Turkey Butyl Sealants Revenue Growth 2019-2024 (\$ Millions)
- Figure 73. GCC Country Butyl Sealants Revenue Growth 2019-2024 (\$ Millions)
- Figure 74. Manufacturing Cost Structure Analysis of Butyl Sealants in 2023
- Figure 75. Manufacturing Process Analysis of Butyl Sealants
- Figure 76. Industry Chain Structure of Butyl Sealants
- Figure 77. Channels of Distribution
- Figure 78. Global Butyl Sealants Sales Market Forecast by Region (2025-2030)
- Figure 79. Global Butyl Sealants Revenue Market Share Forecast by Region (2025-2030)
- Figure 80. Global Butyl Sealants Sales Market Share Forecast by Type (2025-2030)
- Figure 81. Global Butyl Sealants Revenue Market Share Forecast by Type (2025-2030)
- Figure 82. Global Butyl Sealants Sales Market Share Forecast by Application (2025-2030)
- Figure 83. Global Butyl Sealants Revenue Market Share Forecast by Application (2025-2030)



I would like to order

Product name: Global Butyl Sealants Market Growth 2024-2030

Product link: https://marketpublishers.com/r/G008B36CAD23EN.html

Price: US\$ 3,660.00 (Single User License / Electronic Delivery)

If you want to order Corporate License or Hard Copy, please, contact our Customer

Service:

info@marketpublishers.com

Payment

To pay by Credit Card (Visa, MasterCard, American Express, PayPal), please, click button on product page https://marketpublishers.com/r/G008B36CAD23EN.html

To pay by Wire Transfer, please, fill in your contact details in the form below:

First name:			
Last name:			
Email:			
Company:			
Address:			
City:			
Zip code:			
Country:			
Tel:			
Fax:			
Your message:			
	**All fields are required		
	Custumer signature		

Please, note that by ordering from marketpublishers.com you are agreeing to our Terms & Conditions at https://marketpublishers.com/docs/terms.html

To place an order via fax simply print this form, fill in the information below and fax the completed form to +44 20 7900 3970