

Global Butyl Adhesives Market Growth 2020-2025

https://marketpublishers.com/r/G8F7FDFCA94EN.html

Date: November 2020

Pages: 165

Price: US\$ 3,660.00 (Single User License)

ID: G8F7FDFCA94EN

Abstracts

The report requires updating with new data and is sent in 48 hours after order is placed.

According to this study, over the next five years the Butyl Adhesives market will register a 5.0%% CAGR in terms of revenue, the global market size will reach \$ 874.4 million by 2025, from \$ 719.9 million in 2019. In particular, this report presents the global market share (sales and revenue) of key companies in Butyl Adhesives business, shared in Chapter 3.

This report presents a comprehensive overview, market shares, and growth opportunities of Butyl Adhesives market by product type, application, key manufacturers and key regions and countries.

This study specially analyses the impact of Covid-19 outbreak on the Butyl Adhesives, covering the supply chain analysis, impact assessment to the Butyl Adhesives market size growth rate in several scenarios, and the measures to be undertaken by Butyl Adhesives companies in response to the COVID-19 epidemic.

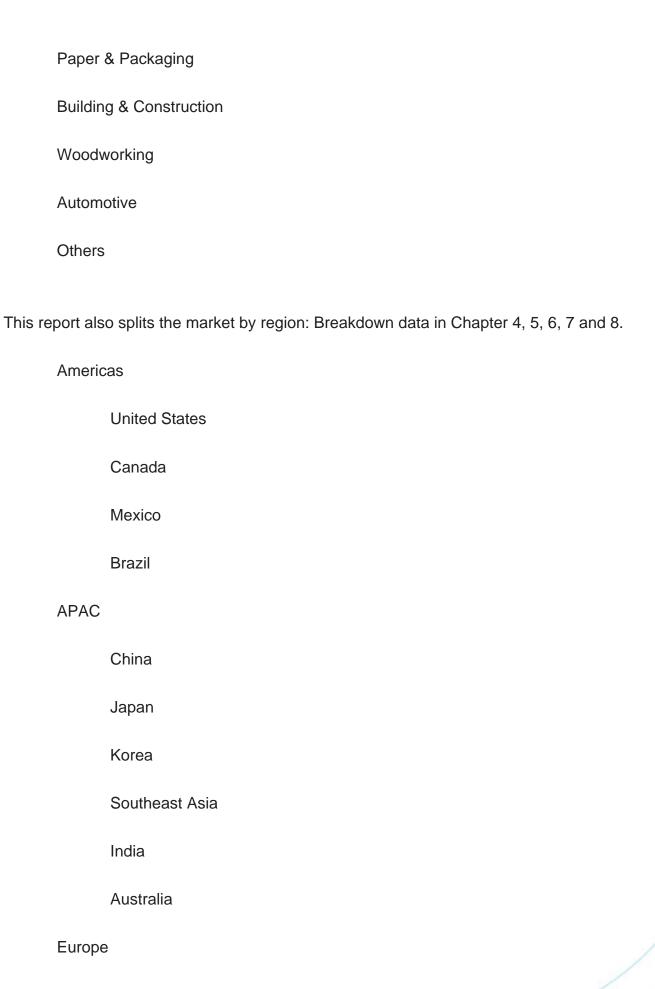
Segmentation by type: breakdown data from 2015 to 2020, in Section 2.3; and forecast to 2025 in section 11.7.

Butyl Adhesive Tape

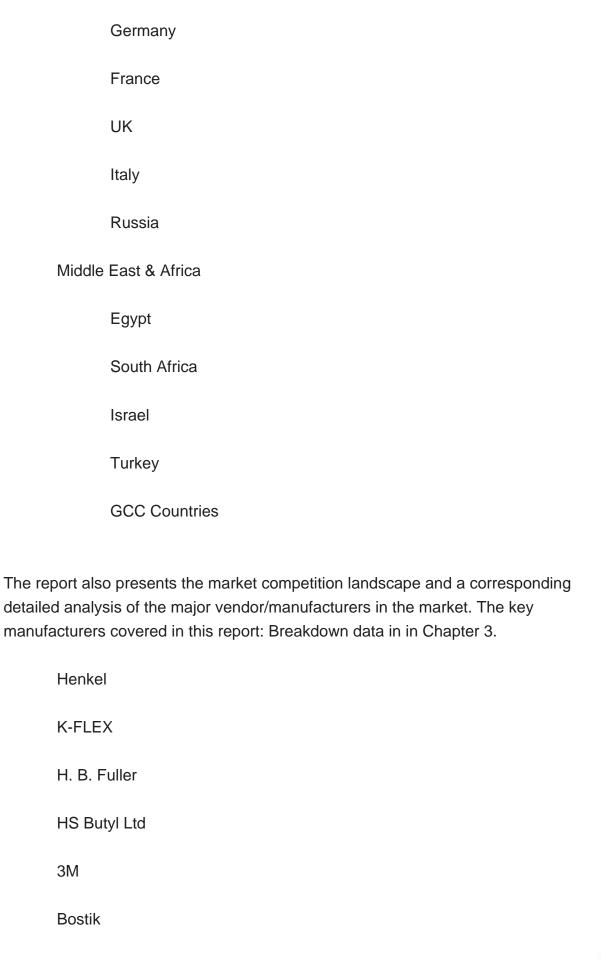
Butyl Adhesive Paste

Segmentation by application: breakdown data from 2015 to 2020, in Section 2.4; and forecast to 2024 in section 11.8.

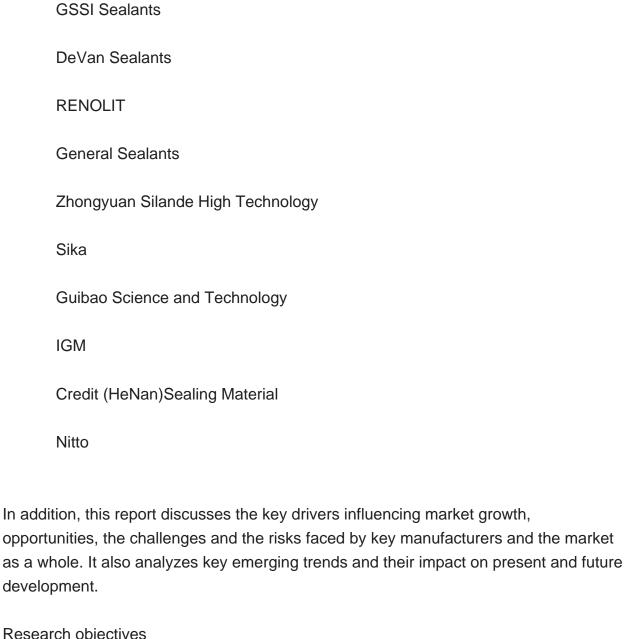












Research objectives

To study and analyze the global Butyl Adhesives consumption (value & volume) by key regions/countries, type and application, history data from 2015 to 2019, and forecast to 2025.

To understand the structure of Butyl Adhesives market by identifying its various subsegments.

Focuses on the key global Butyl Adhesives manufacturers, to define, describe and analyze the sales volume, value, market share, market competition landscape, SWOT analysis and development plans in next few years.



To analyze the Butyl Adhesives with respect to individual growth trends, future prospects, and their contribution to the total market.

To share detailed information about the key factors influencing the growth of the market (growth potential, opportunities, drivers, industry-specific challenges and risks).

To project the consumption of Butyl Adhesives submarkets, with respect to key regions (along with their respective key countries).

To analyze competitive developments such as expansions, agreements, new product launches, and acquisitions in the market.

To strategically profile the key players and comprehensively analyze their growth strategies.



Contents

1 SCOPE OF THE REPORT

- 1.1 Market Introduction
- 1.2 Research Objectives
- 1.3 Years Considered
- 1.4 Market Research Methodology
- 1.5 Data Source
- 1.6 Economic Indicators
- 1.7 Currency Considered

2 EXECUTIVE SUMMARY

- 2.1 World Market Overview
 - 2.1.1 Global Butyl Adhesives Consumption 2015-2025
 - 2.1.2 Butyl Adhesives Consumption CAGR by Region
- 2.2 Butyl Adhesives Segment by Type
 - 2.2.1 Butyl Adhesive Tape
 - 2.2.2 Butyl Adhesive Paste
- 2.3 Butyl Adhesives Consumption by Type
 - 2.3.1 Global Butyl Adhesives Consumption Market Share by Type (2015-2020)
 - 2.3.2 Global Butyl Adhesives Revenue and Market Share by Type (2015-2020)
 - 2.3.3 Global Butyl Adhesives Sale Price by Type (2015-2020)
- 2.4 Butyl Adhesives Segment by Application
 - 2.4.1 Paper & Packaging
 - 2.4.2 Building & Construction
 - 2.4.3 Woodworking
 - 2.4.4 Automotive
 - 2.4.5 Others
- 2.5 Butyl Adhesives Consumption by Application
 - 2.5.1 Global Butyl Adhesives Consumption Market Share by Type (2015-2020)
 - 2.5.2 Global Butyl Adhesives Value and Market Share by Type (2015-2020)
 - 2.5.3 Global Butyl Adhesives Sale Price by Type (2015-2020)

3 GLOBAL BUTYL ADHESIVES BY COMPANY

- 3.1 Global Butyl Adhesives Sales Market Share by Company
 - 3.1.1 Global Butyl Adhesives Sales by Company (2018-2020)



- 3.1.2 Global Butyl Adhesives Sales Market Share by Company (2018-2020)
- 3.2 Global Butyl Adhesives Revenue Market Share by Company
 - 3.2.1 Global Butyl Adhesives Revenue by Company (2018-2020)
 - 3.2.2 Global Butyl Adhesives Revenue Market Share by Company (2018-2020)
- 3.3 Global Butyl Adhesives Sale Price by Company
- 3.4 Global Butyl Adhesives Manufacturing Base Distribution, Sales Area, Type by Company
- 3.4.1 Global Butyl Adhesives Manufacturing Base Distribution and Sales Area by Company
 - 3.4.2 Players Butyl Adhesives Products Offered
- 3.5 Market Concentration Rate Analysis
 - 3.5.1 Competition Landscape Analysis
 - 3.5.2 Concentration Ratio (CR3, CR5 and CR10) (2018-2020)
- 3.6 New Products and Potential Entrants
- 3.7 Mergers & Acquisitions, Expansion

4 BUTYL ADHESIVES BY REGIONS

- 4.1 Butyl Adhesives by Regions
- 4.2 Americas Butyl Adhesives Consumption Growth
- 4.3 APAC Butyl Adhesives Consumption Growth
- 4.4 Europe Butyl Adhesives Consumption Growth
- 4.5 Middle East & Africa Butyl Adhesives Consumption Growth

5 AMERICAS

- 5.1 Americas Butyl Adhesives Consumption by Countries
 - 5.1.1 Americas Butyl Adhesives Consumption by Countries (2015-2020)
 - 5.1.2 Americas Butyl Adhesives Value by Countries (2015-2020)
- 5.2 Americas Butyl Adhesives Consumption by Type
- 5.3 Americas Butyl Adhesives Consumption by Application
- 5.4 United States
- 5.5 Canada
- 5.6 Mexico
- 5.7 Brazil
- 5.8 Key Economic Indicators of Few Americas Countries

6 APAC



- 6.1 APAC Butyl Adhesives Consumption by Regions
 - 6.1.1 APAC Butyl Adhesives Consumption by Regions (2015-2020)
 - 6.1.2 APAC Butyl Adhesives Value by Regions (2015-2020)
- 6.2 APAC Butyl Adhesives Consumption by Type
- 6.3 APAC Butyl Adhesives Consumption by Application
- 6.4 China
- 6.5 Japan
- 6.6 Korea
- 6.7 Southeast Asia
- 6.8 India
- 6.9 Australia
- 6.10 Key Economic Indicators of Few APAC Regions

7 EUROPE

- 7.1 Europe Butyl Adhesives by Countries
 - 7.1.1 Europe Butyl Adhesives Consumption by Countries (2015-2020)
 - 7.1.2 Europe Butyl Adhesives Value by Countries (2015-2020)
- 7.2 Europe Butyl Adhesives Consumption by Type
- 7.3 Europe Butyl Adhesives Consumption by Application
- 7.4 Germany
- 7.5 France
- 7.6 UK
- 7.7 Italy
- 7.8 Russia
- 7.9 Key Economic Indicators of Few Europe Countries

8 MIDDLE EAST & AFRICA

- 8.1 Middle East & Africa Butyl Adhesives by Countries
 - 8.1.1 Middle East & Africa Butyl Adhesives Consumption by Countries (2015-2020)
- 8.1.2 Middle East & Africa Butyl Adhesives Value by Countries (2015-2020)
- 8.2 Middle East & Africa Butyl Adhesives Consumption by Type
- 8.3 Middle East & Africa Butyl Adhesives Consumption by Application
- 8.4 Egypt
- 8.5 South Africa
- 8.6 Israel
- 8.7 Turkey
- 8.8 GCC Countries



9 MARKET DRIVERS, CHALLENGES AND TRENDS

- 9.1 Market Drivers and Impact
 - 9.1.1 Growing Demand from Key Regions
 - 9.1.2 Growing Demand from Key Applications and Potential Industries
- 9.2 Market Challenges and Impact
- 9.3 Market Trends

10 MARKETING, DISTRIBUTORS AND CUSTOMER

- 10.1 Sales Channel
 - 10.1.1 Direct Channels
 - 10.1.2 Indirect Channels
- 10.2 Butyl Adhesives Distributors
- 10.3 Butyl Adhesives Customer

11 GLOBAL BUTYL ADHESIVES MARKET FORECAST

- 11.1 Global Butyl Adhesives Consumption Forecast (2021-2025)
- 11.2 Global Butyl Adhesives Forecast by Regions
- 11.2.1 Global Butyl Adhesives Forecast by Regions (2021-2025)
- 11.2.2 Global Butyl Adhesives Value Forecast by Regions (2021-2025)
- 11.2.3 Americas Consumption Forecast
- 11.2.4 APAC Consumption Forecast
- 11.2.5 Europe Consumption Forecast
- 11.2.6 Middle East & Africa Consumption Forecast
- 11.3 Americas Forecast by Countries
 - 11.3.1 United States Market Forecast
 - 11.3.2 Canada Market Forecast
 - 11.3.3 Mexico Market Forecast
 - 11.3.4 Brazil Market Forecast
- 11.4 APAC Forecast by Countries
 - 11.4.1 China Market Forecast
 - 11.4.2 Japan Market Forecast
 - 11.4.3 Korea Market Forecast
 - 11.4.4 Southeast Asia Market Forecast
 - 11.4.5 India Market Forecast
 - 11.4.6 Australia Market Forecast



- 11.5 Europe Forecast by Countries
 - 11.5.1 Germany Market Forecast
 - 11.5.2 France Market Forecast
 - 11.5.3 UK Market Forecast
 - 11.5.4 Italy Market Forecast
 - 11.5.5 Russia Market Forecast
- 11.6 Middle East & Africa Forecast by Countries
 - 11.6.1 Egypt Market Forecast
 - 11.6.2 South Africa Market Forecast
 - 11.6.3 Israel Market Forecast
- 11.6.4 Turkey Market Forecast
- 11.6.5 GCC Countries Market Forecast
- 11.7 Global Butyl Adhesives Forecast by Type
- 11.8 Global Butyl Adhesives Forecast by Application

12 KEY PLAYERS ANALYSIS

- 12.1 Henkel
 - 12.1.1 Company Information
 - 12.1.2 Butyl Adhesives Product Offered
 - 12.1.3 Henkel Butyl Adhesives Sales, Revenue, Price and Gross Margin (2018-2020)
 - 12.1.4 Main Business Overview
 - 12.1.5 Henkel Latest Developments
- 12.2 K-FLEX
 - 12.2.1 Company Information
 - 12.2.2 Butyl Adhesives Product Offered
 - 12.2.3 K-FLEX Butyl Adhesives Sales, Revenue, Price and Gross Margin (2018-2020)
 - 12.2.4 Main Business Overview
- 12.2.5 K-FLEX Latest Developments
- 12.3 H. B. Fuller
 - 12.3.1 Company Information
 - 12.3.2 Butyl Adhesives Product Offered
- 12.3.3 H. B. Fuller Butyl Adhesives Sales, Revenue, Price and Gross Margin
- (2018-2020)
 - 12.3.4 Main Business Overview
 - 12.3.5 H. B. Fuller Latest Developments
- 12.4 HS Butyl Ltd
 - 12.4.1 Company Information
 - 12.4.2 Butyl Adhesives Product Offered



12.4.3 HS Butyl Ltd Butyl Adhesives Sales, Revenue, Price and Gross Margin (2018-2020)

- 12.4.4 Main Business Overview
- 12.4.5 HS Butyl Ltd Latest Developments
- 12.5 3M
 - 12.5.1 Company Information
 - 12.5.2 Butyl Adhesives Product Offered
 - 12.5.3 3M Butyl Adhesives Sales, Revenue, Price and Gross Margin (2018-2020)
 - 12.5.4 Main Business Overview
 - 12.5.5 3M Latest Developments
- 12.6 Bostik
 - 12.6.1 Company Information
 - 12.6.2 Butyl Adhesives Product Offered
 - 12.6.3 Bostik Butyl Adhesives Sales, Revenue, Price and Gross Margin (2018-2020)
 - 12.6.4 Main Business Overview
 - 12.6.5 Bostik Latest Developments
- 12.7 GSSI Sealants
 - 12.7.1 Company Information
- 12.7.2 Butyl Adhesives Product Offered
- 12.7.3 GSSI Sealants Butyl Adhesives Sales, Revenue, Price and Gross Margin (2018-2020)
 - 12.7.4 Main Business Overview
 - 12.7.5 GSSI Sealants Latest Developments
- 12.8 DeVan Sealants
 - 12.8.1 Company Information
 - 12.8.2 Butyl Adhesives Product Offered
- 12.8.3 DeVan Sealants Butyl Adhesives Sales, Revenue, Price and Gross Margin (2018-2020)
 - 12.8.4 Main Business Overview
 - 12.8.5 DeVan Sealants Latest Developments
- 12.9 RENOLIT
 - 12.9.1 Company Information
 - 12.9.2 Butyl Adhesives Product Offered
- 12.9.3 RENOLIT Butyl Adhesives Sales, Revenue, Price and Gross Margin
- (2018-2020)
 - 12.9.4 Main Business Overview
 - 12.9.5 RENOLIT Latest Developments
- 12.10 General Sealants
- 12.10.1 Company Information



- 12.10.2 Butyl Adhesives Product Offered
- 12.10.3 General Sealants Butyl Adhesives Sales, Revenue, Price and Gross Margin (2018-2020)
 - 12.10.4 Main Business Overview
 - 12.10.5 General Sealants Latest Developments
- 12.11 Zhongyuan Silande High Technology
 - 12.11.1 Company Information
 - 12.11.2 Butyl Adhesives Product Offered
- 12.11.3 Zhongyuan Silande High Technology Butyl Adhesives Sales, Revenue, Price and Gross Margin (2018-2020)
 - 12.11.4 Main Business Overview
 - 12.11.5 Zhongyuan Silande High Technology Latest Developments
- 12.12 Sika
 - 12.12.1 Company Information
 - 12.12.2 Butyl Adhesives Product Offered
- 12.12.3 Sika Butyl Adhesives Sales, Revenue, Price and Gross Margin (2018-2020)
- 12.12.4 Main Business Overview
- 12.12.5 Sika Latest Developments
- 12.13 Guibao Science and Technology
 - 12.13.1 Company Information
 - 12.13.2 Butyl Adhesives Product Offered
- 12.13.3 Guibao Science and Technology Butyl Adhesives Sales, Revenue, Price and Gross Margin (2018-2020)
 - 12.13.4 Main Business Overview
 - 12.13.5 Guibao Science and Technology Latest Developments
- 12.14 IGM
 - 12.14.1 Company Information
 - 12.14.2 Butyl Adhesives Product Offered
 - 12.14.3 IGM Butyl Adhesives Sales, Revenue, Price and Gross Margin (2018-2020)
 - 12.14.4 Main Business Overview
 - 12.14.5 IGM Latest Developments
- 12.15 Credit (HeNan)Sealing Material
 - 12.15.1 Company Information
 - 12.15.2 Butyl Adhesives Product Offered
- 12.15.3 Credit (HeNan)Sealing Material Butyl Adhesives Sales, Revenue, Price and Gross Margin (2018-2020)
 - 12.15.4 Main Business Overview
 - 12.15.5 Credit (HeNan)Sealing Material Latest Developments
- 12.16 Nitto



- 12.16.1 Company Information
- 12.16.2 Butyl Adhesives Product Offered
- 12.16.3 Nitto Butyl Adhesives Sales, Revenue, Price and Gross Margin (2018-2020)
- 12.16.4 Main Business Overview
- 12.16.5 Nitto Latest Developments

13 RESEARCH FINDINGS AND CONCLUSION



List Of Tables

LIST OF TABLES

- Table 1. Research Methodology
- Table 2. Data Source
- Table 3. Butyl Adhesives Consumption CAGR by Region 2015-2025 (\$ Millions)
- Table 4. Major Players of Butyl Adhesive Tape
- Table 5. Major Players of Butyl Adhesive Paste
- Table 6. Global Consumption Sales by Type (2015-2020)
- Table 7. Global Butyl Adhesives Consumption Market Share by Type (2015-2020)
- Table 8. Global Butyl Adhesives Revenue by Type (2015-2020) (\$ million)
- Table 9. Global Butyl Adhesives Value Market Share by Type (2015-2020) (\$ Millions)
- Table 10. Global Butyl Adhesives Sale Price by Type (2015-2020)
- Table 11. Global Consumption Sales by Application (2015-2020)
- Table 12. Global Butyl Adhesives Consumption Market Share by Application (2015-2020)
- Table 13. Global Butyl Adhesives Value by Application (2015-2020)
- Table 14. Global Butyl Adhesives Value Market Share by Application (2015-2020)
- Table 15. Global Butyl Adhesives Sale Price by Application (2015-2020)
- Table 16. Global Butyl Adhesives Sales by Company (2017-2019) (K MT)
- Table 17. Global Butyl Adhesives Sales Market Share by Company (2017-2019)
- Table 18. Global Butyl Adhesives Revenue by Company (2017-2019) (\$ Millions)
- Table 19. Global Butyl Adhesives Revenue Market Share by Company (2017-2019)
- Table 20. Global Butyl Adhesives Sale Price by Company (2017-2019)
- Table 21. Global Butyl Adhesives Manufacturing Base Distribution and Sales Area by Manufacturers
- Table 22. Players Butyl Adhesives Products Offered
- Table 23. Butyl Adhesives Concentration Ratio (CR3, CR5 and CR10) (2017-2019)
- Table 24. Global Butyl Adhesives Consumption by Regions 2015-2020 (K MT)
- Table 25. Global Butyl Adhesives Consumption Market Share by Regions 2015-2020
- Table 26. Global Butyl Adhesives Value by Regions 2015-2020 (\$ Millions)
- Table 27. Global Butyl Adhesives Value Market Share by Regions 2015-2020
- Table 28. Americas Butyl Adhesives Consumption by Countries (2015-2020) (K MT)
- Table 29. Americas Butyl Adhesives Consumption Market Share by Countries (2015-2020)
- Table 30. Americas Butyl Adhesives Value by Countries (2015-2020) (\$ Millions)
- Table 31. Americas Butyl Adhesives Value Market Share by Countries (2015-2020)
- Table 32. Americas Butyl Adhesives Consumption by Type (2015-2020) (K MT)



- Table 33. Americas Butyl Adhesives Consumption Market Share by Type (2015-2020)
- Table 34. Americas Butyl Adhesives Consumption by Application (2015-2020) (K MT)
- Table 35. Americas Butyl Adhesives Consumption Market Share by Application (2015-2020)
- Table 36. APAC Butyl Adhesives Consumption by Countries (2015-2020) (K MT)
- Table 37. APAC Butyl Adhesives Consumption Market Share by Countries (2015-2020)
- Table 38. APAC Butyl Adhesives Value by Regions (2015-2020) (\$ Millions)
- Table 39. APAC Butyl Adhesives Value Market Share by Regions (2015-2020)
- Table 40. APAC Butyl Adhesives Consumption by Type (2015-2020) (K MT)
- Table 41. APAC Butyl Adhesives Consumption Market Share by Type (2015-2020)
- Table 42. APAC Butyl Adhesives Consumption by Application (2015-2020) (K MT)
- Table 43. APAC Butyl Adhesives Consumption Market Share by Application (2015-2020)
- Table 44. Europe Butyl Adhesives Consumption by Countries (2015-2020) (K MT)
- Table 45. Europe Butyl Adhesives Consumption Market Share by Countries (2015-2020)
- Table 46. Europe Butyl Adhesives Value by Countries (2015-2020) (\$ Millions)
- Table 47. Europe Butyl Adhesives Value Market Share by Countries (2015-2020)
- Table 48. Europe Butyl Adhesives Consumption by Type (2015-2020) (K MT)
- Table 49. Europe Butyl Adhesives Consumption Market Share by Type (2015-2020)
- Table 50. Europe Butyl Adhesives Consumption by Application (2015-2020) (K MT)
- Table 51. Europe Butyl Adhesives Consumption Market Share by Application (2015-2020)
- Table 52. Middle East & Africa Butyl Adhesives Consumption by Countries (2015-2020) (K MT)
- Table 53. Middle East & Africa Butyl Adhesives Consumption Market Share by Countries (2015-2020)
- Table 54. Middle East & Africa Butyl Adhesives Value by Countries (2015-2020) (\$ Millions)
- Table 55. Middle East & Africa Butyl Adhesives Value Market Share by Countries (2015-2020)
- Table 56. Middle East & Africa Butyl Adhesives Consumption by Type (2015-2020) (K MT)
- Table 57. Middle East & Africa Butyl Adhesives Consumption Market Share by Type (2015-2020)
- Table 58. Middle East & Africa Butyl Adhesives Consumption by Application (2015-2020) (K MT)
- Table 59. Middle East & Africa Butyl Adhesives Consumption Market Share by Application (2015-2020)



- Table 60. Butyl Adhesives Distributors List
- Table 61. Butyl Adhesives Customer List
- Table 62. Global Butyl Adhesives Consumption Forecast by Countries (2021-2025) (K MT)
- Table 63. Global Butyl Adhesives Consumption Market Forecast by Regions
- Table 64. Global Butyl Adhesives Value Forecast by Countries (2021-2025) (\$ Millions)
- Table 65. Global Butyl Adhesives Value Market Share Forecast by Regions
- Table 66. Global Butyl Adhesives Consumption Forecast by Type (2021-2025) (K MT)
- Table 67. Global Butyl Adhesives Consumption Market Share Forecast by Type (2021-2025)
- Table 68. Global Butyl Adhesives Value Forecast by Type (2021-2025) (\$ Millions)
- Table 69. Global Butyl Adhesives Value Market Share Forecast by Type (2021-2025)
- Table 70. Global Butyl Adhesives Consumption Forecast by Application (2021-2025) (K MT)
- Table 71. Global Butyl Adhesives Consumption Market Share Forecast by Application (2021-2025)
- Table 72. Global Butyl Adhesives Value Forecast by Application (2021-2025) (\$ Millions)
- Table 73. Global Butyl Adhesives Value Market Share Forecast by Application (2021-2025)
- Table 74. Henkel Product Offered
- Table 75. Henkel Butyl Adhesives Sales (K MT), Revenue (\$ Million), Price (USD/MT) and Gross Margin (2018-2020E)
- Table 76. Henkel Main Business
- Table 77. Henkel Latest Developments
- Table 78. Henkel Basic Information, Company Total Revenue (in \$ million), Butyl
- Adhesives Manufacturing Base, Sales Area and Its Competitors
- Table 79. K-FLEX Product Offered
- Table 80. K-FLEX Butyl Adhesives Sales (K MT), Revenue (\$ Million), Price (USD/MT) and Gross Margin (2018-2020E)
- Table 81. K-FLEX Main Business
- Table 82. K-FLEX Latest Developments
- Table 83. K-FLEX Basic Information, Company Total Revenue (in \$ million), Butyl
- Adhesives Manufacturing Base, Sales Area and Its Competitors
- Table 84. H. B. Fuller Product Offered
- Table 85. H. B. Fuller Butyl Adhesives Sales (K MT), Revenue (\$ Million), Price
- (USD/MT) and Gross Margin (2018-2020E)
- Table 86. H. B. Fuller Main Business
- Table 87. H. B. Fuller Latest Developments



Table 88. H. B. Fuller Basic Information, Company Total Revenue (in \$ million), Butyl Adhesives Manufacturing Base, Sales Area and Its Competitors

Table 89. HS Butyl Ltd Product Offered

Table 90. HS Butyl Ltd Butyl Adhesives Sales (K MT), Revenue (\$ Million), Price (USD/MT) and Gross Margin (2018-2020E)

Table 91. HS Butyl Ltd Main Business

Table 92. HS Butyl Ltd Latest Developments

Table 93. HS Butyl Ltd Basic Information, Company Total Revenue (in \$ million), Butyl Adhesives Manufacturing Base, Sales Area and Its Competitors

Table 94. 3M Product Offered

Table 95. 3M Butyl Adhesives Sales (K MT), Revenue (\$ Million), Price (USD/MT) and Gross Margin (2018-2020E)

Table 96. 3M Main Business

Table 97. 3M Latest Developments

Table 98. 3M Basic Information, Company Total Revenue (in \$ million), Butyl Adhesives Manufacturing Base, Sales Area and Its Competitors

Table 99. Bostik Product Offered

Table 100. Bostik Butyl Adhesives Sales (K MT), Revenue (\$ Million), Price (USD/MT) and Gross Margin (2018-2020E)

Table 101. Bostik Main Business

Table 102. Bostik Latest Developments

Table 103. Bostik Basic Information, Company Total Revenue (in \$ million), Butyl

Adhesives Manufacturing Base, Sales Area and Its Competitors

Table 104. GSSI Sealants Product Offered

Table 105. GSSI Sealants Basic Information, Company Total Revenue (in \$ million),

Butyl Adhesives Manufacturing Base, Sales Area and Its Competitors

Table 106. GSSI Sealants Main Business

Table 107. GSSI Sealants Latest Developments

Table 108. GSSI Sealants Butyl Adhesives Sales (K MT), Revenue (\$ Million), Price (USD/MT) and Gross Margin (2018-2020E)

Table 109. DeVan Sealants Product Offered

Table 110. DeVan Sealants Butyl Adhesives Sales (K MT), Revenue (\$ Million), Price (USD/MT) and Gross Margin (2018-2020E)

Table 111. DeVan Sealants Main Business

Table 112. DeVan Sealants Latest Developments

Table 113. DeVan Sealants Basic Information, Company Total Revenue (in \$ million),

Butyl Adhesives Manufacturing Base, Sales Area and Its Competitors

Table 114. RENOLIT Product Offered

Table 115. RENOLIT Butyl Adhesives Sales (K MT), Revenue (\$ Million), Price



(USD/MT) and Gross Margin (2018-2020E)

Table 116. RENOLIT Main Business

Table 117. RENOLIT Latest Developments

Table 118. RENOLIT Basic Information, Company Total Revenue (in \$ million), Butyl

Adhesives Manufacturing Base, Sales Area and Its Competitors

Table 119. General Sealants Product Offered

Table 120. General Sealants Butyl Adhesives Sales (K MT), Revenue (\$ Million), Price

(USD/MT) and Gross Margin (2018-2020E)

Table 121, General Sealants Main Business

Table 122. General Sealants Latest Developments

Table 123. General Sealants Basic Information, Company Total Revenue (in \$ million),

Butyl Adhesives Manufacturing Base, Sales Area and Its Competitors

Table 124. Zhongyuan Silande High Technology Product Offered

Table 125. Zhongyuan Silande High Technology Butyl Adhesives Sales (K MT),

Revenue (\$ Million), Price (USD/MT) and Gross Margin (2018-2020E)

Table 126. Zhongyuan Silande High Technology Main Business

Table 127. Zhongyuan Silande High Technology Basic Information, Manufacturing

Base, Sales Area and Its Competitors

Table 128. Zhongyuan Silande High Technology Latest Developments

Table 129. Sika Product Offered

Table 130. Sika Butyl Adhesives Sales (K MT), Revenue (\$ Million), Price (USD/MT)

and Gross Margin (2018-2020E)

Table 131. Sika Main Business

Table 132. Sika Basic Information, Manufacturing Base, Sales Area and Its Competitors

Table 133. Sika Latest Developments

Table 134. Guibao Science and Technology Product Offered

Table 135. Guibao Science and Technology Butyl Adhesives Sales (K MT), Revenue (\$

Million), Price (USD/MT) and Gross Margin (2018-2020E)

Table 136. Guibao Science and Technology Main Business

Table 137. Guibao Science and Technology Latest Developments

Table 138. Guibao Science and Technology Basic Information, Manufacturing Base,

Sales Area and Its Competitors

Table 139. IGM Product Offered

Table 140. IGM Butyl Adhesives Sales (K MT), Revenue (\$ Million), Price (USD/MT)

and Gross Margin (2018-2020E)

Table 141. IGM Main Business

Table 142. IGM Latest Developments

Table 143. IGM Basic Information, Manufacturing Base, Sales Area and Its Competitors

Table 144. Credit (HeNan)Sealing Material Product Offered



Table 145. Credit (HeNan)Sealing Material Butyl Adhesives Sales (K MT), Revenue (\$

Million), Price (USD/MT) and Gross Margin (2018-2020E)

Table 146. Credit (HeNan)Sealing Material Main Business

Table 147. Credit (HeNan)Sealing Material Latest Developments

Table 148. Credit (HeNan)Sealing Material Basic Information, Manufacturing Base,

Sales Area and Its Competitors

Table 149. Nitto Product Offered

Table 150. Nitto Butyl Adhesives Sales (K MT), Revenue (\$ Million), Price (USD/MT)

and Gross Margin (2018-2020E)

Table 151. Nitto Main Business

Table 152. Nitto Latest Developments

Table 153. Nitto Basic Information, Manufacturing Base, Sales Area and Its Competitors



List Of Figures

LIST OF FIGURES

- Figure 1. Picture of Butyl Adhesives
- Figure 2. Butyl Adhesives Report Years Considered
- Figure 3. Market Research Methodology
- Figure 4. Global Butyl Adhesives Consumption Growth Rate 2015-2025 (K MT)
- Figure 5. Global Butyl Adhesives Value Growth Rate 2015-2025 (\$ Millions)
- Figure 6. Product Picture of Butyl Adhesive Tape
- Figure 7. Product Picture of Butyl Adhesive Paste
- Figure 8. Global Butyl Adhesives Consumption Market Share by Type (2015-2020)
- Figure 9. Global Butyl Adhesives Value Market Share by Type (2015-2020)
- Figure 10. Butyl Adhesives Consumed in Paper & Packaging
- Figure 11. Global Butyl Adhesives Market: Paper & Packaging (2015-2020) (K MT)
- Figure 12. Global Butyl Adhesives Market: Paper & Packaging (2015-2020) (\$ Millions)
- Figure 13. Butyl Adhesives Consumed in Building & Construction
- Figure 14. Global Butyl Adhesives Market: Building & Construction (2015-2020) (K MT)
- Figure 15. Global Butyl Adhesives Market: Building & Construction (2015-2020) (\$ Millions)
- Figure 16. Butyl Adhesives Consumed in Woodworking
- Figure 17. Global Butyl Adhesives Market: Woodworking (2015-2020) (K MT)
- Figure 18. Global Butyl Adhesives Market: Woodworking (2015-2020) (\$ Millions)
- Figure 19. Butyl Adhesives Consumed in Automotive
- Figure 20. Global Butyl Adhesives Market: Automotive (2015-2020) (K MT)
- Figure 21. Global Butyl Adhesives Market: Automotive (2015-2020) (\$ Millions)
- Figure 22. Butyl Adhesives Consumed in Others
- Figure 23. Global Butyl Adhesives Market: Others (2015-2020) (K MT)
- Figure 24. Global Butyl Adhesives Market: Others (2015-2020) (\$ Millions)
- Figure 25. Global Butyl Adhesives Consumption Market Share by Application (2015-2020)
- Figure 26. Global Butyl Adhesives Value Market Share by Application (2015-2020)
- Figure 27. Global Butyl Adhesives Sales Market Share by Company in 2017
- Figure 28. Global Butyl Adhesives Sales Market Share by Company in 2019
- Figure 29. Global Butyl Adhesives Revenue Market Share by Company in 2017
- Figure 30. Global Butyl Adhesives Revenue Market Share by Company in 2019
- Figure 31. Global Butyl Adhesives Sale Price by Company in 2019
- Figure 32. Global Butyl Adhesives Consumption Market Share by Regions 2015-2020
- Figure 33. Global Butyl Adhesives Value Market Share by Regions 2015-2020



- Figure 34. Americas Butyl Adhesives Consumption 2015-2020 (K MT)
- Figure 35. Americas Butyl Adhesives Value 2015-2020 (\$ Millions)
- Figure 36. APAC Butyl Adhesives Consumption 2015-2020 (K MT)
- Figure 37. APAC Butyl Adhesives Value 2015-2020 (\$ Millions)
- Figure 38. Europe Butyl Adhesives Consumption 2015-2020 (K MT)
- Figure 39. Europe Butyl Adhesives Value 2015-2020 (\$ Millions)
- Figure 40. Middle East & Africa Butyl Adhesives Consumption 2015-2020 (K MT)
- Figure 41. Middle East & Africa Butyl Adhesives Value 2015-2020 (\$ Millions)
- Figure 42. Americas Butyl Adhesives Consumption Market Share by Countries in 2019
- Figure 43. Americas Butyl Adhesives Value Market Share by Countries in 2019
- Figure 44. Americas Butyl Adhesives Consumption Market Share by Type in 2019
- Figure 45. Americas Butyl Adhesives Consumption Market Share by Application in 2019
- Figure 46. United States Butyl Adhesives Consumption Growth 2015-2020 (K MT)
- Figure 47. United States Butyl Adhesives Value Growth 2015-2020 (\$ Millions)
- Figure 48. Canada Butyl Adhesives Consumption Growth 2015-2020 (K MT)
- Figure 49. Canada Butyl Adhesives Value Growth 2015-2020 (\$ Millions)
- Figure 50. Mexico Butyl Adhesives Consumption Growth 2015-2020 (K MT)
- Figure 51. Mexico Butyl Adhesives Value Growth 2015-2020 (\$ Millions)
- Figure 52. APAC Butyl Adhesives Consumption Market Share by Countries in 2019
- Figure 53. APAC Butyl Adhesives Value Market Share by Regions in 2019
- Figure 54. APAC Butyl Adhesives Consumption Market Share by Type in 2019
- Figure 55. APAC Butyl Adhesives Consumption Market Share by Application in 2019
- Figure 56. China Butyl Adhesives Consumption Growth 2015-2020 (K MT)
- Figure 57. China Butyl Adhesives Value Growth 2015-2020 (\$ Millions)
- Figure 58. Japan Butyl Adhesives Consumption Growth 2015-2020 (K MT)
- Figure 59. Japan Butyl Adhesives Value Growth 2015-2020 (\$ Millions)
- Figure 60. Korea Butyl Adhesives Consumption Growth 2015-2020 (K MT)
- Figure 61. Korea Butyl Adhesives Value Growth 2015-2020 (\$ Millions)
- Figure 62. Southeast Asia Butyl Adhesives Consumption Growth 2015-2020 (K MT)
- Figure 63. Southeast Asia Butyl Adhesives Value Growth 2015-2020 (\$ Millions)
- Figure 64. India Butyl Adhesives Consumption Growth 2015-2020 (K MT)
- Figure 65. India Butyl Adhesives Value Growth 2015-2020 (\$ Millions)
- Figure 66. Australia Butyl Adhesives Consumption Growth 2015-2020 (K MT)
- Figure 67. Australia Butyl Adhesives Value Growth 2015-2020 (\$ Millions)
- Figure 68. Europe Butyl Adhesives Consumption Market Share by Countries in 2019
- Figure 69. Europe Butyl Adhesives Value Market Share by Countries in 2019
- Figure 70. Europe Butyl Adhesives Consumption Market Share by Type in 2019
- Figure 71. Europe Butyl Adhesives Consumption Market Share by Application in 2019
- Figure 72. Germany Butyl Adhesives Consumption Growth 2015-2020 (K MT)



- Figure 73. Germany Butyl Adhesives Value Growth 2015-2020 (\$ Millions)
- Figure 74. France Butyl Adhesives Consumption Growth 2015-2020 (K MT)
- Figure 75. France Butyl Adhesives Value Growth 2015-2020 (\$ Millions)
- Figure 76. UK Butyl Adhesives Consumption Growth 2015-2020 (K MT)
- Figure 77. UK Butyl Adhesives Value Growth 2015-2020 (\$ Millions)
- Figure 78. Italy Butyl Adhesives Consumption Growth 2015-2020 (K MT)
- Figure 79. Italy Butyl Adhesives Value Growth 2015-2020 (\$ Millions)
- Figure 80. Russia Butyl Adhesives Consumption Growth 2015-2020 (K MT)
- Figure 81. Russia Butyl Adhesives Value Growth 2015-2020 (\$ Millions)
- Figure 82. Middle East & Africa Butyl Adhesives Consumption Market Share by Countries in 2019
- Figure 83. Middle East & Africa Butyl Adhesives Value Market Share by Countries in 2019
- Figure 84. Middle East & Africa Butyl Adhesives Consumption Market Share by Type in 2019
- Figure 85. Middle East & Africa Butyl Adhesives Consumption Market Share by Application in 2019
- Figure 86. Egypt Butyl Adhesives Consumption Growth 2015-2020 (K MT)
- Figure 87. Egypt Butyl Adhesives Value Growth 2015-2020 (\$ Millions)
- Figure 88. South Africa Butyl Adhesives Consumption Growth 2015-2020 (K MT)
- Figure 89. South Africa Butyl Adhesives Value Growth 2015-2020 (\$ Millions)
- Figure 90. Israel Butyl Adhesives Consumption Growth 2015-2020 (K MT)
- Figure 91. Israel Butyl Adhesives Value Growth 2015-2020 (\$ Millions)
- Figure 92. Turkey Butyl Adhesives Consumption Growth 2015-2020 (K MT)
- Figure 93. Turkey Butyl Adhesives Value Growth 2015-2020 (\$ Millions)
- Figure 94. GCC Countries Butyl Adhesives Consumption Growth 2015-2020 (K MT)
- Figure 95. GCC Countries Butyl Adhesives Value Growth 2015-2020 (\$ Millions)
- Figure 96. Global Butyl Adhesives Consumption Growth Rate Forecast (2021-2025) (K MT)
- Figure 97. Global Butyl Adhesives Value Growth Rate Forecast (2021-2025) (\$ Millions)
- Figure 98. Americas Butyl Adhesives Consumption 2021-2025 (K MT)
- Figure 99. Americas Butyl Adhesives Value 2021-2025 (\$ Millions)
- Figure 100. APAC Butyl Adhesives Consumption 2021-2025 (K MT)
- Figure 101. APAC Butyl Adhesives Value 2021-2025 (\$ Millions)
- Figure 102. Europe Butyl Adhesives Consumption 2021-2025 (K MT)
- Figure 103. Europe Butyl Adhesives Value 2021-2025 (\$ Millions)
- Figure 104. Middle East & Africa Butyl Adhesives Consumption 2021-2025 (K MT)
- Figure 105. Middle East & Africa Butyl Adhesives Value 2021-2025 (\$ Millions)
- Figure 106. United States Butyl Adhesives Consumption 2021-2025 (K MT)



- Figure 107. United States Butyl Adhesives Value 2021-2025 (\$ Millions)
- Figure 108. Canada Butyl Adhesives Consumption 2021-2025 (K MT)
- Figure 109. Canada Butyl Adhesives Value 2021-2025 (\$ Millions)
- Figure 110. Mexico Butyl Adhesives Consumption 2021-2025 (K MT)
- Figure 111. Mexico Butyl Adhesives Value 2021-2025 (\$ Millions)
- Figure 112. Brazil Butyl Adhesives Consumption 2021-2025 (K MT)
- Figure 113. Brazil Butyl Adhesives Value 2021-2025 (\$ Millions)
- Figure 114. China Butyl Adhesives Consumption 2021-2025 (K MT)
- Figure 115. China Butyl Adhesives Value 2021-2025 (\$ Millions)
- Figure 116. Japan Butyl Adhesives Consumption 2021-2025 (K MT)
- Figure 117. Japan Butyl Adhesives Value 2021-2025 (\$ Millions)
- Figure 118. Korea Butyl Adhesives Consumption 2021-2025 (K MT)
- Figure 119. Korea Butyl Adhesives Value 2021-2025 (\$ Millions)
- Figure 120. Southeast Asia Butyl Adhesives Consumption 2021-2025 (K MT)
- Figure 121. Southeast Asia Butyl Adhesives Value 2021-2025 (\$ Millions)
- Figure 122. India Butyl Adhesives Consumption 2021-2025 (K MT)
- Figure 123. India Butyl Adhesives Value 2021-2025 (\$ Millions)
- Figure 124. Australia Butyl Adhesives Consumption 2021-2025 (K MT)
- Figure 125. Australia Butyl Adhesives Value 2021-2025 (\$ Millions)
- Figure 126. Germany Butyl Adhesives Consumption 2021-2025 (K MT)
- Figure 127. Germany Butyl Adhesives Value 2021-2025 (\$ Millions)
- Figure 128. France Butyl Adhesives Consumption 2021-2025 (K MT)
- Figure 129. France Butyl Adhesives Value 2021-2025 (\$ Millions)
- Figure 130. UK Butyl Adhesives Consumption 2021-2025 (K MT)
- Figure 131. UK Butyl Adhesives Value 2021-2025 (\$ Millions)
- Figure 132. Italy Butyl Adhesives Consumption 2021-2025 (K MT)
- Figure 133. Italy Butyl Adhesives Value 2021-2025 (\$ Millions)
- Figure 134. Russia Butyl Adhesives Consumption 2021-2025 (K MT)
- Figure 135. Russia Butyl Adhesives Value 2021-2025 (\$ Millions)
- Figure 136. Spain Butyl Adhesives Consumption 2021-2025 (K MT)
- Figure 137. Spain Butyl Adhesives Value 2021-2025 (\$ Millions)
- Figure 138. Egypt Butyl Adhesives Consumption 2021-2025 (K MT)
- Figure 139. Egypt Butyl Adhesives Value 2021-2025 (\$ Millions)
- Figure 140. South Africa Butyl Adhesives Consumption 2021-2025 (K MT)
- Figure 141. South Africa Butyl Adhesives Value 2021-2025 (\$ Millions)
- Figure 142. Israel Butyl Adhesives Consumption 2021-2025 (K MT)
- Figure 143. Israel Butyl Adhesives Value 2021-2025 (\$ Millions)
- Figure 144. Turkey Butyl Adhesives Consumption 2021-2025 (K MT)
- Figure 145. Turkey Butyl Adhesives Value 2021-2025 (\$ Millions)



- Figure 146. GCC Countries Butyl Adhesives Consumption 2021-2025 (K MT)
- Figure 147. GCC Countries Butyl Adhesives Value 2021-2025 (\$ Millions)
- Figure 148. Henkel Butyl Adhesives Market Share (2018-2020)
- Figure 149. K-FLEX Butyl Adhesives Market Share (2018-2020)
- Figure 150. H. B. Fuller Butyl Adhesives Market Share (2018-2020)
- Figure 151. HS Butyl Ltd Butyl Adhesives Market Share (2018-2020)
- Figure 152. 3M Butyl Adhesives Market Share (2018-2020)
- Figure 153. Bostik Butyl Adhesives Market Share (2018-2020)
- Figure 154. GSSI Sealants Butyl Adhesives Market Share (2018-2020)
- Figure 155. DeVan Sealants Butyl Adhesives Market Share (2018-2020)
- Figure 156. RENOLIT Butyl Adhesives Market Share (2018-2020)
- Figure 157. General Sealants Butyl Adhesives Market Share (2018-2020)
- Figure 158. Zhongyuan Silande High Technology Butyl Adhesives Market Share (2018-2020)
- Figure 159. Sika Butyl Adhesives Market Share (2018-2020)
- Figure 160. Guibao Science and Technology Butyl Adhesives Market Share (2018-2020)
- Figure 161. IGM Butyl Adhesives Market Share (2018-2020)
- Figure 162. Credit (HeNan)Sealing Material Butyl Adhesives Market Share (2018-2020)
- Figure 163. Nitto Butyl Adhesives Market Share (2018-2020)



I would like to order

Product name: Global Butyl Adhesives Market Growth 2020-2025

Product link: https://marketpublishers.com/r/G8F7FDFCA94EN.html

Price: US\$ 3,660.00 (Single User License / Electronic Delivery)

If you want to order Corporate License or Hard Copy, please, contact our Customer

Service:

info@marketpublishers.com

Payment

To pay by Credit Card (Visa, MasterCard, American Express, PayPal), please, click button on product page https://marketpublishers.com/r/G8F7FDFCA94EN.html

To pay by Wire Transfer, please, fill in your contact details in the form below:

First name:		
Last name:		
Email:		
Company:		
Address:		
City:		
Zip code:		
Country:		
Tel:		
Fax:		
Your message:		
	**All fields are required	
	Custumer signature	

Please, note that by ordering from marketpublishers.com you are agreeing to our Terms & Conditions at https://marketpublishers.com/docs/terms.html

To place an order via fax simply print this form, fill in the information below and fax the completed form to +44 20 7900 3970