

# **Global Burette Market Growth 2024-2030**

https://marketpublishers.com/r/GACBFEDBC108EN.html

Date: March 2024

Pages: 110

Price: US\$ 3,660.00 (Single User License)

ID: GACBFEDBC108EN

## **Abstracts**

The report requires updating with new data and is sent in 48 hours after order is placed.

According to our LPI (LP Information) latest study, the global Burette market size was valued at US\$ million in 2023. With growing demand in downstream market, the Burette is forecast to a readjusted size of US\$ million by 2030 with a CAGR of % during review period.

The research report highlights the growth potential of the global Burette market. Burette are expected to show stable growth in the future market. However, product differentiation, reducing costs, and supply chain optimization remain crucial for the widespread adoption of Burette. Market players need to invest in research and development, forge strategic partnerships, and align their offerings with evolving consumer preferences to capitalize on the immense opportunities presented by the Burette market.

Burette is a kind of instrument in chemical experiment and one of the basic instruments for volume analysis.

Key Features:

The report on Burette market reflects various aspects and provide valuable insights into the industry.

Market Size and Growth: The research report provide an overview of the current size and growth of the Burette market. It may include historical data, market segmentation by Type (e.g., Acid Burette, Alkali Burette), and regional breakdowns.

Market Drivers and Challenges: The report can identify and analyse the factors driving



the growth of the Burette market, such as government regulations, environmental concerns, technological advancements, and changing consumer preferences. It can also highlight the challenges faced by the industry, including infrastructure limitations, range anxiety, and high upfront costs.

Competitive Landscape: The research report provides analysis of the competitive landscape within the Burette market. It includes profiles of key players, their market share, strategies, and product offerings. The report can also highlight emerging players and their potential impact on the market.

Technological Developments: The research report can delve into the latest technological developments in the Burette industry. This include advancements in Burette technology, Burette new entrants, Burette new investment, and other innovations that are shaping the future of Burette.

Downstream Procumbent Preference: The report can shed light on customer procumbent behaviour and adoption trends in the Burette market. It includes factors influencing customer 'purchasing decisions, preferences for Burette product.

Government Policies and Incentives: The research report analyse the impact of government policies and incentives on the Burette market. This may include an assessment of regulatory frameworks, subsidies, tax incentives, and other measures aimed at promoting Burette market. The report also evaluates the effectiveness of these policies in driving market growth.

Environmental Impact and Sustainability: The research report assess the environmental impact and sustainability aspects of the Burette market.

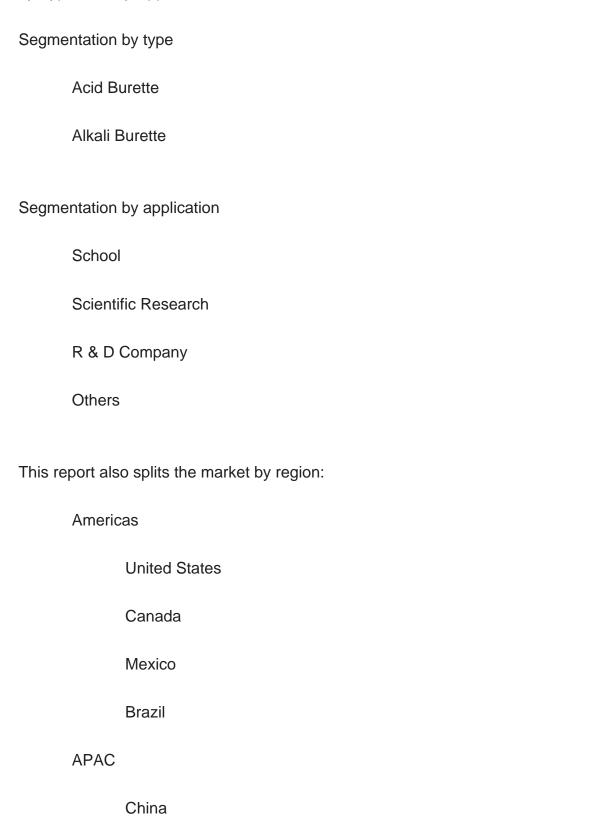
Market Forecasts and Future Outlook: Based on the analysis conducted, the research report provide market forecasts and outlook for the Burette industry. This includes projections of market size, growth rates, regional trends, and predictions on technological advancements and policy developments.

Recommendations and Opportunities: The report conclude with recommendations for industry stakeholders, policymakers, and investors. It highlights potential opportunities for market players to capitalize on emerging trends, overcome challenges, and contribute to the growth and development of the Burette market.

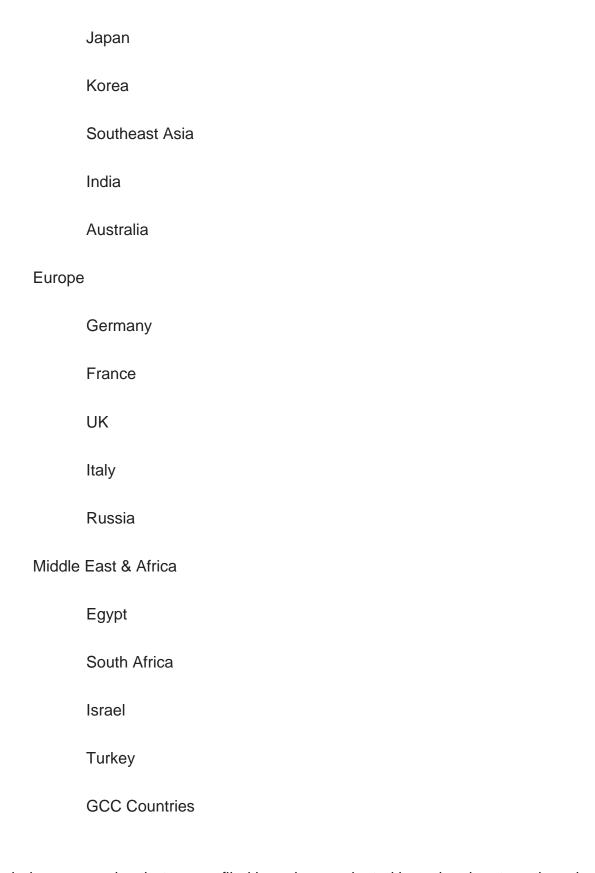
Market Segmentation:



Burette market is split by Type and by Application. For the period 2019-2030, the growth among segments provides accurate calculations and forecasts for consumption value by Type, and by Application in terms of volume and value.

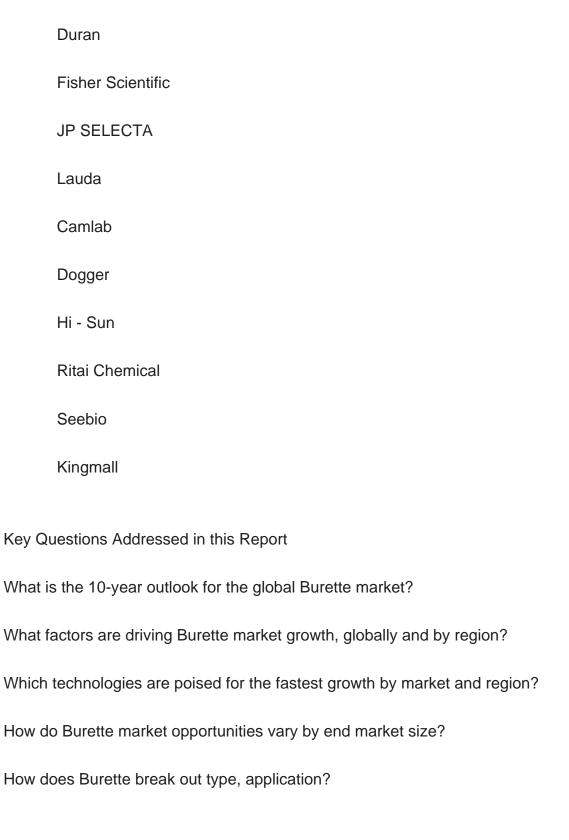






The below companies that are profiled have been selected based on inputs gathered from primary experts and analyzing the company's coverage, product portfolio, its market penetration.







## **Contents**

#### 1 SCOPE OF THE REPORT

- 1.1 Market Introduction
- 1.2 Years Considered
- 1.3 Research Objectives
- 1.4 Market Research Methodology
- 1.5 Research Process and Data Source
- 1.6 Economic Indicators
- 1.7 Currency Considered
- 1.8 Market Estimation Caveats

### **2 EXECUTIVE SUMMARY**

- 2.1 World Market Overview
  - 2.1.1 Global Burette Annual Sales 2019-2030
- 2.1.2 World Current & Future Analysis for Burette by Geographic Region, 2019, 2023 & 2030
- 2.1.3 World Current & Future Analysis for Burette by Country/Region, 2019, 2023 & 2030
- 2.2 Burette Segment by Type
  - 2.2.1 Acid Burette
  - 2.2.2 Alkali Burette
- 2.3 Burette Sales by Type
  - 2.3.1 Global Burette Sales Market Share by Type (2019-2024)
  - 2.3.2 Global Burette Revenue and Market Share by Type (2019-2024)
  - 2.3.3 Global Burette Sale Price by Type (2019-2024)
- 2.4 Burette Segment by Application
  - 2.4.1 School
  - 2.4.2 Scientific Research
  - 2.4.3 R & D Company
  - 2.4.4 Others
- 2.5 Burette Sales by Application
- 2.5.1 Global Burette Sale Market Share by Application (2019-2024)
- 2.5.2 Global Burette Revenue and Market Share by Application (2019-2024)
- 2.5.3 Global Burette Sale Price by Application (2019-2024)

### **3 GLOBAL BURETTE BY COMPANY**



- 3.1 Global Burette Breakdown Data by Company
  - 3.1.1 Global Burette Annual Sales by Company (2019-2024)
- 3.1.2 Global Burette Sales Market Share by Company (2019-2024)
- 3.2 Global Burette Annual Revenue by Company (2019-2024)
  - 3.2.1 Global Burette Revenue by Company (2019-2024)
  - 3.2.2 Global Burette Revenue Market Share by Company (2019-2024)
- 3.3 Global Burette Sale Price by Company
- 3.4 Key Manufacturers Burette Producing Area Distribution, Sales Area, Product Type
  - 3.4.1 Key Manufacturers Burette Product Location Distribution
  - 3.4.2 Players Burette Products Offered
- 3.5 Market Concentration Rate Analysis
- 3.5.1 Competition Landscape Analysis
- 3.5.2 Concentration Ratio (CR3, CR5 and CR10) & (2019-2024)
- 3.6 New Products and Potential Entrants
- 3.7 Mergers & Acquisitions, Expansion

#### 4 WORLD HISTORIC REVIEW FOR BURETTE BY GEOGRAPHIC REGION

- 4.1 World Historic Burette Market Size by Geographic Region (2019-2024)
- 4.1.1 Global Burette Annual Sales by Geographic Region (2019-2024)
- 4.1.2 Global Burette Annual Revenue by Geographic Region (2019-2024)
- 4.2 World Historic Burette Market Size by Country/Region (2019-2024)
  - 4.2.1 Global Burette Annual Sales by Country/Region (2019-2024)
  - 4.2.2 Global Burette Annual Revenue by Country/Region (2019-2024)
- 4.3 Americas Burette Sales Growth
- 4.4 APAC Burette Sales Growth
- 4.5 Europe Burette Sales Growth
- 4.6 Middle East & Africa Burette Sales Growth

### **5 AMERICAS**

- 5.1 Americas Burette Sales by Country
  - 5.1.1 Americas Burette Sales by Country (2019-2024)
  - 5.1.2 Americas Burette Revenue by Country (2019-2024)
- 5.2 Americas Burette Sales by Type
- 5.3 Americas Burette Sales by Application
- 5.4 United States
- 5.5 Canada



- 5.6 Mexico
- 5.7 Brazil

#### 6 APAC

- 6.1 APAC Burette Sales by Region
  - 6.1.1 APAC Burette Sales by Region (2019-2024)
  - 6.1.2 APAC Burette Revenue by Region (2019-2024)
- 6.2 APAC Burette Sales by Type
- 6.3 APAC Burette Sales by Application
- 6.4 China
- 6.5 Japan
- 6.6 South Korea
- 6.7 Southeast Asia
- 6.8 India
- 6.9 Australia
- 6.10 China Taiwan

#### **7 EUROPE**

- 7.1 Europe Burette by Country
  - 7.1.1 Europe Burette Sales by Country (2019-2024)
  - 7.1.2 Europe Burette Revenue by Country (2019-2024)
- 7.2 Europe Burette Sales by Type
- 7.3 Europe Burette Sales by Application
- 7.4 Germany
- 7.5 France
- 7.6 UK
- 7.7 Italy
- 7.8 Russia

## **8 MIDDLE EAST & AFRICA**

- 8.1 Middle East & Africa Burette by Country
  - 8.1.1 Middle East & Africa Burette Sales by Country (2019-2024)
  - 8.1.2 Middle East & Africa Burette Revenue by Country (2019-2024)
- 8.2 Middle East & Africa Burette Sales by Type
- 8.3 Middle East & Africa Burette Sales by Application
- 8.4 Egypt



- 8.5 South Africa
- 8.6 Israel
- 8.7 Turkey
- 8.8 GCC Countries

## 9 MARKET DRIVERS, CHALLENGES AND TRENDS

- 9.1 Market Drivers & Growth Opportunities
- 9.2 Market Challenges & Risks
- 9.3 Industry Trends

#### 10 MANUFACTURING COST STRUCTURE ANALYSIS

- 10.1 Raw Material and Suppliers
- 10.2 Manufacturing Cost Structure Analysis of Burette
- 10.3 Manufacturing Process Analysis of Burette
- 10.4 Industry Chain Structure of Burette

## 11 MARKETING, DISTRIBUTORS AND CUSTOMER

- 11.1 Sales Channel
  - 11.1.1 Direct Channels
  - 11.1.2 Indirect Channels
- 11.2 Burette Distributors
- 11.3 Burette Customer

## 12 WORLD FORECAST REVIEW FOR BURETTE BY GEOGRAPHIC REGION

- 12.1 Global Burette Market Size Forecast by Region
  - 12.1.1 Global Burette Forecast by Region (2025-2030)
  - 12.1.2 Global Burette Annual Revenue Forecast by Region (2025-2030)
- 12.2 Americas Forecast by Country
- 12.3 APAC Forecast by Region
- 12.4 Europe Forecast by Country
- 12.5 Middle East & Africa Forecast by Country
- 12.6 Global Burette Forecast by Type
- 12.7 Global Burette Forecast by Application

### 13 KEY PLAYERS ANALYSIS



#### 13.1 Duran

- 13.1.1 Duran Company Information
- 13.1.2 Duran Burette Product Portfolios and Specifications
- 13.1.3 Duran Burette Sales, Revenue, Price and Gross Margin (2019-2024)
- 13.1.4 Duran Main Business Overview
- 13.1.5 Duran Latest Developments
- 13.2 Fisher Scientific
  - 13.2.1 Fisher Scientific Company Information
  - 13.2.2 Fisher Scientific Burette Product Portfolios and Specifications
  - 13.2.3 Fisher Scientific Burette Sales, Revenue, Price and Gross Margin (2019-2024)
  - 13.2.4 Fisher Scientific Main Business Overview
  - 13.2.5 Fisher Scientific Latest Developments
- 13.3 JP SELECTA
  - 13.3.1 JP SELECTA Company Information
  - 13.3.2 JP SELECTA Burette Product Portfolios and Specifications
  - 13.3.3 JP SELECTA Burette Sales, Revenue, Price and Gross Margin (2019-2024)
  - 13.3.4 JP SELECTA Main Business Overview
  - 13.3.5 JP SELECTA Latest Developments
- 13.4 Lauda
  - 13.4.1 Lauda Company Information
  - 13.4.2 Lauda Burette Product Portfolios and Specifications
  - 13.4.3 Lauda Burette Sales, Revenue, Price and Gross Margin (2019-2024)
  - 13.4.4 Lauda Main Business Overview
- 13.4.5 Lauda Latest Developments
- 13.5 Camlab
  - 13.5.1 Camlab Company Information
  - 13.5.2 Camlab Burette Product Portfolios and Specifications
  - 13.5.3 Camlab Burette Sales, Revenue, Price and Gross Margin (2019-2024)
  - 13.5.4 Camlab Main Business Overview
  - 13.5.5 Camlab Latest Developments
- 13.6 Dogger
  - 13.6.1 Dogger Company Information
  - 13.6.2 Dogger Burette Product Portfolios and Specifications
  - 13.6.3 Dogger Burette Sales, Revenue, Price and Gross Margin (2019-2024)
  - 13.6.4 Dogger Main Business Overview
  - 13.6.5 Dogger Latest Developments
- 13.7 Hi Sun
- 13.7.1 Hi Sun Company Information



- 13.7.2 Hi Sun Burette Product Portfolios and Specifications
- 13.7.3 Hi Sun Burette Sales, Revenue, Price and Gross Margin (2019-2024)
- 13.7.4 Hi Sun Main Business Overview
- 13.7.5 Hi Sun Latest Developments
- 13.8 Ritai Chemical
  - 13.8.1 Ritai Chemical Company Information
  - 13.8.2 Ritai Chemical Burette Product Portfolios and Specifications
  - 13.8.3 Ritai Chemical Burette Sales, Revenue, Price and Gross Margin (2019-2024)
  - 13.8.4 Ritai Chemical Main Business Overview
  - 13.8.5 Ritai Chemical Latest Developments
- 13.9 Seebio
  - 13.9.1 Seebio Company Information
  - 13.9.2 Seebio Burette Product Portfolios and Specifications
  - 13.9.3 Seebio Burette Sales, Revenue, Price and Gross Margin (2019-2024)
  - 13.9.4 Seebio Main Business Overview
  - 13.9.5 Seebio Latest Developments
- 13.10 Kingmall
- 13.10.1 Kingmall Company Information
- 13.10.2 Kingmall Burette Product Portfolios and Specifications
- 13.10.3 Kingmall Burette Sales, Revenue, Price and Gross Margin (2019-2024)
- 13.10.4 Kingmall Main Business Overview
- 13.10.5 Kingmall Latest Developments

### 14 RESEARCH FINDINGS AND CONCLUSION



# **List Of Tables**

#### LIST OF TABLES

- Table 1. Burette Annual Sales CAGR by Geographic Region (2019, 2023 & 2030) & (\$ millions)
- Table 2. Burette Annual Sales CAGR by Country/Region (2019, 2023 & 2030) & (\$ millions)
- Table 3. Major Players of Acid Burette
- Table 4. Major Players of Alkali Burette
- Table 5. Global Burette Sales by Type (2019-2024) & (K Units)
- Table 6. Global Burette Sales Market Share by Type (2019-2024)
- Table 7. Global Burette Revenue by Type (2019-2024) & (\$ million)
- Table 8. Global Burette Revenue Market Share by Type (2019-2024)
- Table 9. Global Burette Sale Price by Type (2019-2024) & (USD/Unit)
- Table 10. Global Burette Sales by Application (2019-2024) & (K Units)
- Table 11. Global Burette Sales Market Share by Application (2019-2024)
- Table 12. Global Burette Revenue by Application (2019-2024)
- Table 13. Global Burette Revenue Market Share by Application (2019-2024)
- Table 14. Global Burette Sale Price by Application (2019-2024) & (USD/Unit)
- Table 15. Global Burette Sales by Company (2019-2024) & (K Units)
- Table 16. Global Burette Sales Market Share by Company (2019-2024)
- Table 17. Global Burette Revenue by Company (2019-2024) (\$ Millions)
- Table 18. Global Burette Revenue Market Share by Company (2019-2024)
- Table 19. Global Burette Sale Price by Company (2019-2024) & (USD/Unit)
- Table 20. Key Manufacturers Burette Producing Area Distribution and Sales Area
- Table 21. Players Burette Products Offered
- Table 22. Burette Concentration Ratio (CR3, CR5 and CR10) & (2019-2024)
- Table 23. New Products and Potential Entrants
- Table 24. Mergers & Acquisitions, Expansion
- Table 25. Global Burette Sales by Geographic Region (2019-2024) & (K Units)
- Table 26. Global Burette Sales Market Share Geographic Region (2019-2024)
- Table 27. Global Burette Revenue by Geographic Region (2019-2024) & (\$ millions)
- Table 28. Global Burette Revenue Market Share by Geographic Region (2019-2024)
- Table 29. Global Burette Sales by Country/Region (2019-2024) & (K Units)
- Table 30. Global Burette Sales Market Share by Country/Region (2019-2024)
- Table 31. Global Burette Revenue by Country/Region (2019-2024) & (\$ millions)
- Table 32. Global Burette Revenue Market Share by Country/Region (2019-2024)
- Table 33. Americas Burette Sales by Country (2019-2024) & (K Units)



- Table 34. Americas Burette Sales Market Share by Country (2019-2024)
- Table 35. Americas Burette Revenue by Country (2019-2024) & (\$ Millions)
- Table 36. Americas Burette Revenue Market Share by Country (2019-2024)
- Table 37. Americas Burette Sales by Type (2019-2024) & (K Units)
- Table 38. Americas Burette Sales by Application (2019-2024) & (K Units)
- Table 39. APAC Burette Sales by Region (2019-2024) & (K Units)
- Table 40. APAC Burette Sales Market Share by Region (2019-2024)
- Table 41. APAC Burette Revenue by Region (2019-2024) & (\$ Millions)
- Table 42. APAC Burette Revenue Market Share by Region (2019-2024)
- Table 43. APAC Burette Sales by Type (2019-2024) & (K Units)
- Table 44. APAC Burette Sales by Application (2019-2024) & (K Units)
- Table 45. Europe Burette Sales by Country (2019-2024) & (K Units)
- Table 46. Europe Burette Sales Market Share by Country (2019-2024)
- Table 47. Europe Burette Revenue by Country (2019-2024) & (\$ Millions)
- Table 48. Europe Burette Revenue Market Share by Country (2019-2024)
- Table 49. Europe Burette Sales by Type (2019-2024) & (K Units)
- Table 50. Europe Burette Sales by Application (2019-2024) & (K Units)
- Table 51. Middle East & Africa Burette Sales by Country (2019-2024) & (K Units)
- Table 52. Middle East & Africa Burette Sales Market Share by Country (2019-2024)
- Table 53. Middle East & Africa Burette Revenue by Country (2019-2024) & (\$ Millions)
- Table 54. Middle East & Africa Burette Revenue Market Share by Country (2019-2024)
- Table 55. Middle East & Africa Burette Sales by Type (2019-2024) & (K Units)
- Table 56. Middle East & Africa Burette Sales by Application (2019-2024) & (K Units)
- Table 57. Key Market Drivers & Growth Opportunities of Burette
- Table 58. Key Market Challenges & Risks of Burette
- Table 59. Key Industry Trends of Burette
- Table 60. Burette Raw Material
- Table 61. Key Suppliers of Raw Materials
- Table 62. Burette Distributors List
- Table 63. Burette Customer List
- Table 64. Global Burette Sales Forecast by Region (2025-2030) & (K Units)
- Table 65. Global Burette Revenue Forecast by Region (2025-2030) & (\$ millions)
- Table 66. Americas Burette Sales Forecast by Country (2025-2030) & (K Units)
- Table 67. Americas Burette Revenue Forecast by Country (2025-2030) & (\$ millions)
- Table 68. APAC Burette Sales Forecast by Region (2025-2030) & (K Units)
- Table 69. APAC Burette Revenue Forecast by Region (2025-2030) & (\$ millions)
- Table 70. Europe Burette Sales Forecast by Country (2025-2030) & (K Units)
- Table 71. Europe Burette Revenue Forecast by Country (2025-2030) & (\$ millions)
- Table 72. Middle East & Africa Burette Sales Forecast by Country (2025-2030) & (K



## Units)

- Table 73. Middle East & Africa Burette Revenue Forecast by Country (2025-2030) & (\$ millions)
- Table 74. Global Burette Sales Forecast by Type (2025-2030) & (K Units)
- Table 75. Global Burette Revenue Forecast by Type (2025-2030) & (\$ Millions)
- Table 76. Global Burette Sales Forecast by Application (2025-2030) & (K Units)
- Table 77. Global Burette Revenue Forecast by Application (2025-2030) & (\$ Millions)
- Table 78. Duran Basic Information, Burette Manufacturing Base, Sales Area and Its Competitors
- Table 79. Duran Burette Product Portfolios and Specifications
- Table 80. Duran Burette Sales (K Units), Revenue (\$ Million), Price (USD/Unit) and Gross Margin (2019-2024)
- Table 81. Duran Main Business
- Table 82. Duran Latest Developments
- Table 83. Fisher Scientific Basic Information, Burette Manufacturing Base, Sales Area and Its Competitors
- Table 84. Fisher Scientific Burette Product Portfolios and Specifications
- Table 85. Fisher Scientific Burette Sales (K Units), Revenue (\$ Million), Price

(USD/Unit) and Gross Margin (2019-2024)

- Table 86. Fisher Scientific Main Business
- Table 87. Fisher Scientific Latest Developments
- Table 88. JP SELECTA Basic Information, Burette Manufacturing Base, Sales Area and Its Competitors
- Table 89. JP SELECTA Burette Product Portfolios and Specifications
- Table 90. JP SELECTA Burette Sales (K Units), Revenue (\$ Million), Price (USD/Unit) and Gross Margin (2019-2024)
- Table 91. JP SELECTA Main Business
- Table 92. JP SELECTA Latest Developments
- Table 93. Lauda Basic Information, Burette Manufacturing Base, Sales Area and Its Competitors
- Table 94. Lauda Burette Product Portfolios and Specifications
- Table 95. Lauda Burette Sales (K Units), Revenue (\$ Million), Price (USD/Unit) and Gross Margin (2019-2024)
- Table 96. Lauda Main Business
- Table 97. Lauda Latest Developments
- Table 98. Camlab Basic Information, Burette Manufacturing Base, Sales Area and Its Competitors
- Table 99. Camlab Burette Product Portfolios and Specifications
- Table 100. Camlab Burette Sales (K Units), Revenue (\$ Million), Price (USD/Unit) and



Gross Margin (2019-2024)

Table 101. Camlab Main Business

Table 102. Camlab Latest Developments

Table 103. Dogger Basic Information, Burette Manufacturing Base, Sales Area and Its Competitors

Table 104. Dogger Burette Product Portfolios and Specifications

Table 105. Dogger Burette Sales (K Units), Revenue (\$ Million), Price (USD/Unit) and Gross Margin (2019-2024)

Table 106. Dogger Main Business

Table 107. Dogger Latest Developments

Table 108. Hi - Sun Basic Information, Burette Manufacturing Base, Sales Area and Its Competitors

Table 109. Hi - Sun Burette Product Portfolios and Specifications

Table 110. Hi - Sun Burette Sales (K Units), Revenue (\$ Million), Price (USD/Unit) and Gross Margin (2019-2024)

Table 111. Hi - Sun Main Business

Table 112. Hi - Sun Latest Developments

Table 113. Ritai Chemical Basic Information, Burette Manufacturing Base, Sales Area and Its Competitors

Table 114. Ritai Chemical Burette Product Portfolios and Specifications

Table 115. Ritai Chemical Burette Sales (K Units), Revenue (\$ Million), Price

(USD/Unit) and Gross Margin (2019-2024)

Table 116. Ritai Chemical Main Business

Table 117. Ritai Chemical Latest Developments

Table 118. Seebio Basic Information, Burette Manufacturing Base, Sales Area and Its Competitors

Table 119. Seebio Burette Product Portfolios and Specifications

Table 120. Seebio Burette Sales (K Units), Revenue (\$ Million), Price (USD/Unit) and Gross Margin (2019-2024)

Table 121. Seebio Main Business

Table 122. Seebio Latest Developments

Table 123. Kingmall Basic Information, Burette Manufacturing Base, Sales Area and Its Competitors

Table 124. Kingmall Burette Product Portfolios and Specifications

Table 125. Kingmall Burette Sales (K Units), Revenue (\$ Million), Price (USD/Unit) and Gross Margin (2019-2024)

Table 126. Kingmall Main Business

Table 127. Kingmall Latest Developments



# **List Of Figures**

#### LIST OF FIGURES

- Figure 1. Picture of Burette
- Figure 2. Burette Report Years Considered
- Figure 3. Research Objectives
- Figure 4. Research Methodology
- Figure 5. Research Process and Data Source
- Figure 6. Global Burette Sales Growth Rate 2019-2030 (K Units)
- Figure 7. Global Burette Revenue Growth Rate 2019-2030 (\$ Millions)
- Figure 8. Burette Sales by Region (2019, 2023 & 2030) & (\$ Millions)
- Figure 9. Product Picture of Acid Burette
- Figure 10. Product Picture of Alkali Burette
- Figure 11. Global Burette Sales Market Share by Type in 2023
- Figure 12. Global Burette Revenue Market Share by Type (2019-2024)
- Figure 13. Burette Consumed in School
- Figure 14. Global Burette Market: School (2019-2024) & (K Units)
- Figure 15. Burette Consumed in Scientific Research
- Figure 16. Global Burette Market: Scientific Research (2019-2024) & (K Units)
- Figure 17. Burette Consumed in R & D Company
- Figure 18. Global Burette Market: R & D Company (2019-2024) & (K Units)
- Figure 19. Burette Consumed in Others
- Figure 20. Global Burette Market: Others (2019-2024) & (K Units)
- Figure 21. Global Burette Sales Market Share by Application (2023)
- Figure 22. Global Burette Revenue Market Share by Application in 2023
- Figure 23. Burette Sales Market by Company in 2023 (K Units)
- Figure 24. Global Burette Sales Market Share by Company in 2023
- Figure 25. Burette Revenue Market by Company in 2023 (\$ Million)
- Figure 26. Global Burette Revenue Market Share by Company in 2023
- Figure 27. Global Burette Sales Market Share by Geographic Region (2019-2024)
- Figure 28. Global Burette Revenue Market Share by Geographic Region in 2023
- Figure 29. Americas Burette Sales 2019-2024 (K Units)
- Figure 30. Americas Burette Revenue 2019-2024 (\$ Millions)
- Figure 31. APAC Burette Sales 2019-2024 (K Units)
- Figure 32. APAC Burette Revenue 2019-2024 (\$ Millions)
- Figure 33. Europe Burette Sales 2019-2024 (K Units)
- Figure 34. Europe Burette Revenue 2019-2024 (\$ Millions)
- Figure 35. Middle East & Africa Burette Sales 2019-2024 (K Units)



- Figure 36. Middle East & Africa Burette Revenue 2019-2024 (\$ Millions)
- Figure 37. Americas Burette Sales Market Share by Country in 2023
- Figure 38. Americas Burette Revenue Market Share by Country in 2023
- Figure 39. Americas Burette Sales Market Share by Type (2019-2024)
- Figure 40. Americas Burette Sales Market Share by Application (2019-2024)
- Figure 41. United States Burette Revenue Growth 2019-2024 (\$ Millions)
- Figure 42. Canada Burette Revenue Growth 2019-2024 (\$ Millions)
- Figure 43. Mexico Burette Revenue Growth 2019-2024 (\$ Millions)
- Figure 44. Brazil Burette Revenue Growth 2019-2024 (\$ Millions)
- Figure 45. APAC Burette Sales Market Share by Region in 2023
- Figure 46. APAC Burette Revenue Market Share by Regions in 2023
- Figure 47. APAC Burette Sales Market Share by Type (2019-2024)
- Figure 48. APAC Burette Sales Market Share by Application (2019-2024)
- Figure 49. China Burette Revenue Growth 2019-2024 (\$ Millions)
- Figure 50. Japan Burette Revenue Growth 2019-2024 (\$ Millions)
- Figure 51. South Korea Burette Revenue Growth 2019-2024 (\$ Millions)
- Figure 52. Southeast Asia Burette Revenue Growth 2019-2024 (\$ Millions)
- Figure 53. India Burette Revenue Growth 2019-2024 (\$ Millions)
- Figure 54. Australia Burette Revenue Growth 2019-2024 (\$ Millions)
- Figure 55. China Taiwan Burette Revenue Growth 2019-2024 (\$ Millions)
- Figure 56. Europe Burette Sales Market Share by Country in 2023
- Figure 57. Europe Burette Revenue Market Share by Country in 2023
- Figure 58. Europe Burette Sales Market Share by Type (2019-2024)
- Figure 59. Europe Burette Sales Market Share by Application (2019-2024)
- Figure 60. Germany Burette Revenue Growth 2019-2024 (\$ Millions)
- Figure 61. France Burette Revenue Growth 2019-2024 (\$ Millions)
- Figure 62. UK Burette Revenue Growth 2019-2024 (\$ Millions)
- Figure 63. Italy Burette Revenue Growth 2019-2024 (\$ Millions)
- Figure 64. Russia Burette Revenue Growth 2019-2024 (\$ Millions)
- Figure 65. Middle East & Africa Burette Sales Market Share by Country in 2023
- Figure 66. Middle East & Africa Burette Revenue Market Share by Country in 2023
- Figure 67. Middle East & Africa Burette Sales Market Share by Type (2019-2024)
- Figure 68. Middle East & Africa Burette Sales Market Share by Application (2019-2024)
- Figure 69. Egypt Burette Revenue Growth 2019-2024 (\$ Millions)
- Figure 70. South Africa Burette Revenue Growth 2019-2024 (\$ Millions)
- Figure 71. Israel Burette Revenue Growth 2019-2024 (\$ Millions)
- Figure 72. Turkey Burette Revenue Growth 2019-2024 (\$ Millions)
- Figure 73. GCC Country Burette Revenue Growth 2019-2024 (\$ Millions)
- Figure 74. Manufacturing Cost Structure Analysis of Burette in 2023



- Figure 75. Manufacturing Process Analysis of Burette
- Figure 76. Industry Chain Structure of Burette
- Figure 77. Channels of Distribution
- Figure 78. Global Burette Sales Market Forecast by Region (2025-2030)
- Figure 79. Global Burette Revenue Market Share Forecast by Region (2025-2030)
- Figure 80. Global Burette Sales Market Share Forecast by Type (2025-2030)
- Figure 81. Global Burette Revenue Market Share Forecast by Type (2025-2030)
- Figure 82. Global Burette Sales Market Share Forecast by Application (2025-2030)
- Figure 83. Global Burette Revenue Market Share Forecast by Application (2025-2030)



## I would like to order

Product name: Global Burette Market Growth 2024-2030

Product link: <a href="https://marketpublishers.com/r/GACBFEDBC108EN.html">https://marketpublishers.com/r/GACBFEDBC108EN.html</a>

Price: US\$ 3,660.00 (Single User License / Electronic Delivery)

If you want to order Corporate License or Hard Copy, please, contact our Customer

Service:

info@marketpublishers.com

# **Payment**

To pay by Credit Card (Visa, MasterCard, American Express, PayPal), please, click button on product page <a href="https://marketpublishers.com/r/GACBFEDBC108EN.html">https://marketpublishers.com/r/GACBFEDBC108EN.html</a>

To pay by Wire Transfer, please, fill in your contact details in the form below:

First name:		
Last name:		
Email:		
Company:		
Address:		
City:		
Zip code:		
Country:		
Tel:		
Fax:		
Your message:		
	**All fields are required	
	Custumer signature	

Please, note that by ordering from marketpublishers.com you are agreeing to our Terms & Conditions at <a href="https://marketpublishers.com/docs/terms.html">https://marketpublishers.com/docs/terms.html</a>

To place an order via fax simply print this form, fill in the information below and fax the completed form to +44 20 7900 3970