

# Global Bulldog Clamps Market Growth 2023-2029

https://marketpublishers.com/r/G3B45E8C1ED0EN.html

Date: August 2023

Pages: 102

Price: US\$ 3,660.00 (Single User License)

ID: G3B45E8C1ED0EN

#### **Abstracts**

The report requires updating with new data and is sent in 48 hours after order is placed.

According to our (LP Info Research) latest study, the global Bulldog Clamps market size was valued at US\$ million in 2022. With growing demand in downstream market and recovery from influence of COVID-19 and the Russia-Ukraine War, the Bulldog Clamps is forecast to a readjusted size of US\$ million by 2029 with a CAGR of % during review period.

The research report highlights the growth potential of the global Bulldog Clamps market. With recovery from influence of COVID-19 and the Russia-Ukraine War, Bulldog Clamps are expected to show stable growth in the future market. However, product differentiation, reducing costs, and supply chain optimization remain crucial for the widespread adoption of Bulldog Clamps. Market players need to invest in research and development, forge strategic partnerships, and align their offerings with evolving consumer preferences to capitalize on the immense opportunities presented by the Bulldog Clamps market.

#### Key Features:

The report on Bulldog Clamps market reflects various aspects and provide valuable insights into the industry.

Market Size and Growth: The research report provide an overview of the current size and growth of the Bulldog Clamps market. It may include historical data, market segmentation by Type (e.g., DeBakey Bulldog Clamps, Diethrich Bulldog Clamps), and regional breakdowns.

Market Drivers and Challenges: The report can identify and analyse the factors driving



the growth of the Bulldog Clamps market, such as government regulations, environmental concerns, technological advancements, and changing consumer preferences. It can also highlight the challenges faced by the industry, including infrastructure limitations, range anxiety, and high upfront costs.

Competitive Landscape: The research report provides analysis of the competitive landscape within the Bulldog Clamps market. It includes profiles of key players, their market share, strategies, and product offerings. The report can also highlight emerging players and their potential impact on the market.

Technological Developments: The research report can delve into the latest technological developments in the Bulldog Clamps industry. This include advancements in Bulldog Clamps technology, Bulldog Clamps new entrants, Bulldog Clamps new investment, and other innovations that are shaping the future of Bulldog Clamps.

Downstream Procumbent Preference: The report can shed light on customer procumbent behaviour and adoption trends in the Bulldog Clamps market. It includes factors influencing customer 'purchasing decisions, preferences for Bulldog Clamps product.

Government Policies and Incentives: The research report analyse the impact of government policies and incentives on the Bulldog Clamps market. This may include an assessment of regulatory frameworks, subsidies, tax incentives, and other measures aimed at promoting Bulldog Clamps market. The report also evaluates the effectiveness of these policies in driving market growth.

Environmental Impact and Sustainability: The research report assess the environmental impact and sustainability aspects of the Bulldog Clamps market.

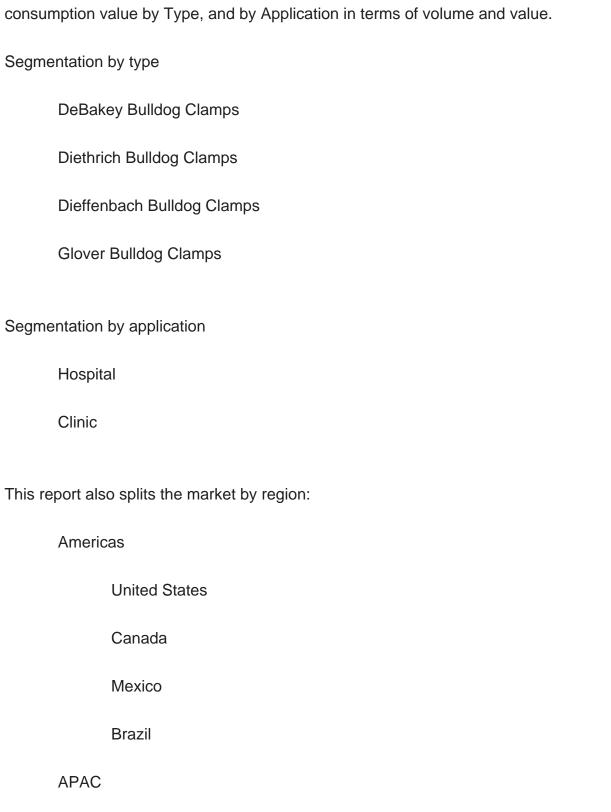
Market Forecasts and Future Outlook: Based on the analysis conducted, the research report provide market forecasts and outlook for the Bulldog Clamps industry. This includes projections of market size, growth rates, regional trends, and predictions on technological advancements and policy developments.

Recommendations and Opportunities: The report conclude with recommendations for industry stakeholders, policymakers, and investors. It highlights potential opportunities for market players to capitalize on emerging trends, overcome challenges, and contribute to the growth and development of the Bulldog Clamps market.



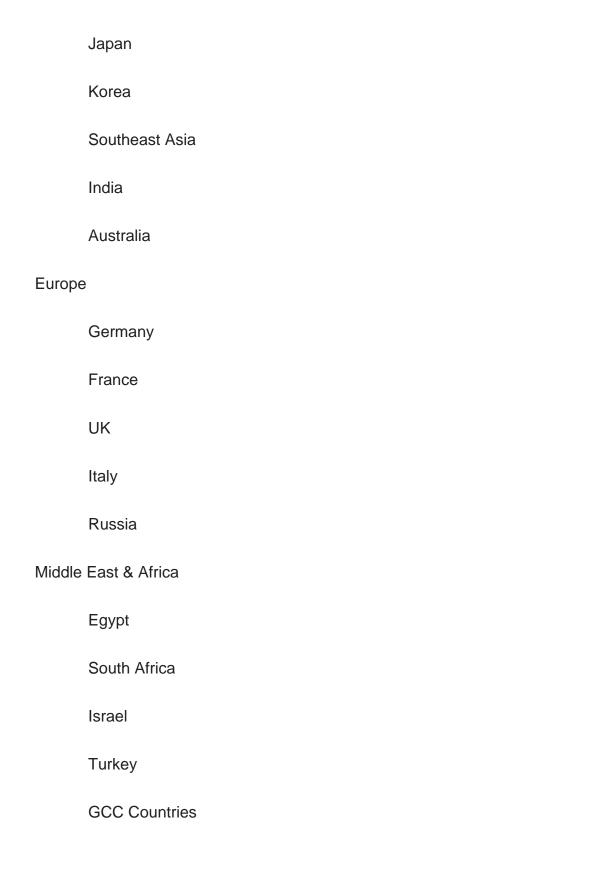
## Market Segmentation:

Bulldog Clamps market is split by Type and by Application. For the period 2018-2029, the growth among segments provides accurate calculations and forecasts for consumption value by Type, and by Application in terms of volume and value.



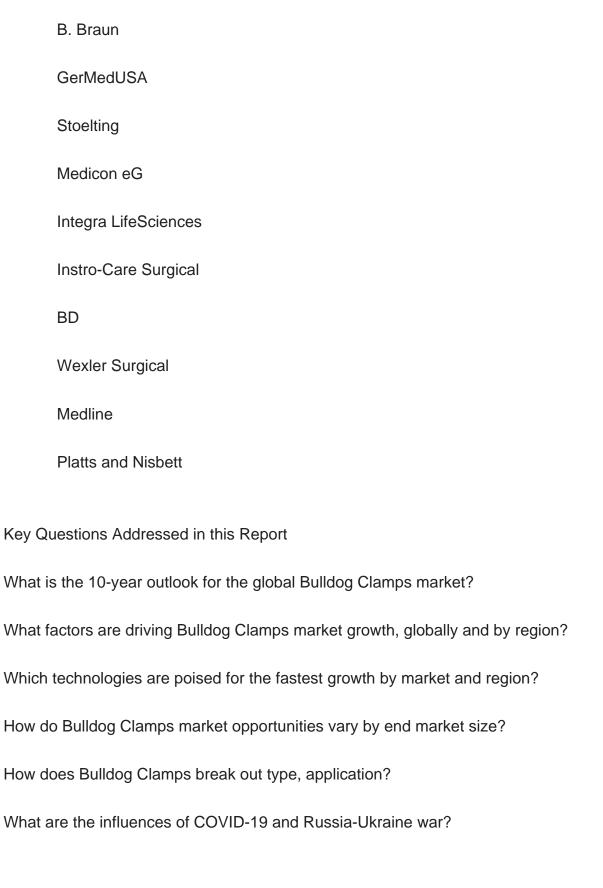
China





The below companies that are profiled have been selected based on inputs gathered from primary experts and analyzing the company's coverage, product portfolio, its market penetration.







#### **Contents**

#### 1 SCOPE OF THE REPORT

- 1.1 Market Introduction
- 1.2 Years Considered
- 1.3 Research Objectives
- 1.4 Market Research Methodology
- 1.5 Research Process and Data Source
- 1.6 Economic Indicators
- 1.7 Currency Considered
- 1.8 Market Estimation Caveats

#### **2 EXECUTIVE SUMMARY**

- 2.1 World Market Overview
  - 2.1.1 Global Bulldog Clamps Annual Sales 2018-2029
- 2.1.2 World Current & Future Analysis for Bulldog Clamps by Geographic Region, 2018, 2022 & 2029
- 2.1.3 World Current & Future Analysis for Bulldog Clamps by Country/Region, 2018, 2022 & 2029
- 2.2 Bulldog Clamps Segment by Type
  - 2.2.1 DeBakey Bulldog Clamps
  - 2.2.2 Diethrich Bulldog Clamps
  - 2.2.3 Dieffenbach Bulldog Clamps
  - 2.2.4 Glover Bulldog Clamps
- 2.3 Bulldog Clamps Sales by Type
  - 2.3.1 Global Bulldog Clamps Sales Market Share by Type (2018-2023)
  - 2.3.2 Global Bulldog Clamps Revenue and Market Share by Type (2018-2023)
  - 2.3.3 Global Bulldog Clamps Sale Price by Type (2018-2023)
- 2.4 Bulldog Clamps Segment by Application
  - 2.4.1 Hospital
  - 2.4.2 Clinic
- 2.5 Bulldog Clamps Sales by Application
  - 2.5.1 Global Bulldog Clamps Sale Market Share by Application (2018-2023)
  - 2.5.2 Global Bulldog Clamps Revenue and Market Share by Application (2018-2023)
  - 2.5.3 Global Bulldog Clamps Sale Price by Application (2018-2023)

#### **3 GLOBAL BULLDOG CLAMPS BY COMPANY**



- 3.1 Global Bulldog Clamps Breakdown Data by Company
  - 3.1.1 Global Bulldog Clamps Annual Sales by Company (2018-2023)
  - 3.1.2 Global Bulldog Clamps Sales Market Share by Company (2018-2023)
- 3.2 Global Bulldog Clamps Annual Revenue by Company (2018-2023)
  - 3.2.1 Global Bulldog Clamps Revenue by Company (2018-2023)
  - 3.2.2 Global Bulldog Clamps Revenue Market Share by Company (2018-2023)
- 3.3 Global Bulldog Clamps Sale Price by Company
- 3.4 Key Manufacturers Bulldog Clamps Producing Area Distribution, Sales Area, Product Type
  - 3.4.1 Key Manufacturers Bulldog Clamps Product Location Distribution
  - 3.4.2 Players Bulldog Clamps Products Offered
- 3.5 Market Concentration Rate Analysis
  - 3.5.1 Competition Landscape Analysis
  - 3.5.2 Concentration Ratio (CR3, CR5 and CR10) & (2018-2023)
- 3.6 New Products and Potential Entrants
- 3.7 Mergers & Acquisitions, Expansion

# 4 WORLD HISTORIC REVIEW FOR BULLDOG CLAMPS BY GEOGRAPHIC REGION

- 4.1 World Historic Bulldog Clamps Market Size by Geographic Region (2018-2023)
  - 4.1.1 Global Bulldog Clamps Annual Sales by Geographic Region (2018-2023)
- 4.1.2 Global Bulldog Clamps Annual Revenue by Geographic Region (2018-2023)
- 4.2 World Historic Bulldog Clamps Market Size by Country/Region (2018-2023)
  - 4.2.1 Global Bulldog Clamps Annual Sales by Country/Region (2018-2023)
  - 4.2.2 Global Bulldog Clamps Annual Revenue by Country/Region (2018-2023)
- 4.3 Americas Bulldog Clamps Sales Growth
- 4.4 APAC Bulldog Clamps Sales Growth
- 4.5 Europe Bulldog Clamps Sales Growth
- 4.6 Middle East & Africa Bulldog Clamps Sales Growth

#### **5 AMERICAS**

- 5.1 Americas Bulldog Clamps Sales by Country
  - 5.1.1 Americas Bulldog Clamps Sales by Country (2018-2023)
  - 5.1.2 Americas Bulldog Clamps Revenue by Country (2018-2023)
- 5.2 Americas Bulldog Clamps Sales by Type
- 5.3 Americas Bulldog Clamps Sales by Application



- 5.4 United States
- 5.5 Canada
- 5.6 Mexico
- 5.7 Brazil

#### 6 APAC

- 6.1 APAC Bulldog Clamps Sales by Region
  - 6.1.1 APAC Bulldog Clamps Sales by Region (2018-2023)
  - 6.1.2 APAC Bulldog Clamps Revenue by Region (2018-2023)
- 6.2 APAC Bulldog Clamps Sales by Type
- 6.3 APAC Bulldog Clamps Sales by Application
- 6.4 China
- 6.5 Japan
- 6.6 South Korea
- 6.7 Southeast Asia
- 6.8 India
- 6.9 Australia
- 6.10 China Taiwan

#### **7 EUROPE**

- 7.1 Europe Bulldog Clamps by Country
  - 7.1.1 Europe Bulldog Clamps Sales by Country (2018-2023)
  - 7.1.2 Europe Bulldog Clamps Revenue by Country (2018-2023)
- 7.2 Europe Bulldog Clamps Sales by Type
- 7.3 Europe Bulldog Clamps Sales by Application
- 7.4 Germany
- 7.5 France
- 7.6 UK
- 7.7 Italy
- 7.8 Russia

#### **8 MIDDLE EAST & AFRICA**

- 8.1 Middle East & Africa Bulldog Clamps by Country
  - 8.1.1 Middle East & Africa Bulldog Clamps Sales by Country (2018-2023)
  - 8.1.2 Middle East & Africa Bulldog Clamps Revenue by Country (2018-2023)
- 8.2 Middle East & Africa Bulldog Clamps Sales by Type



- 8.3 Middle East & Africa Bulldog Clamps Sales by Application
- 8.4 Egypt
- 8.5 South Africa
- 8.6 Israel
- 8.7 Turkey
- 8.8 GCC Countries

#### 9 MARKET DRIVERS, CHALLENGES AND TRENDS

- 9.1 Market Drivers & Growth Opportunities
- 9.2 Market Challenges & Risks
- 9.3 Industry Trends

#### 10 MANUFACTURING COST STRUCTURE ANALYSIS

- 10.1 Raw Material and Suppliers
- 10.2 Manufacturing Cost Structure Analysis of Bulldog Clamps
- 10.3 Manufacturing Process Analysis of Bulldog Clamps
- 10.4 Industry Chain Structure of Bulldog Clamps

#### 11 MARKETING, DISTRIBUTORS AND CUSTOMER

- 11.1 Sales Channel
  - 11.1.1 Direct Channels
- 11.1.2 Indirect Channels
- 11.2 Bulldog Clamps Distributors
- 11.3 Bulldog Clamps Customer

# 12 WORLD FORECAST REVIEW FOR BULLDOG CLAMPS BY GEOGRAPHIC REGION

- 12.1 Global Bulldog Clamps Market Size Forecast by Region
  - 12.1.1 Global Bulldog Clamps Forecast by Region (2024-2029)
  - 12.1.2 Global Bulldog Clamps Annual Revenue Forecast by Region (2024-2029)
- 12.2 Americas Forecast by Country
- 12.3 APAC Forecast by Region
- 12.4 Europe Forecast by Country
- 12.5 Middle East & Africa Forecast by Country
- 12.6 Global Bulldog Clamps Forecast by Type



### 12.7 Global Bulldog Clamps Forecast by Application

#### 13 KEY PLAYERS ANALYSIS

	_		_	_			
1	~	1	$\mathbf{R}$	B	rai	ш	n

- 13.1.1 B. Braun Company Information
- 13.1.2 B. Braun Bulldog Clamps Product Portfolios and Specifications
- 13.1.3 B. Braun Bulldog Clamps Sales, Revenue, Price and Gross Margin (2018-2023)
- 13.1.4 B. Braun Main Business Overview
- 13.1.5 B. Braun Latest Developments

#### 13.2 GerMedUSA

- 13.2.1 GerMedUSA Company Information
- 13.2.2 GerMedUSA Bulldog Clamps Product Portfolios and Specifications
- 13.2.3 GerMedUSA Bulldog Clamps Sales, Revenue, Price and Gross Margin (2018-2023)
  - 13.2.4 GerMedUSA Main Business Overview
  - 13.2.5 GerMedUSA Latest Developments

#### 13.3 Stoelting

- 13.3.1 Stoelting Company Information
- 13.3.2 Stoelting Bulldog Clamps Product Portfolios and Specifications
- 13.3.3 Stoelting Bulldog Clamps Sales, Revenue, Price and Gross Margin (2018-2023)
- 13.3.4 Stoelting Main Business Overview
- 13.3.5 Stoelting Latest Developments
- 13.4 Medicon eG
  - 13.4.1 Medicon eG Company Information
  - 13.4.2 Medicon eG Bulldog Clamps Product Portfolios and Specifications
- 13.4.3 Medicon eG Bulldog Clamps Sales, Revenue, Price and Gross Margin (2018-2023)
  - 13.4.4 Medicon eG Main Business Overview
  - 13.4.5 Medicon eG Latest Developments
- 13.5 Integra LifeSciences
  - 13.5.1 Integra LifeSciences Company Information
  - 13.5.2 Integra LifeSciences Bulldog Clamps Product Portfolios and Specifications
- 13.5.3 Integra LifeSciences Bulldog Clamps Sales, Revenue, Price and Gross Margin (2018-2023)
  - 13.5.4 Integra LifeSciences Main Business Overview
  - 13.5.5 Integra LifeSciences Latest Developments
- 13.6 Instro-Care Surgical
  - 13.6.1 Instro-Care Surgical Company Information



- 13.6.2 Instro-Care Surgical Bulldog Clamps Product Portfolios and Specifications
- 13.6.3 Instro-Care Surgical Bulldog Clamps Sales, Revenue, Price and Gross Margin (2018-2023)
  - 13.6.4 Instro-Care Surgical Main Business Overview
  - 13.6.5 Instro-Care Surgical Latest Developments
- 13.7 BD
  - 13.7.1 BD Company Information
  - 13.7.2 BD Bulldog Clamps Product Portfolios and Specifications
  - 13.7.3 BD Bulldog Clamps Sales, Revenue, Price and Gross Margin (2018-2023)
  - 13.7.4 BD Main Business Overview
  - 13.7.5 BD Latest Developments
- 13.8 Wexler Surgical
- 13.8.1 Wexler Surgical Company Information
- 13.8.2 Wexler Surgical Bulldog Clamps Product Portfolios and Specifications
- 13.8.3 Wexler Surgical Bulldog Clamps Sales, Revenue, Price and Gross Margin (2018-2023)
  - 13.8.4 Wexler Surgical Main Business Overview
  - 13.8.5 Wexler Surgical Latest Developments
- 13.9 Medline
  - 13.9.1 Medline Company Information
  - 13.9.2 Medline Bulldog Clamps Product Portfolios and Specifications
  - 13.9.3 Medline Bulldog Clamps Sales, Revenue, Price and Gross Margin (2018-2023)
  - 13.9.4 Medline Main Business Overview
  - 13.9.5 Medline Latest Developments
- 13.10 Platts and Nisbett
  - 13.10.1 Platts and Nisbett Company Information
  - 13.10.2 Platts and Nisbett Bulldog Clamps Product Portfolios and Specifications
- 13.10.3 Platts and Nisbett Bulldog Clamps Sales, Revenue, Price and Gross Margin (2018-2023)
  - 13.10.4 Platts and Nisbett Main Business Overview
  - 13.10.5 Platts and Nisbett Latest Developments

#### 14 RESEARCH FINDINGS AND CONCLUSION



### **List Of Tables**

#### LIST OF TABLES

- Table 1. Bulldog Clamps Annual Sales CAGR by Geographic Region (2018, 2022 &
- 2029) & (\$ millions)
- Table 2. Bulldog Clamps Annual Sales CAGR by Country/Region (2018, 2022 & 2029) & (\$ millions)
- Table 3. Major Players of DeBakey Bulldog Clamps
- Table 4. Major Players of Diethrich Bulldog Clamps
- Table 5. Major Players of Dieffenbach Bulldog Clamps
- Table 6. Major Players of Glover Bulldog Clamps
- Table 7. Global Bulldog Clamps Sales by Type (2018-2023) & (K Units)
- Table 8. Global Bulldog Clamps Sales Market Share by Type (2018-2023)
- Table 9. Global Bulldog Clamps Revenue by Type (2018-2023) & (\$ million)
- Table 10. Global Bulldog Clamps Revenue Market Share by Type (2018-2023)
- Table 11. Global Bulldog Clamps Sale Price by Type (2018-2023) & (US\$/Unit)
- Table 12. Global Bulldog Clamps Sales by Application (2018-2023) & (K Units)
- Table 13. Global Bulldog Clamps Sales Market Share by Application (2018-2023)
- Table 14. Global Bulldog Clamps Revenue by Application (2018-2023)
- Table 15. Global Bulldog Clamps Revenue Market Share by Application (2018-2023)
- Table 16. Global Bulldog Clamps Sale Price by Application (2018-2023) & (US\$/Unit)
- Table 17. Global Bulldog Clamps Sales by Company (2018-2023) & (K Units)
- Table 18. Global Bulldog Clamps Sales Market Share by Company (2018-2023)
- Table 19. Global Bulldog Clamps Revenue by Company (2018-2023) (\$ Millions)
- Table 20. Global Bulldog Clamps Revenue Market Share by Company (2018-2023)
- Table 21. Global Bulldog Clamps Sale Price by Company (2018-2023) & (US\$/Unit)
- Table 22. Key Manufacturers Bulldog Clamps Producing Area Distribution and Sales Area
- Table 23. Players Bulldog Clamps Products Offered
- Table 24. Bulldog Clamps Concentration Ratio (CR3, CR5 and CR10) & (2018-2023)
- Table 25. New Products and Potential Entrants
- Table 26. Mergers & Acquisitions, Expansion
- Table 27. Global Bulldog Clamps Sales by Geographic Region (2018-2023) & (K Units)
- Table 28. Global Bulldog Clamps Sales Market Share Geographic Region (2018-2023)
- Table 29. Global Bulldog Clamps Revenue by Geographic Region (2018-2023) & (\$ millions)
- Table 30. Global Bulldog Clamps Revenue Market Share by Geographic Region (2018-2023)



- Table 31. Global Bulldog Clamps Sales by Country/Region (2018-2023) & (K Units)
- Table 32. Global Bulldog Clamps Sales Market Share by Country/Region (2018-2023)
- Table 33. Global Bulldog Clamps Revenue by Country/Region (2018-2023) & (\$ millions)
- Table 34. Global Bulldog Clamps Revenue Market Share by Country/Region (2018-2023)
- Table 35. Americas Bulldog Clamps Sales by Country (2018-2023) & (K Units)
- Table 36. Americas Bulldog Clamps Sales Market Share by Country (2018-2023)
- Table 37. Americas Bulldog Clamps Revenue by Country (2018-2023) & (\$ Millions)
- Table 38. Americas Bulldog Clamps Revenue Market Share by Country (2018-2023)
- Table 39. Americas Bulldog Clamps Sales by Type (2018-2023) & (K Units)
- Table 40. Americas Bulldog Clamps Sales by Application (2018-2023) & (K Units)
- Table 41. APAC Bulldog Clamps Sales by Region (2018-2023) & (K Units)
- Table 42. APAC Bulldog Clamps Sales Market Share by Region (2018-2023)
- Table 43. APAC Bulldog Clamps Revenue by Region (2018-2023) & (\$ Millions)
- Table 44. APAC Bulldog Clamps Revenue Market Share by Region (2018-2023)
- Table 45. APAC Bulldog Clamps Sales by Type (2018-2023) & (K Units)
- Table 46. APAC Bulldog Clamps Sales by Application (2018-2023) & (K Units)
- Table 47. Europe Bulldog Clamps Sales by Country (2018-2023) & (K Units)
- Table 48. Europe Bulldog Clamps Sales Market Share by Country (2018-2023)
- Table 49. Europe Bulldog Clamps Revenue by Country (2018-2023) & (\$ Millions)
- Table 50. Europe Bulldog Clamps Revenue Market Share by Country (2018-2023)
- Table 51. Europe Bulldog Clamps Sales by Type (2018-2023) & (K Units)
- Table 52. Europe Bulldog Clamps Sales by Application (2018-2023) & (K Units)
- Table 53. Middle East & Africa Bulldog Clamps Sales by Country (2018-2023) & (K Units)
- Table 54. Middle East & Africa Bulldog Clamps Sales Market Share by Country (2018-2023)
- Table 55. Middle East & Africa Bulldog Clamps Revenue by Country (2018-2023) & (\$ Millions)
- Table 56. Middle East & Africa Bulldog Clamps Revenue Market Share by Country (2018-2023)
- Table 57. Middle East & Africa Bulldog Clamps Sales by Type (2018-2023) & (K Units)
- Table 58. Middle East & Africa Bulldog Clamps Sales by Application (2018-2023) & (K Units)
- Table 59. Key Market Drivers & Growth Opportunities of Bulldog Clamps
- Table 60. Key Market Challenges & Risks of Bulldog Clamps
- Table 61. Key Industry Trends of Bulldog Clamps
- Table 62. Bulldog Clamps Raw Material



- Table 63. Key Suppliers of Raw Materials
- Table 64. Bulldog Clamps Distributors List
- Table 65. Bulldog Clamps Customer List
- Table 66. Global Bulldog Clamps Sales Forecast by Region (2024-2029) & (K Units)
- Table 67. Global Bulldog Clamps Revenue Forecast by Region (2024-2029) & (\$ millions)
- Table 68. Americas Bulldog Clamps Sales Forecast by Country (2024-2029) & (K Units)
- Table 69. Americas Bulldog Clamps Revenue Forecast by Country (2024-2029) & (\$ millions)
- Table 70. APAC Bulldog Clamps Sales Forecast by Region (2024-2029) & (K Units)
- Table 71. APAC Bulldog Clamps Revenue Forecast by Region (2024-2029) & (\$ millions)
- Table 72. Europe Bulldog Clamps Sales Forecast by Country (2024-2029) & (K Units)
- Table 73. Europe Bulldog Clamps Revenue Forecast by Country (2024-2029) & (\$ millions)
- Table 74. Middle East & Africa Bulldog Clamps Sales Forecast by Country (2024-2029) & (K Units)
- Table 75. Middle East & Africa Bulldog Clamps Revenue Forecast by Country (2024-2029) & (\$ millions)
- Table 76. Global Bulldog Clamps Sales Forecast by Type (2024-2029) & (K Units)
- Table 77. Global Bulldog Clamps Revenue Forecast by Type (2024-2029) & (\$ Millions)
- Table 78. Global Bulldog Clamps Sales Forecast by Application (2024-2029) & (K Units)
- Table 79. Global Bulldog Clamps Revenue Forecast by Application (2024-2029) & (\$ Millions)
- Table 80. B. Braun Basic Information, Bulldog Clamps Manufacturing Base, Sales Area and Its Competitors
- Table 81. B. Braun Bulldog Clamps Product Portfolios and Specifications
- Table 82. B. Braun Bulldog Clamps Sales (K Units), Revenue (\$ Million), Price (US\$/Unit) and Gross Margin (2018-2023)
- Table 83. B. Braun Main Business
- Table 84. B. Braun Latest Developments
- Table 85. GerMedUSA Basic Information, Bulldog Clamps Manufacturing Base, Sales Area and Its Competitors
- Table 86. GerMedUSA Bulldog Clamps Product Portfolios and Specifications
- Table 87. GerMedUSA Bulldog Clamps Sales (K Units), Revenue (\$ Million), Price (US\$/Unit) and Gross Margin (2018-2023)
- Table 88. GerMedUSA Main Business
- Table 89. GerMedUSA Latest Developments
- Table 90. Stoelting Basic Information, Bulldog Clamps Manufacturing Base, Sales Area



and Its Competitors

Table 91. Stoelting Bulldog Clamps Product Portfolios and Specifications

Table 92. Stoelting Bulldog Clamps Sales (K Units), Revenue (\$ Million), Price

(US\$/Unit) and Gross Margin (2018-2023)

Table 93. Stoelting Main Business

Table 94. Stoelting Latest Developments

Table 95. Medicon eG Basic Information, Bulldog Clamps Manufacturing Base, Sales

Area and Its Competitors

Table 96. Medicon eG Bulldog Clamps Product Portfolios and Specifications

Table 97. Medicon eG Bulldog Clamps Sales (K Units), Revenue (\$ Million), Price

(US\$/Unit) and Gross Margin (2018-2023)

Table 98. Medicon eG Main Business

Table 99. Medicon eG Latest Developments

Table 100. Integra LifeSciences Basic Information, Bulldog Clamps Manufacturing

Base, Sales Area and Its Competitors

Table 101. Integra LifeSciences Bulldog Clamps Product Portfolios and Specifications

Table 102. Integra LifeSciences Bulldog Clamps Sales (K Units), Revenue (\$ Million),

Price (US\$/Unit) and Gross Margin (2018-2023)

Table 103. Integra LifeSciences Main Business

Table 104. Integra LifeSciences Latest Developments

Table 105. Instro-Care Surgical Basic Information, Bulldog Clamps Manufacturing Base,

Sales Area and Its Competitors

Table 106. Instro-Care Surgical Bulldog Clamps Product Portfolios and Specifications

Table 107. Instro-Care Surgical Bulldog Clamps Sales (K Units), Revenue (\$ Million),

Price (US\$/Unit) and Gross Margin (2018-2023)

Table 108. Instro-Care Surgical Main Business

Table 109. Instro-Care Surgical Latest Developments

Table 110. BD Basic Information, Bulldog Clamps Manufacturing Base, Sales Area and

Its Competitors

Table 111. BD Bulldog Clamps Product Portfolios and Specifications

Table 112. BD Bulldog Clamps Sales (K Units), Revenue (\$ Million), Price (US\$/Unit)

and Gross Margin (2018-2023)

Table 113. BD Main Business

Table 114. BD Latest Developments

Table 115. Wexler Surgical Basic Information, Bulldog Clamps Manufacturing Base,

Sales Area and Its Competitors

Table 116. Wexler Surgical Bulldog Clamps Product Portfolios and Specifications

Table 117. Wexler Surgical Bulldog Clamps Sales (K Units), Revenue (\$ Million), Price

(US\$/Unit) and Gross Margin (2018-2023)



Table 118. Wexler Surgical Main Business

Table 119. Wexler Surgical Latest Developments

Table 120. Medline Basic Information, Bulldog Clamps Manufacturing Base, Sales Area and Its Competitors

Table 121. Medline Bulldog Clamps Product Portfolios and Specifications

Table 122. Medline Bulldog Clamps Sales (K Units), Revenue (\$ Million), Price

(US\$/Unit) and Gross Margin (2018-2023)

Table 123. Medline Main Business

Table 124. Medline Latest Developments

Table 125. Platts and Nisbett Basic Information, Bulldog Clamps Manufacturing Base,

Sales Area and Its Competitors

Table 126. Platts and Nisbett Bulldog Clamps Product Portfolios and Specifications

Table 127. Platts and Nisbett Bulldog Clamps Sales (K Units), Revenue (\$ Million),

Price (US\$/Unit) and Gross Margin (2018-2023)

Table 128. Platts and Nisbett Main Business

Table 129. Platts and Nisbett Latest Developments



# **List Of Figures**

#### **LIST OF FIGURES**

- Figure 1. Picture of Bulldog Clamps
- Figure 2. Bulldog Clamps Report Years Considered
- Figure 3. Research Objectives
- Figure 4. Research Methodology
- Figure 5. Research Process and Data Source
- Figure 6. Global Bulldog Clamps Sales Growth Rate 2018-2029 (K Units)
- Figure 7. Global Bulldog Clamps Revenue Growth Rate 2018-2029 (\$ Millions)
- Figure 8. Bulldog Clamps Sales by Region (2018, 2022 & 2029) & (\$ Millions)
- Figure 9. Product Picture of DeBakey Bulldog Clamps
- Figure 10. Product Picture of Diethrich Bulldog Clamps
- Figure 11. Product Picture of Dieffenbach Bulldog Clamps
- Figure 12. Product Picture of Glover Bulldog Clamps
- Figure 13. Global Bulldog Clamps Sales Market Share by Type in 2022
- Figure 14. Global Bulldog Clamps Revenue Market Share by Type (2018-2023)
- Figure 15. Bulldog Clamps Consumed in Hospital
- Figure 16. Global Bulldog Clamps Market: Hospital (2018-2023) & (K Units)
- Figure 17. Bulldog Clamps Consumed in Clinic
- Figure 18. Global Bulldog Clamps Market: Clinic (2018-2023) & (K Units)
- Figure 19. Global Bulldog Clamps Sales Market Share by Application (2022)
- Figure 20. Global Bulldog Clamps Revenue Market Share by Application in 2022
- Figure 21. Bulldog Clamps Sales Market by Company in 2022 (K Units)
- Figure 22. Global Bulldog Clamps Sales Market Share by Company in 2022
- Figure 23. Bulldog Clamps Revenue Market by Company in 2022 (\$ Million)
- Figure 24. Global Bulldog Clamps Revenue Market Share by Company in 2022
- Figure 25. Global Bulldog Clamps Sales Market Share by Geographic Region (2018-2023)
- Figure 26. Global Bulldog Clamps Revenue Market Share by Geographic Region in 2022
- Figure 27. Americas Bulldog Clamps Sales 2018-2023 (K Units)
- Figure 28. Americas Bulldog Clamps Revenue 2018-2023 (\$ Millions)
- Figure 29. APAC Bulldog Clamps Sales 2018-2023 (K Units)
- Figure 30. APAC Bulldog Clamps Revenue 2018-2023 (\$ Millions)
- Figure 31. Europe Bulldog Clamps Sales 2018-2023 (K Units)
- Figure 32. Europe Bulldog Clamps Revenue 2018-2023 (\$ Millions)
- Figure 33. Middle East & Africa Bulldog Clamps Sales 2018-2023 (K Units)



- Figure 34. Middle East & Africa Bulldog Clamps Revenue 2018-2023 (\$ Millions)
- Figure 35. Americas Bulldog Clamps Sales Market Share by Country in 2022
- Figure 36. Americas Bulldog Clamps Revenue Market Share by Country in 2022
- Figure 37. Americas Bulldog Clamps Sales Market Share by Type (2018-2023)
- Figure 38. Americas Bulldog Clamps Sales Market Share by Application (2018-2023)
- Figure 39. United States Bulldog Clamps Revenue Growth 2018-2023 (\$ Millions)
- Figure 40. Canada Bulldog Clamps Revenue Growth 2018-2023 (\$ Millions)
- Figure 41. Mexico Bulldog Clamps Revenue Growth 2018-2023 (\$ Millions)
- Figure 42. Brazil Bulldog Clamps Revenue Growth 2018-2023 (\$ Millions)
- Figure 43. APAC Bulldog Clamps Sales Market Share by Region in 2022
- Figure 44. APAC Bulldog Clamps Revenue Market Share by Regions in 2022
- Figure 45. APAC Bulldog Clamps Sales Market Share by Type (2018-2023)
- Figure 46. APAC Bulldog Clamps Sales Market Share by Application (2018-2023)
- Figure 47. China Bulldog Clamps Revenue Growth 2018-2023 (\$ Millions)
- Figure 48. Japan Bulldog Clamps Revenue Growth 2018-2023 (\$ Millions)
- Figure 49. South Korea Bulldog Clamps Revenue Growth 2018-2023 (\$ Millions)
- Figure 50. Southeast Asia Bulldog Clamps Revenue Growth 2018-2023 (\$ Millions)
- Figure 51. India Bulldog Clamps Revenue Growth 2018-2023 (\$ Millions)
- Figure 52. Australia Bulldog Clamps Revenue Growth 2018-2023 (\$ Millions)
- Figure 53. China Taiwan Bulldog Clamps Revenue Growth 2018-2023 (\$ Millions)
- Figure 54. Europe Bulldog Clamps Sales Market Share by Country in 2022.
- Figure 55. Europe Bulldog Clamps Revenue Market Share by Country in 2022
- Figure 56. Europe Bulldog Clamps Sales Market Share by Type (2018-2023)
- Figure 57. Europe Bulldog Clamps Sales Market Share by Application (2018-2023)
- Figure 58. Germany Bulldog Clamps Revenue Growth 2018-2023 (\$ Millions)
- Figure 59. France Bulldog Clamps Revenue Growth 2018-2023 (\$ Millions)
- Figure 60. UK Bulldog Clamps Revenue Growth 2018-2023 (\$ Millions)
- Figure 61. Italy Bulldog Clamps Revenue Growth 2018-2023 (\$ Millions)
- Figure 62. Russia Bulldog Clamps Revenue Growth 2018-2023 (\$ Millions)
- Figure 63. Middle East & Africa Bulldog Clamps Sales Market Share by Country in 2022
- Figure 64. Middle East & Africa Bulldog Clamps Revenue Market Share by Country in 2022
- Figure 65. Middle East & Africa Bulldog Clamps Sales Market Share by Type (2018-2023)
- Figure 66. Middle East & Africa Bulldog Clamps Sales Market Share by Application (2018-2023)
- Figure 67. Egypt Bulldog Clamps Revenue Growth 2018-2023 (\$ Millions)
- Figure 68. South Africa Bulldog Clamps Revenue Growth 2018-2023 (\$ Millions)
- Figure 69. Israel Bulldog Clamps Revenue Growth 2018-2023 (\$ Millions)



- Figure 70. Turkey Bulldog Clamps Revenue Growth 2018-2023 (\$ Millions)
- Figure 71. GCC Country Bulldog Clamps Revenue Growth 2018-2023 (\$ Millions)
- Figure 72. Manufacturing Cost Structure Analysis of Bulldog Clamps in 2022
- Figure 73. Manufacturing Process Analysis of Bulldog Clamps
- Figure 74. Industry Chain Structure of Bulldog Clamps
- Figure 75. Channels of Distribution
- Figure 76. Global Bulldog Clamps Sales Market Forecast by Region (2024-2029)
- Figure 77. Global Bulldog Clamps Revenue Market Share Forecast by Region (2024-2029)
- Figure 78. Global Bulldog Clamps Sales Market Share Forecast by Type (2024-2029)
- Figure 79. Global Bulldog Clamps Revenue Market Share Forecast by Type (2024-2029)
- Figure 80. Global Bulldog Clamps Sales Market Share Forecast by Application (2024-2029)
- Figure 81. Global Bulldog Clamps Revenue Market Share Forecast by Application (2024-2029)



#### I would like to order

Product name: Global Bulldog Clamps Market Growth 2023-2029

Product link: <a href="https://marketpublishers.com/r/G3B45E8C1ED0EN.html">https://marketpublishers.com/r/G3B45E8C1ED0EN.html</a>

Price: US\$ 3,660.00 (Single User License / Electronic Delivery)

If you want to order Corporate License or Hard Copy, please, contact our Customer

Service:

info@marketpublishers.com

# **Payment**

To pay by Credit Card (Visa, MasterCard, American Express, PayPal), please, click button on product page <a href="https://marketpublishers.com/r/G3B45E8C1ED0EN.html">https://marketpublishers.com/r/G3B45E8C1ED0EN.html</a>

To pay by Wire Transfer, please, fill in your contact details in the form below:

First name:		
Last name:		
Email:		
Company:		
Address:		
City:		
Zip code:		
Country:		
Tel:		
Fax:		
Your message:		
	**All fields are required	
	Custumer signature	

Please, note that by ordering from marketpublishers.com you are agreeing to our Terms & Conditions at <a href="https://marketpublishers.com/docs/terms.html">https://marketpublishers.com/docs/terms.html</a>

To place an order via fax simply print this form, fill in the information below and fax the completed form to +44 20 7900 3970