

Global Bulk Bags and FIBCs Market Growth 2023-2029

https://marketpublishers.com/r/G3A52EFE3044EN.html

Date: August 2023

Pages: 126

Price: US\$ 3,660.00 (Single User License)

ID: G3A52EFE3044EN

Abstracts

The report requires updating with new data and is sent in 48 hours after order is placed.

According to our (LP Info Research) latest study, the global Bulk Bags and FIBCs market size was valued at US\$ million in 2022. With growing demand in downstream market and recovery from influence of COVID-19 and the Russia-Ukraine War, the Bulk Bags and FIBCs is forecast to a readjusted size of US\$ million by 2029 with a CAGR of % during review period.

The research report highlights the growth potential of the global Bulk Bags and FIBCs market. With recovery from influence of COVID-19 and the Russia-Ukraine War, Bulk Bags and FIBCs are expected to show stable growth in the future market. However, product differentiation, reducing costs, and supply chain optimization remain crucial for the widespread adoption of Bulk Bags and FIBCs. Market players need to invest in research and development, forge strategic partnerships, and align their offerings with evolving consumer preferences to capitalize on the immense opportunities presented by the Bulk Bags and FIBCs market.

A bulk bag or FIBC, Flexible Intermediate Bulk Container, is a large woven bag designed to carry bulk materials.

Key Features:

The report on Bulk Bags and FIBCs market reflects various aspects and provide valuable insights into the industry.

Market Size and Growth: The research report provide an overview of the current size and growth of the Bulk Bags and FIBCs market. It may include historical data, market segmentation by Type (e.g., Type A, Type B), and regional breakdowns.



Market Drivers and Challenges: The report can identify and analyse the factors driving the growth of the Bulk Bags and FIBCs market, such as government regulations, environmental concerns, technological advancements, and changing consumer preferences. It can also highlight the challenges faced by the industry, including infrastructure limitations, range anxiety, and high upfront costs.

Competitive Landscape: The research report provides analysis of the competitive landscape within the Bulk Bags and FIBCs market. It includes profiles of key players, their market share, strategies, and product offerings. The report can also highlight emerging players and their potential impact on the market.

Technological Developments: The research report can delve into the latest technological developments in the Bulk Bags and FIBCs industry. This include advancements in Bulk Bags and FIBCs technology, Bulk Bags and FIBCs new entrants, Bulk Bags and FIBCs new investment, and other innovations that are shaping the future of Bulk Bags and FIBCs.

Downstream Procumbent Preference: The report can shed light on customer procumbent behaviour and adoption trends in the Bulk Bags and FIBCs market. It includes factors influencing customer ' purchasing decisions, preferences for Bulk Bags and FIBCs product.

Government Policies and Incentives: The research report analyse the impact of government policies and incentives on the Bulk Bags and FIBCs market. This may include an assessment of regulatory frameworks, subsidies, tax incentives, and other measures aimed at promoting Bulk Bags and FIBCs market. The report also evaluates the effectiveness of these policies in driving market growth.

Environmental Impact and Sustainability: The research report assess the environmental impact and sustainability aspects of the Bulk Bags and FIBCs market.

Market Forecasts and Future Outlook: Based on the analysis conducted, the research report provide market forecasts and outlook for the Bulk Bags and FIBCs industry. This includes projections of market size, growth rates, regional trends, and predictions on technological advancements and policy developments.

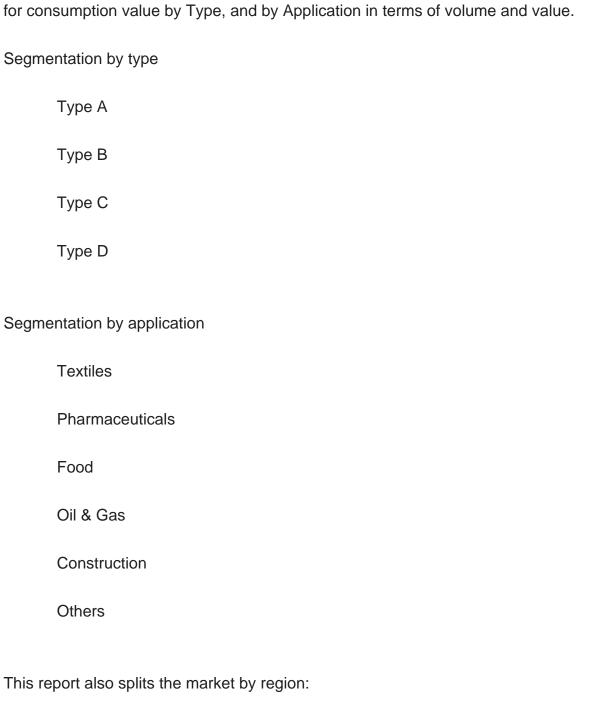
Recommendations and Opportunities: The report conclude with recommendations for industry stakeholders, policymakers, and investors. It highlights potential opportunities



for market players to capitalize on emerging trends, overcome challenges, and contribute to the growth and development of the Bulk Bags and FIBCs market.

Market Segmentation:

Bulk Bags and FIBCs market is split by Type and by Application. For the period 2018-2029, the growth among segments provides accurate calculations and forecasts for consumption value by Type, and by Application in terms of volume and value.



Americas



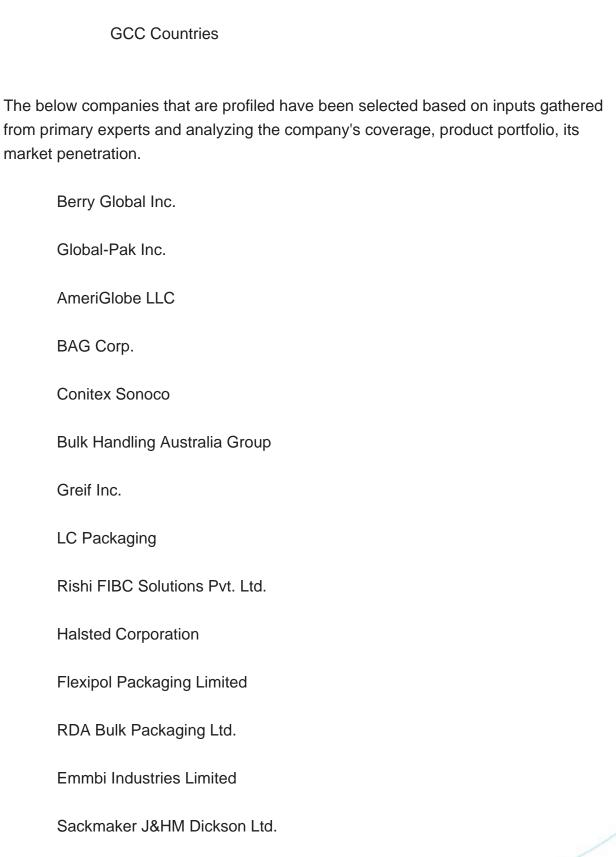
	United States	
	Canada	
	Mexico	
	Brazil	
APAC		
	China	
	Japan	
	Korea	
	Southeast Asia	
	India	
	Australia	
Europe		
	Germany	
	France	
	UK	
	Italy	
	Russia	
Middle	e East & Africa	
	Egypt	

South Africa

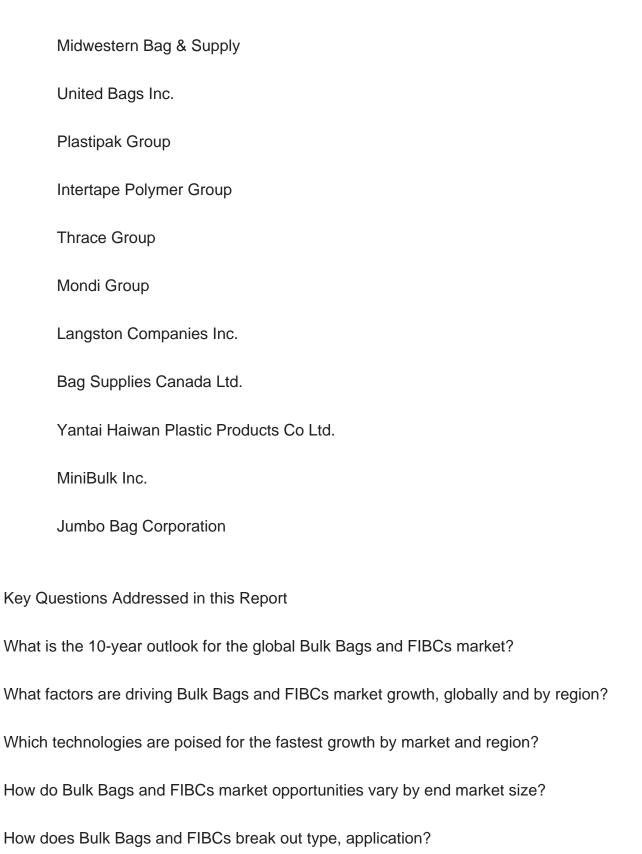


Israel

Turkey







What are the influences of COVID-19 and Russia-Ukraine war?



Contents

1 SCOPE OF THE REPORT

- 1.1 Market Introduction
- 1.2 Years Considered
- 1.3 Research Objectives
- 1.4 Market Research Methodology
- 1.5 Research Process and Data Source
- 1.6 Economic Indicators
- 1.7 Currency Considered
- 1.8 Market Estimation Caveats

2 EXECUTIVE SUMMARY

- 2.1 World Market Overview
- 2.1.1 Global Bulk Bags and FIBCs Annual Sales 2018-2029
- 2.1.2 World Current & Future Analysis for Bulk Bags and FIBCs by Geographic Region, 2018, 2022 & 2029
- 2.1.3 World Current & Future Analysis for Bulk Bags and FIBCs by Country/Region, 2018, 2022 & 2029
- 2.2 Bulk Bags and FIBCs Segment by Type
 - 2.2.1 Type A
 - 2.2.2 Type B
 - 2.2.3 Type C
 - 2.2.4 Type D
- 2.3 Bulk Bags and FIBCs Sales by Type
 - 2.3.1 Global Bulk Bags and FIBCs Sales Market Share by Type (2018-2023)
 - 2.3.2 Global Bulk Bags and FIBCs Revenue and Market Share by Type (2018-2023)
 - 2.3.3 Global Bulk Bags and FIBCs Sale Price by Type (2018-2023)
- 2.4 Bulk Bags and FIBCs Segment by Application
 - 2.4.1 Textiles
 - 2.4.2 Pharmaceuticals
 - 2.4.3 Food
 - 2.4.4 Oil & Gas
 - 2.4.5 Construction
 - 2.4.6 Others
- 2.5 Bulk Bags and FIBCs Sales by Application
 - 2.5.1 Global Bulk Bags and FIBCs Sale Market Share by Application (2018-2023)



- 2.5.2 Global Bulk Bags and FIBCs Revenue and Market Share by Application (2018-2023)
- 2.5.3 Global Bulk Bags and FIBCs Sale Price by Application (2018-2023)

3 GLOBAL BULK BAGS AND FIBCS BY COMPANY

- 3.1 Global Bulk Bags and FIBCs Breakdown Data by Company
 - 3.1.1 Global Bulk Bags and FIBCs Annual Sales by Company (2018-2023)
 - 3.1.2 Global Bulk Bags and FIBCs Sales Market Share by Company (2018-2023)
- 3.2 Global Bulk Bags and FIBCs Annual Revenue by Company (2018-2023)
 - 3.2.1 Global Bulk Bags and FIBCs Revenue by Company (2018-2023)
 - 3.2.2 Global Bulk Bags and FIBCs Revenue Market Share by Company (2018-2023)
- 3.3 Global Bulk Bags and FIBCs Sale Price by Company
- 3.4 Key Manufacturers Bulk Bags and FIBCs Producing Area Distribution, Sales Area, Product Type
 - 3.4.1 Key Manufacturers Bulk Bags and FIBCs Product Location Distribution
- 3.4.2 Players Bulk Bags and FIBCs Products Offered
- 3.5 Market Concentration Rate Analysis
 - 3.5.1 Competition Landscape Analysis
 - 3.5.2 Concentration Ratio (CR3, CR5 and CR10) & (2018-2023)
- 3.6 New Products and Potential Entrants
- 3.7 Mergers & Acquisitions, Expansion

4 WORLD HISTORIC REVIEW FOR BULK BAGS AND FIBCS BY GEOGRAPHIC REGION

- 4.1 World Historic Bulk Bags and FIBCs Market Size by Geographic Region (2018-2023)
 - 4.1.1 Global Bulk Bags and FIBCs Annual Sales by Geographic Region (2018-2023)
- 4.1.2 Global Bulk Bags and FIBCs Annual Revenue by Geographic Region (2018-2023)
- 4.2 World Historic Bulk Bags and FIBCs Market Size by Country/Region (2018-2023)
 - 4.2.1 Global Bulk Bags and FIBCs Annual Sales by Country/Region (2018-2023)
 - 4.2.2 Global Bulk Bags and FIBCs Annual Revenue by Country/Region (2018-2023)
- 4.3 Americas Bulk Bags and FIBCs Sales Growth
- 4.4 APAC Bulk Bags and FIBCs Sales Growth
- 4.5 Europe Bulk Bags and FIBCs Sales Growth
- 4.6 Middle East & Africa Bulk Bags and FIBCs Sales Growth



5 AMERICAS

- 5.1 Americas Bulk Bags and FIBCs Sales by Country
 - 5.1.1 Americas Bulk Bags and FIBCs Sales by Country (2018-2023)
 - 5.1.2 Americas Bulk Bags and FIBCs Revenue by Country (2018-2023)
- 5.2 Americas Bulk Bags and FIBCs Sales by Type
- 5.3 Americas Bulk Bags and FIBCs Sales by Application
- 5.4 United States
- 5.5 Canada
- 5.6 Mexico
- 5.7 Brazil

6 APAC

- 6.1 APAC Bulk Bags and FIBCs Sales by Region
 - 6.1.1 APAC Bulk Bags and FIBCs Sales by Region (2018-2023)
 - 6.1.2 APAC Bulk Bags and FIBCs Revenue by Region (2018-2023)
- 6.2 APAC Bulk Bags and FIBCs Sales by Type
- 6.3 APAC Bulk Bags and FIBCs Sales by Application
- 6.4 China
- 6.5 Japan
- 6.6 South Korea
- 6.7 Southeast Asia
- 6.8 India
- 6.9 Australia
- 6.10 China Taiwan

7 EUROPE

- 7.1 Europe Bulk Bags and FIBCs by Country
 - 7.1.1 Europe Bulk Bags and FIBCs Sales by Country (2018-2023)
 - 7.1.2 Europe Bulk Bags and FIBCs Revenue by Country (2018-2023)
- 7.2 Europe Bulk Bags and FIBCs Sales by Type
- 7.3 Europe Bulk Bags and FIBCs Sales by Application
- 7.4 Germany
- 7.5 France
- 7.6 UK
- 7.7 Italy
- 7.8 Russia



8 MIDDLE EAST & AFRICA

- 8.1 Middle East & Africa Bulk Bags and FIBCs by Country
 - 8.1.1 Middle East & Africa Bulk Bags and FIBCs Sales by Country (2018-2023)
 - 8.1.2 Middle East & Africa Bulk Bags and FIBCs Revenue by Country (2018-2023)
- 8.2 Middle East & Africa Bulk Bags and FIBCs Sales by Type
- 8.3 Middle East & Africa Bulk Bags and FIBCs Sales by Application
- 8.4 Egypt
- 8.5 South Africa
- 8.6 Israel
- 8.7 Turkey
- 8.8 GCC Countries

9 MARKET DRIVERS, CHALLENGES AND TRENDS

- 9.1 Market Drivers & Growth Opportunities
- 9.2 Market Challenges & Risks
- 9.3 Industry Trends

10 MANUFACTURING COST STRUCTURE ANALYSIS

- 10.1 Raw Material and Suppliers
- 10.2 Manufacturing Cost Structure Analysis of Bulk Bags and FIBCs
- 10.3 Manufacturing Process Analysis of Bulk Bags and FIBCs
- 10.4 Industry Chain Structure of Bulk Bags and FIBCs

11 MARKETING, DISTRIBUTORS AND CUSTOMER

- 11.1 Sales Channel
 - 11.1.1 Direct Channels
- 11.1.2 Indirect Channels
- 11.2 Bulk Bags and FIBCs Distributors
- 11.3 Bulk Bags and FIBCs Customer

12 WORLD FORECAST REVIEW FOR BULK BAGS AND FIBCS BY GEOGRAPHIC REGION

12.1 Global Bulk Bags and FIBCs Market Size Forecast by Region



- 12.1.1 Global Bulk Bags and FIBCs Forecast by Region (2024-2029)
- 12.1.2 Global Bulk Bags and FIBCs Annual Revenue Forecast by Region (2024-2029)
- 12.2 Americas Forecast by Country
- 12.3 APAC Forecast by Region
- 12.4 Europe Forecast by Country
- 12.5 Middle East & Africa Forecast by Country
- 12.6 Global Bulk Bags and FIBCs Forecast by Type
- 12.7 Global Bulk Bags and FIBCs Forecast by Application

13 KEY PLAYERS ANALYSIS

- 13.1 Berry Global Inc.
 - 13.1.1 Berry Global Inc. Company Information
 - 13.1.2 Berry Global Inc. Bulk Bags and FIBCs Product Portfolios and Specifications
- 13.1.3 Berry Global Inc. Bulk Bags and FIBCs Sales, Revenue, Price and Gross
- Margin (2018-2023)
 - 13.1.4 Berry Global Inc. Main Business Overview
 - 13.1.5 Berry Global Inc. Latest Developments
- 13.2 Global-Pak Inc.
 - 13.2.1 Global-Pak Inc. Company Information
 - 13.2.2 Global-Pak Inc. Bulk Bags and FIBCs Product Portfolios and Specifications
- 13.2.3 Global-Pak Inc. Bulk Bags and FIBCs Sales, Revenue, Price and Gross Margin (2018-2023)
- 13.2.4 Global-Pak Inc. Main Business Overview
- 13.2.5 Global-Pak Inc. Latest Developments
- 13.3 AmeriGlobe LLC
 - 13.3.1 AmeriGlobe LLC Company Information
 - 13.3.2 AmeriGlobe LLC Bulk Bags and FIBCs Product Portfolios and Specifications
- 13.3.3 AmeriGlobe LLC Bulk Bags and FIBCs Sales, Revenue, Price and Gross Margin (2018-2023)
 - 13.3.4 AmeriGlobe LLC Main Business Overview
 - 13.3.5 AmeriGlobe LLC Latest Developments
- 13.4 BAG Corp.
 - 13.4.1 BAG Corp. Company Information
 - 13.4.2 BAG Corp. Bulk Bags and FIBCs Product Portfolios and Specifications
- 13.4.3 BAG Corp. Bulk Bags and FIBCs Sales, Revenue, Price and Gross Margin (2018-2023)
 - 13.4.4 BAG Corp. Main Business Overview
 - 13.4.5 BAG Corp. Latest Developments



- 13.5 Conitex Sonoco
- 13.5.1 Conitex Sonoco Company Information
- 13.5.2 Conitex Sonoco Bulk Bags and FIBCs Product Portfolios and Specifications
- 13.5.3 Conitex Sonoco Bulk Bags and FIBCs Sales, Revenue, Price and Gross Margin (2018-2023)
 - 13.5.4 Conitex Sonoco Main Business Overview
 - 13.5.5 Conitex Sonoco Latest Developments
- 13.6 Bulk Handling Australia Group
 - 13.6.1 Bulk Handling Australia Group Company Information
- 13.6.2 Bulk Handling Australia Group Bulk Bags and FIBCs Product Portfolios and Specifications
- 13.6.3 Bulk Handling Australia Group Bulk Bags and FIBCs Sales, Revenue, Price and Gross Margin (2018-2023)
 - 13.6.4 Bulk Handling Australia Group Main Business Overview
 - 13.6.5 Bulk Handling Australia Group Latest Developments
- 13.7 Greif Inc.
 - 13.7.1 Greif Inc. Company Information
 - 13.7.2 Greif Inc. Bulk Bags and FIBCs Product Portfolios and Specifications
- 13.7.3 Greif Inc. Bulk Bags and FIBCs Sales, Revenue, Price and Gross Margin (2018-2023)
 - 13.7.4 Greif Inc. Main Business Overview
 - 13.7.5 Greif Inc. Latest Developments
- 13.8 LC Packaging
 - 13.8.1 LC Packaging Company Information
 - 13.8.2 LC Packaging Bulk Bags and FIBCs Product Portfolios and Specifications
- 13.8.3 LC Packaging Bulk Bags and FIBCs Sales, Revenue, Price and Gross Margin (2018-2023)
- 13.8.4 LC Packaging Main Business Overview
- 13.8.5 LC Packaging Latest Developments
- 13.9 Rishi FIBC Solutions Pvt. Ltd.
 - 13.9.1 Rishi FIBC Solutions Pvt. Ltd. Company Information
- 13.9.2 Rishi FIBC Solutions Pvt. Ltd. Bulk Bags and FIBCs Product Portfolios and Specifications
- 13.9.3 Rishi FIBC Solutions Pvt. Ltd. Bulk Bags and FIBCs Sales, Revenue, Price and Gross Margin (2018-2023)
 - 13.9.4 Rishi FIBC Solutions Pvt. Ltd. Main Business Overview
 - 13.9.5 Rishi FIBC Solutions Pvt. Ltd. Latest Developments
- 13.10 Halsted Corporation
- 13.10.1 Halsted Corporation Company Information



- 13.10.2 Halsted Corporation Bulk Bags and FIBCs Product Portfolios and Specifications
- 13.10.3 Halsted Corporation Bulk Bags and FIBCs Sales, Revenue, Price and Gross Margin (2018-2023)
 - 13.10.4 Halsted Corporation Main Business Overview
 - 13.10.5 Halsted Corporation Latest Developments
- 13.11 Flexipol Packaging Limited
 - 13.11.1 Flexipol Packaging Limited Company Information
- 13.11.2 Flexipol Packaging Limited Bulk Bags and FIBCs Product Portfolios and Specifications
- 13.11.3 Flexipol Packaging Limited Bulk Bags and FIBCs Sales, Revenue, Price and Gross Margin (2018-2023)
 - 13.11.4 Flexipol Packaging Limited Main Business Overview
 - 13.11.5 Flexipol Packaging Limited Latest Developments
- 13.12 RDA Bulk Packaging Ltd.
 - 13.12.1 RDA Bulk Packaging Ltd. Company Information
- 13.12.2 RDA Bulk Packaging Ltd. Bulk Bags and FIBCs Product Portfolios and Specifications
- 13.12.3 RDA Bulk Packaging Ltd. Bulk Bags and FIBCs Sales, Revenue, Price and Gross Margin (2018-2023)
 - 13.12.4 RDA Bulk Packaging Ltd. Main Business Overview
 - 13.12.5 RDA Bulk Packaging Ltd. Latest Developments
- 13.13 Emmbi Industries Limited
 - 13.13.1 Emmbi Industries Limited Company Information
- 13.13.2 Emmbi Industries Limited Bulk Bags and FIBCs Product Portfolios and Specifications
- 13.13.3 Emmbi Industries Limited Bulk Bags and FIBCs Sales, Revenue, Price and Gross Margin (2018-2023)
 - 13.13.4 Emmbi Industries Limited Main Business Overview
 - 13.13.5 Emmbi Industries Limited Latest Developments
- 13.14 Sackmaker J&HM Dickson Ltd.
 - 13.14.1 Sackmaker J&HM Dickson Ltd. Company Information
- 13.14.2 Sackmaker J&HM Dickson Ltd. Bulk Bags and FIBCs Product Portfolios and Specifications
- 13.14.3 Sackmaker J&HM Dickson Ltd. Bulk Bags and FIBCs Sales, Revenue, Price and Gross Margin (2018-2023)
 - 13.14.4 Sackmaker J&HM Dickson Ltd. Main Business Overview
 - 13.14.5 Sackmaker J&HM Dickson Ltd. Latest Developments
- 13.15 Midwestern Bag & Supply



- 13.15.1 Midwestern Bag & Supply Company Information
- 13.15.2 Midwestern Bag & Supply Bulk Bags and FIBCs Product Portfolios and Specifications
- 13.15.3 Midwestern Bag & Supply Bulk Bags and FIBCs Sales, Revenue, Price and Gross Margin (2018-2023)
 - 13.15.4 Midwestern Bag & Supply Main Business Overview
 - 13.15.5 Midwestern Bag & Supply Latest Developments
- 13.16 United Bags Inc.
 - 13.16.1 United Bags Inc. Company Information
- 13.16.2 United Bags Inc. Bulk Bags and FIBCs Product Portfolios and Specifications
- 13.16.3 United Bags Inc. Bulk Bags and FIBCs Sales, Revenue, Price and Gross Margin (2018-2023)
 - 13.16.4 United Bags Inc. Main Business Overview
 - 13.16.5 United Bags Inc. Latest Developments
- 13.17 Plastipak Group
 - 13.17.1 Plastipak Group Company Information
 - 13.17.2 Plastipak Group Bulk Bags and FIBCs Product Portfolios and Specifications
- 13.17.3 Plastipak Group Bulk Bags and FIBCs Sales, Revenue, Price and Gross Margin (2018-2023)
 - 13.17.4 Plastipak Group Main Business Overview
 - 13.17.5 Plastipak Group Latest Developments
- 13.18 Intertape Polymer Group
 - 13.18.1 Intertape Polymer Group Company Information
- 13.18.2 Intertape Polymer Group Bulk Bags and FIBCs Product Portfolios and Specifications
- 13.18.3 Intertape Polymer Group Bulk Bags and FIBCs Sales, Revenue, Price and Gross Margin (2018-2023)
 - 13.18.4 Intertape Polymer Group Main Business Overview
 - 13.18.5 Intertape Polymer Group Latest Developments
- 13.19 Thrace Group
 - 13.19.1 Thrace Group Company Information
 - 13.19.2 Thrace Group Bulk Bags and FIBCs Product Portfolios and Specifications
- 13.19.3 Thrace Group Bulk Bags and FIBCs Sales, Revenue, Price and Gross Margin (2018-2023)
 - 13.19.4 Thrace Group Main Business Overview
 - 13.19.5 Thrace Group Latest Developments
- 13.20 Mondi Group
- 13.20.1 Mondi Group Company Information
- 13.20.2 Mondi Group Bulk Bags and FIBCs Product Portfolios and Specifications



- 13.20.3 Mondi Group Bulk Bags and FIBCs Sales, Revenue, Price and Gross Margin (2018-2023)
 - 13.20.4 Mondi Group Main Business Overview
 - 13.20.5 Mondi Group Latest Developments
- 13.21 Langston Companies Inc.
 - 13.21.1 Langston Companies Inc. Company Information
- 13.21.2 Langston Companies Inc. Bulk Bags and FIBCs Product Portfolios and Specifications
- 13.21.3 Langston Companies Inc. Bulk Bags and FIBCs Sales, Revenue, Price and Gross Margin (2018-2023)
 - 13.21.4 Langston Companies Inc. Main Business Overview
 - 13.21.5 Langston Companies Inc. Latest Developments
- 13.22 Bag Supplies Canada Ltd.
 - 13.22.1 Bag Supplies Canada Ltd. Company Information
- 13.22.2 Bag Supplies Canada Ltd. Bulk Bags and FIBCs Product Portfolios and Specifications
- 13.22.3 Bag Supplies Canada Ltd. Bulk Bags and FIBCs Sales, Revenue, Price and Gross Margin (2018-2023)
 - 13.22.4 Bag Supplies Canada Ltd. Main Business Overview
 - 13.22.5 Bag Supplies Canada Ltd. Latest Developments
- 13.23 Yantai Haiwan Plastic Products Co Ltd.
 - 13.23.1 Yantai Haiwan Plastic Products Co Ltd. Company Information
 - 13.23.2 Yantai Haiwan Plastic Products Co Ltd. Bulk Bags and FIBCs Product
- Portfolios and Specifications
- 13.23.3 Yantai Haiwan Plastic Products Co Ltd. Bulk Bags and FIBCs Sales, Revenue, Price and Gross Margin (2018-2023)
- 13.23.4 Yantai Haiwan Plastic Products Co Ltd. Main Business Overview
- 13.23.5 Yantai Haiwan Plastic Products Co Ltd. Latest Developments
- 13.24 MiniBulk Inc.
 - 13.24.1 MiniBulk Inc. Company Information
- 13.24.2 MiniBulk Inc. Bulk Bags and FIBCs Product Portfolios and Specifications
- 13.24.3 MiniBulk Inc. Bulk Bags and FIBCs Sales, Revenue, Price and Gross Margin (2018-2023)
 - 13.24.4 MiniBulk Inc. Main Business Overview
 - 13.24.5 MiniBulk Inc. Latest Developments
- 13.25 Jumbo Bag Corporation
 - 13.25.1 Jumbo Bag Corporation Company Information
- 13.25.2 Jumbo Bag Corporation Bulk Bags and FIBCs Product Portfolios and Specifications



13.25.3 Jumbo Bag Corporation Bulk Bags and FIBCs Sales, Revenue, Price and Gross Margin (2018-2023)

13.25.4 Jumbo Bag Corporation Main Business Overview13.25.5 Jumbo Bag Corporation Latest Developments

14 RESEARCH FINDINGS AND CONCLUSION



List Of Tables

LIST OF TABLES

- Table 1. Bulk Bags and FIBCs Annual Sales CAGR by Geographic Region (2018, 2022 & 2029) & (\$ millions)
- Table 2. Bulk Bags and FIBCs Annual Sales CAGR by Country/Region (2018, 2022 & 2029) & (\$ millions)
- Table 3. Major Players of Type A
- Table 4. Major Players of Type B
- Table 5. Major Players of Type C
- Table 6. Major Players of Type D
- Table 7. Global Bulk Bags and FIBCs Sales by Type (2018-2023) & (K Units)
- Table 8. Global Bulk Bags and FIBCs Sales Market Share by Type (2018-2023)
- Table 9. Global Bulk Bags and FIBCs Revenue by Type (2018-2023) & (\$ million)
- Table 10. Global Bulk Bags and FIBCs Revenue Market Share by Type (2018-2023)
- Table 11. Global Bulk Bags and FIBCs Sale Price by Type (2018-2023) & (US\$/Unit)
- Table 12. Global Bulk Bags and FIBCs Sales by Application (2018-2023) & (K Units)
- Table 13. Global Bulk Bags and FIBCs Sales Market Share by Application (2018-2023)
- Table 14. Global Bulk Bags and FIBCs Revenue by Application (2018-2023)
- Table 15. Global Bulk Bags and FIBCs Revenue Market Share by Application (2018-2023)
- Table 16. Global Bulk Bags and FIBCs Sale Price by Application (2018-2023) & (US\$/Unit)
- Table 17. Global Bulk Bags and FIBCs Sales by Company (2018-2023) & (K Units)
- Table 18. Global Bulk Bags and FIBCs Sales Market Share by Company (2018-2023)
- Table 19. Global Bulk Bags and FIBCs Revenue by Company (2018-2023) (\$ Millions)
- Table 20. Global Bulk Bags and FIBCs Revenue Market Share by Company (2018-2023)
- Table 21. Global Bulk Bags and FIBCs Sale Price by Company (2018-2023) & (US\$/Unit)
- Table 22. Key Manufacturers Bulk Bags and FIBCs Producing Area Distribution and Sales Area
- Table 23. Players Bulk Bags and FIBCs Products Offered
- Table 24. Bulk Bags and FIBCs Concentration Ratio (CR3, CR5 and CR10) & (2018-2023)
- Table 25. New Products and Potential Entrants
- Table 26. Mergers & Acquisitions, Expansion
- Table 27. Global Bulk Bags and FIBCs Sales by Geographic Region (2018-2023) & (K



Units)

- Table 28. Global Bulk Bags and FIBCs Sales Market Share Geographic Region (2018-2023)
- Table 29. Global Bulk Bags and FIBCs Revenue by Geographic Region (2018-2023) & (\$ millions)
- Table 30. Global Bulk Bags and FIBCs Revenue Market Share by Geographic Region (2018-2023)
- Table 31. Global Bulk Bags and FIBCs Sales by Country/Region (2018-2023) & (K Units)
- Table 32. Global Bulk Bags and FIBCs Sales Market Share by Country/Region (2018-2023)
- Table 33. Global Bulk Bags and FIBCs Revenue by Country/Region (2018-2023) & (\$ millions)
- Table 34. Global Bulk Bags and FIBCs Revenue Market Share by Country/Region (2018-2023)
- Table 35. Americas Bulk Bags and FIBCs Sales by Country (2018-2023) & (K Units)
- Table 36. Americas Bulk Bags and FIBCs Sales Market Share by Country (2018-2023)
- Table 37. Americas Bulk Bags and FIBCs Revenue by Country (2018-2023) & (\$ Millions)
- Table 38. Americas Bulk Bags and FIBCs Revenue Market Share by Country (2018-2023)
- Table 39. Americas Bulk Bags and FIBCs Sales by Type (2018-2023) & (K Units)
- Table 40. Americas Bulk Bags and FIBCs Sales by Application (2018-2023) & (K Units)
- Table 41. APAC Bulk Bags and FIBCs Sales by Region (2018-2023) & (K Units)
- Table 42. APAC Bulk Bags and FIBCs Sales Market Share by Region (2018-2023)
- Table 43. APAC Bulk Bags and FIBCs Revenue by Region (2018-2023) & (\$ Millions)
- Table 44. APAC Bulk Bags and FIBCs Revenue Market Share by Region (2018-2023)
- Table 45. APAC Bulk Bags and FIBCs Sales by Type (2018-2023) & (K Units)
- Table 46. APAC Bulk Bags and FIBCs Sales by Application (2018-2023) & (K Units)
- Table 47. Europe Bulk Bags and FIBCs Sales by Country (2018-2023) & (K Units)
- Table 48. Europe Bulk Bags and FIBCs Sales Market Share by Country (2018-2023)
- Table 49. Europe Bulk Bags and FIBCs Revenue by Country (2018-2023) & (\$ Millions)
- Table 50. Europe Bulk Bags and FIBCs Revenue Market Share by Country (2018-2023)
- Table 51. Europe Bulk Bags and FIBCs Sales by Type (2018-2023) & (K Units)
- Table 52. Europe Bulk Bags and FIBCs Sales by Application (2018-2023) & (K Units)
- Table 53. Middle East & Africa Bulk Bags and FIBCs Sales by Country (2018-2023) & (K Units)
- Table 54. Middle East & Africa Bulk Bags and FIBCs Sales Market Share by Country (2018-2023)



Table 55. Middle East & Africa Bulk Bags and FIBCs Revenue by Country (2018-2023) & (\$ Millions)

Table 56. Middle East & Africa Bulk Bags and FIBCs Revenue Market Share by Country (2018-2023)

Table 57. Middle East & Africa Bulk Bags and FIBCs Sales by Type (2018-2023) & (K Units)

Table 58. Middle East & Africa Bulk Bags and FIBCs Sales by Application (2018-2023) & (K Units)

Table 59. Key Market Drivers & Growth Opportunities of Bulk Bags and FIBCs

Table 60. Key Market Challenges & Risks of Bulk Bags and FIBCs

Table 61. Key Industry Trends of Bulk Bags and FIBCs

Table 62. Bulk Bags and FIBCs Raw Material

Table 63. Key Suppliers of Raw Materials

Table 64. Bulk Bags and FIBCs Distributors List

Table 65. Bulk Bags and FIBCs Customer List

Table 66. Global Bulk Bags and FIBCs Sales Forecast by Region (2024-2029) & (K Units)

Table 67. Global Bulk Bags and FIBCs Revenue Forecast by Region (2024-2029) & (\$ millions)

Table 68. Americas Bulk Bags and FIBCs Sales Forecast by Country (2024-2029) & (K Units)

Table 69. Americas Bulk Bags and FIBCs Revenue Forecast by Country (2024-2029) & (\$ millions)

Table 70. APAC Bulk Bags and FIBCs Sales Forecast by Region (2024-2029) & (K Units)

Table 71. APAC Bulk Bags and FIBCs Revenue Forecast by Region (2024-2029) & (\$ millions)

Table 72. Europe Bulk Bags and FIBCs Sales Forecast by Country (2024-2029) & (K Units)

Table 73. Europe Bulk Bags and FIBCs Revenue Forecast by Country (2024-2029) & (\$ millions)

Table 74. Middle East & Africa Bulk Bags and FIBCs Sales Forecast by Country (2024-2029) & (K Units)

Table 75. Middle East & Africa Bulk Bags and FIBCs Revenue Forecast by Country (2024-2029) & (\$ millions)

Table 76. Global Bulk Bags and FIBCs Sales Forecast by Type (2024-2029) & (K Units)

Table 77. Global Bulk Bags and FIBCs Revenue Forecast by Type (2024-2029) & (\$ Millions)

Table 78. Global Bulk Bags and FIBCs Sales Forecast by Application (2024-2029) & (K



Units)

Table 79. Global Bulk Bags and FIBCs Revenue Forecast by Application (2024-2029) & (\$ Millions)

Table 80. Berry Global Inc. Basic Information, Bulk Bags and FIBCs Manufacturing Base, Sales Area and Its Competitors

Table 81. Berry Global Inc. Bulk Bags and FIBCs Product Portfolios and Specifications

Table 82. Berry Global Inc. Bulk Bags and FIBCs Sales (K Units), Revenue (\$ Million),

Price (US\$/Unit) and Gross Margin (2018-2023)

Table 83. Berry Global Inc. Main Business

Table 84. Berry Global Inc. Latest Developments

Table 85. Global-Pak Inc. Basic Information, Bulk Bags and FIBCs Manufacturing Base,

Sales Area and Its Competitors

Table 86. Global-Pak Inc. Bulk Bags and FIBCs Product Portfolios and Specifications

Table 87. Global-Pak Inc. Bulk Bags and FIBCs Sales (K Units), Revenue (\$ Million),

Price (US\$/Unit) and Gross Margin (2018-2023)

Table 88. Global-Pak Inc. Main Business

Table 89. Global-Pak Inc. Latest Developments

Table 90. AmeriGlobe LLC Basic Information, Bulk Bags and FIBCs Manufacturing

Base, Sales Area and Its Competitors

Table 91. AmeriGlobe LLC Bulk Bags and FIBCs Product Portfolios and Specifications

Table 92. AmeriGlobe LLC Bulk Bags and FIBCs Sales (K Units), Revenue (\$ Million),

Price (US\$/Unit) and Gross Margin (2018-2023)

Table 93. AmeriGlobe LLC Main Business

Table 94. AmeriGlobe LLC Latest Developments

Table 95. BAG Corp. Basic Information, Bulk Bags and FIBCs Manufacturing Base,

Sales Area and Its Competitors

Table 96. BAG Corp. Bulk Bags and FIBCs Product Portfolios and Specifications

Table 97. BAG Corp. Bulk Bags and FIBCs Sales (K Units), Revenue (\$ Million), Price

(US\$/Unit) and Gross Margin (2018-2023)

Table 98. BAG Corp. Main Business

Table 99. BAG Corp. Latest Developments

Table 100. Conitex Sonoco Basic Information, Bulk Bags and FIBCs Manufacturing

Base, Sales Area and Its Competitors

Table 101. Conitex Sonoco Bulk Bags and FIBCs Product Portfolios and Specifications

Table 102. Conitex Sonoco Bulk Bags and FIBCs Sales (K Units), Revenue (\$ Million),

Price (US\$/Unit) and Gross Margin (2018-2023)

Table 103. Conitex Sonoco Main Business

Table 104. Conitex Sonoco Latest Developments

Table 105. Bulk Handling Australia Group Basic Information, Bulk Bags and FIBCs



Manufacturing Base, Sales Area and Its Competitors

Table 106. Bulk Handling Australia Group Bulk Bags and FIBCs Product Portfolios and Specifications

Table 107. Bulk Handling Australia Group Bulk Bags and FIBCs Sales (K Units),

Revenue (\$ Million), Price (US\$/Unit) and Gross Margin (2018-2023)

Table 108. Bulk Handling Australia Group Main Business

Table 109. Bulk Handling Australia Group Latest Developments

Table 110. Greif Inc. Basic Information, Bulk Bags and FIBCs Manufacturing Base,

Sales Area and Its Competitors

Table 111. Greif Inc. Bulk Bags and FIBCs Product Portfolios and Specifications

Table 112. Greif Inc. Bulk Bags and FIBCs Sales (K Units), Revenue (\$ Million), Price (US\$/Unit) and Gross Margin (2018-2023)

Table 113. Greif Inc. Main Business

Table 114. Greif Inc. Latest Developments

Table 115. LC Packaging Basic Information, Bulk Bags and FIBCs Manufacturing Base,

Sales Area and Its Competitors

Table 116. LC Packaging Bulk Bags and FIBCs Product Portfolios and Specifications

Table 117. LC Packaging Bulk Bags and FIBCs Sales (K Units), Revenue (\$ Million),

Price (US\$/Unit) and Gross Margin (2018-2023)

Table 118. LC Packaging Main Business

Table 119. LC Packaging Latest Developments

Table 120. Rishi FIBC Solutions Pvt. Ltd. Basic Information, Bulk Bags and FIBCs

Manufacturing Base, Sales Area and Its Competitors

Table 121. Rishi FIBC Solutions Pvt. Ltd. Bulk Bags and FIBCs Product Portfolios and Specifications

Table 122. Rishi FIBC Solutions Pvt. Ltd. Bulk Bags and FIBCs Sales (K Units),

Revenue (\$ Million), Price (US\$/Unit) and Gross Margin (2018-2023)

Table 123. Rishi FIBC Solutions Pvt. Ltd. Main Business

Table 124. Rishi FIBC Solutions Pvt. Ltd. Latest Developments

Table 125. Halsted Corporation Basic Information, Bulk Bags and FIBCs Manufacturing

Base, Sales Area and Its Competitors

Table 126. Halsted Corporation Bulk Bags and FIBCs Product Portfolios and Specifications

Table 127. Halsted Corporation Bulk Bags and FIBCs Sales (K Units), Revenue (\$

Million), Price (US\$/Unit) and Gross Margin (2018-2023)

Table 128. Halsted Corporation Main Business

Table 129. Halsted Corporation Latest Developments

Table 130. Flexipol Packaging Limited Basic Information, Bulk Bags and FIBCs

Manufacturing Base, Sales Area and Its Competitors



Table 131. Flexipol Packaging Limited Bulk Bags and FIBCs Product Portfolios and Specifications

Table 132. Flexipol Packaging Limited Bulk Bags and FIBCs Sales (K Units), Revenue (\$ Million), Price (US\$/Unit) and Gross Margin (2018-2023)

Table 133. Flexipol Packaging Limited Main Business

Table 134. Flexipol Packaging Limited Latest Developments

Table 135. RDA Bulk Packaging Ltd. Basic Information, Bulk Bags and FIBCs

Manufacturing Base, Sales Area and Its Competitors

Table 136. RDA Bulk Packaging Ltd. Bulk Bags and FIBCs Product Portfolios and Specifications

Table 137. RDA Bulk Packaging Ltd. Bulk Bags and FIBCs Sales (K Units), Revenue (\$ Million), Price (US\$/Unit) and Gross Margin (2018-2023)

Table 138. RDA Bulk Packaging Ltd. Main Business

Table 139. RDA Bulk Packaging Ltd. Latest Developments

Table 140. Emmbi Industries Limited Basic Information, Bulk Bags and FIBCs

Manufacturing Base, Sales Area and Its Competitors

Table 141. Emmbi Industries Limited Bulk Bags and FIBCs Product Portfolios and Specifications

Table 142. Emmbi Industries Limited Bulk Bags and FIBCs Sales (K Units), Revenue (\$ Million), Price (US\$/Unit) and Gross Margin (2018-2023)

Table 143. Emmbi Industries Limited Main Business

Table 144. Emmbi Industries Limited Latest Developments

Table 145. Sackmaker J&HM Dickson Ltd. Basic Information, Bulk Bags and FIBCs Manufacturing Base, Sales Area and Its Competitors

Table 146. Sackmaker J&HM Dickson Ltd. Bulk Bags and FIBCs Product Portfolios and Specifications

Table 147. Sackmaker J&HM Dickson Ltd. Bulk Bags and FIBCs Sales (K Units),

Revenue (\$ Million), Price (US\$/Unit) and Gross Margin (2018-2023)

Table 148. Sackmaker J&HM Dickson Ltd. Main Business

Table 149. Sackmaker J&HM Dickson Ltd. Latest Developments

Table 150. Midwestern Bag & Supply Basic Information, Bulk Bags and FIBCs

Manufacturing Base, Sales Area and Its Competitors

Table 151. Midwestern Bag & Supply Bulk Bags and FIBCs Product Portfolios and Specifications

Table 152. Midwestern Bag & Supply Bulk Bags and FIBCs Sales (K Units), Revenue (\$ Million), Price (US\$/Unit) and Gross Margin (2018-2023)

Table 153. Midwestern Bag & Supply Main Business

Table 154. Midwestern Bag & Supply Latest Developments

Table 155. United Bags Inc. Basic Information, Bulk Bags and FIBCs Manufacturing



Base, Sales Area and Its Competitors

Table 156. United Bags Inc. Bulk Bags and FIBCs Product Portfolios and Specifications

Table 157. United Bags Inc. Bulk Bags and FIBCs Sales (K Units), Revenue (\$ Million),

Price (US\$/Unit) and Gross Margin (2018-2023)

Table 158. United Bags Inc. Main Business

Table 159. United Bags Inc. Latest Developments

Table 160. Plastipak Group Basic Information, Bulk Bags and FIBCs Manufacturing

Base, Sales Area and Its Competitors

Table 161. Plastipak Group Bulk Bags and FIBCs Product Portfolios and Specifications

Table 162. Plastipak Group Bulk Bags and FIBCs Sales (K Units), Revenue (\$ Million),

Price (US\$/Unit) and Gross Margin (2018-2023)

Table 163. Plastipak Group Main Business

Table 164. Plastipak Group Latest Developments

Table 165. Intertape Polymer Group Basic Information, Bulk Bags and FIBCs

Manufacturing Base, Sales Area and Its Competitors

Table 166. Intertape Polymer Group Bulk Bags and FIBCs Product Portfolios and Specifications

Table 167. Intertape Polymer Group Bulk Bags and FIBCs Sales (K Units), Revenue (\$

Million), Price (US\$/Unit) and Gross Margin (2018-2023)

Table 168. Intertape Polymer Group Main Business

Table 169. Intertape Polymer Group Latest Developments

Table 170. Thrace Group Basic Information, Bulk Bags and FIBCs Manufacturing Base,

Sales Area and Its Competitors

Table 171. Thrace Group Bulk Bags and FIBCs Product Portfolios and Specifications

Table 172. Thrace Group Bulk Bags and FIBCs Sales (K Units), Revenue (\$ Million),

Price (US\$/Unit) and Gross Margin (2018-2023)

Table 173. Thrace Group Main Business

Table 174. Thrace Group Latest Developments

Table 175. Mondi Group Basic Information, Bulk Bags and FIBCs Manufacturing Base,

Sales Area and Its Competitors

Table 176. Mondi Group Bulk Bags and FIBCs Product Portfolios and Specifications

Table 177. Mondi Group Bulk Bags and FIBCs Sales (K Units), Revenue (\$ Million),

Price (US\$/Unit) and Gross Margin (2018-2023)

Table 178. Mondi Group Main Business

Table 179. Mondi Group Latest Developments

Table 180. Langston Companies Inc. Basic Information, Bulk Bags and FIBCs

Manufacturing Base, Sales Area and Its Competitors

Table 181. Langston Companies Inc. Bulk Bags and FIBCs Product Portfolios and Specifications



Table 182. Langston Companies Inc. Bulk Bags and FIBCs Sales (K Units), Revenue (\$ Million), Price (US\$/Unit) and Gross Margin (2018-2023)

Table 183. Langston Companies Inc. Main Business

Table 184. Langston Companies Inc. Latest Developments

Table 185. Bag Supplies Canada Ltd. Basic Information, Bulk Bags and FIBCs

Manufacturing Base, Sales Area and Its Competitors

Table 186. Bag Supplies Canada Ltd. Bulk Bags and FIBCs Product Portfolios and Specifications

Table 187. Bag Supplies Canada Ltd. Bulk Bags and FIBCs Sales (K Units), Revenue (\$ Million), Price (US\$/Unit) and Gross Margin (2018-2023)

Table 188. Bag Supplies Canada Ltd. Main Business

Table 189. Bag Supplies Canada Ltd. Latest Developments

Table 190. Yantai Haiwan Plastic Products Co Ltd. Basic Information, Bulk Bags and

FIBCs Manufacturing Base, Sales Area and Its Competitors

Table 191. Yantai Haiwan Plastic Products Co Ltd. Bulk Bags and FIBCs Product Portfolios and Specifications

Table 192. Yantai Haiwan Plastic Products Co Ltd. Bulk Bags and FIBCs Sales (K

Units), Revenue (\$ Million), Price (US\$/Unit) and Gross Margin (2018-2023)

Table 193. Yantai Haiwan Plastic Products Co Ltd. Main Business

Table 194. Yantai Haiwan Plastic Products Co Ltd. Latest Developments

Table 195. MiniBulk Inc. Basic Information, Bulk Bags and FIBCs Manufacturing Base, Sales Area and Its Competitors

Table 196. MiniBulk Inc. Bulk Bags and FIBCs Product Portfolios and Specifications

Table 197. MiniBulk Inc. Bulk Bags and FIBCs Sales (K Units), Revenue (\$ Million),

Price (US\$/Unit) and Gross Margin (2018-2023)

Table 198. MiniBulk Inc. Main Business

Table 199. MiniBulk Inc. Latest Developments

Table 200. Jumbo Bag Corporation Basic Information, Bulk Bags and FIBCs

Manufacturing Base, Sales Area and Its Competitors

Table 201. Jumbo Bag Corporation Bulk Bags and FIBCs Product Portfolios and Specifications

Table 202. Jumbo Bag Corporation Bulk Bags and FIBCs Sales (K Units), Revenue (\$ Million), Price (US\$/Unit) and Gross Margin (2018-2023)

Table 203. Jumbo Bag Corporation Main Business

Table 204. Jumbo Bag Corporation Latest Developments



List Of Figures

LIST OF FIGURES

- Figure 1. Picture of Bulk Bags and FIBCs
- Figure 2. Bulk Bags and FIBCs Report Years Considered
- Figure 3. Research Objectives
- Figure 4. Research Methodology
- Figure 5. Research Process and Data Source
- Figure 6. Global Bulk Bags and FIBCs Sales Growth Rate 2018-2029 (K Units)
- Figure 7. Global Bulk Bags and FIBCs Revenue Growth Rate 2018-2029 (\$ Millions)
- Figure 8. Bulk Bags and FIBCs Sales by Region (2018, 2022 & 2029) & (\$ Millions)
- Figure 9. Product Picture of Type A
- Figure 10. Product Picture of Type B
- Figure 11. Product Picture of Type C
- Figure 12. Product Picture of Type D
- Figure 13. Global Bulk Bags and FIBCs Sales Market Share by Type in 2022
- Figure 14. Global Bulk Bags and FIBCs Revenue Market Share by Type (2018-2023)
- Figure 15. Bulk Bags and FIBCs Consumed in Textiles
- Figure 16. Global Bulk Bags and FIBCs Market: Textiles (2018-2023) & (K Units)
- Figure 17. Bulk Bags and FIBCs Consumed in Pharmaceuticals
- Figure 18. Global Bulk Bags and FIBCs Market: Pharmaceuticals (2018-2023) & (K Units)
- Figure 19. Bulk Bags and FIBCs Consumed in Food
- Figure 20. Global Bulk Bags and FIBCs Market: Food (2018-2023) & (K Units)
- Figure 21. Bulk Bags and FIBCs Consumed in Oil & Gas
- Figure 22. Global Bulk Bags and FIBCs Market: Oil & Gas (2018-2023) & (K Units)
- Figure 23. Bulk Bags and FIBCs Consumed in Construction
- Figure 24. Global Bulk Bags and FIBCs Market: Construction (2018-2023) & (K Units)
- Figure 25. Bulk Bags and FIBCs Consumed in Others
- Figure 26. Global Bulk Bags and FIBCs Market: Others (2018-2023) & (K Units)
- Figure 27. Global Bulk Bags and FIBCs Sales Market Share by Application (2022)
- Figure 28. Global Bulk Bags and FIBCs Revenue Market Share by Application in 2022
- Figure 29. Bulk Bags and FIBCs Sales Market by Company in 2022 (K Units)
- Figure 30. Global Bulk Bags and FIBCs Sales Market Share by Company in 2022
- Figure 31. Bulk Bags and FIBCs Revenue Market by Company in 2022 (\$ Million)
- Figure 32. Global Bulk Bags and FIBCs Revenue Market Share by Company in 2022
- Figure 33. Global Bulk Bags and FIBCs Sales Market Share by Geographic Region (2018-2023)



- Figure 34. Global Bulk Bags and FIBCs Revenue Market Share by Geographic Region in 2022
- Figure 35. Americas Bulk Bags and FIBCs Sales 2018-2023 (K Units)
- Figure 36. Americas Bulk Bags and FIBCs Revenue 2018-2023 (\$ Millions)
- Figure 37. APAC Bulk Bags and FIBCs Sales 2018-2023 (K Units)
- Figure 38. APAC Bulk Bags and FIBCs Revenue 2018-2023 (\$ Millions)
- Figure 39. Europe Bulk Bags and FIBCs Sales 2018-2023 (K Units)
- Figure 40. Europe Bulk Bags and FIBCs Revenue 2018-2023 (\$ Millions)
- Figure 41. Middle East & Africa Bulk Bags and FIBCs Sales 2018-2023 (K Units)
- Figure 42. Middle East & Africa Bulk Bags and FIBCs Revenue 2018-2023 (\$ Millions)
- Figure 43. Americas Bulk Bags and FIBCs Sales Market Share by Country in 2022
- Figure 44. Americas Bulk Bags and FIBCs Revenue Market Share by Country in 2022
- Figure 45. Americas Bulk Bags and FIBCs Sales Market Share by Type (2018-2023)
- Figure 46. Americas Bulk Bags and FIBCs Sales Market Share by Application (2018-2023)
- Figure 47. United States Bulk Bags and FIBCs Revenue Growth 2018-2023 (\$ Millions)
- Figure 48. Canada Bulk Bags and FIBCs Revenue Growth 2018-2023 (\$ Millions)
- Figure 49. Mexico Bulk Bags and FIBCs Revenue Growth 2018-2023 (\$ Millions)
- Figure 50. Brazil Bulk Bags and FIBCs Revenue Growth 2018-2023 (\$ Millions)
- Figure 51. APAC Bulk Bags and FIBCs Sales Market Share by Region in 2022
- Figure 52. APAC Bulk Bags and FIBCs Revenue Market Share by Regions in 2022
- Figure 53. APAC Bulk Bags and FIBCs Sales Market Share by Type (2018-2023)
- Figure 54. APAC Bulk Bags and FIBCs Sales Market Share by Application (2018-2023)
- Figure 55. China Bulk Bags and FIBCs Revenue Growth 2018-2023 (\$ Millions)
- Figure 56. Japan Bulk Bags and FIBCs Revenue Growth 2018-2023 (\$ Millions)
- Figure 57. South Korea Bulk Bags and FIBCs Revenue Growth 2018-2023 (\$ Millions)
- Figure 58. Southeast Asia Bulk Bags and FIBCs Revenue Growth 2018-2023 (\$ Millions)
- Figure 59. India Bulk Bags and FIBCs Revenue Growth 2018-2023 (\$ Millions)
- Figure 60. Australia Bulk Bags and FIBCs Revenue Growth 2018-2023 (\$ Millions)
- Figure 61. China Taiwan Bulk Bags and FIBCs Revenue Growth 2018-2023 (\$ Millions)
- Figure 62. Europe Bulk Bags and FIBCs Sales Market Share by Country in 2022
- Figure 63. Europe Bulk Bags and FIBCs Revenue Market Share by Country in 2022.
- Figure 64. Europe Bulk Bags and FIBCs Sales Market Share by Type (2018-2023)
- Figure 65. Europe Bulk Bags and FIBCs Sales Market Share by Application (2018-2023)
- Figure 66. Germany Bulk Bags and FIBCs Revenue Growth 2018-2023 (\$ Millions)
- Figure 67. France Bulk Bags and FIBCs Revenue Growth 2018-2023 (\$ Millions)
- Figure 68. UK Bulk Bags and FIBCs Revenue Growth 2018-2023 (\$ Millions)



- Figure 69. Italy Bulk Bags and FIBCs Revenue Growth 2018-2023 (\$ Millions)
- Figure 70. Russia Bulk Bags and FIBCs Revenue Growth 2018-2023 (\$ Millions)
- Figure 71. Middle East & Africa Bulk Bags and FIBCs Sales Market Share by Country in 2022
- Figure 72. Middle East & Africa Bulk Bags and FIBCs Revenue Market Share by Country in 2022
- Figure 73. Middle East & Africa Bulk Bags and FIBCs Sales Market Share by Type (2018-2023)
- Figure 74. Middle East & Africa Bulk Bags and FIBCs Sales Market Share by Application (2018-2023)
- Figure 75. Egypt Bulk Bags and FIBCs Revenue Growth 2018-2023 (\$ Millions)
- Figure 76. South Africa Bulk Bags and FIBCs Revenue Growth 2018-2023 (\$ Millions)
- Figure 77. Israel Bulk Bags and FIBCs Revenue Growth 2018-2023 (\$ Millions)
- Figure 78. Turkey Bulk Bags and FIBCs Revenue Growth 2018-2023 (\$ Millions)
- Figure 79. GCC Country Bulk Bags and FIBCs Revenue Growth 2018-2023 (\$ Millions)
- Figure 80. Manufacturing Cost Structure Analysis of Bulk Bags and FIBCs in 2022
- Figure 81. Manufacturing Process Analysis of Bulk Bags and FIBCs
- Figure 82. Industry Chain Structure of Bulk Bags and FIBCs
- Figure 83. Channels of Distribution
- Figure 84. Global Bulk Bags and FIBCs Sales Market Forecast by Region (2024-2029)
- Figure 85. Global Bulk Bags and FIBCs Revenue Market Share Forecast by Region (2024-2029)
- Figure 86. Global Bulk Bags and FIBCs Sales Market Share Forecast by Type (2024-2029)
- Figure 87. Global Bulk Bags and FIBCs Revenue Market Share Forecast by Type (2024-2029)
- Figure 88. Global Bulk Bags and FIBCs Sales Market Share Forecast by Application (2024-2029)
- Figure 89. Global Bulk Bags and FIBCs Revenue Market Share Forecast by Application (2024-2029)



I would like to order

Product name: Global Bulk Bags and FIBCs Market Growth 2023-2029

Product link: https://marketpublishers.com/r/G3A52EFE3044EN.html

Price: US\$ 3,660.00 (Single User License / Electronic Delivery)

If you want to order Corporate License or Hard Copy, please, contact our Customer

Service:

info@marketpublishers.com

Payment

First name:

To pay by Credit Card (Visa, MasterCard, American Express, PayPal), please, click button on product page https://marketpublishers.com/r/G3A52EFE3044EN.html

To pay by Wire Transfer, please, fill in your contact details in the form below:

Last name:		
Email:		
Company:		
Address:		
City:		
Zip code:		
Country:		
Tel:		
Fax:		
Your message:		
	**All fields are required	
	Custumer signature	

Please, note that by ordering from marketpublishers.com you are agreeing to our Terms & Conditions at https://marketpublishers.com/docs/terms.html

To place an order via fax simply print this form, fill in the information below and fax the completed form to +44 20 7900 3970