

Global Buckytube Market Growth 2024-2030

https://marketpublishers.com/r/G514609E5848EN.html

Date: June 2024

Pages: 92

Price: US\$ 3,660.00 (Single User License)

ID: G514609E5848EN

Abstracts

The report requires updating with new data and is sent in 48 hours after order is placed.

According to our LPI (LP Information) latest study, the global Buckytube market size was valued at US\$ million in 2023. With growing demand in downstream market, the Buckytube is forecast to a readjusted size of US\$ million by 2030 with a CAGR of % during review period.

The research report highlights the growth potential of the global Buckytube market. Buckytube are expected to show stable growth in the future market. However, product differentiation, reducing costs, and supply chain optimization remain crucial for the widespread adoption of Buckytube. Market players need to invest in research and development, forge strategic partnerships, and align their offerings with evolving consumer preferences to capitalize on the immense opportunities presented by the Buckytube market.

Buckytubes are single-wall carbon nanotubes, in which a single layer of graphite - graphene - is rolled up into a seamless tube. Graphene consists of a hexagonal structure like chicken wire. If you imagine rolling up graphene or chicken wire into a seamless tube, this can be accomplished in various ways.

Key Features:

The report on Buckytube market reflects various aspects and provide valuable insights into the industry.

Market Size and Growth: The research report provide an overview of the current size and growth of the Buckytube market. It may include historical data, market segmentation by Type (e.g., Single-walled, Multi-walled), and regional breakdowns.



Market Drivers and Challenges: The report can identify and analyse the factors driving the growth of the Buckytube market, such as government regulations, environmental concerns, technological advancements, and changing consumer preferences. It can also highlight the challenges faced by the industry, including infrastructure limitations, range anxiety, and high upfront costs.

Competitive Landscape: The research report provides analysis of the competitive landscape within the Buckytube market. It includes profiles of key players, their market share, strategies, and product offerings. The report can also highlight emerging players and their potential impact on the market.

Technological Developments: The research report can delve into the latest technological developments in the Buckytube industry. This include advancements in Buckytube technology, Buckytube new entrants, Buckytube new investment, and other innovations that are shaping the future of Buckytube.

Downstream Procumbent Preference: The report can shed light on customer procumbent behaviour and adoption trends in the Buckytube market. It includes factors influencing customer 'purchasing decisions, preferences for Buckytube product.

Government Policies and Incentives: The research report analyse the impact of government policies and incentives on the Buckytube market. This may include an assessment of regulatory frameworks, subsidies, tax incentives, and other measures aimed at promoting Buckytube market. The report also evaluates the effectiveness of these policies in driving market growth.

Environmental Impact and Sustainability: The research report assess the environmental impact and sustainability aspects of the Buckytube market.

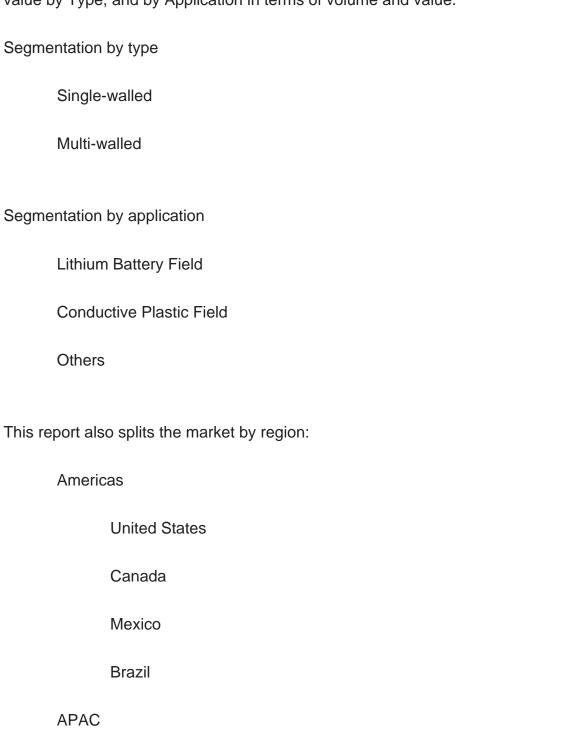
Market Forecasts and Future Outlook: Based on the analysis conducted, the research report provide market forecasts and outlook for the Buckytube industry. This includes projections of market size, growth rates, regional trends, and predictions on technological advancements and policy developments.

Recommendations and Opportunities: The report conclude with recommendations for industry stakeholders, policymakers, and investors. It highlights potential opportunities for market players to capitalize on emerging trends, overcome challenges, and contribute to the growth and development of the Buckytube market.



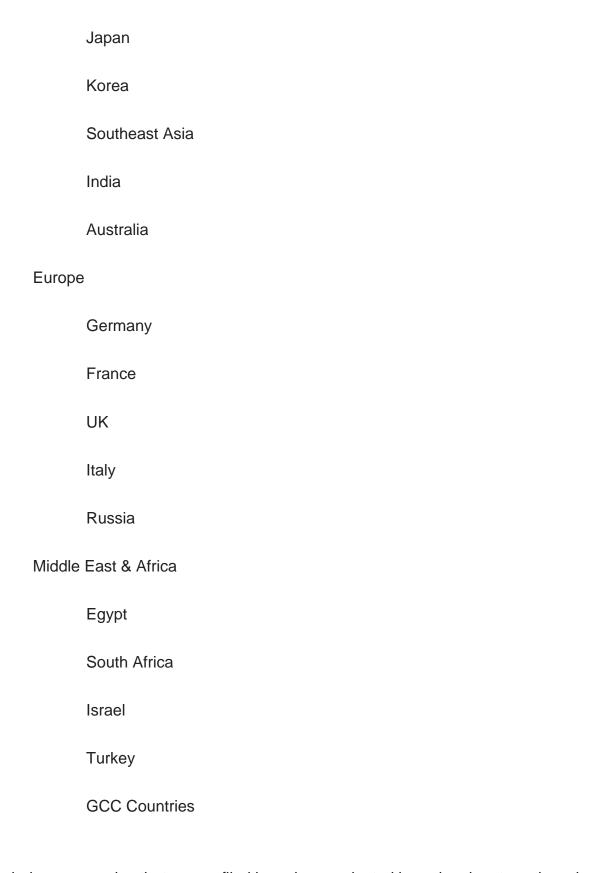
Market Segmentation:

Buckytube market is split by Type and by Application. For the period 2019-2030, the growth among segments provides accurate calculations and forecasts for consumption value by Type, and by Application in terms of volume and value.



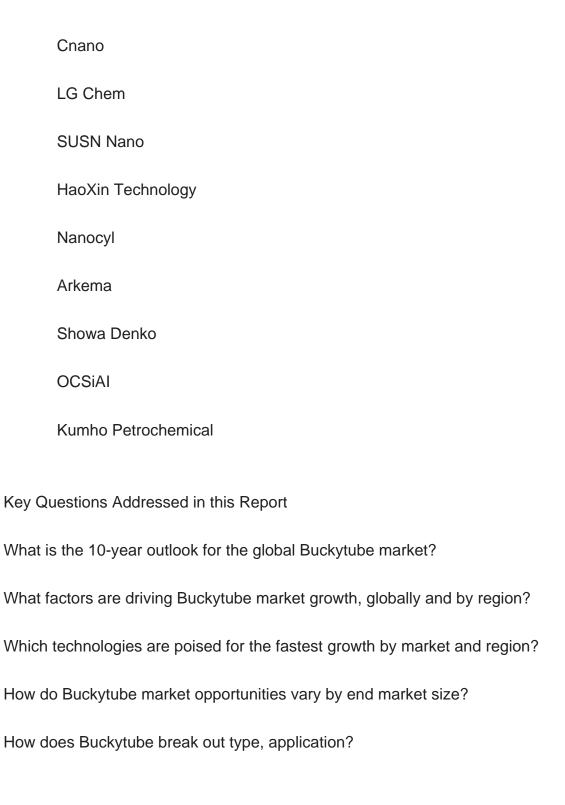
China





The below companies that are profiled have been selected based on inputs gathered from primary experts and analyzing the company's coverage, product portfolio, its market penetration.







Contents

1 SCOPE OF THE REPORT

- 1.1 Market Introduction
- 1.2 Years Considered
- 1.3 Research Objectives
- 1.4 Market Research Methodology
- 1.5 Research Process and Data Source
- 1.6 Economic Indicators
- 1.7 Currency Considered
- 1.8 Market Estimation Caveats

2 EXECUTIVE SUMMARY

- 2.1 World Market Overview
 - 2.1.1 Global Buckytube Annual Sales 2019-2030
- 2.1.2 World Current & Future Analysis for Buckytube by Geographic Region, 2019, 2023 & 2030
- 2.1.3 World Current & Future Analysis for Buckytube by Country/Region, 2019, 2023 & 2030
- 2.2 Buckytube Segment by Type
 - 2.2.1 Single-walled
 - 2.2.2 Multi-walled
- 2.3 Buckytube Sales by Type
 - 2.3.1 Global Buckytube Sales Market Share by Type (2019-2024)
 - 2.3.2 Global Buckytube Revenue and Market Share by Type (2019-2024)
 - 2.3.3 Global Buckytube Sale Price by Type (2019-2024)
- 2.4 Buckytube Segment by Application
 - 2.4.1 Lithium Battery Field
 - 2.4.2 Conductive Plastic Field
 - 2.4.3 Others
- 2.5 Buckytube Sales by Application
 - 2.5.1 Global Buckytube Sale Market Share by Application (2019-2024)
 - 2.5.2 Global Buckytube Revenue and Market Share by Application (2019-2024)
 - 2.5.3 Global Buckytube Sale Price by Application (2019-2024)

3 GLOBAL BUCKYTUBE BY COMPANY



- 3.1 Global Buckytube Breakdown Data by Company
 - 3.1.1 Global Buckytube Annual Sales by Company (2019-2024)
 - 3.1.2 Global Buckytube Sales Market Share by Company (2019-2024)
- 3.2 Global Buckytube Annual Revenue by Company (2019-2024)
 - 3.2.1 Global Buckytube Revenue by Company (2019-2024)
 - 3.2.2 Global Buckytube Revenue Market Share by Company (2019-2024)
- 3.3 Global Buckytube Sale Price by Company
- 3.4 Key Manufacturers Buckytube Producing Area Distribution, Sales Area, Product Type
- 3.4.1 Key Manufacturers Buckytube Product Location Distribution
- 3.4.2 Players Buckytube Products Offered
- 3.5 Market Concentration Rate Analysis
 - 3.5.1 Competition Landscape Analysis
 - 3.5.2 Concentration Ratio (CR3, CR5 and CR10) & (2019-2024)
- 3.6 New Products and Potential Entrants
- 3.7 Mergers & Acquisitions, Expansion

4 WORLD HISTORIC REVIEW FOR BUCKYTUBE BY GEOGRAPHIC REGION

- 4.1 World Historic Buckytube Market Size by Geographic Region (2019-2024)
- 4.1.1 Global Buckytube Annual Sales by Geographic Region (2019-2024)
- 4.1.2 Global Buckytube Annual Revenue by Geographic Region (2019-2024)
- 4.2 World Historic Buckytube Market Size by Country/Region (2019-2024)
 - 4.2.1 Global Buckytube Annual Sales by Country/Region (2019-2024)
 - 4.2.2 Global Buckytube Annual Revenue by Country/Region (2019-2024)
- 4.3 Americas Buckytube Sales Growth
- 4.4 APAC Buckytube Sales Growth
- 4.5 Europe Buckytube Sales Growth
- 4.6 Middle East & Africa Buckytube Sales Growth

5 AMERICAS

- 5.1 Americas Buckytube Sales by Country
 - 5.1.1 Americas Buckytube Sales by Country (2019-2024)
 - 5.1.2 Americas Buckytube Revenue by Country (2019-2024)
- 5.2 Americas Buckytube Sales by Type
- 5.3 Americas Buckytube Sales by Application
- 5.4 United States
- 5.5 Canada



- 5.6 Mexico
- 5.7 Brazil

6 APAC

- 6.1 APAC Buckytube Sales by Region
 - 6.1.1 APAC Buckytube Sales by Region (2019-2024)
 - 6.1.2 APAC Buckytube Revenue by Region (2019-2024)
- 6.2 APAC Buckytube Sales by Type
- 6.3 APAC Buckytube Sales by Application
- 6.4 China
- 6.5 Japan
- 6.6 South Korea
- 6.7 Southeast Asia
- 6.8 India
- 6.9 Australia
- 6.10 China Taiwan

7 EUROPE

- 7.1 Europe Buckytube by Country
 - 7.1.1 Europe Buckytube Sales by Country (2019-2024)
 - 7.1.2 Europe Buckytube Revenue by Country (2019-2024)
- 7.2 Europe Buckytube Sales by Type
- 7.3 Europe Buckytube Sales by Application
- 7.4 Germany
- 7.5 France
- 7.6 UK
- 7.7 Italy
- 7.8 Russia

8 MIDDLE EAST & AFRICA

- 8.1 Middle East & Africa Buckytube by Country
 - 8.1.1 Middle East & Africa Buckytube Sales by Country (2019-2024)
 - 8.1.2 Middle East & Africa Buckytube Revenue by Country (2019-2024)
- 8.2 Middle East & Africa Buckytube Sales by Type
- 8.3 Middle East & Africa Buckytube Sales by Application
- 8.4 Egypt



- 8.5 South Africa
- 8.6 Israel
- 8.7 Turkey
- 8.8 GCC Countries

9 MARKET DRIVERS, CHALLENGES AND TRENDS

- 9.1 Market Drivers & Growth Opportunities
- 9.2 Market Challenges & Risks
- 9.3 Industry Trends

10 MANUFACTURING COST STRUCTURE ANALYSIS

- 10.1 Raw Material and Suppliers
- 10.2 Manufacturing Cost Structure Analysis of Buckytube
- 10.3 Manufacturing Process Analysis of Buckytube
- 10.4 Industry Chain Structure of Buckytube

11 MARKETING, DISTRIBUTORS AND CUSTOMER

- 11.1 Sales Channel
 - 11.1.1 Direct Channels
 - 11.1.2 Indirect Channels
- 11.2 Buckytube Distributors
- 11.3 Buckytube Customer

12 WORLD FORECAST REVIEW FOR BUCKYTUBE BY GEOGRAPHIC REGION

- 12.1 Global Buckytube Market Size Forecast by Region
 - 12.1.1 Global Buckytube Forecast by Region (2025-2030)
 - 12.1.2 Global Buckytube Annual Revenue Forecast by Region (2025-2030)
- 12.2 Americas Forecast by Country
- 12.3 APAC Forecast by Region
- 12.4 Europe Forecast by Country
- 12.5 Middle East & Africa Forecast by Country
- 12.6 Global Buckytube Forecast by Type
- 12.7 Global Buckytube Forecast by Application

13 KEY PLAYERS ANALYSIS



13.1 Cnano

- 13.1.1 Cnano Company Information
- 13.1.2 Cnano Buckytube Product Portfolios and Specifications
- 13.1.3 Cnano Buckytube Sales, Revenue, Price and Gross Margin (2019-2024)
- 13.1.4 Cnano Main Business Overview
- 13.1.5 Cnano Latest Developments

13.2 LG Chem

- 13.2.1 LG Chem Company Information
- 13.2.2 LG Chem Buckytube Product Portfolios and Specifications
- 13.2.3 LG Chem Buckytube Sales, Revenue, Price and Gross Margin (2019-2024)
- 13.2.4 LG Chem Main Business Overview
- 13.2.5 LG Chem Latest Developments

13.3 SUSN Nano

- 13.3.1 SUSN Nano Company Information
- 13.3.2 SUSN Nano Buckytube Product Portfolios and Specifications
- 13.3.3 SUSN Nano Buckytube Sales, Revenue, Price and Gross Margin (2019-2024)
- 13.3.4 SUSN Nano Main Business Overview
- 13.3.5 SUSN Nano Latest Developments

13.4 HaoXin Technology

- 13.4.1 HaoXin Technology Company Information
- 13.4.2 HaoXin Technology Buckytube Product Portfolios and Specifications
- 13.4.3 HaoXin Technology Buckytube Sales, Revenue, Price and Gross Margin (2019-2024)
 - 13.4.4 HaoXin Technology Main Business Overview
 - 13.4.5 HaoXin Technology Latest Developments

13.5 Nanocyl

- 13.5.1 Nanocyl Company Information
- 13.5.2 Nanocyl Buckytube Product Portfolios and Specifications
- 13.5.3 Nanocyl Buckytube Sales, Revenue, Price and Gross Margin (2019-2024)
- 13.5.4 Nanocyl Main Business Overview
- 13.5.5 Nanocyl Latest Developments

13.6 Arkema

- 13.6.1 Arkema Company Information
- 13.6.2 Arkema Buckytube Product Portfolios and Specifications
- 13.6.3 Arkema Buckytube Sales, Revenue, Price and Gross Margin (2019-2024)
- 13.6.4 Arkema Main Business Overview
- 13.6.5 Arkema Latest Developments
- 13.7 Showa Denko



- 13.7.1 Showa Denko Company Information
- 13.7.2 Showa Denko Buckytube Product Portfolios and Specifications
- 13.7.3 Showa Denko Buckytube Sales, Revenue, Price and Gross Margin (2019-2024)
- 13.7.4 Showa Denko Main Business Overview
- 13.7.5 Showa Denko Latest Developments
- 13.8 OCSiAI
 - 13.8.1 OCSiAl Company Information
 - 13.8.2 OCSiAl Buckytube Product Portfolios and Specifications
 - 13.8.3 OCSiAl Buckytube Sales, Revenue, Price and Gross Margin (2019-2024)
 - 13.8.4 OCSiAI Main Business Overview
 - 13.8.5 OCSiAI Latest Developments
- 13.9 Kumho Petrochemical
 - 13.9.1 Kumho Petrochemical Company Information
 - 13.9.2 Kumho Petrochemical Buckytube Product Portfolios and Specifications
- 13.9.3 Kumho Petrochemical Buckytube Sales, Revenue, Price and Gross Margin (2019-2024)
 - 13.9.4 Kumho Petrochemical Main Business Overview
 - 13.9.5 Kumho Petrochemical Latest Developments

14 RESEARCH FINDINGS AND CONCLUSION



List Of Tables

LIST OF TABLES

- Table 1. Buckytube Annual Sales CAGR by Geographic Region (2019, 2023 & 2030) & (\$ millions)
- Table 2. Buckytube Annual Sales CAGR by Country/Region (2019, 2023 & 2030) & (\$ millions)
- Table 3. Major Players of Single-walled
- Table 4. Major Players of Multi-walled
- Table 5. Global Buckytube Sales by Type (2019-2024) & (Tons)
- Table 6. Global Buckytube Sales Market Share by Type (2019-2024)
- Table 7. Global Buckytube Revenue by Type (2019-2024) & (\$ million)
- Table 8. Global Buckytube Revenue Market Share by Type (2019-2024)
- Table 9. Global Buckytube Sale Price by Type (2019-2024) & (US\$/Ton)
- Table 10. Global Buckytube Sales by Application (2019-2024) & (Tons)
- Table 11. Global Buckytube Sales Market Share by Application (2019-2024)
- Table 12. Global Buckytube Revenue by Application (2019-2024)
- Table 13. Global Buckytube Revenue Market Share by Application (2019-2024)
- Table 14. Global Buckytube Sale Price by Application (2019-2024) & (US\$/Ton)
- Table 15. Global Buckytube Sales by Company (2019-2024) & (Tons)
- Table 16. Global Buckytube Sales Market Share by Company (2019-2024)
- Table 17. Global Buckytube Revenue by Company (2019-2024) (\$ Millions)
- Table 18. Global Buckytube Revenue Market Share by Company (2019-2024)
- Table 19. Global Buckytube Sale Price by Company (2019-2024) & (US\$/Ton)
- Table 20. Key Manufacturers Buckytube Producing Area Distribution and Sales Area
- Table 21. Players Buckytube Products Offered
- Table 22. Buckytube Concentration Ratio (CR3, CR5 and CR10) & (2019-2024)
- Table 23. New Products and Potential Entrants
- Table 24. Mergers & Acquisitions, Expansion
- Table 25. Global Buckytube Sales by Geographic Region (2019-2024) & (Tons)
- Table 26. Global Buckytube Sales Market Share Geographic Region (2019-2024)
- Table 27. Global Buckytube Revenue by Geographic Region (2019-2024) & (\$ millions)
- Table 28. Global Buckytube Revenue Market Share by Geographic Region (2019-2024)
- Table 29. Global Buckytube Sales by Country/Region (2019-2024) & (Tons)
- Table 30. Global Buckytube Sales Market Share by Country/Region (2019-2024)
- Table 31. Global Buckytube Revenue by Country/Region (2019-2024) & (\$ millions)
- Table 32. Global Buckytube Revenue Market Share by Country/Region (2019-2024)
- Table 33. Americas Buckytube Sales by Country (2019-2024) & (Tons)



- Table 34. Americas Buckytube Sales Market Share by Country (2019-2024)
- Table 35. Americas Buckytube Revenue by Country (2019-2024) & (\$ Millions)
- Table 36. Americas Buckytube Revenue Market Share by Country (2019-2024)
- Table 37. Americas Buckytube Sales by Type (2019-2024) & (Tons)
- Table 38. Americas Buckytube Sales by Application (2019-2024) & (Tons)
- Table 39. APAC Buckytube Sales by Region (2019-2024) & (Tons)
- Table 40. APAC Buckytube Sales Market Share by Region (2019-2024)
- Table 41. APAC Buckytube Revenue by Region (2019-2024) & (\$ Millions)
- Table 42. APAC Buckytube Revenue Market Share by Region (2019-2024)
- Table 43. APAC Buckytube Sales by Type (2019-2024) & (Tons)
- Table 44. APAC Buckytube Sales by Application (2019-2024) & (Tons)
- Table 45. Europe Buckytube Sales by Country (2019-2024) & (Tons)
- Table 46. Europe Buckytube Sales Market Share by Country (2019-2024)
- Table 47. Europe Buckytube Revenue by Country (2019-2024) & (\$ Millions)
- Table 48. Europe Buckytube Revenue Market Share by Country (2019-2024)
- Table 49. Europe Buckytube Sales by Type (2019-2024) & (Tons)
- Table 50. Europe Buckytube Sales by Application (2019-2024) & (Tons)
- Table 51. Middle East & Africa Buckytube Sales by Country (2019-2024) & (Tons)
- Table 52. Middle East & Africa Buckytube Sales Market Share by Country (2019-2024)
- Table 53. Middle East & Africa Buckytube Revenue by Country (2019-2024) & (\$ Millions)
- Table 54. Middle East & Africa Buckytube Revenue Market Share by Country (2019-2024)
- Table 55. Middle East & Africa Buckytube Sales by Type (2019-2024) & (Tons)
- Table 56. Middle East & Africa Buckytube Sales by Application (2019-2024) & (Tons)
- Table 57. Key Market Drivers & Growth Opportunities of Buckytube
- Table 58. Key Market Challenges & Risks of Buckytube
- Table 59. Key Industry Trends of Buckytube
- Table 60. Buckytube Raw Material
- Table 61. Key Suppliers of Raw Materials
- Table 62. Buckytube Distributors List
- Table 63. Buckytube Customer List
- Table 64. Global Buckytube Sales Forecast by Region (2025-2030) & (Tons)
- Table 65. Global Buckytube Revenue Forecast by Region (2025-2030) & (\$ millions)
- Table 66. Americas Buckytube Sales Forecast by Country (2025-2030) & (Tons)
- Table 67. Americas Buckytube Revenue Forecast by Country (2025-2030) & (\$ millions)
- Table 68. APAC Buckytube Sales Forecast by Region (2025-2030) & (Tons)
- Table 69. APAC Buckytube Revenue Forecast by Region (2025-2030) & (\$ millions)
- Table 70. Europe Buckytube Sales Forecast by Country (2025-2030) & (Tons)



- Table 71. Europe Buckytube Revenue Forecast by Country (2025-2030) & (\$ millions)
- Table 72. Middle East & Africa Buckytube Sales Forecast by Country (2025-2030) & (Tons)
- Table 73. Middle East & Africa Buckytube Revenue Forecast by Country (2025-2030) & (\$ millions)
- Table 74. Global Buckytube Sales Forecast by Type (2025-2030) & (Tons)
- Table 75. Global Buckytube Revenue Forecast by Type (2025-2030) & (\$ Millions)
- Table 76. Global Buckytube Sales Forecast by Application (2025-2030) & (Tons)
- Table 77. Global Buckytube Revenue Forecast by Application (2025-2030) & (\$ Millions)
- Table 78. Cnano Basic Information, Buckytube Manufacturing Base, Sales Area and Its Competitors
- Table 79. Cnano Buckytube Product Portfolios and Specifications
- Table 80. Cnano Buckytube Sales (Tons), Revenue (\$ Million), Price (US\$/Ton) and Gross Margin (2019-2024)
- Table 81. Cnano Main Business
- Table 82. Cnano Latest Developments
- Table 83. LG Chem Basic Information, Buckytube Manufacturing Base, Sales Area and Its Competitors
- Table 84. LG Chem Buckytube Product Portfolios and Specifications
- Table 85. LG Chem Buckytube Sales (Tons), Revenue (\$ Million), Price (US\$/Ton) and Gross Margin (2019-2024)
- Table 86. LG Chem Main Business
- Table 87. LG Chem Latest Developments
- Table 88. SUSN Nano Basic Information, Buckytube Manufacturing Base, Sales Area and Its Competitors
- Table 89. SUSN Nano Buckytube Product Portfolios and Specifications
- Table 90. SUSN Nano Buckytube Sales (Tons), Revenue (\$ Million), Price (US\$/Ton) and Gross Margin (2019-2024)
- Table 91. SUSN Nano Main Business
- Table 92. SUSN Nano Latest Developments
- Table 93. HaoXin Technology Basic Information, Buckytube Manufacturing Base, Sales Area and Its Competitors
- Table 94. HaoXin Technology Buckytube Product Portfolios and Specifications
- Table 95. HaoXin Technology Buckytube Sales (Tons), Revenue (\$ Million), Price (US\$/Ton) and Gross Margin (2019-2024)
- Table 96. HaoXin Technology Main Business
- Table 97. HaoXin Technology Latest Developments
- Table 98. Nanocyl Basic Information, Buckytube Manufacturing Base, Sales Area and



Its Competitors

Table 99. Nanocyl Buckytube Product Portfolios and Specifications

Table 100. Nanocyl Buckytube Sales (Tons), Revenue (\$ Million), Price (US\$/Ton) and Gross Margin (2019-2024)

Table 101. Nanocyl Main Business

Table 102. Nanocyl Latest Developments

Table 103. Arkema Basic Information, Buckytube Manufacturing Base, Sales Area and Its Competitors

Table 104. Arkema Buckytube Product Portfolios and Specifications

Table 105. Arkema Buckytube Sales (Tons), Revenue (\$ Million), Price (US\$/Ton) and Gross Margin (2019-2024)

Table 106. Arkema Main Business

Table 107. Arkema Latest Developments

Table 108. Showa Denko Basic Information, Buckytube Manufacturing Base, Sales Area and Its Competitors

Table 109. Showa Denko Buckytube Product Portfolios and Specifications

Table 110. Showa Denko Buckytube Sales (Tons), Revenue (\$ Million), Price

(US\$/Ton) and Gross Margin (2019-2024)

Table 111. Showa Denko Main Business

Table 112. Showa Denko Latest Developments

Table 113. OCSiAI Basic Information, Buckytube Manufacturing Base, Sales Area and Its Competitors

Table 114. OCSiAl Buckytube Product Portfolios and Specifications

Table 115. OCSiAl Buckytube Sales (Tons), Revenue (\$ Million), Price (US\$/Ton) and Gross Margin (2019-2024)

Table 116. OCSiAI Main Business

Table 117. OCSiAI Latest Developments

Table 118. Kumho Petrochemical Basic Information, Buckytube Manufacturing Base,

Sales Area and Its Competitors

Table 119. Kumho Petrochemical Buckytube Product Portfolios and Specifications

Table 120. Kumho Petrochemical Buckytube Sales (Tons), Revenue (\$ Million), Price (US\$/Ton) and Gross Margin (2019-2024)

Table 121. Kumho Petrochemical Main Business

Table 122. Kumho Petrochemical Latest Developments



List Of Figures

LIST OF FIGURES

- Figure 1. Picture of Buckytube
- Figure 2. Buckytube Report Years Considered
- Figure 3. Research Objectives
- Figure 4. Research Methodology
- Figure 5. Research Process and Data Source
- Figure 6. Global Buckytube Sales Growth Rate 2019-2030 (Tons)
- Figure 7. Global Buckytube Revenue Growth Rate 2019-2030 (\$ Millions)
- Figure 8. Buckytube Sales by Region (2019, 2023 & 2030) & (\$ Millions)
- Figure 9. Product Picture of Single-walled
- Figure 10. Product Picture of Multi-walled
- Figure 11. Global Buckytube Sales Market Share by Type in 2023
- Figure 12. Global Buckytube Revenue Market Share by Type (2019-2024)
- Figure 13. Buckytube Consumed in Lithium Battery Field
- Figure 14. Global Buckytube Market: Lithium Battery Field (2019-2024) & (Tons)
- Figure 15. Buckytube Consumed in Conductive Plastic Field
- Figure 16. Global Buckytube Market: Conductive Plastic Field (2019-2024) & (Tons)
- Figure 17. Buckytube Consumed in Others
- Figure 18. Global Buckytube Market: Others (2019-2024) & (Tons)
- Figure 19. Global Buckytube Sales Market Share by Application (2023)
- Figure 20. Global Buckytube Revenue Market Share by Application in 2023
- Figure 21. Buckytube Sales Market by Company in 2023 (Tons)
- Figure 22. Global Buckytube Sales Market Share by Company in 2023
- Figure 23. Buckytube Revenue Market by Company in 2023 (\$ Million)
- Figure 24. Global Buckytube Revenue Market Share by Company in 2023
- Figure 25. Global Buckytube Sales Market Share by Geographic Region (2019-2024)
- Figure 26. Global Buckytube Revenue Market Share by Geographic Region in 2023
- Figure 27. Americas Buckytube Sales 2019-2024 (Tons)
- Figure 28. Americas Buckytube Revenue 2019-2024 (\$ Millions)
- Figure 29. APAC Buckytube Sales 2019-2024 (Tons)
- Figure 30. APAC Buckytube Revenue 2019-2024 (\$ Millions)
- Figure 31. Europe Buckytube Sales 2019-2024 (Tons)
- Figure 32. Europe Buckytube Revenue 2019-2024 (\$ Millions)
- Figure 33. Middle East & Africa Buckytube Sales 2019-2024 (Tons)
- Figure 34. Middle East & Africa Buckytube Revenue 2019-2024 (\$ Millions)
- Figure 35. Americas Buckytube Sales Market Share by Country in 2023



- Figure 36. Americas Buckytube Revenue Market Share by Country in 2023
- Figure 37. Americas Buckytube Sales Market Share by Type (2019-2024)
- Figure 38. Americas Buckytube Sales Market Share by Application (2019-2024)
- Figure 39. United States Buckytube Revenue Growth 2019-2024 (\$ Millions)
- Figure 40. Canada Buckytube Revenue Growth 2019-2024 (\$ Millions)
- Figure 41. Mexico Buckytube Revenue Growth 2019-2024 (\$ Millions)
- Figure 42. Brazil Buckytube Revenue Growth 2019-2024 (\$ Millions)
- Figure 43. APAC Buckytube Sales Market Share by Region in 2023
- Figure 44. APAC Buckytube Revenue Market Share by Regions in 2023
- Figure 45. APAC Buckytube Sales Market Share by Type (2019-2024)
- Figure 46. APAC Buckytube Sales Market Share by Application (2019-2024)
- Figure 47. China Buckytube Revenue Growth 2019-2024 (\$ Millions)
- Figure 48. Japan Buckytube Revenue Growth 2019-2024 (\$ Millions)
- Figure 49. South Korea Buckytube Revenue Growth 2019-2024 (\$ Millions)
- Figure 50. Southeast Asia Buckytube Revenue Growth 2019-2024 (\$ Millions)
- Figure 51. India Buckytube Revenue Growth 2019-2024 (\$ Millions)
- Figure 52. Australia Buckytube Revenue Growth 2019-2024 (\$ Millions)
- Figure 53. China Taiwan Buckytube Revenue Growth 2019-2024 (\$ Millions)
- Figure 54. Europe Buckytube Sales Market Share by Country in 2023
- Figure 55. Europe Buckytube Revenue Market Share by Country in 2023
- Figure 56. Europe Buckytube Sales Market Share by Type (2019-2024)
- Figure 57. Europe Buckytube Sales Market Share by Application (2019-2024)
- Figure 58. Germany Buckytube Revenue Growth 2019-2024 (\$ Millions)
- Figure 59. France Buckytube Revenue Growth 2019-2024 (\$ Millions)
- Figure 60. UK Buckytube Revenue Growth 2019-2024 (\$ Millions)
- Figure 61. Italy Buckytube Revenue Growth 2019-2024 (\$ Millions)
- Figure 62. Russia Buckytube Revenue Growth 2019-2024 (\$ Millions)
- Figure 63. Middle East & Africa Buckytube Sales Market Share by Country in 2023
- Figure 64. Middle East & Africa Buckytube Revenue Market Share by Country in 2023
- Figure 65. Middle East & Africa Buckytube Sales Market Share by Type (2019-2024)
- Figure 66. Middle East & Africa Buckytube Sales Market Share by Application (2019-2024)
- Figure 67. Egypt Buckytube Revenue Growth 2019-2024 (\$ Millions)
- Figure 68. South Africa Buckytube Revenue Growth 2019-2024 (\$ Millions)
- Figure 69. Israel Buckytube Revenue Growth 2019-2024 (\$ Millions)
- Figure 70. Turkey Buckytube Revenue Growth 2019-2024 (\$ Millions)
- Figure 71. GCC Country Buckytube Revenue Growth 2019-2024 (\$ Millions)
- Figure 72. Manufacturing Cost Structure Analysis of Buckytube in 2023
- Figure 73. Manufacturing Process Analysis of Buckytube



- Figure 74. Industry Chain Structure of Buckytube
- Figure 75. Channels of Distribution
- Figure 76. Global Buckytube Sales Market Forecast by Region (2025-2030)
- Figure 77. Global Buckytube Revenue Market Share Forecast by Region (2025-2030)
- Figure 78. Global Buckytube Sales Market Share Forecast by Type (2025-2030)
- Figure 79. Global Buckytube Revenue Market Share Forecast by Type (2025-2030)
- Figure 80. Global Buckytube Sales Market Share Forecast by Application (2025-2030)
- Figure 81. Global Buckytube Revenue Market Share Forecast by Application (2025-2030)



I would like to order

Product name: Global Buckytube Market Growth 2024-2030

Product link: https://marketpublishers.com/r/G514609E5848EN.html

Price: US\$ 3,660.00 (Single User License / Electronic Delivery)

If you want to order Corporate License or Hard Copy, please, contact our Customer

Service:

info@marketpublishers.com

Payment

To pay by Credit Card (Visa, MasterCard, American Express, PayPal), please, click button on product page https://marketpublishers.com/r/G514609E5848EN.html

To pay by Wire Transfer, please, fill in your contact details in the form below:

First name:		
Last name:		
Email:		
Company:		
Address:		
City:		
Zip code:		
Country:		
Tel:		
Fax:		
Your message:		
	**All fields are required	
	Custumer signature	

Please, note that by ordering from marketpublishers.com you are agreeing to our Terms & Conditions at https://marketpublishers.com/docs/terms.html

To place an order via fax simply print this form, fill in the information below and fax the completed form to +44 20 7900 3970