

Global Bucket Type Mixing Station Market Growth 2023-2029

https://marketpublishers.com/r/GA02ABD15937EN.html

Date: October 2023

Pages: 121

Price: US\$ 3,660.00 (Single User License)

ID: GA02ABD15937EN

Abstracts

The report requires updating with new data and is sent in 48 hours after order is placed.

According to our LPI (LP Information) latest study, the global Bucket Type Mixing Station market size was valued at US\$ million in 2022. With growing demand in downstream market, the Bucket Type Mixing Station is forecast to a readjusted size of US\$ million by 2029 with a CAGR of % during review period.

The research report highlights the growth potential of the global Bucket Type Mixing Station market. Bucket Type Mixing Station are expected to show stable growth in the future market. However, product differentiation, reducing costs, and supply chain optimization remain crucial for the widespread adoption of Bucket Type Mixing Station. Market players need to invest in research and development, forge strategic partnerships, and align their offerings with evolving consumer preferences to capitalize on the immense opportunities presented by the Bucket Type Mixing Station market.

Key Features:

The report on Bucket Type Mixing Station market reflects various aspects and provide valuable insights into the industry.

Market Size and Growth: The research report provide an overview of the current size and growth of the Bucket Type Mixing Station market. It may include historical data, market segmentation by Type (e.g., Single Material Mixing Station, Multi-material Mixing Station), and regional breakdowns.

Market Drivers and Challenges: The report can identify and analyse the factors driving



the growth of the Bucket Type Mixing Station market, such as government regulations, environmental concerns, technological advancements, and changing consumer preferences. It can also highlight the challenges faced by the industry, including infrastructure limitations, range anxiety, and high upfront costs.

Competitive Landscape: The research report provides analysis of the competitive landscape within the Bucket Type Mixing Station market. It includes profiles of key players, their market share, strategies, and product offerings. The report can also highlight emerging players and their potential impact on the market.

Technological Developments: The research report can delve into the latest technological developments in the Bucket Type Mixing Station industry. This include advancements in Bucket Type Mixing Station technology, Bucket Type Mixing Station new entrants, Bucket Type Mixing Station new investment, and other innovations that are shaping the future of Bucket Type Mixing Station.

Downstream Procumbent Preference: The report can shed light on customer procumbent behaviour and adoption trends in the Bucket Type Mixing Station market. It includes factors influencing customer 'purchasing decisions, preferences for Bucket Type Mixing Station product.

Government Policies and Incentives: The research report analyse the impact of government policies and incentives on the Bucket Type Mixing Station market. This may include an assessment of regulatory frameworks, subsidies, tax incentives, and other measures aimed at promoting Bucket Type Mixing Station market. The report also evaluates the effectiveness of these policies in driving market growth.

Environmental Impact and Sustainability: The research report assess the environmental impact and sustainability aspects of the Bucket Type Mixing Station market.

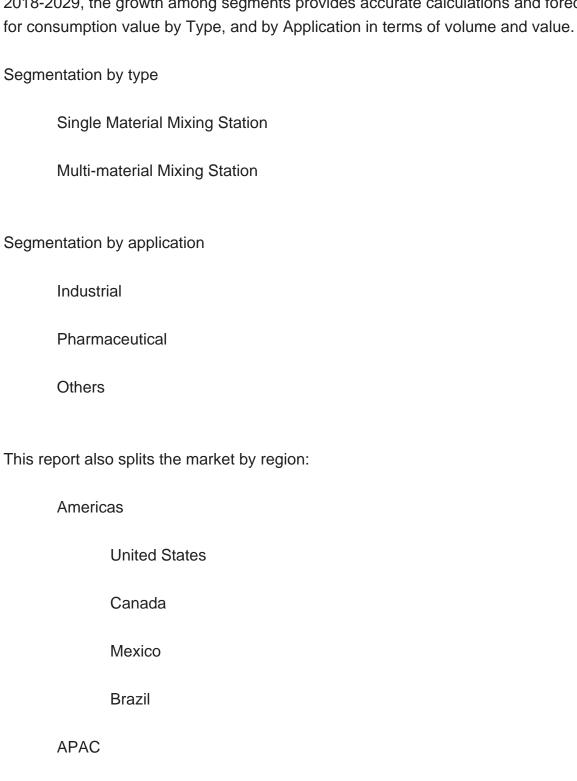
Market Forecasts and Future Outlook: Based on the analysis conducted, the research report provide market forecasts and outlook for the Bucket Type Mixing Station industry. This includes projections of market size, growth rates, regional trends, and predictions on technological advancements and policy developments.

Recommendations and Opportunities: The report conclude with recommendations for industry stakeholders, policymakers, and investors. It highlights potential opportunities for market players to capitalize on emerging trends, overcome challenges, and contribute to the growth and development of the Bucket Type Mixing Station market.



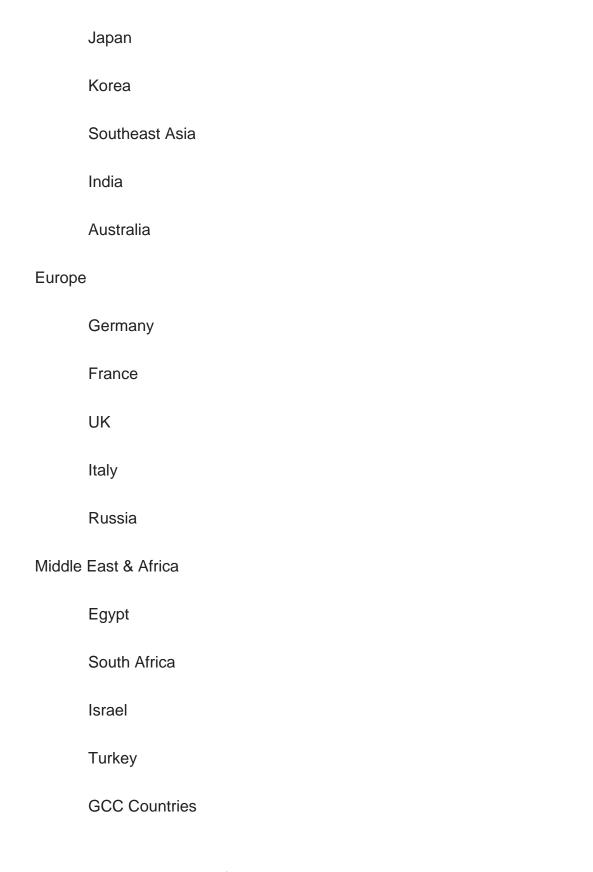
Market Segmentation:

Bucket Type Mixing Station market is split by Type and by Application. For the period 2018-2029, the growth among segments provides accurate calculations and forecasts for consumption value by Type, and by Application in terms of volume and value.



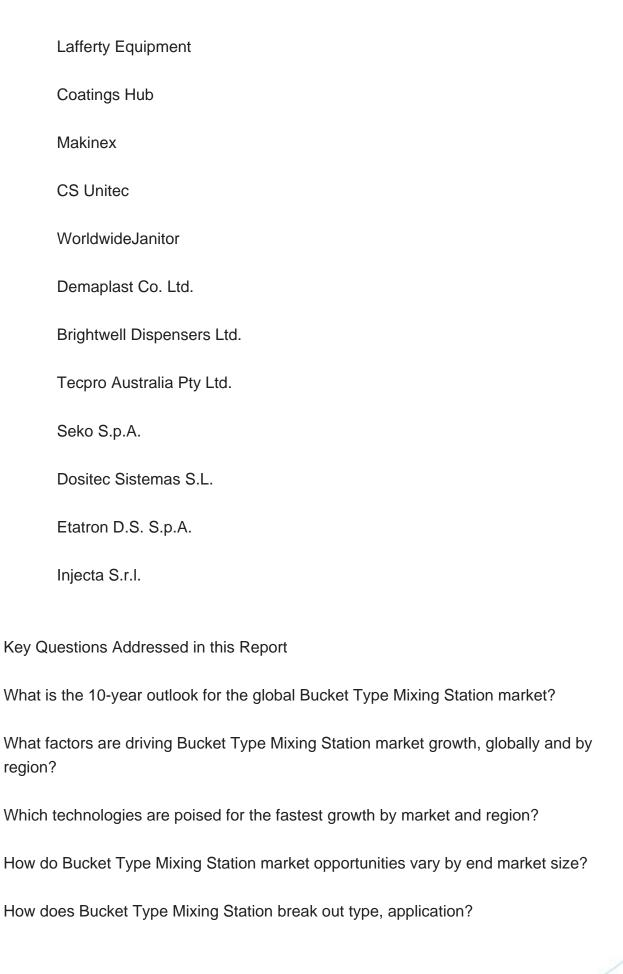
China





The below companies that are profiled have been selected based on inputs gathered from primary experts and analyzing the company's coverage, product portfolio, its market penetration.







Contents

1 SCOPE OF THE REPORT

- 1.1 Market Introduction
- 1.2 Years Considered
- 1.3 Research Objectives
- 1.4 Market Research Methodology
- 1.5 Research Process and Data Source
- 1.6 Economic Indicators
- 1.7 Currency Considered
- 1.8 Market Estimation Caveats

2 EXECUTIVE SUMMARY

- 2.1 World Market Overview
 - 2.1.1 Global Bucket Type Mixing Station Annual Sales 2018-2029
- 2.1.2 World Current & Future Analysis for Bucket Type Mixing Station by Geographic Region, 2018, 2022 & 2029
- 2.1.3 World Current & Future Analysis for Bucket Type Mixing Station by Country/Region, 2018, 2022 & 2029
- 2.2 Bucket Type Mixing Station Segment by Type
 - 2.2.1 Single Material Mixing Station
 - 2.2.2 Multi-material Mixing Station
- 2.3 Bucket Type Mixing Station Sales by Type
 - 2.3.1 Global Bucket Type Mixing Station Sales Market Share by Type (2018-2023)
- 2.3.2 Global Bucket Type Mixing Station Revenue and Market Share by Type (2018-2023)
- 2.3.3 Global Bucket Type Mixing Station Sale Price by Type (2018-2023)
- 2.4 Bucket Type Mixing Station Segment by Application
 - 2.4.1 Industrial
 - 2.4.2 Pharmaceutical
 - 2.4.3 Others
- 2.5 Bucket Type Mixing Station Sales by Application
- 2.5.1 Global Bucket Type Mixing Station Sale Market Share by Application (2018-2023)
- 2.5.2 Global Bucket Type Mixing Station Revenue and Market Share by Application (2018-2023)
 - 2.5.3 Global Bucket Type Mixing Station Sale Price by Application (2018-2023)



3 GLOBAL BUCKET TYPE MIXING STATION BY COMPANY

- 3.1 Global Bucket Type Mixing Station Breakdown Data by Company
 - 3.1.1 Global Bucket Type Mixing Station Annual Sales by Company (2018-2023)
- 3.1.2 Global Bucket Type Mixing Station Sales Market Share by Company (2018-2023)
- 3.2 Global Bucket Type Mixing Station Annual Revenue by Company (2018-2023)
 - 3.2.1 Global Bucket Type Mixing Station Revenue by Company (2018-2023)
- 3.2.2 Global Bucket Type Mixing Station Revenue Market Share by Company (2018-2023)
- 3.3 Global Bucket Type Mixing Station Sale Price by Company
- 3.4 Key Manufacturers Bucket Type Mixing Station Producing Area Distribution, Sales Area, Product Type
 - 3.4.1 Key Manufacturers Bucket Type Mixing Station Product Location Distribution
 - 3.4.2 Players Bucket Type Mixing Station Products Offered
- 3.5 Market Concentration Rate Analysis
 - 3.5.1 Competition Landscape Analysis
 - 3.5.2 Concentration Ratio (CR3, CR5 and CR10) & (2018-2023)
- 3.6 New Products and Potential Entrants
- 3.7 Mergers & Acquisitions, Expansion

4 WORLD HISTORIC REVIEW FOR BUCKET TYPE MIXING STATION BY GEOGRAPHIC REGION

- 4.1 World Historic Bucket Type Mixing Station Market Size by Geographic Region (2018-2023)
- 4.1.1 Global Bucket Type Mixing Station Annual Sales by Geographic Region (2018-2023)
- 4.1.2 Global Bucket Type Mixing Station Annual Revenue by Geographic Region (2018-2023)
- 4.2 World Historic Bucket Type Mixing Station Market Size by Country/Region (2018-2023)
- 4.2.1 Global Bucket Type Mixing Station Annual Sales by Country/Region (2018-2023)
- 4.2.2 Global Bucket Type Mixing Station Annual Revenue by Country/Region (2018-2023)
- 4.3 Americas Bucket Type Mixing Station Sales Growth
- 4.4 APAC Bucket Type Mixing Station Sales Growth
- 4.5 Europe Bucket Type Mixing Station Sales Growth



4.6 Middle East & Africa Bucket Type Mixing Station Sales Growth

5 AMERICAS

- 5.1 Americas Bucket Type Mixing Station Sales by Country
 - 5.1.1 Americas Bucket Type Mixing Station Sales by Country (2018-2023)
 - 5.1.2 Americas Bucket Type Mixing Station Revenue by Country (2018-2023)
- 5.2 Americas Bucket Type Mixing Station Sales by Type
- 5.3 Americas Bucket Type Mixing Station Sales by Application
- 5.4 United States
- 5.5 Canada
- 5.6 Mexico
- 5.7 Brazil

6 APAC

- 6.1 APAC Bucket Type Mixing Station Sales by Region
 - 6.1.1 APAC Bucket Type Mixing Station Sales by Region (2018-2023)
 - 6.1.2 APAC Bucket Type Mixing Station Revenue by Region (2018-2023)
- 6.2 APAC Bucket Type Mixing Station Sales by Type
- 6.3 APAC Bucket Type Mixing Station Sales by Application
- 6.4 China
- 6.5 Japan
- 6.6 South Korea
- 6.7 Southeast Asia
- 6.8 India
- 6.9 Australia
- 6.10 China Taiwan

7 EUROPE

- 7.1 Europe Bucket Type Mixing Station by Country
- 7.1.1 Europe Bucket Type Mixing Station Sales by Country (2018-2023)
- 7.1.2 Europe Bucket Type Mixing Station Revenue by Country (2018-2023)
- 7.2 Europe Bucket Type Mixing Station Sales by Type
- 7.3 Europe Bucket Type Mixing Station Sales by Application
- 7.4 Germany
- 7.5 France
- 7.6 UK



- 7.7 Italy
- 7.8 Russia

8 MIDDLE EAST & AFRICA

- 8.1 Middle East & Africa Bucket Type Mixing Station by Country
 - 8.1.1 Middle East & Africa Bucket Type Mixing Station Sales by Country (2018-2023)
- 8.1.2 Middle East & Africa Bucket Type Mixing Station Revenue by Country (2018-2023)
- 8.2 Middle East & Africa Bucket Type Mixing Station Sales by Type
- 8.3 Middle East & Africa Bucket Type Mixing Station Sales by Application
- 8.4 Egypt
- 8.5 South Africa
- 8.6 Israel
- 8.7 Turkey
- 8.8 GCC Countries

9 MARKET DRIVERS, CHALLENGES AND TRENDS

- 9.1 Market Drivers & Growth Opportunities
- 9.2 Market Challenges & Risks
- 9.3 Industry Trends

10 MANUFACTURING COST STRUCTURE ANALYSIS

- 10.1 Raw Material and Suppliers
- 10.2 Manufacturing Cost Structure Analysis of Bucket Type Mixing Station
- 10.3 Manufacturing Process Analysis of Bucket Type Mixing Station
- 10.4 Industry Chain Structure of Bucket Type Mixing Station

11 MARKETING, DISTRIBUTORS AND CUSTOMER

- 11.1 Sales Channel
 - 11.1.1 Direct Channels
 - 11.1.2 Indirect Channels
- 11.2 Bucket Type Mixing Station Distributors
- 11.3 Bucket Type Mixing Station Customer

12 WORLD FORECAST REVIEW FOR BUCKET TYPE MIXING STATION BY



GEOGRAPHIC REGION

- 12.1 Global Bucket Type Mixing Station Market Size Forecast by Region
 - 12.1.1 Global Bucket Type Mixing Station Forecast by Region (2024-2029)
- 12.1.2 Global Bucket Type Mixing Station Annual Revenue Forecast by Region (2024-2029)
- 12.2 Americas Forecast by Country
- 12.3 APAC Forecast by Region
- 12.4 Europe Forecast by Country
- 12.5 Middle East & Africa Forecast by Country
- 12.6 Global Bucket Type Mixing Station Forecast by Type
- 12.7 Global Bucket Type Mixing Station Forecast by Application

13 KEY PLAYERS ANALYSIS

- 13.1 Lafferty Equipment
 - 13.1.1 Lafferty Equipment Company Information
- 13.1.2 Lafferty Equipment Bucket Type Mixing Station Product Portfolios and Specifications
- 13.1.3 Lafferty Equipment Bucket Type Mixing Station Sales, Revenue, Price and Gross Margin (2018-2023)
 - 13.1.4 Lafferty Equipment Main Business Overview
 - 13.1.5 Lafferty Equipment Latest Developments
- 13.2 Coatings Hub
 - 13.2.1 Coatings Hub Company Information
 - 13.2.2 Coatings Hub Bucket Type Mixing Station Product Portfolios and Specifications
- 13.2.3 Coatings Hub Bucket Type Mixing Station Sales, Revenue, Price and Gross Margin (2018-2023)
 - 13.2.4 Coatings Hub Main Business Overview
 - 13.2.5 Coatings Hub Latest Developments
- 13.3 Makinex
 - 13.3.1 Makinex Company Information
 - 13.3.2 Makinex Bucket Type Mixing Station Product Portfolios and Specifications
- 13.3.3 Makinex Bucket Type Mixing Station Sales, Revenue, Price and Gross Margin (2018-2023)
 - 13.3.4 Makinex Main Business Overview
 - 13.3.5 Makinex Latest Developments
- 13.4 CS United
- 13.4.1 CS United Company Information



- 13.4.2 CS United Bucket Type Mixing Station Product Portfolios and Specifications
- 13.4.3 CS United Bucket Type Mixing Station Sales, Revenue, Price and Gross Margin (2018-2023)
 - 13.4.4 CS United Main Business Overview
 - 13.4.5 CS Unitec Latest Developments
- 13.5 WorldwideJanitor
 - 13.5.1 WorldwideJanitor Company Information
- 13.5.2 WorldwideJanitor Bucket Type Mixing Station Product Portfolios and Specifications
- 13.5.3 WorldwideJanitor Bucket Type Mixing Station Sales, Revenue, Price and Gross Margin (2018-2023)
 - 13.5.4 WorldwideJanitor Main Business Overview
 - 13.5.5 WorldwideJanitor Latest Developments
- 13.6 Demaplast Co. Ltd.
 - 13.6.1 Demaplast Co. Ltd. Company Information
- 13.6.2 Demaplast Co. Ltd. Bucket Type Mixing Station Product Portfolios and Specifications
- 13.6.3 Demaplast Co. Ltd. Bucket Type Mixing Station Sales, Revenue, Price and Gross Margin (2018-2023)
 - 13.6.4 Demaplast Co. Ltd. Main Business Overview
 - 13.6.5 Demaplast Co. Ltd. Latest Developments
- 13.7 Brightwell Dispensers Ltd.
 - 13.7.1 Brightwell Dispensers Ltd. Company Information
- 13.7.2 Brightwell Dispensers Ltd. Bucket Type Mixing Station Product Portfolios and Specifications
- 13.7.3 Brightwell Dispensers Ltd. Bucket Type Mixing Station Sales, Revenue, Price and Gross Margin (2018-2023)
 - 13.7.4 Brightwell Dispensers Ltd. Main Business Overview
 - 13.7.5 Brightwell Dispensers Ltd. Latest Developments
- 13.8 Tecpro Australia Pty Ltd.
 - 13.8.1 Tecpro Australia Pty Ltd. Company Information
- 13.8.2 Tecpro Australia Pty Ltd. Bucket Type Mixing Station Product Portfolios and Specifications
- 13.8.3 Tecpro Australia Pty Ltd. Bucket Type Mixing Station Sales, Revenue, Price and Gross Margin (2018-2023)
 - 13.8.4 Tecpro Australia Pty Ltd. Main Business Overview
 - 13.8.5 Tecpro Australia Pty Ltd. Latest Developments
- 13.9 Seko S.p.A.
- 13.9.1 Seko S.p.A. Company Information



- 13.9.2 Seko S.p.A. Bucket Type Mixing Station Product Portfolios and Specifications
- 13.9.3 Seko S.p.A. Bucket Type Mixing Station Sales, Revenue, Price and Gross Margin (2018-2023)
- 13.9.4 Seko S.p.A. Main Business Overview
- 13.9.5 Seko S.p.A. Latest Developments
- 13.10 Dositec Sistemas S.L.
- 13.10.1 Dositec Sistemas S.L. Company Information
- 13.10.2 Dositec Sistemas S.L. Bucket Type Mixing Station Product Portfolios and Specifications
- 13.10.3 Dositec Sistemas S.L. Bucket Type Mixing Station Sales, Revenue, Price and Gross Margin (2018-2023)
 - 13.10.4 Dositec Sistemas S.L. Main Business Overview
 - 13.10.5 Dositec Sistemas S.L. Latest Developments
- 13.11 Etatron D.S. S.p.A.
 - 13.11.1 Etatron D.S. S.p.A. Company Information
- 13.11.2 Etatron D.S. S.p.A. Bucket Type Mixing Station Product Portfolios and Specifications
- 13.11.3 Etatron D.S. S.p.A. Bucket Type Mixing Station Sales, Revenue, Price and Gross Margin (2018-2023)
 - 13.11.4 Etatron D.S. S.p.A. Main Business Overview
 - 13.11.5 Etatron D.S. S.p.A. Latest Developments
- 13.12 Injecta S.r.l.
 - 13.12.1 Injecta S.r.I. Company Information
- 13.12.2 Injecta S.r.I. Bucket Type Mixing Station Product Portfolios and Specifications
- 13.12.3 Injecta S.r.I. Bucket Type Mixing Station Sales, Revenue, Price and Gross Margin (2018-2023)
 - 13.12.4 Injecta S.r.I. Main Business Overview
 - 13.12.5 Injecta S.r.l. Latest Developments

14 RESEARCH FINDINGS AND CONCLUSION



List Of Tables

LIST OF TABLES

- Table 1. Bucket Type Mixing Station Annual Sales CAGR by Geographic Region (2018, 2022 & 2029) & (\$ millions)
- Table 2. Bucket Type Mixing Station Annual Sales CAGR by Country/Region (2018, 2022 & 2029) & (\$ millions)
- Table 3. Major Players of Single Material Mixing Station
- Table 4. Major Players of Multi-material Mixing Station
- Table 5. Global Bucket Type Mixing Station Sales by Type (2018-2023) & (Units)
- Table 6. Global Bucket Type Mixing Station Sales Market Share by Type (2018-2023)
- Table 7. Global Bucket Type Mixing Station Revenue by Type (2018-2023) & (\$ million)
- Table 8. Global Bucket Type Mixing Station Revenue Market Share by Type (2018-2023)
- Table 9. Global Bucket Type Mixing Station Sale Price by Type (2018-2023) & (US\$/Unit)
- Table 10. Global Bucket Type Mixing Station Sales by Application (2018-2023) & (Units)
- Table 11. Global Bucket Type Mixing Station Sales Market Share by Application (2018-2023)
- Table 12. Global Bucket Type Mixing Station Revenue by Application (2018-2023)
- Table 13. Global Bucket Type Mixing Station Revenue Market Share by Application (2018-2023)
- Table 14. Global Bucket Type Mixing Station Sale Price by Application (2018-2023) & (US\$/Unit)
- Table 15. Global Bucket Type Mixing Station Sales by Company (2018-2023) & (Units)
- Table 16. Global Bucket Type Mixing Station Sales Market Share by Company (2018-2023)
- Table 17. Global Bucket Type Mixing Station Revenue by Company (2018-2023) (\$ Millions)
- Table 18. Global Bucket Type Mixing Station Revenue Market Share by Company (2018-2023)
- Table 19. Global Bucket Type Mixing Station Sale Price by Company (2018-2023) & (US\$/Unit)
- Table 20. Key Manufacturers Bucket Type Mixing Station Producing Area Distribution and Sales Area
- Table 21. Players Bucket Type Mixing Station Products Offered
- Table 22. Bucket Type Mixing Station Concentration Ratio (CR3, CR5 and CR10) & (2018-2023)



- Table 23. New Products and Potential Entrants
- Table 24. Mergers & Acquisitions, Expansion
- Table 25. Global Bucket Type Mixing Station Sales by Geographic Region (2018-2023) & (Units)
- Table 26. Global Bucket Type Mixing Station Sales Market Share Geographic Region (2018-2023)
- Table 27. Global Bucket Type Mixing Station Revenue by Geographic Region (2018-2023) & (\$ millions)
- Table 28. Global Bucket Type Mixing Station Revenue Market Share by Geographic Region (2018-2023)
- Table 29. Global Bucket Type Mixing Station Sales by Country/Region (2018-2023) & (Units)
- Table 30. Global Bucket Type Mixing Station Sales Market Share by Country/Region (2018-2023)
- Table 31. Global Bucket Type Mixing Station Revenue by Country/Region (2018-2023) & (\$ millions)
- Table 32. Global Bucket Type Mixing Station Revenue Market Share by Country/Region (2018-2023)
- Table 33. Americas Bucket Type Mixing Station Sales by Country (2018-2023) & (Units)
- Table 34. Americas Bucket Type Mixing Station Sales Market Share by Country (2018-2023)
- Table 35. Americas Bucket Type Mixing Station Revenue by Country (2018-2023) & (\$ Millions)
- Table 36. Americas Bucket Type Mixing Station Revenue Market Share by Country (2018-2023)
- Table 37. Americas Bucket Type Mixing Station Sales by Type (2018-2023) & (Units)
- Table 38. Americas Bucket Type Mixing Station Sales by Application (2018-2023) & (Units)
- Table 39. APAC Bucket Type Mixing Station Sales by Region (2018-2023) & (Units)
- Table 40. APAC Bucket Type Mixing Station Sales Market Share by Region (2018-2023)
- Table 41. APAC Bucket Type Mixing Station Revenue by Region (2018-2023) & (\$ Millions)
- Table 42. APAC Bucket Type Mixing Station Revenue Market Share by Region (2018-2023)
- Table 43. APAC Bucket Type Mixing Station Sales by Type (2018-2023) & (Units)
- Table 44. APAC Bucket Type Mixing Station Sales by Application (2018-2023) & (Units)
- Table 45. Europe Bucket Type Mixing Station Sales by Country (2018-2023) & (Units)
- Table 46. Europe Bucket Type Mixing Station Sales Market Share by Country



(2018-2023)

Table 47. Europe Bucket Type Mixing Station Revenue by Country (2018-2023) & (\$ Millions)

Table 48. Europe Bucket Type Mixing Station Revenue Market Share by Country (2018-2023)

Table 49. Europe Bucket Type Mixing Station Sales by Type (2018-2023) & (Units)

Table 50. Europe Bucket Type Mixing Station Sales by Application (2018-2023) & (Units)

Table 51. Middle East & Africa Bucket Type Mixing Station Sales by Country (2018-2023) & (Units)

Table 52. Middle East & Africa Bucket Type Mixing Station Sales Market Share by Country (2018-2023)

Table 53. Middle East & Africa Bucket Type Mixing Station Revenue by Country (2018-2023) & (\$ Millions)

Table 54. Middle East & Africa Bucket Type Mixing Station Revenue Market Share by Country (2018-2023)

Table 55. Middle East & Africa Bucket Type Mixing Station Sales by Type (2018-2023) & (Units)

Table 56. Middle East & Africa Bucket Type Mixing Station Sales by Application (2018-2023) & (Units)

Table 57. Key Market Drivers & Growth Opportunities of Bucket Type Mixing Station

Table 58. Key Market Challenges & Risks of Bucket Type Mixing Station

Table 59. Key Industry Trends of Bucket Type Mixing Station

Table 60. Bucket Type Mixing Station Raw Material

Table 61. Key Suppliers of Raw Materials

Table 62. Bucket Type Mixing Station Distributors List

Table 63. Bucket Type Mixing Station Customer List

Table 64. Global Bucket Type Mixing Station Sales Forecast by Region (2024-2029) & (Units)

Table 65. Global Bucket Type Mixing Station Revenue Forecast by Region (2024-2029) & (\$ millions)

Table 66. Americas Bucket Type Mixing Station Sales Forecast by Country (2024-2029) & (Units)

Table 67. Americas Bucket Type Mixing Station Revenue Forecast by Country (2024-2029) & (\$ millions)

Table 68. APAC Bucket Type Mixing Station Sales Forecast by Region (2024-2029) & (Units)

Table 69. APAC Bucket Type Mixing Station Revenue Forecast by Region (2024-2029) & (\$ millions)



Table 70. Europe Bucket Type Mixing Station Sales Forecast by Country (2024-2029) & (Units)

Table 71. Europe Bucket Type Mixing Station Revenue Forecast by Country (2024-2029) & (\$ millions)

Table 72. Middle East & Africa Bucket Type Mixing Station Sales Forecast by Country (2024-2029) & (Units)

Table 73. Middle East & Africa Bucket Type Mixing Station Revenue Forecast by Country (2024-2029) & (\$ millions)

Table 74. Global Bucket Type Mixing Station Sales Forecast by Type (2024-2029) & (Units)

Table 75. Global Bucket Type Mixing Station Revenue Forecast by Type (2024-2029) & (\$ Millions)

Table 76. Global Bucket Type Mixing Station Sales Forecast by Application (2024-2029) & (Units)

Table 77. Global Bucket Type Mixing Station Revenue Forecast by Application (2024-2029) & (\$ Millions)

Table 78. Lafferty Equipment Basic Information, Bucket Type Mixing Station Manufacturing Base, Sales Area and Its Competitors

Table 79. Lafferty Equipment Bucket Type Mixing Station Product Portfolios and Specifications

Table 80. Lafferty Equipment Bucket Type Mixing Station Sales (Units), Revenue (\$ Million), Price (US\$/Unit) and Gross Margin (2018-2023)

Table 81. Lafferty Equipment Main Business

Table 82. Lafferty Equipment Latest Developments

Table 83. Coatings Hub Basic Information, Bucket Type Mixing Station Manufacturing Base, Sales Area and Its Competitors

Table 84. Coatings Hub Bucket Type Mixing Station Product Portfolios and Specifications

Table 85. Coatings Hub Bucket Type Mixing Station Sales (Units), Revenue (\$ Million), Price (US\$/Unit) and Gross Margin (2018-2023)

Table 86. Coatings Hub Main Business

Table 87. Coatings Hub Latest Developments

Table 88. Makinex Basic Information, Bucket Type Mixing Station Manufacturing Base, Sales Area and Its Competitors

Table 89. Makinex Bucket Type Mixing Station Product Portfolios and Specifications

Table 90. Makinex Bucket Type Mixing Station Sales (Units), Revenue (\$ Million), Price (US\$/Unit) and Gross Margin (2018-2023)

Table 91. Makinex Main Business

Table 92. Makinex Latest Developments



Table 93. CS United Basic Information, Bucket Type Mixing Station Manufacturing Base, Sales Area and Its Competitors

Table 94. CS Unitec Bucket Type Mixing Station Product Portfolios and Specifications

Table 95. CS United Bucket Type Mixing Station Sales (Units), Revenue (\$ Million),

Price (US\$/Unit) and Gross Margin (2018-2023)

Table 96. CS Unitec Main Business

Table 97. CS Unitec Latest Developments

Table 98. WorldwideJanitor Basic Information, Bucket Type Mixing Station

Manufacturing Base, Sales Area and Its Competitors

Table 99. WorldwideJanitor Bucket Type Mixing Station Product Portfolios and Specifications

Table 100. WorldwideJanitor Bucket Type Mixing Station Sales (Units), Revenue (\$ Million), Price (US\$/Unit) and Gross Margin (2018-2023)

Table 101. WorldwideJanitor Main Business

Table 102. WorldwideJanitor Latest Developments

Table 103. Demaplast Co. Ltd. Basic Information, Bucket Type Mixing Station

Manufacturing Base, Sales Area and Its Competitors

Table 104. Demaplast Co. Ltd. Bucket Type Mixing Station Product Portfolios and Specifications

Table 105. Demaplast Co. Ltd. Bucket Type Mixing Station Sales (Units), Revenue (\$ Million), Price (US\$/Unit) and Gross Margin (2018-2023)

Table 106. Demaplast Co. Ltd. Main Business

Table 107. Demaplast Co. Ltd. Latest Developments

Table 108. Brightwell Dispensers Ltd. Basic Information, Bucket Type Mixing Station Manufacturing Base, Sales Area and Its Competitors

Table 109. Brightwell Dispensers Ltd. Bucket Type Mixing Station Product Portfolios and Specifications

Table 110. Brightwell Dispensers Ltd. Bucket Type Mixing Station Sales (Units),

Revenue (\$ Million), Price (US\$/Unit) and Gross Margin (2018-2023)

Table 111. Brightwell Dispensers Ltd. Main Business

Table 112. Brightwell Dispensers Ltd. Latest Developments

Table 113. Tecpro Australia Pty Ltd. Basic Information, Bucket Type Mixing Station Manufacturing Base, Sales Area and Its Competitors

Table 114. Tecpro Australia Pty Ltd. Bucket Type Mixing Station Product Portfolios and Specifications

Table 115. Tecpro Australia Pty Ltd. Bucket Type Mixing Station Sales (Units), Revenue (\$ Million), Price (US\$/Unit) and Gross Margin (2018-2023)

Table 116. Tecpro Australia Pty Ltd. Main Business

Table 117. Tecpro Australia Pty Ltd. Latest Developments



Table 118. Seko S.p.A. Basic Information, Bucket Type Mixing Station Manufacturing Base, Sales Area and Its Competitors

Table 119. Seko S.p.A. Bucket Type Mixing Station Product Portfolios and Specifications

Table 120. Seko S.p.A. Bucket Type Mixing Station Sales (Units), Revenue (\$ Million), Price (US\$/Unit) and Gross Margin (2018-2023)

Table 121. Seko S.p.A. Main Business

Table 122. Seko S.p.A. Latest Developments

Table 123. Dositec Sistemas S.L. Basic Information, Bucket Type Mixing Station

Manufacturing Base, Sales Area and Its Competitors

Table 124. Dositec Sistemas S.L. Bucket Type Mixing Station Product Portfolios and Specifications

Table 125. Dositec Sistemas S.L. Bucket Type Mixing Station Sales (Units), Revenue (\$ Million), Price (US\$/Unit) and Gross Margin (2018-2023)

Table 126. Dositec Sistemas S.L. Main Business

Table 127. Dositec Sistemas S.L. Latest Developments

Table 128. Etatron D.S. S.p.A. Basic Information, Bucket Type Mixing Station

Manufacturing Base, Sales Area and Its Competitors

Table 129. Etatron D.S. S.p.A. Bucket Type Mixing Station Product Portfolios and Specifications

Table 130. Etatron D.S. S.p.A. Bucket Type Mixing Station Sales (Units), Revenue (\$ Million), Price (US\$/Unit) and Gross Margin (2018-2023)

Table 131. Etatron D.S. S.p.A. Main Business

Table 132. Etatron D.S. S.p.A. Latest Developments

Table 133. Injecta S.r.I. Basic Information, Bucket Type Mixing Station Manufacturing Base, Sales Area and Its Competitors

Table 134. Injecta S.r.I. Bucket Type Mixing Station Product Portfolios and Specifications

Table 135. Injecta S.r.I. Bucket Type Mixing Station Sales (Units), Revenue (\$ Million), Price (US\$/Unit) and Gross Margin (2018-2023)

Table 136. Injecta S.r.l. Main Business

Table 137. Injecta S.r.l. Latest Developments



List Of Figures

LIST OF FIGURES

- Figure 1. Picture of Bucket Type Mixing Station
- Figure 2. Bucket Type Mixing Station Report Years Considered
- Figure 3. Research Objectives
- Figure 4. Research Methodology
- Figure 5. Research Process and Data Source
- Figure 6. Global Bucket Type Mixing Station Sales Growth Rate 2018-2029 (Units)
- Figure 7. Global Bucket Type Mixing Station Revenue Growth Rate 2018-2029 (\$ Millions)
- Figure 8. Bucket Type Mixing Station Sales by Region (2018, 2022 & 2029) & (\$ Millions)
- Figure 9. Product Picture of Single Material Mixing Station
- Figure 10. Product Picture of Multi-material Mixing Station
- Figure 11. Global Bucket Type Mixing Station Sales Market Share by Type in 2022
- Figure 12. Global Bucket Type Mixing Station Revenue Market Share by Type (2018-2023)
- Figure 13. Bucket Type Mixing Station Consumed in Industrial
- Figure 14. Global Bucket Type Mixing Station Market: Industrial (2018-2023) & (Units)
- Figure 15. Bucket Type Mixing Station Consumed in Pharmaceutical
- Figure 16. Global Bucket Type Mixing Station Market: Pharmaceutical (2018-2023) & (Units)
- Figure 17. Bucket Type Mixing Station Consumed in Others
- Figure 18. Global Bucket Type Mixing Station Market: Others (2018-2023) & (Units)
- Figure 19. Global Bucket Type Mixing Station Sales Market Share by Application (2022)
- Figure 20. Global Bucket Type Mixing Station Revenue Market Share by Application in 2022
- Figure 21. Bucket Type Mixing Station Sales Market by Company in 2022 (Units)
- Figure 22. Global Bucket Type Mixing Station Sales Market Share by Company in 2022
- Figure 23. Bucket Type Mixing Station Revenue Market by Company in 2022 (\$ Million)
- Figure 24. Global Bucket Type Mixing Station Revenue Market Share by Company in 2022
- Figure 25. Global Bucket Type Mixing Station Sales Market Share by Geographic Region (2018-2023)
- Figure 26. Global Bucket Type Mixing Station Revenue Market Share by Geographic Region in 2022
- Figure 27. Americas Bucket Type Mixing Station Sales 2018-2023 (Units)



- Figure 28. Americas Bucket Type Mixing Station Revenue 2018-2023 (\$ Millions)
- Figure 29. APAC Bucket Type Mixing Station Sales 2018-2023 (Units)
- Figure 30. APAC Bucket Type Mixing Station Revenue 2018-2023 (\$ Millions)
- Figure 31. Europe Bucket Type Mixing Station Sales 2018-2023 (Units)
- Figure 32. Europe Bucket Type Mixing Station Revenue 2018-2023 (\$ Millions)
- Figure 33. Middle East & Africa Bucket Type Mixing Station Sales 2018-2023 (Units)
- Figure 34. Middle East & Africa Bucket Type Mixing Station Revenue 2018-2023 (\$ Millions)
- Figure 35. Americas Bucket Type Mixing Station Sales Market Share by Country in 2022
- Figure 36. Americas Bucket Type Mixing Station Revenue Market Share by Country in 2022
- Figure 37. Americas Bucket Type Mixing Station Sales Market Share by Type (2018-2023)
- Figure 38. Americas Bucket Type Mixing Station Sales Market Share by Application (2018-2023)
- Figure 39. United States Bucket Type Mixing Station Revenue Growth 2018-2023 (\$ Millions)
- Figure 40. Canada Bucket Type Mixing Station Revenue Growth 2018-2023 (\$ Millions)
- Figure 41. Mexico Bucket Type Mixing Station Revenue Growth 2018-2023 (\$ Millions)
- Figure 42. Brazil Bucket Type Mixing Station Revenue Growth 2018-2023 (\$ Millions)
- Figure 43. APAC Bucket Type Mixing Station Sales Market Share by Region in 2022
- Figure 44. APAC Bucket Type Mixing Station Revenue Market Share by Regions in 2022
- Figure 45. APAC Bucket Type Mixing Station Sales Market Share by Type (2018-2023)
- Figure 46. APAC Bucket Type Mixing Station Sales Market Share by Application (2018-2023)
- Figure 47. China Bucket Type Mixing Station Revenue Growth 2018-2023 (\$ Millions)
- Figure 48. Japan Bucket Type Mixing Station Revenue Growth 2018-2023 (\$ Millions)
- Figure 49. South Korea Bucket Type Mixing Station Revenue Growth 2018-2023 (\$ Millions)
- Figure 50. Southeast Asia Bucket Type Mixing Station Revenue Growth 2018-2023 (\$ Millions)
- Figure 51. India Bucket Type Mixing Station Revenue Growth 2018-2023 (\$ Millions)
- Figure 52. Australia Bucket Type Mixing Station Revenue Growth 2018-2023 (\$ Millions)
- Figure 53. China Taiwan Bucket Type Mixing Station Revenue Growth 2018-2023 (\$ Millions)
- Figure 54. Europe Bucket Type Mixing Station Sales Market Share by Country in 2022



- Figure 55. Europe Bucket Type Mixing Station Revenue Market Share by Country in 2022
- Figure 56. Europe Bucket Type Mixing Station Sales Market Share by Type (2018-2023)
- Figure 57. Europe Bucket Type Mixing Station Sales Market Share by Application (2018-2023)
- Figure 58. Germany Bucket Type Mixing Station Revenue Growth 2018-2023 (\$ Millions)
- Figure 59. France Bucket Type Mixing Station Revenue Growth 2018-2023 (\$ Millions)
- Figure 60. UK Bucket Type Mixing Station Revenue Growth 2018-2023 (\$ Millions)
- Figure 61. Italy Bucket Type Mixing Station Revenue Growth 2018-2023 (\$ Millions)
- Figure 62. Russia Bucket Type Mixing Station Revenue Growth 2018-2023 (\$ Millions)
- Figure 63. Middle East & Africa Bucket Type Mixing Station Sales Market Share by Country in 2022
- Figure 64. Middle East & Africa Bucket Type Mixing Station Revenue Market Share by Country in 2022
- Figure 65. Middle East & Africa Bucket Type Mixing Station Sales Market Share by Type (2018-2023)
- Figure 66. Middle East & Africa Bucket Type Mixing Station Sales Market Share by Application (2018-2023)
- Figure 67. Egypt Bucket Type Mixing Station Revenue Growth 2018-2023 (\$ Millions)
- Figure 68. South Africa Bucket Type Mixing Station Revenue Growth 2018-2023 (\$ Millions)
- Figure 69. Israel Bucket Type Mixing Station Revenue Growth 2018-2023 (\$ Millions)
- Figure 70. Turkey Bucket Type Mixing Station Revenue Growth 2018-2023 (\$ Millions)
- Figure 71. GCC Country Bucket Type Mixing Station Revenue Growth 2018-2023 (\$ Millions)
- Figure 72. Manufacturing Cost Structure Analysis of Bucket Type Mixing Station in 2022
- Figure 73. Manufacturing Process Analysis of Bucket Type Mixing Station
- Figure 74. Industry Chain Structure of Bucket Type Mixing Station
- Figure 75. Channels of Distribution
- Figure 76. Global Bucket Type Mixing Station Sales Market Forecast by Region (2024-2029)
- Figure 77. Global Bucket Type Mixing Station Revenue Market Share Forecast by Region (2024-2029)
- Figure 78. Global Bucket Type Mixing Station Sales Market Share Forecast by Type (2024-2029)
- Figure 79. Global Bucket Type Mixing Station Revenue Market Share Forecast by Type (2024-2029)



Figure 80. Global Bucket Type Mixing Station Sales Market Share Forecast by Application (2024-2029)

Figure 81. Global Bucket Type Mixing Station Revenue Market Share Forecast by Application (2024-2029)



I would like to order

Product name: Global Bucket Type Mixing Station Market Growth 2023-2029

Product link: https://marketpublishers.com/r/GA02ABD15937EN.html

Price: US\$ 3,660.00 (Single User License / Electronic Delivery)

If you want to order Corporate License or Hard Copy, please, contact our Customer

Service:

info@marketpublishers.com

Payment

To pay by Credit Card (Visa, MasterCard, American Express, PayPal), please, click button on product page https://marketpublishers.com/r/GA02ABD15937EN.html

To pay by Wire Transfer, please, fill in your contact details in the form below:

First name:	
Last name:	
Email:	
Company:	
Address:	
City:	
Zip code:	
Country:	
Tel:	
Fax:	
Your message:	
	**All fields are required
	Custumer signature

Please, note that by ordering from marketpublishers.com you are agreeing to our Terms & Conditions at https://marketpublishers.com/docs/terms.html

To place an order via fax simply print this form, fill in the information below and fax the completed form to +44 20 7900 3970