

# Global Bronchus Anatomical Model Market Growth 2023-2029

https://marketpublishers.com/r/G4BC51445757EN.html

Date: November 2023

Pages: 108

Price: US\$ 3,660.00 (Single User License)

ID: G4BC51445757EN

## **Abstracts**

The report requires updating with new data and is sent in 48 hours after order is placed.

According to our LPI (LP Information) latest study, the global Bronchus Anatomical Model market size was valued at US\$ million in 2022. With growing demand in downstream market, the Bronchus Anatomical Model is forecast to a readjusted size of US\$ million by 2029 with a CAGR of % during review period.

The research report highlights the growth potential of the global Bronchus Anatomical Model market. Bronchus Anatomical Model are expected to show stable growth in the future market. However, product differentiation, reducing costs, and supply chain optimization remain crucial for the widespread adoption of Bronchus Anatomical Model. Market players need to invest in research and development, forge strategic partnerships, and align their offerings with evolving consumer preferences to capitalize on the immense opportunities presented by the Bronchus Anatomical Model market.

#### Key Features:

The report on Bronchus Anatomical Model market reflects various aspects and provide valuable insights into the industry.

Market Size and Growth: The research report provide an overview of the current size and growth of the Bronchus Anatomical Model market. It may include historical data, market segmentation by Type (e.g., Multicolor Type, Monochrome Type), and regional breakdowns.

Market Drivers and Challenges: The report can identify and analyse the factors driving



the growth of the Bronchus Anatomical Model market, such as government regulations, environmental concerns, technological advancements, and changing consumer preferences. It can also highlight the challenges faced by the industry, including infrastructure limitations, range anxiety, and high upfront costs.

Competitive Landscape: The research report provides analysis of the competitive landscape within the Bronchus Anatomical Model market. It includes profiles of key players, their market share, strategies, and product offerings. The report can also highlight emerging players and their potential impact on the market.

Technological Developments: The research report can delve into the latest technological developments in the Bronchus Anatomical Model industry. This include advancements in Bronchus Anatomical Model technology, Bronchus Anatomical Model new entrants, Bronchus Anatomical Model new investment, and other innovations that are shaping the future of Bronchus Anatomical Model.

Downstream Procumbent Preference: The report can shed light on customer procumbent behaviour and adoption trends in the Bronchus Anatomical Model market. It includes factors influencing customer 'purchasing decisions, preferences for Bronchus Anatomical Model product.

Government Policies and Incentives: The research report analyse the impact of government policies and incentives on the Bronchus Anatomical Model market. This may include an assessment of regulatory frameworks, subsidies, tax incentives, and other measures aimed at promoting Bronchus Anatomical Model market. The report also evaluates the effectiveness of these policies in driving market growth.

Environmental Impact and Sustainability: The research report assess the environmental impact and sustainability aspects of the Bronchus Anatomical Model market.

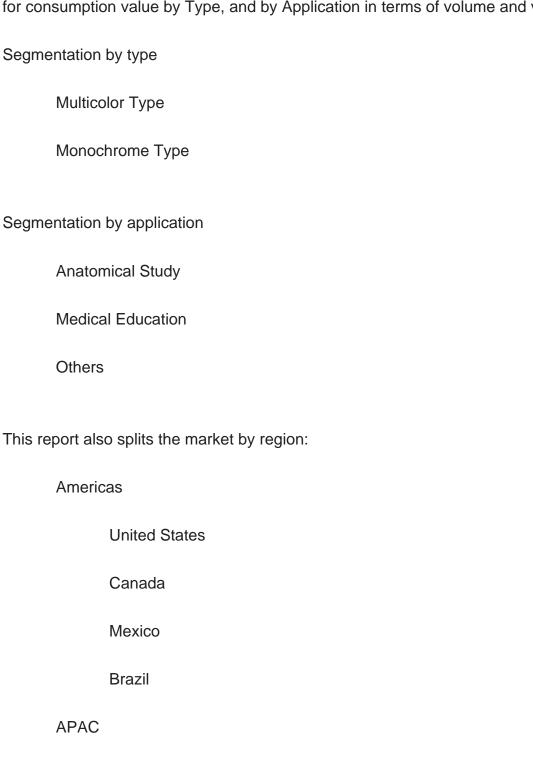
Market Forecasts and Future Outlook: Based on the analysis conducted, the research report provide market forecasts and outlook for the Bronchus Anatomical Model industry. This includes projections of market size, growth rates, regional trends, and predictions on technological advancements and policy developments.

Recommendations and Opportunities: The report conclude with recommendations for industry stakeholders, policymakers, and investors. It highlights potential opportunities for market players to capitalize on emerging trends, overcome challenges, and contribute to the growth and development of the Bronchus Anatomical Model market.



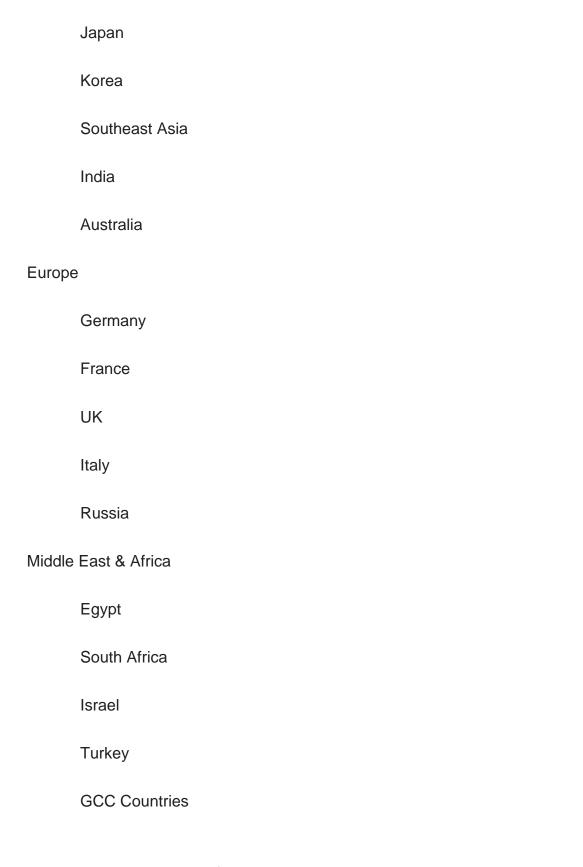
## Market Segmentation:

Bronchus Anatomical Model market is split by Type and by Application. For the period 2018-2029, the growth among segments provides accurate calculations and forecasts for consumption value by Type, and by Application in terms of volume and value.



China





The below companies that are profiled have been selected based on inputs gathered from primary experts and analyzing the company's coverage, product portfolio, its market penetration.



3B Scientific **WRS Group** Educational and Scientific Products **GPI** Anatomicals Denoyer-Geppert Coburger Lehrmittelanstalt **Rudiger Anatomy** Apple BioMedical **BONE 3D** Trando 3D Medical Technology Preclinic Medtech Zhengzhou MeiWo Science & Technology Anhui Yu'an Teaching Instrument Key Questions Addressed in this Report What is the 10-year outlook for the global Bronchus Anatomical Model market? What factors are driving Bronchus Anatomical Model market growth, globally and by region? Which technologies are poised for the fastest growth by market and region? How do Bronchus Anatomical Model market opportunities vary by end market size?

Global Bronchus Anatomical Model Market Growth 2023-2029

How does Bronchus Anatomical Model break out type, application?



## **Contents**

The report requires updating with new data and is sent in 48 hours after order is placed.

According to our LPI (LP Information) latest study, the global Bronchus Anatomical Model market size was valued at US\$ million in 2022. With growing demand in downstream market, the Bronchus Anatomical Model is forecast to a readjusted size of US\$ million by 2029 with a CAGR of % during review period.

The research report highlights the growth potential of the global Bronchus Anatomical Model market. Bronchus Anatomical Model are expected to show stable growth in the future market. However, product differentiation, reducing costs, and supply chain optimization remain crucial for the widespread adoption of Bronchus Anatomical Model. Market players need to invest in research and development, forge strategic partnerships, and align their offerings with evolving consumer preferences to capitalize on the immense opportunities presented by the Bronchus Anatomical Model market.

#### Key Features:

The report on Bronchus Anatomical Model market reflects various aspects and provide valuable insights into the industry.

Market Size and Growth: The research report provide an overview of the current size and growth of the Bronchus Anatomical Model market. It may include historical data, market segmentation by Type (e.g., Multicolor Type, Monochrome Type), and regional breakdowns.

Market Drivers and Challenges: The report can identify and analyse the factors driving the growth of the Bronchus Anatomical Model market, such as government regulations, environmental concerns, technological advancements, and changing consumer preferences. It can also highlight the challenges faced by the industry, including infrastructure limitations, range anxiety, and high upfront costs.

Competitive Landscape: The research report provides analysis of the competitive landscape within the Bronchus Anatomical Model market. It includes profiles of key players, their market share, strategies, and product offerings. The report can also highlight emerging players and their potential impact on the market.



Technological Developments: The research report can delve into the latest technological developments in the Bronchus Anatomical Model industry. This include advancements in Bronchus Anatomical Model technology, Bronchus Anatomical Model new entrants, Bronchus Anatomical Model new investment, and other innovations that are shaping the future of Bronchus Anatomical Model.

Downstream Procumbent Preference: The report can shed light on customer procumbent behaviour and adoption trends in the Bronchus Anatomical Model market. It includes factors influencing customer 'purchasing decisions, preferences for Bronchus Anatomical Model product.

Government Policies and Incentives: The research report analyse the impact of government policies and incentives on the Bronchus Anatomical Model market. This may include an assessment of regulatory frameworks, subsidies, tax incentives, and other measures aimed at promoting Bronchus Anatomical Model market. The report also evaluates the effectiveness of these policies in driving market growth.

Environmental Impact and Sustainability: The research report assess the environmental impact and sustainability aspects of the Bronchus Anatomical Model market.

Market Forecasts and Future Outlook: Based on the analysis conducted, the research report provide market forecasts and outlook for the Bronchus Anatomical Model industry. This includes projections of market size, growth rates, regional trends, and predictions on technological advancements and policy developments.

Recommendations and Opportunities: The report conclude with recommendations for industry stakeholders, policymakers, and investors. It highlights potential opportunities for market players to capitalize on emerging trends, overcome challenges, and contribute to the growth and development of the Bronchus Anatomical Model market.

#### Market Segmentation:

Bronchus Anatomical Model market is split by Type and by Application. For the period 2018-2029, the growth among segments provides accurate calculations and forecasts for consumption value by Type, and by Application in terms of volume and value.

Segmentation by type

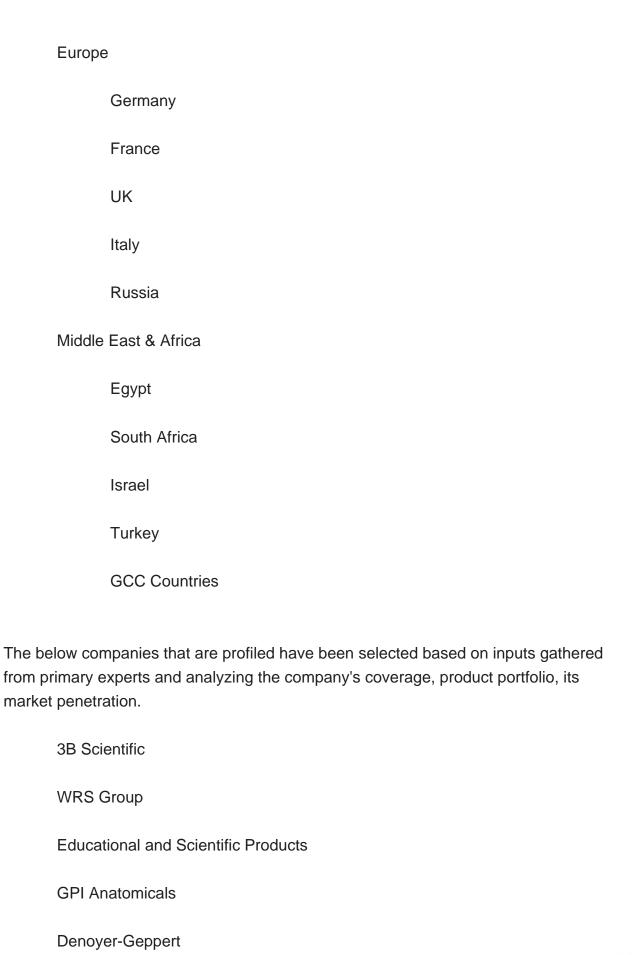
Multicolor Type



# Monochrome Type Segmentation by application **Anatomical Study Medical Education** Others This report also splits the market by region: Americas **United States** Canada Mexico Brazil **APAC** China Japan Korea Southeast Asia India

Australia







Coburger Lehrmittelanstalt **Rudiger Anatomy** Apple BioMedical **BONE 3D** Trando 3D Medical Technology Preclinic Medtech Zhengzhou MeiWo Science & Technology Anhui Yu'an Teaching Instrument Key Questions Addressed in this Report What is the 10-year outlook for the global Bronchus Anatomical Model market? What factors are driving Bronchus Anatomical Model market growth, globally and by region? Which technologies are poised for the fastest growth by market and region?

How do Bronchus Anatomical Model market opportunities vary by end market size?

How does Bronchus Anatomical Model break out type, application?



## **List Of Tables**

#### LIST OF TABLES

- Table 1. Bronchus Anatomical Model Annual Sales CAGR by Geographic Region (2018, 2022 & 2029) & (\$ millions)
- Table 2. Bronchus Anatomical Model Annual Sales CAGR by Country/Region (2018, 2022 & 2029) & (\$ millions)
- Table 3. Major Players of Multicolor Type
- Table 4. Major Players of Monochrome Type
- Table 5. Global Bronchus Anatomical Model Sales by Type (2018-2023) & (K Units)
- Table 6. Global Bronchus Anatomical Model Sales Market Share by Type (2018-2023)
- Table 7. Global Bronchus Anatomical Model Revenue by Type (2018-2023) & (\$ million)
- Table 8. Global Bronchus Anatomical Model Revenue Market Share by Type (2018-2023)
- Table 9. Global Bronchus Anatomical Model Sale Price by Type (2018-2023) & (US\$/Unit)
- Table 10. Global Bronchus Anatomical Model Sales by Application (2018-2023) & (K Units)
- Table 11. Global Bronchus Anatomical Model Sales Market Share by Application (2018-2023)
- Table 12. Global Bronchus Anatomical Model Revenue by Application (2018-2023)
- Table 13. Global Bronchus Anatomical Model Revenue Market Share by Application (2018-2023)
- Table 14. Global Bronchus Anatomical Model Sale Price by Application (2018-2023) & (US\$/Unit)
- Table 15. Global Bronchus Anatomical Model Sales by Company (2018-2023) & (K Units)
- Table 16. Global Bronchus Anatomical Model Sales Market Share by Company (2018-2023)
- Table 17. Global Bronchus Anatomical Model Revenue by Company (2018-2023) (\$ Millions)
- Table 18. Global Bronchus Anatomical Model Revenue Market Share by Company (2018-2023)
- Table 19. Global Bronchus Anatomical Model Sale Price by Company (2018-2023) & (US\$/Unit)
- Table 20. Key Manufacturers Bronchus Anatomical Model Producing Area Distribution and Sales Area
- Table 21. Players Bronchus Anatomical Model Products Offered



- Table 22. Bronchus Anatomical Model Concentration Ratio (CR3, CR5 and CR10) & (2018-2023)
- Table 23. New Products and Potential Entrants
- Table 24. Mergers & Acquisitions, Expansion
- Table 25. Global Bronchus Anatomical Model Sales by Geographic Region (2018-2023) & (K Units)
- Table 26. Global Bronchus Anatomical Model Sales Market Share Geographic Region (2018-2023)
- Table 27. Global Bronchus Anatomical Model Revenue by Geographic Region (2018-2023) & (\$ millions)
- Table 28. Global Bronchus Anatomical Model Revenue Market Share by Geographic Region (2018-2023)
- Table 29. Global Bronchus Anatomical Model Sales by Country/Region (2018-2023) & (K Units)
- Table 30. Global Bronchus Anatomical Model Sales Market Share by Country/Region (2018-2023)
- Table 31. Global Bronchus Anatomical Model Revenue by Country/Region (2018-2023) & (\$ millions)
- Table 32. Global Bronchus Anatomical Model Revenue Market Share by Country/Region (2018-2023)
- Table 33. Americas Bronchus Anatomical Model Sales by Country (2018-2023) & (K Units)
- Table 34. Americas Bronchus Anatomical Model Sales Market Share by Country (2018-2023)
- Table 35. Americas Bronchus Anatomical Model Revenue by Country (2018-2023) & (\$ Millions)
- Table 36. Americas Bronchus Anatomical Model Revenue Market Share by Country (2018-2023)
- Table 37. Americas Bronchus Anatomical Model Sales by Type (2018-2023) & (K Units)
- Table 38. Americas Bronchus Anatomical Model Sales by Application (2018-2023) & (K Units)
- Table 39. APAC Bronchus Anatomical Model Sales by Region (2018-2023) & (K Units)
- Table 40. APAC Bronchus Anatomical Model Sales Market Share by Region (2018-2023)
- Table 41. APAC Bronchus Anatomical Model Revenue by Region (2018-2023) & (\$ Millions)
- Table 42. APAC Bronchus Anatomical Model Revenue Market Share by Region (2018-2023)
- Table 43. APAC Bronchus Anatomical Model Sales by Type (2018-2023) & (K Units)



- Table 44. APAC Bronchus Anatomical Model Sales by Application (2018-2023) & (K Units)
- Table 45. Europe Bronchus Anatomical Model Sales by Country (2018-2023) & (K Units)
- Table 46. Europe Bronchus Anatomical Model Sales Market Share by Country (2018-2023)
- Table 47. Europe Bronchus Anatomical Model Revenue by Country (2018-2023) & (\$ Millions)
- Table 48. Europe Bronchus Anatomical Model Revenue Market Share by Country (2018-2023)
- Table 49. Europe Bronchus Anatomical Model Sales by Type (2018-2023) & (K Units)
- Table 50. Europe Bronchus Anatomical Model Sales by Application (2018-2023) & (K Units)
- Table 51. Middle East & Africa Bronchus Anatomical Model Sales by Country (2018-2023) & (K Units)
- Table 52. Middle East & Africa Bronchus Anatomical Model Sales Market Share by Country (2018-2023)
- Table 53. Middle East & Africa Bronchus Anatomical Model Revenue by Country (2018-2023) & (\$ Millions)
- Table 54. Middle East & Africa Bronchus Anatomical Model Revenue Market Share by Country (2018-2023)
- Table 55. Middle East & Africa Bronchus Anatomical Model Sales by Type (2018-2023) & (K Units)
- Table 56. Middle East & Africa Bronchus Anatomical Model Sales by Application (2018-2023) & (K Units)
- Table 57. Key Market Drivers & Growth Opportunities of Bronchus Anatomical Model
- Table 58. Key Market Challenges & Risks of Bronchus Anatomical Model
- Table 59. Key Industry Trends of Bronchus Anatomical Model
- Table 60. Bronchus Anatomical Model Raw Material
- Table 61. Key Suppliers of Raw Materials
- Table 62. Bronchus Anatomical Model Distributors List
- Table 63. Bronchus Anatomical Model Customer List
- Table 64. Global Bronchus Anatomical Model Sales Forecast by Region (2024-2029) & (K Units)
- Table 65. Global Bronchus Anatomical Model Revenue Forecast by Region (2024-2029) & (\$ millions)
- Table 66. Americas Bronchus Anatomical Model Sales Forecast by Country (2024-2029) & (K Units)
- Table 67. Americas Bronchus Anatomical Model Revenue Forecast by Country



(2024-2029) & (\$ millions)

Table 68. APAC Bronchus Anatomical Model Sales Forecast by Region (2024-2029) & (K Units)

Table 69. APAC Bronchus Anatomical Model Revenue Forecast by Region (2024-2029) & (\$ millions)

Table 70. Europe Bronchus Anatomical Model Sales Forecast by Country (2024-2029) & (K Units)

Table 71. Europe Bronchus Anatomical Model Revenue Forecast by Country (2024-2029) & (\$ millions)

Table 72. Middle East & Africa Bronchus Anatomical Model Sales Forecast by Country (2024-2029) & (K Units)

Table 73. Middle East & Africa Bronchus Anatomical Model Revenue Forecast by Country (2024-2029) & (\$ millions)

Table 74. Global Bronchus Anatomical Model Sales Forecast by Type (2024-2029) & (K Units)

Table 75. Global Bronchus Anatomical Model Revenue Forecast by Type (2024-2029) & (\$ Millions)

Table 76. Global Bronchus Anatomical Model Sales Forecast by Application (2024-2029) & (K Units)

Table 77. Global Bronchus Anatomical Model Revenue Forecast by Application (2024-2029) & (\$ Millions)

Table 78. 3B Scientific Basic Information, Bronchus Anatomical Model Manufacturing Base, Sales Area and Its Competitors

Table 79. 3B Scientific Bronchus Anatomical Model Product Portfolios and Specifications

Table 80. 3B Scientific Bronchus Anatomical Model Sales (K Units), Revenue (\$ Million), Price (US\$/Unit) and Gross Margin (2018-2023)

Table 81. 3B Scientific Main Business

Table 82. 3B Scientific Latest Developments

Table 83. WRS Group Basic Information, Bronchus Anatomical Model Manufacturing Base, Sales Area and Its Competitors

Table 84. WRS Group Bronchus Anatomical Model Product Portfolios and Specifications

Table 85. WRS Group Bronchus Anatomical Model Sales (K Units), Revenue (\$ Million), Price (US\$/Unit) and Gross Margin (2018-2023)

Table 86. WRS Group Main Business

Table 87. WRS Group Latest Developments

Table 88. Educational and Scientific Products Basic Information, Bronchus Anatomical Model Manufacturing Base, Sales Area and Its Competitors



Table 89. Educational and Scientific Products Bronchus Anatomical Model Product Portfolios and Specifications

Table 90. Educational and Scientific Products Bronchus Anatomical Model Sales (K

Units), Revenue (\$ Million), Price (US\$/Unit) and Gross Margin (2018-2023)

Table 91. Educational and Scientific Products Main Business

Table 92. Educational and Scientific Products Latest Developments

Table 93. GPI Anatomicals Basic Information, Bronchus Anatomical Model

Manufacturing Base, Sales Area and Its Competitors

Table 94. GPI Anatomicals Bronchus Anatomical Model Product Portfolios and Specifications

Table 95. GPI Anatomicals Bronchus Anatomical Model Sales (K Units), Revenue (\$ Million), Price (US\$/Unit) and Gross Margin (2018-2023)

Table 96. GPI Anatomicals Main Business

Table 97. GPI Anatomicals Latest Developments

Table 98. Denoyer-Geppert Basic Information, Bronchus Anatomical Model

Manufacturing Base, Sales Area and Its Competitors

Table 99. Denoyer-Geppert Bronchus Anatomical Model Product Portfolios and Specifications

Table 100. Denoyer-Geppert Bronchus Anatomical Model Sales (K Units), Revenue (\$ Million), Price (US\$/Unit) and Gross Margin (2018-2023)

Table 101. Denoyer-Geppert Main Business

Table 102. Denoyer-Geppert Latest Developments

Table 103. Coburger Lehrmittelanstalt Basic Information, Bronchus Anatomical Model Manufacturing Base, Sales Area and Its Competitors

Table 104. Coburger Lehrmittelanstalt Bronchus Anatomical Model Product Portfolios and Specifications

Table 105. Coburger Lehrmittelanstalt Bronchus Anatomical Model Sales (K Units),

Revenue (\$ Million), Price (US\$/Unit) and Gross Margin (2018-2023)

Table 106. Coburger Lehrmittelanstalt Main Business

Table 107. Coburger Lehrmittelanstalt Latest Developments

Table 108. Rudiger Anatomy Basic Information, Bronchus Anatomical Model

Manufacturing Base, Sales Area and Its Competitors

Table 109. Rudiger Anatomy Bronchus Anatomical Model Product Portfolios and Specifications

Table 110. Rudiger Anatomy Bronchus Anatomical Model Sales (K Units), Revenue (\$ Million), Price (US\$/Unit) and Cross Margin (2018, 2022)

Million), Price (US\$/Unit) and Gross Margin (2018-2023)

Table 111. Rudiger Anatomy Main Business

Table 112. Rudiger Anatomy Latest Developments

Table 113. Apple BioMedical Basic Information, Bronchus Anatomical Model



Manufacturing Base, Sales Area and Its Competitors

Table 114. Apple BioMedical Bronchus Anatomical Model Product Portfolios and Specifications

Table 115. Apple BioMedical Bronchus Anatomical Model Sales (K Units), Revenue (\$ Million), Price (US\$/Unit) and Gross Margin (2018-2023)

Table 116. Apple BioMedical Main Business

Table 117. Apple BioMedical Latest Developments

Table 118. BONE 3D Basic Information, Bronchus Anatomical Model Manufacturing

Base, Sales Area and Its Competitors

Table 119. BONE 3D Bronchus Anatomical Model Product Portfolios and Specifications

Table 120. BONE 3D Bronchus Anatomical Model Sales (K Units), Revenue (\$ Million),

Price (US\$/Unit) and Gross Margin (2018-2023)

Table 121. BONE 3D Main Business

Table 122. BONE 3D Latest Developments

Table 123. Trando 3D Medical Technology Basic Information, Bronchus Anatomical

Model Manufacturing Base, Sales Area and Its Competitors

Table 124. Trando 3D Medical Technology Bronchus Anatomical Model Product Portfolios and Specifications

Table 125. Trando 3D Medical Technology Bronchus Anatomical Model Sales (K Units),

Revenue (\$ Million), Price (US\$/Unit) and Gross Margin (2018-2023)

Table 126. Trando 3D Medical Technology Main Business

Table 127. Trando 3D Medical Technology Latest Developments

Table 128. Preclinic Medtech Basic Information, Bronchus Anatomical Model

Manufacturing Base, Sales Area and Its Competitors

Table 129. Preclinic Medtech Bronchus Anatomical Model Product Portfolios and Specifications

Table 130. Preclinic Medtech Bronchus Anatomical Model Sales (K Units), Revenue (\$

Million), Price (US\$/Unit) and Gross Margin (2018-2023)

Table 131. Preclinic Medtech Main Business

Table 132. Preclinic Medtech Latest Developments

Table 133. Zhengzhou MeiWo Science & Technology Basic Information, Bronchus

Anatomical Model Manufacturing Base, Sales Area and Its Competitors

Table 134. Zhengzhou MeiWo Science & Technology Bronchus Anatomical Model Product Portfolios and Specifications

Table 135. Zhengzhou MeiWo Science & Technology Bronchus Anatomical Model

Sales (K Units), Revenue (\$ Million), Price (US\$/Unit) and Gross Margin (2018-2023)

Table 136. Zhengzhou MeiWo Science & Technology Main Business

Table 137. Zhengzhou MeiWo Science & Technology Latest Developments

Table 138. Anhui Yu'an Teaching Instrument Basic Information, Bronchus Anatomical



Model Manufacturing Base, Sales Area and Its Competitors

Table 139. Anhui Yu'an Teaching Instrument Bronchus Anatomical Model Product Portfolios and Specifications

Table 140. Anhui Yu'an Teaching Instrument Bronchus Anatomical Model Sales (K Units), Revenue (\$ Million), Price (US\$/Unit) and Gross Margin (2018-2023)

Table 141. Anhui Yu'an Teaching Instrument Main Business

Table 142. Anhui Yu'an Teaching Instrument Latest Developments



## **List Of Figures**

#### **LIST OF FIGURES**

- Figure 1. Picture of Bronchus Anatomical Model
- Figure 2. Bronchus Anatomical Model Report Years Considered
- Figure 3. Research Objectives
- Figure 4. Research Methodology
- Figure 5. Research Process and Data Source
- Figure 6. Global Bronchus Anatomical Model Sales Growth Rate 2018-2029 (K Units)
- Figure 7. Global Bronchus Anatomical Model Revenue Growth Rate 2018-2029 (\$ Millions)
- Figure 8. Bronchus Anatomical Model Sales by Region (2018, 2022 & 2029) & (\$ Millions)
- Figure 9. Product Picture of Multicolor Type
- Figure 10. Product Picture of Monochrome Type
- Figure 11. Global Bronchus Anatomical Model Sales Market Share by Type in 2022
- Figure 12. Global Bronchus Anatomical Model Revenue Market Share by Type (2018-2023)
- Figure 13. Bronchus Anatomical Model Consumed in Anatomical Study
- Figure 14. Global Bronchus Anatomical Model Market: Anatomical Study (2018-2023) & (K Units)
- Figure 15. Bronchus Anatomical Model Consumed in Medical Education
- Figure 16. Global Bronchus Anatomical Model Market: Medical Education (2018-2023) & (K Units)
- Figure 17. Bronchus Anatomical Model Consumed in Others
- Figure 18. Global Bronchus Anatomical Model Market: Others (2018-2023) & (K Units)
- Figure 19. Global Bronchus Anatomical Model Sales Market Share by Application (2022)
- Figure 20. Global Bronchus Anatomical Model Revenue Market Share by Application in 2022
- Figure 21. Bronchus Anatomical Model Sales Market by Company in 2022 (K Units)
- Figure 22. Global Bronchus Anatomical Model Sales Market Share by Company in 2022
- Figure 23. Bronchus Anatomical Model Revenue Market by Company in 2022 (\$ Million)
- Figure 24. Global Bronchus Anatomical Model Revenue Market Share by Company in 2022
- Figure 25. Global Bronchus Anatomical Model Sales Market Share by Geographic Region (2018-2023)
- Figure 26. Global Bronchus Anatomical Model Revenue Market Share by Geographic



- Region in 2022
- Figure 27. Americas Bronchus Anatomical Model Sales 2018-2023 (K Units)
- Figure 28. Americas Bronchus Anatomical Model Revenue 2018-2023 (\$ Millions)
- Figure 29. APAC Bronchus Anatomical Model Sales 2018-2023 (K Units)
- Figure 30. APAC Bronchus Anatomical Model Revenue 2018-2023 (\$ Millions)
- Figure 31. Europe Bronchus Anatomical Model Sales 2018-2023 (K Units)
- Figure 32. Europe Bronchus Anatomical Model Revenue 2018-2023 (\$ Millions)
- Figure 33. Middle East & Africa Bronchus Anatomical Model Sales 2018-2023 (K Units)
- Figure 34. Middle East & Africa Bronchus Anatomical Model Revenue 2018-2023 (\$ Millions)
- Figure 35. Americas Bronchus Anatomical Model Sales Market Share by Country in 2022
- Figure 36. Americas Bronchus Anatomical Model Revenue Market Share by Country in 2022
- Figure 37. Americas Bronchus Anatomical Model Sales Market Share by Type (2018-2023)
- Figure 38. Americas Bronchus Anatomical Model Sales Market Share by Application (2018-2023)
- Figure 39. United States Bronchus Anatomical Model Revenue Growth 2018-2023 (\$ Millions)
- Figure 40. Canada Bronchus Anatomical Model Revenue Growth 2018-2023 (\$ Millions)
- Figure 41. Mexico Bronchus Anatomical Model Revenue Growth 2018-2023 (\$ Millions)
- Figure 42. Brazil Bronchus Anatomical Model Revenue Growth 2018-2023 (\$ Millions)
- Figure 43. APAC Bronchus Anatomical Model Sales Market Share by Region in 2022
- Figure 44. APAC Bronchus Anatomical Model Revenue Market Share by Regions in 2022
- Figure 45. APAC Bronchus Anatomical Model Sales Market Share by Type (2018-2023)
- Figure 46. APAC Bronchus Anatomical Model Sales Market Share by Application (2018-2023)
- Figure 47. China Bronchus Anatomical Model Revenue Growth 2018-2023 (\$ Millions)
- Figure 48. Japan Bronchus Anatomical Model Revenue Growth 2018-2023 (\$ Millions)
- Figure 49. South Korea Bronchus Anatomical Model Revenue Growth 2018-2023 (\$ Millions)
- Figure 50. Southeast Asia Bronchus Anatomical Model Revenue Growth 2018-2023 (\$ Millions)
- Figure 51. India Bronchus Anatomical Model Revenue Growth 2018-2023 (\$ Millions)
- Figure 52. Australia Bronchus Anatomical Model Revenue Growth 2018-2023 (\$ Millions)
- Figure 53. China Taiwan Bronchus Anatomical Model Revenue Growth 2018-2023 (\$



### Millions)

- Figure 54. Europe Bronchus Anatomical Model Sales Market Share by Country in 2022
- Figure 55. Europe Bronchus Anatomical Model Revenue Market Share by Country in 2022
- Figure 56. Europe Bronchus Anatomical Model Sales Market Share by Type (2018-2023)
- Figure 57. Europe Bronchus Anatomical Model Sales Market Share by Application (2018-2023)
- Figure 58. Germany Bronchus Anatomical Model Revenue Growth 2018-2023 (\$ Millions)
- Figure 59. France Bronchus Anatomical Model Revenue Growth 2018-2023 (\$ Millions)
- Figure 60. UK Bronchus Anatomical Model Revenue Growth 2018-2023 (\$ Millions)
- Figure 61. Italy Bronchus Anatomical Model Revenue Growth 2018-2023 (\$ Millions)
- Figure 62. Russia Bronchus Anatomical Model Revenue Growth 2018-2023 (\$ Millions)
- Figure 63. Middle East & Africa Bronchus Anatomical Model Sales Market Share by Country in 2022
- Figure 64. Middle East & Africa Bronchus Anatomical Model Revenue Market Share by Country in 2022
- Figure 65. Middle East & Africa Bronchus Anatomical Model Sales Market Share by Type (2018-2023)
- Figure 66. Middle East & Africa Bronchus Anatomical Model Sales Market Share by Application (2018-2023)
- Figure 67. Egypt Bronchus Anatomical Model Revenue Growth 2018-2023 (\$ Millions)
- Figure 68. South Africa Bronchus Anatomical Model Revenue Growth 2018-2023 (\$ Millions)
- Figure 69. Israel Bronchus Anatomical Model Revenue Growth 2018-2023 (\$ Millions)
- Figure 70. Turkey Bronchus Anatomical Model Revenue Growth 2018-2023 (\$ Millions)
- Figure 71. GCC Country Bronchus Anatomical Model Revenue Growth 2018-2023 (\$ Millions)
- Figure 72. Manufacturing Cost Structure Analysis of Bronchus Anatomical Model in 2022
- Figure 73. Manufacturing Process Analysis of Bronchus Anatomical Model
- Figure 74. Industry Chain Structure of Bronchus Anatomical Model
- Figure 75. Channels of Distribution
- Figure 76. Global Bronchus Anatomical Model Sales Market Forecast by Region (2024-2029)
- Figure 77. Global Bronchus Anatomical Model Revenue Market Share Forecast by Region (2024-2029)
- Figure 78. Global Bronchus Anatomical Model Sales Market Share Forecast by Type



(2024-2029)

Figure 79. Global Bronchus Anatomical Model Revenue Market Share Forecast by Type (2024-2029)

Figure 80. Global Bronchus Anatomical Model Sales Market Share Forecast by Application (2024-2029)

Figure 81. Global Bronchus Anatomical Model Revenue Market Share Forecast by Application (2024-2029)



#### I would like to order

Product name: Global Bronchus Anatomical Model Market Growth 2023-2029

Product link: <a href="https://marketpublishers.com/r/G4BC51445757EN.html">https://marketpublishers.com/r/G4BC51445757EN.html</a>

Price: US\$ 3,660.00 (Single User License / Electronic Delivery)

If you want to order Corporate License or Hard Copy, please, contact our Customer

Service:

info@marketpublishers.com

## **Payment**

To pay by Credit Card (Visa, MasterCard, American Express, PayPal), please, click button on product page <a href="https://marketpublishers.com/r/G4BC51445757EN.html">https://marketpublishers.com/r/G4BC51445757EN.html</a>

To pay by Wire Transfer, please, fill in your contact details in the form below:

First name:		
Last name:		
Email:		
Company:		
Address:		
City:		
Zip code:		
Country:		
Tel:		
Fax:		
Your message:		
	**All fields are required	
	Custumer signature	

Please, note that by ordering from marketpublishers.com you are agreeing to our Terms & Conditions at <a href="https://marketpublishers.com/docs/terms.html">https://marketpublishers.com/docs/terms.html</a>

To place an order via fax simply print this form, fill in the information below and fax the completed form to +44 20 7900 3970