

Global Bromine Specialty Chemicals Market Growth 2024-2030

https://marketpublishers.com/r/GBE1C1D8BB49EN.html

Date: June 2024

Pages: 144

Price: US\$ 3,660.00 (Single User License)

ID: GBE1C1D8BB49EN

Abstracts

The report requires updating with new data and is sent in 48 hours after order is placed.

Bromine specialty chemicals play an important role in industrial production and are commonly used in flame retardants, pesticides, pharmaceuticals, dyes and pigments, chemical synthesis, and fluorescent agents. Their unique chemical properties give them a key role in many products, however, care must be taken when using and handling to avoid possible effects on the environment and human health.

The global Bromine Specialty Chemicals market size is projected to grow from US\$ million in 2024 to US\$ million in 2030; it is expected to grow at a CAGR of %from 2024 to 2030.

LP Information, Inc. (LPI) 'newest research report, the "Bromine Specialty Chemicals Industry Forecast" looks at past sales and reviews total world Bromine Specialty Chemicals sales in 2023, providing a comprehensive analysis by region and market sector of projected Bromine Specialty Chemicals sales for 2024 through 2030. With Bromine Specialty Chemicals sales broken down by region, market sector and subsector, this report provides a detailed analysis in US\$ millions of the world Bromine Specialty Chemicals industry.

This Insight Report provides a comprehensive analysis of the global Bromine Specialty Chemicals landscape and highlights key trends related to product segmentation, company formation, revenue, and market share, latest development, and M&A activity. This report also analyzes the strategies of leading global companies with a focus on Bromine Specialty Chemicals portfolios and capabilities, market entry strategies, market positions, and geographic footprints, to better understand these firms' unique position



in an accelerating global Bromine Specialty Chemicals market.

This Insight Report evaluates the key market trends, drivers, and affecting factors shaping the global outlook for Bromine Specialty Chemicals and breaks down the forecast by Type, by Application, geography, and market size to highlight emerging pockets of opportunity. With a transparent methodology based on hundreds of bottom-up qualitative and quantitative market inputs, this study forecast offers a highly nuanced view of the current state and future trajectory in the global Bromine Specialty Chemicals.

United States market for Bromine Specialty Chemicals is estimated to increase from US\$ million in 2023 to US\$ million by 2030, at a CAGR of % from 2024 through 2030.

China market for Bromine Specialty Chemicals is estimated to increase from US\$ million in 2023 to US\$ million by 2030, at a CAGR of % from 2024 through 2030.

Europe market for Bromine Specialty Chemicals is estimated to increase from US\$ million in 2023 to US\$ million by 2030, at a CAGR of % from 2024 through 2030.

Global key Bromine Specialty Chemicals players cover Albemarle, LANXESS, ICL, Jordan Bromine Company (JBC), Tosoh, etc. In terms of revenue, the global two largest companies occupied for a share nearly

% in 2023.

This report presents a comprehensive overview, market shares, and growth opportunities of Bromine Specialty Chemicals market by product type, application, key manufacturers and key regions and countries.

Segmentation by Type:


Bromine

Bromine Derivatives

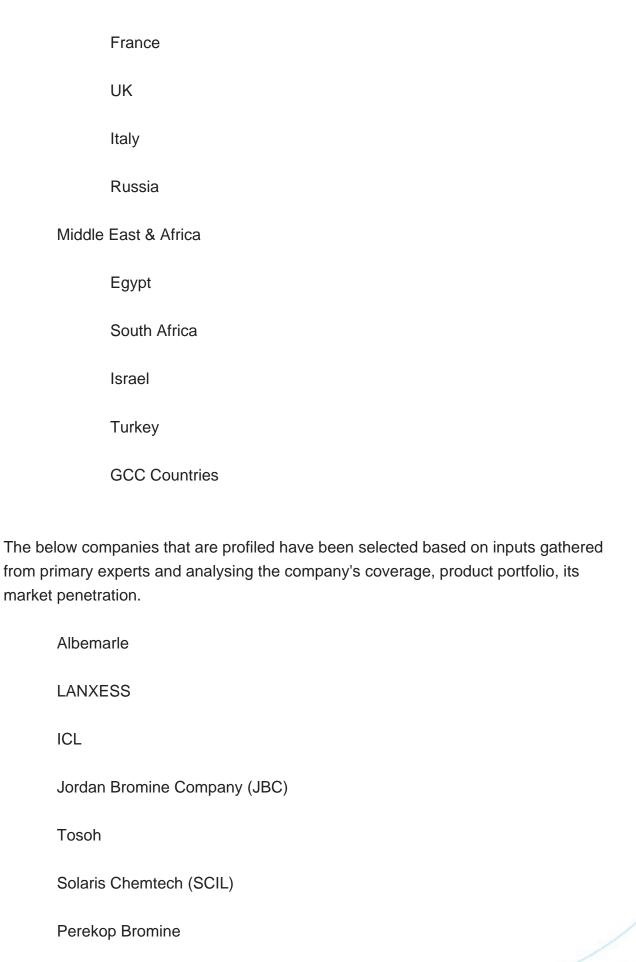
Segmentation by Application:

Chemical Synthesis

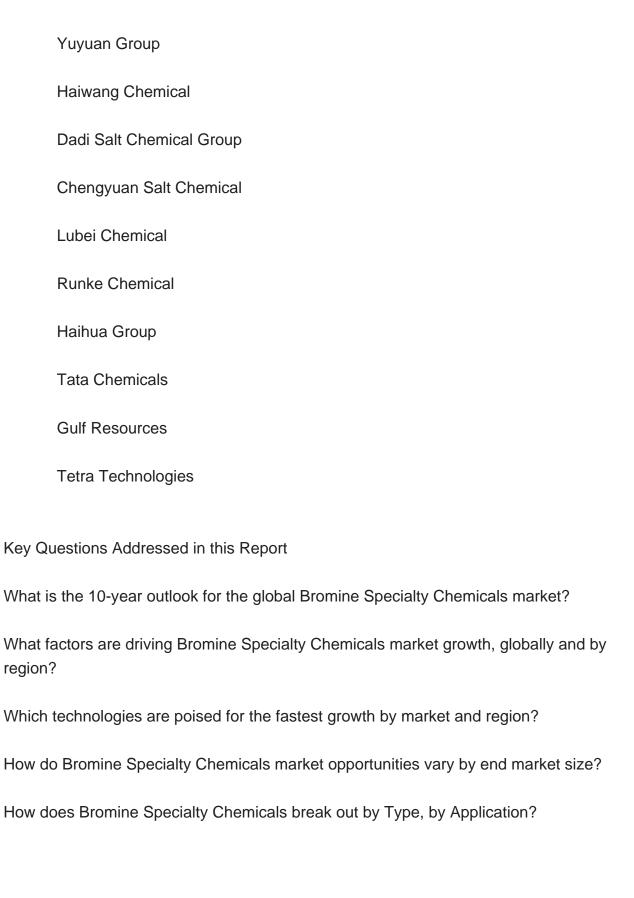














Contents

1 SCOPE OF THE REPORT

- 1.1 Market Introduction
- 1.2 Years Considered
- 1.3 Research Objectives
- 1.4 Market Research Methodology
- 1.5 Research Process and Data Source
- 1.6 Economic Indicators
- 1.7 Currency Considered
- 1.8 Market Estimation Caveats

2 EXECUTIVE SUMMARY

- 2.1 World Market Overview
 - 2.1.1 Global Bromine Specialty Chemicals Annual Sales 2019-2030
- 2.1.2 World Current & Future Analysis for Bromine Specialty Chemicals by Geographic Region, 2019, 2023 & 2030
- 2.1.3 World Current & Future Analysis for Bromine Specialty Chemicals by Country/Region, 2019, 2023 & 2030
- 2.2 Bromine Specialty Chemicals Segment by Type
 - 2.2.1 Bromine
 - 2.2.2 Bromine Derivatives
- 2.3 Bromine Specialty Chemicals Sales by Type
 - 2.3.1 Global Bromine Specialty Chemicals Sales Market Share by Type (2019-2024)
- 2.3.2 Global Bromine Specialty Chemicals Revenue and Market Share by Type (2019-2024)
- 2.3.3 Global Bromine Specialty Chemicals Sale Price by Type (2019-2024)
- 2.4 Bromine Specialty Chemicals Segment by Application
 - 2.4.1 Chemical Synthesis
 - 2.4.2 Flame Retardants
 - 2.4.3 Oilfield Drilling
 - 2.4.4 Pharmaceuticals
 - 2.4.5 Others
- 2.5 Bromine Specialty Chemicals Sales by Application
- 2.5.1 Global Bromine Specialty Chemicals Sale Market Share by Application (2019-2024)
- 2.5.2 Global Bromine Specialty Chemicals Revenue and Market Share by Application



(2019-2024)

2.5.3 Global Bromine Specialty Chemicals Sale Price by Application (2019-2024)

3 GLOBAL BY COMPANY

- 3.1 Global Bromine Specialty Chemicals Breakdown Data by Company
- 3.1.1 Global Bromine Specialty Chemicals Annual Sales by Company (2019-2024)
- 3.1.2 Global Bromine Specialty Chemicals Sales Market Share by Company (2019-2024)
- 3.2 Global Bromine Specialty Chemicals Annual Revenue by Company (2019-2024)
 - 3.2.1 Global Bromine Specialty Chemicals Revenue by Company (2019-2024)
- 3.2.2 Global Bromine Specialty Chemicals Revenue Market Share by Company (2019-2024)
- 3.3 Global Bromine Specialty Chemicals Sale Price by Company
- 3.4 Key Manufacturers Bromine Specialty Chemicals Producing Area Distribution, Sales Area, Product Type
 - 3.4.1 Key Manufacturers Bromine Specialty Chemicals Product Location Distribution
- 3.4.2 Players Bromine Specialty Chemicals Products Offered
- 3.5 Market Concentration Rate Analysis
 - 3.5.1 Competition Landscape Analysis
 - 3.5.2 Concentration Ratio (CR3, CR5 and CR10) & (2019-2024)
- 3.6 New Products and Potential Entrants
- 3.7 Market M&A Activity & Strategy

4 WORLD HISTORIC REVIEW FOR BROMINE SPECIALTY CHEMICALS BY GEOGRAPHIC REGION

- 4.1 World Historic Bromine Specialty Chemicals Market Size by Geographic Region (2019-2024)
- 4.1.1 Global Bromine Specialty Chemicals Annual Sales by Geographic Region (2019-2024)
- 4.1.2 Global Bromine Specialty Chemicals Annual Revenue by Geographic Region (2019-2024)
- 4.2 World Historic Bromine Specialty Chemicals Market Size by Country/Region (2019-2024)
- 4.2.1 Global Bromine Specialty Chemicals Annual Sales by Country/Region (2019-2024)
- 4.2.2 Global Bromine Specialty Chemicals Annual Revenue by Country/Region (2019-2024)



- 4.3 Americas Bromine Specialty Chemicals Sales Growth
- 4.4 APAC Bromine Specialty Chemicals Sales Growth
- 4.5 Europe Bromine Specialty Chemicals Sales Growth
- 4.6 Middle East & Africa Bromine Specialty Chemicals Sales Growth

5 AMERICAS

- 5.1 Americas Bromine Specialty Chemicals Sales by Country
 - 5.1.1 Americas Bromine Specialty Chemicals Sales by Country (2019-2024)
 - 5.1.2 Americas Bromine Specialty Chemicals Revenue by Country (2019-2024)
- 5.2 Americas Bromine Specialty Chemicals Sales by Type (2019-2024)
- 5.3 Americas Bromine Specialty Chemicals Sales by Application (2019-2024)
- 5.4 United States
- 5.5 Canada
- 5.6 Mexico
- 5.7 Brazil

6 APAC

- 6.1 APAC Bromine Specialty Chemicals Sales by Region
 - 6.1.1 APAC Bromine Specialty Chemicals Sales by Region (2019-2024)
 - 6.1.2 APAC Bromine Specialty Chemicals Revenue by Region (2019-2024)
- 6.2 APAC Bromine Specialty Chemicals Sales by Type (2019-2024)
- 6.3 APAC Bromine Specialty Chemicals Sales by Application (2019-2024)
- 6.4 China
- 6.5 Japan
- 6.6 South Korea
- 6.7 Southeast Asia
- 6.8 India
- 6.9 Australia
- 6.10 China Taiwan

7 EUROPE

- 7.1 Europe Bromine Specialty Chemicals by Country
 - 7.1.1 Europe Bromine Specialty Chemicals Sales by Country (2019-2024)
 - 7.1.2 Europe Bromine Specialty Chemicals Revenue by Country (2019-2024)
- 7.2 Europe Bromine Specialty Chemicals Sales by Type (2019-2024)
- 7.3 Europe Bromine Specialty Chemicals Sales by Application (2019-2024)



- 7.4 Germany
- 7.5 France
- 7.6 UK
- 7.7 Italy
- 7.8 Russia

8 MIDDLE EAST & AFRICA

- 8.1 Middle East & Africa Bromine Specialty Chemicals by Country
 - 8.1.1 Middle East & Africa Bromine Specialty Chemicals Sales by Country (2019-2024)
- 8.1.2 Middle East & Africa Bromine Specialty Chemicals Revenue by Country (2019-2024)
- 8.2 Middle East & Africa Bromine Specialty Chemicals Sales by Type (2019-2024)
- 8.3 Middle East & Africa Bromine Specialty Chemicals Sales by Application (2019-2024)
- 8.4 Egypt
- 8.5 South Africa
- 8.6 Israel
- 8.7 Turkey
- 8.8 GCC Countries

9 MARKET DRIVERS, CHALLENGES AND TRENDS

- 9.1 Market Drivers & Growth Opportunities
- 9.2 Market Challenges & Risks
- 9.3 Industry Trends

10 MANUFACTURING COST STRUCTURE ANALYSIS

- 10.1 Raw Material and Suppliers
- 10.2 Manufacturing Cost Structure Analysis of Bromine Specialty Chemicals
- 10.3 Manufacturing Process Analysis of Bromine Specialty Chemicals
- 10.4 Industry Chain Structure of Bromine Specialty Chemicals

11 MARKETING, DISTRIBUTORS AND CUSTOMER

- 11.1 Sales Channel
 - 11.1.1 Direct Channels
 - 11.1.2 Indirect Channels
- 11.2 Bromine Specialty Chemicals Distributors



11.3 Bromine Specialty Chemicals Customer

12 WORLD FORECAST REVIEW FOR BROMINE SPECIALTY CHEMICALS BY GEOGRAPHIC REGION

- 12.1 Global Bromine Specialty Chemicals Market Size Forecast by Region
 - 12.1.1 Global Bromine Specialty Chemicals Forecast by Region (2025-2030)
- 12.1.2 Global Bromine Specialty Chemicals Annual Revenue Forecast by Region (2025-2030)
- 12.2 Americas Forecast by Country (2025-2030)
- 12.3 APAC Forecast by Region (2025-2030)
- 12.4 Europe Forecast by Country (2025-2030)
- 12.5 Middle East & Africa Forecast by Country (2025-2030)
- 12.6 Global Bromine Specialty Chemicals Forecast by Type (2025-2030)
- 12.7 Global Bromine Specialty Chemicals Forecast by Application (2025-2030)

13 KEY PLAYERS ANALYSIS

- 13.1 Albemarle
 - 13.1.1 Albemarle Company Information
 - 13.1.2 Albemarle Bromine Specialty Chemicals Product Portfolios and Specifications
- 13.1.3 Albemarle Bromine Specialty Chemicals Sales, Revenue, Price and Gross Margin (2019-2024)
 - 13.1.4 Albemarle Main Business Overview
 - 13.1.5 Albemarle Latest Developments
- 13.2 LANXESS
 - 13.2.1 LANXESS Company Information
 - 13.2.2 LANXESS Bromine Specialty Chemicals Product Portfolios and Specifications
- 13.2.3 LANXESS Bromine Specialty Chemicals Sales, Revenue, Price and Gross Margin (2019-2024)
 - 13.2.4 LANXESS Main Business Overview
 - 13.2.5 LANXESS Latest Developments
- 13.3 ICL
 - 13.3.1 ICL Company Information
 - 13.3.2 ICL Bromine Specialty Chemicals Product Portfolios and Specifications
- 13.3.3 ICL Bromine Specialty Chemicals Sales, Revenue, Price and Gross Margin (2019-2024)
 - 13.3.4 ICL Main Business Overview
 - 13.3.5 ICL Latest Developments



- 13.4 Jordan Bromine Company (JBC)
 - 13.4.1 Jordan Bromine Company (JBC) Company Information
- 13.4.2 Jordan Bromine Company (JBC) Bromine Specialty Chemicals Product

Portfolios and Specifications

- 13.4.3 Jordan Bromine Company (JBC) Bromine Specialty Chemicals Sales, Revenue, Price and Gross Margin (2019-2024)
 - 13.4.4 Jordan Bromine Company (JBC) Main Business Overview
 - 13.4.5 Jordan Bromine Company (JBC) Latest Developments
- 13.5 Tosoh
 - 13.5.1 Tosoh Company Information
 - 13.5.2 Tosoh Bromine Specialty Chemicals Product Portfolios and Specifications
- 13.5.3 Tosoh Bromine Specialty Chemicals Sales, Revenue, Price and Gross Margin (2019-2024)
 - 13.5.4 Tosoh Main Business Overview
 - 13.5.5 Tosoh Latest Developments
- 13.6 Solaris Chemtech (SCIL)
 - 13.6.1 Solaris Chemtech (SCIL) Company Information
- 13.6.2 Solaris Chemtech (SCIL) Bromine Specialty Chemicals Product Portfolios and Specifications
- 13.6.3 Solaris Chemtech (SCIL) Bromine Specialty Chemicals Sales, Revenue, Price and Gross Margin (2019-2024)
 - 13.6.4 Solaris Chemtech (SCIL) Main Business Overview
 - 13.6.5 Solaris Chemtech (SCIL) Latest Developments
- 13.7 Perekop Bromine
 - 13.7.1 Perekop Bromine Company Information
- 13.7.2 Perekop Bromine Bromine Specialty Chemicals Product Portfolios and Specifications
- 13.7.3 Perekop Bromine Bromine Specialty Chemicals Sales, Revenue, Price and Gross Margin (2019-2024)
 - 13.7.4 Perekop Bromine Main Business Overview
 - 13.7.5 Perekop Bromine Latest Developments
- 13.8 Yuyuan Group
 - 13.8.1 Yuyuan Group Company Information
- 13.8.2 Yuyuan Group Bromine Specialty Chemicals Product Portfolios and Specifications
- 13.8.3 Yuyuan Group Bromine Specialty Chemicals Sales, Revenue, Price and Gross Margin (2019-2024)
 - 13.8.4 Yuyuan Group Main Business Overview
 - 13.8.5 Yuyuan Group Latest Developments



- 13.9 Haiwang Chemical
 - 13.9.1 Haiwang Chemical Company Information
- 13.9.2 Haiwang Chemical Bromine Specialty Chemicals Product Portfolios and Specifications
- 13.9.3 Haiwang Chemical Bromine Specialty Chemicals Sales, Revenue, Price and Gross Margin (2019-2024)
 - 13.9.4 Haiwang Chemical Main Business Overview
 - 13.9.5 Haiwang Chemical Latest Developments
- 13.10 Dadi Salt Chemical Group
 - 13.10.1 Dadi Salt Chemical Group Company Information
- 13.10.2 Dadi Salt Chemical Group Bromine Specialty Chemicals Product Portfolios and Specifications
- 13.10.3 Dadi Salt Chemical Group Bromine Specialty Chemicals Sales, Revenue, Price and Gross Margin (2019-2024)
 - 13.10.4 Dadi Salt Chemical Group Main Business Overview
 - 13.10.5 Dadi Salt Chemical Group Latest Developments
- 13.11 Chengyuan Salt Chemical
- 13.11.1 Chengyuan Salt Chemical Company Information
- 13.11.2 Chengyuan Salt Chemical Bromine Specialty Chemicals Product Portfolios and Specifications
- 13.11.3 Chengyuan Salt Chemical Bromine Specialty Chemicals Sales, Revenue, Price and Gross Margin (2019-2024)
 - 13.11.4 Chengyuan Salt Chemical Main Business Overview
 - 13.11.5 Chengyuan Salt Chemical Latest Developments
- 13.12 Lubei Chemical
 - 13.12.1 Lubei Chemical Company Information
- 13.12.2 Lubei Chemical Bromine Specialty Chemicals Product Portfolios and Specifications
- 13.12.3 Lubei Chemical Bromine Specialty Chemicals Sales, Revenue, Price and Gross Margin (2019-2024)
 - 13.12.4 Lubei Chemical Main Business Overview
 - 13.12.5 Lubei Chemical Latest Developments
- 13.13 Runke Chemical
 - 13.13.1 Runke Chemical Company Information
- 13.13.2 Runke Chemical Bromine Specialty Chemicals Product Portfolios and Specifications
- 13.13.3 Runke Chemical Bromine Specialty Chemicals Sales, Revenue, Price and Gross Margin (2019-2024)
 - 13.13.4 Runke Chemical Main Business Overview



- 13.13.5 Runke Chemical Latest Developments
- 13.14 Haihua Group
- 13.14.1 Haihua Group Company Information
- 13.14.2 Haihua Group Bromine Specialty Chemicals Product Portfolios and Specifications
- 13.14.3 Haihua Group Bromine Specialty Chemicals Sales, Revenue, Price and Gross Margin (2019-2024)
 - 13.14.4 Haihua Group Main Business Overview
 - 13.14.5 Haihua Group Latest Developments
- 13.15 Tata Chemicals
- 13.15.1 Tata Chemicals Company Information
- 13.15.2 Tata Chemicals Bromine Specialty Chemicals Product Portfolios and Specifications
- 13.15.3 Tata Chemicals Bromine Specialty Chemicals Sales, Revenue, Price and Gross Margin (2019-2024)
 - 13.15.4 Tata Chemicals Main Business Overview
 - 13.15.5 Tata Chemicals Latest Developments
- 13.16 Gulf Resources
 - 13.16.1 Gulf Resources Company Information
- 13.16.2 Gulf Resources Bromine Specialty Chemicals Product Portfolios and Specifications
- 13.16.3 Gulf Resources Bromine Specialty Chemicals Sales, Revenue, Price and Gross Margin (2019-2024)
 - 13.16.4 Gulf Resources Main Business Overview
 - 13.16.5 Gulf Resources Latest Developments
- 13.17 Tetra Technologies
 - 13.17.1 Tetra Technologies Company Information
- 13.17.2 Tetra Technologies Bromine Specialty Chemicals Product Portfolios and Specifications
- 13.17.3 Tetra Technologies Bromine Specialty Chemicals Sales, Revenue, Price and Gross Margin (2019-2024)
 - 13.17.4 Tetra Technologies Main Business Overview
 - 13.17.5 Tetra Technologies Latest Developments

14 RESEARCH FINDINGS AND CONCLUSION



List Of Tables

LIST OF TABLES

- Table 1. Bromine Specialty Chemicals Annual Sales CAGR by Geographic Region (2019, 2023 & 2030) & (\$ millions)
- Table 2. Bromine Specialty Chemicals Annual Sales CAGR by Country/Region (2019, 2023 & 2030) & (\$ millions)
- Table 3. Major Players of Bromine
- Table 4. Major Players of Bromine Derivatives
- Table 5. Global Bromine Specialty Chemicals Sales by Type (2019-2024) & (Tons)
- Table 6. Global Bromine Specialty Chemicals Sales Market Share by Type (2019-2024)
- Table 7. Global Bromine Specialty Chemicals Revenue by Type (2019-2024) & (\$ million)
- Table 8. Global Bromine Specialty Chemicals Revenue Market Share by Type (2019-2024)
- Table 9. Global Bromine Specialty Chemicals Sale Price by Type (2019-2024) & (US\$/Ton)
- Table 10. Global Bromine Specialty Chemicals Sale by Application (2019-2024) & (Tons)
- Table 11. Global Bromine Specialty Chemicals Sale Market Share by Application (2019-2024)
- Table 12. Global Bromine Specialty Chemicals Revenue by Application (2019-2024) & (\$ million)
- Table 13. Global Bromine Specialty Chemicals Revenue Market Share by Application (2019-2024)
- Table 14. Global Bromine Specialty Chemicals Sale Price by Application (2019-2024) & (US\$/Ton)
- Table 15. Global Bromine Specialty Chemicals Sales by Company (2019-2024) & (Tons)
- Table 16. Global Bromine Specialty Chemicals Sales Market Share by Company (2019-2024)
- Table 17. Global Bromine Specialty Chemicals Revenue by Company (2019-2024) & (\$ millions)
- Table 18. Global Bromine Specialty Chemicals Revenue Market Share by Company (2019-2024)
- Table 19. Global Bromine Specialty Chemicals Sale Price by Company (2019-2024) & (US\$/Ton)
- Table 20. Key Manufacturers Bromine Specialty Chemicals Producing Area Distribution



and Sales Area

Table 21. Players Bromine Specialty Chemicals Products Offered

Table 22. Bromine Specialty Chemicals Concentration Ratio (CR3, CR5 and CR10) & (2019-2024)

Table 23. New Products and Potential Entrants

Table 24. Market M&A Activity & Strategy

Table 25. Global Bromine Specialty Chemicals Sales by Geographic Region (2019-2024) & (Tons)

Table 26. Global Bromine Specialty Chemicals Sales Market Share Geographic Region (2019-2024)

Table 27. Global Bromine Specialty Chemicals Revenue by Geographic Region (2019-2024) & (\$ millions)

Table 28. Global Bromine Specialty Chemicals Revenue Market Share by Geographic Region (2019-2024)

Table 29. Global Bromine Specialty Chemicals Sales by Country/Region (2019-2024) & (Tons)

Table 30. Global Bromine Specialty Chemicals Sales Market Share by Country/Region (2019-2024)

Table 31. Global Bromine Specialty Chemicals Revenue by Country/Region (2019-2024) & (\$ millions)

Table 32. Global Bromine Specialty Chemicals Revenue Market Share by Country/Region (2019-2024)

Table 33. Americas Bromine Specialty Chemicals Sales by Country (2019-2024) & (Tons)

Table 34. Americas Bromine Specialty Chemicals Sales Market Share by Country (2019-2024)

Table 35. Americas Bromine Specialty Chemicals Revenue by Country (2019-2024) & (\$ millions)

Table 36. Americas Bromine Specialty Chemicals Sales by Type (2019-2024) & (Tons)

Table 37. Americas Bromine Specialty Chemicals Sales by Application (2019-2024) & (Tons)

Table 38. APAC Bromine Specialty Chemicals Sales by Region (2019-2024) & (Tons)

Table 39. APAC Bromine Specialty Chemicals Sales Market Share by Region (2019-2024)

Table 40. APAC Bromine Specialty Chemicals Revenue by Region (2019-2024) & (\$ millions)

Table 41. APAC Bromine Specialty Chemicals Sales by Type (2019-2024) & (Tons)

Table 42. APAC Bromine Specialty Chemicals Sales by Application (2019-2024) & (Tons)



- Table 43. Europe Bromine Specialty Chemicals Sales by Country (2019-2024) & (Tons)
- Table 44. Europe Bromine Specialty Chemicals Revenue by Country (2019-2024) & (\$ millions)
- Table 45. Europe Bromine Specialty Chemicals Sales by Type (2019-2024) & (Tons)
- Table 46. Europe Bromine Specialty Chemicals Sales by Application (2019-2024) & (Tons)
- Table 47. Middle East & Africa Bromine Specialty Chemicals Sales by Country (2019-2024) & (Tons)
- Table 48. Middle East & Africa Bromine Specialty Chemicals Revenue Market Share by Country (2019-2024)
- Table 49. Middle East & Africa Bromine Specialty Chemicals Sales by Type (2019-2024) & (Tons)
- Table 50. Middle East & Africa Bromine Specialty Chemicals Sales by Application (2019-2024) & (Tons)
- Table 51. Key Market Drivers & Growth Opportunities of Bromine Specialty Chemicals
- Table 52. Key Market Challenges & Risks of Bromine Specialty Chemicals
- Table 53. Key Industry Trends of Bromine Specialty Chemicals
- Table 54. Bromine Specialty Chemicals Raw Material
- Table 55. Key Suppliers of Raw Materials
- Table 56. Bromine Specialty Chemicals Distributors List
- Table 57. Bromine Specialty Chemicals Customer List
- Table 58. Global Bromine Specialty Chemicals Sales Forecast by Region (2025-2030) & (Tons)
- Table 59. Global Bromine Specialty Chemicals Revenue Forecast by Region (2025-2030) & (\$ millions)
- Table 60. Americas Bromine Specialty Chemicals Sales Forecast by Country (2025-2030) & (Tons)
- Table 61. Americas Bromine Specialty Chemicals Annual Revenue Forecast by Country (2025-2030) & (\$ millions)
- Table 62. APAC Bromine Specialty Chemicals Sales Forecast by Region (2025-2030) & (Tons)
- Table 63. APAC Bromine Specialty Chemicals Annual Revenue Forecast by Region (2025-2030) & (\$ millions)
- Table 64. Europe Bromine Specialty Chemicals Sales Forecast by Country (2025-2030) & (Tons)
- Table 65. Europe Bromine Specialty Chemicals Revenue Forecast by Country (2025-2030) & (\$ millions)
- Table 66. Middle East & Africa Bromine Specialty Chemicals Sales Forecast by Country (2025-2030) & (Tons)



Table 67. Middle East & Africa Bromine Specialty Chemicals Revenue Forecast by Country (2025-2030) & (\$ millions)

Table 68. Global Bromine Specialty Chemicals Sales Forecast by Type (2025-2030) & (Tons)

Table 69. Global Bromine Specialty Chemicals Revenue Forecast by Type (2025-2030) & (\$ millions)

Table 70. Global Bromine Specialty Chemicals Sales Forecast by Application (2025-2030) & (Tons)

Table 71. Global Bromine Specialty Chemicals Revenue Forecast by Application (2025-2030) & (\$ millions)

Table 72. Albemarle Basic Information, Bromine Specialty Chemicals Manufacturing Base, Sales Area and Its Competitors

Table 73. Albemarle Bromine Specialty Chemicals Product Portfolios and Specifications

Table 74. Albemarle Bromine Specialty Chemicals Sales (Tons), Revenue (\$ Million),

Price (US\$/Ton) and Gross Margin (2019-2024)

Table 75. Albemarle Main Business

Table 76. Albemarle Latest Developments

Table 77. LANXESS Basic Information, Bromine Specialty Chemicals Manufacturing Base, Sales Area and Its Competitors

Table 78. LANXESS Bromine Specialty Chemicals Product Portfolios and Specifications

Table 79. LANXESS Bromine Specialty Chemicals Sales (Tons), Revenue (\$ Million),

Price (US\$/Ton) and Gross Margin (2019-2024)

Table 80. LANXESS Main Business

Table 81. LANXESS Latest Developments

Table 82. ICL Basic Information, Bromine Specialty Chemicals Manufacturing Base, Sales Area and Its Competitors

Table 83. ICL Bromine Specialty Chemicals Product Portfolios and Specifications

Table 84. ICL Bromine Specialty Chemicals Sales (Tons), Revenue (\$ Million), Price (US\$/Ton) and Gross Margin (2019-2024)

Table 85. ICL Main Business

Table 86. ICL Latest Developments

Table 87. Jordan Bromine Company (JBC) Basic Information, Bromine Specialty

Chemicals Manufacturing Base, Sales Area and Its Competitors

Table 88. Jordan Bromine Company (JBC) Bromine Specialty Chemicals Product Portfolios and Specifications

Table 89. Jordan Bromine Company (JBC) Bromine Specialty Chemicals Sales (Tons),

Revenue (\$ Million), Price (US\$/Ton) and Gross Margin (2019-2024)

Table 90. Jordan Bromine Company (JBC) Main Business

Table 91. Jordan Bromine Company (JBC) Latest Developments



Table 92. Tosoh Basic Information, Bromine Specialty Chemicals Manufacturing Base, Sales Area and Its Competitors

Table 93. Tosoh Bromine Specialty Chemicals Product Portfolios and Specifications

Table 94. Tosoh Bromine Specialty Chemicals Sales (Tons), Revenue (\$ Million), Price (US\$/Ton) and Gross Margin (2019-2024)

Table 95. Tosoh Main Business

Table 96. Tosoh Latest Developments

Table 97. Solaris Chemtech (SCIL) Basic Information, Bromine Specialty Chemicals Manufacturing Base, Sales Area and Its Competitors

Table 98. Solaris Chemtech (SCIL) Bromine Specialty Chemicals Product Portfolios and Specifications

Table 99. Solaris Chemtech (SCIL) Bromine Specialty Chemicals Sales (Tons),

Revenue (\$ Million), Price (US\$/Ton) and Gross Margin (2019-2024)

Table 100. Solaris Chemtech (SCIL) Main Business

Table 101. Solaris Chemtech (SCIL) Latest Developments

Table 102. Perekop Bromine Basic Information, Bromine Specialty Chemicals

Manufacturing Base, Sales Area and Its Competitors

Table 103. Perekop Bromine Bromine Specialty Chemicals Product Portfolios and Specifications

Table 104. Perekop Bromine Bromine Specialty Chemicals Sales (Tons), Revenue (\$ Million), Price (US\$/Ton) and Gross Margin (2019-2024)

Table 105. Perekop Bromine Main Business

Table 106. Perekop Bromine Latest Developments

Table 107. Yuyuan Group Basic Information, Bromine Specialty Chemicals

Manufacturing Base, Sales Area and Its Competitors

Table 108. Yuyuan Group Bromine Specialty Chemicals Product Portfolios and Specifications

Table 109. Yuyuan Group Bromine Specialty Chemicals Sales (Tons), Revenue (\$ Million), Price (US\$/Ton) and Gross Margin (2019-2024)

Table 110. Yuyuan Group Main Business

Table 111. Yuyuan Group Latest Developments

Table 112. Haiwang Chemical Basic Information, Bromine Specialty Chemicals

Manufacturing Base, Sales Area and Its Competitors

Table 113. Haiwang Chemical Bromine Specialty Chemicals Product Portfolios and Specifications

Table 114. Haiwang Chemical Bromine Specialty Chemicals Sales (Tons), Revenue (\$ Million), Price (US\$/Ton) and Gross Margin (2019-2024)

Table 115. Haiwang Chemical Main Business

Table 116. Haiwang Chemical Latest Developments



Table 117. Dadi Salt Chemical Group Basic Information, Bromine Specialty Chemicals Manufacturing Base, Sales Area and Its Competitors

Table 118. Dadi Salt Chemical Group Bromine Specialty Chemicals Product Portfolios and Specifications

Table 119. Dadi Salt Chemical Group Bromine Specialty Chemicals Sales (Tons),

Revenue (\$ Million), Price (US\$/Ton) and Gross Margin (2019-2024)

Table 120. Dadi Salt Chemical Group Main Business

Table 121. Dadi Salt Chemical Group Latest Developments

Table 122. Chengyuan Salt Chemical Basic Information, Bromine Specialty Chemicals Manufacturing Base, Sales Area and Its Competitors

Table 123. Chengyuan Salt Chemical Bromine Specialty Chemicals Product Portfolios and Specifications

Table 124. Chengyuan Salt Chemical Bromine Specialty Chemicals Sales (Tons),

Revenue (\$ Million), Price (US\$/Ton) and Gross Margin (2019-2024)

Table 125. Chengyuan Salt Chemical Main Business

Table 126. Chengyuan Salt Chemical Latest Developments

Table 127. Lubei Chemical Basic Information, Bromine Specialty Chemicals

Manufacturing Base, Sales Area and Its Competitors

Table 128. Lubei Chemical Bromine Specialty Chemicals Product Portfolios and Specifications

Table 129. Lubei Chemical Bromine Specialty Chemicals Sales (Tons), Revenue (\$ Million), Price (US\$/Ton) and Gross Margin (2019-2024)

Table 130. Lubei Chemical Main Business

Table 131. Lubei Chemical Latest Developments

Table 132. Runke Chemical Basic Information, Bromine Specialty Chemicals

Manufacturing Base, Sales Area and Its Competitors

Table 133. Runke Chemical Bromine Specialty Chemicals Product Portfolios and Specifications

Table 134. Runke Chemical Bromine Specialty Chemicals Sales (Tons), Revenue (\$ Million), Price (US\$/Ton) and Gross Margin (2019-2024)

Table 135. Runke Chemical Main Business

Table 136. Runke Chemical Latest Developments

Table 137. Haihua Group Basic Information, Bromine Specialty Chemicals

Manufacturing Base, Sales Area and Its Competitors

Table 138. Haihua Group Bromine Specialty Chemicals Product Portfolios and Specifications

Table 139. Haihua Group Bromine Specialty Chemicals Sales (Tons), Revenue (\$ Million), Price (US\$/Ton) and Gross Margin (2019-2024)

Table 140. Haihua Group Main Business



Table 141. Haihua Group Latest Developments

Table 142. Tata Chemicals Basic Information, Bromine Specialty Chemicals

Manufacturing Base, Sales Area and Its Competitors

Table 143. Tata Chemicals Bromine Specialty Chemicals Product Portfolios and Specifications

Table 144. Tata Chemicals Bromine Specialty Chemicals Sales (Tons), Revenue (\$

Million), Price (US\$/Ton) and Gross Margin (2019-2024)

Table 145. Tata Chemicals Main Business

Table 146. Tata Chemicals Latest Developments

Table 147. Gulf Resources Basic Information, Bromine Specialty Chemicals

Manufacturing Base, Sales Area and Its Competitors

Table 148. Gulf Resources Bromine Specialty Chemicals Product Portfolios and Specifications

Table 149. Gulf Resources Bromine Specialty Chemicals Sales (Tons), Revenue (\$

Million), Price (US\$/Ton) and Gross Margin (2019-2024)

Table 150. Gulf Resources Main Business

Table 151. Gulf Resources Latest Developments

Table 152. Tetra Technologies Basic Information, Bromine Specialty Chemicals

Manufacturing Base, Sales Area and Its Competitors

Table 153. Tetra Technologies Bromine Specialty Chemicals Product Portfolios and Specifications

Table 154. Tetra Technologies Bromine Specialty Chemicals Sales (Tons), Revenue (\$

Million), Price (US\$/Ton) and Gross Margin (2019-2024)

Table 155. Tetra Technologies Main Business

Table 156. Tetra Technologies Latest Developments



List Of Figures

LIST OF FIGURES

- Figure 1. Picture of Bromine Specialty Chemicals
- Figure 2. Bromine Specialty Chemicals Report Years Considered
- Figure 3. Research Objectives
- Figure 4. Research Methodology
- Figure 5. Research Process and Data Source
- Figure 6. Global Bromine Specialty Chemicals Sales Growth Rate 2019-2030 (Tons)
- Figure 7. Global Bromine Specialty Chemicals Revenue Growth Rate 2019-2030 (\$ millions)
- Figure 8. Bromine Specialty Chemicals Sales by Geographic Region (2019, 2023 & 2030) & (\$ millions)
- Figure 9. Bromine Specialty Chemicals Sales Market Share by Country/Region (2023)
- Figure 10. Bromine Specialty Chemicals Sales Market Share by Country/Region (2019, 2023 & 2030)
- Figure 11. Product Picture of Bromine
- Figure 12. Product Picture of Bromine Derivatives
- Figure 13. Global Bromine Specialty Chemicals Sales Market Share by Type in 2023
- Figure 14. Global Bromine Specialty Chemicals Revenue Market Share by Type (2019-2024)
- Figure 15. Bromine Specialty Chemicals Consumed in Chemical Synthesis
- Figure 16. Global Bromine Specialty Chemicals Market: Chemical Synthesis (2019-2024) & (Tons)
- Figure 17. Bromine Specialty Chemicals Consumed in Flame Retardants
- Figure 18. Global Bromine Specialty Chemicals Market: Flame Retardants (2019-2024) & (Tons)
- Figure 19. Bromine Specialty Chemicals Consumed in Oilfield Drilling
- Figure 20. Global Bromine Specialty Chemicals Market: Oilfield Drilling (2019-2024) & (Tons)
- Figure 21. Bromine Specialty Chemicals Consumed in Pharmaceuticals
- Figure 22. Global Bromine Specialty Chemicals Market: Pharmaceuticals (2019-2024) & (Tons)
- Figure 23. Bromine Specialty Chemicals Consumed in Others
- Figure 24. Global Bromine Specialty Chemicals Market: Others (2019-2024) & (Tons)
- Figure 25. Global Bromine Specialty Chemicals Sale Market Share by Application (2023)
- Figure 26. Global Bromine Specialty Chemicals Revenue Market Share by Application



in 2023

Figure 27. Bromine Specialty Chemicals Sales by Company in 2023 (Tons)

Figure 28. Global Bromine Specialty Chemicals Sales Market Share by Company in 2023

Figure 29. Bromine Specialty Chemicals Revenue by Company in 2023 (\$ millions)

Figure 30. Global Bromine Specialty Chemicals Revenue Market Share by Company in 2023

Figure 31. Global Bromine Specialty Chemicals Sales Market Share by Geographic Region (2019-2024)

Figure 32. Global Bromine Specialty Chemicals Revenue Market Share by Geographic Region in 2023

Figure 33. Americas Bromine Specialty Chemicals Sales 2019-2024 (Tons)

Figure 34. Americas Bromine Specialty Chemicals Revenue 2019-2024 (\$ millions)

Figure 35. APAC Bromine Specialty Chemicals Sales 2019-2024 (Tons)

Figure 36. APAC Bromine Specialty Chemicals Revenue 2019-2024 (\$ millions)

Figure 37. Europe Bromine Specialty Chemicals Sales 2019-2024 (Tons)

Figure 38. Europe Bromine Specialty Chemicals Revenue 2019-2024 (\$ millions)

Figure 39. Middle East & Africa Bromine Specialty Chemicals Sales 2019-2024 (Tons)

Figure 40. Middle East & Africa Bromine Specialty Chemicals Revenue 2019-2024 (\$ millions)

Figure 41. Americas Bromine Specialty Chemicals Sales Market Share by Country in 2023

Figure 42. Americas Bromine Specialty Chemicals Revenue Market Share by Country (2019-2024)

Figure 43. Americas Bromine Specialty Chemicals Sales Market Share by Type (2019-2024)

Figure 44. Americas Bromine Specialty Chemicals Sales Market Share by Application (2019-2024)

Figure 45. United States Bromine Specialty Chemicals Revenue Growth 2019-2024 (\$ millions)

Figure 46. Canada Bromine Specialty Chemicals Revenue Growth 2019-2024 (\$ millions)

Figure 47. Mexico Bromine Specialty Chemicals Revenue Growth 2019-2024 (\$ millions)

Figure 48. Brazil Bromine Specialty Chemicals Revenue Growth 2019-2024 (\$ millions)

Figure 49. APAC Bromine Specialty Chemicals Sales Market Share by Region in 2023

Figure 50. APAC Bromine Specialty Chemicals Revenue Market Share by Region (2019-2024)

Figure 51. APAC Bromine Specialty Chemicals Sales Market Share by Type



(2019-2024)

Figure 52. APAC Bromine Specialty Chemicals Sales Market Share by Application (2019-2024)

Figure 53. China Bromine Specialty Chemicals Revenue Growth 2019-2024 (\$ millions)

Figure 54. Japan Bromine Specialty Chemicals Revenue Growth 2019-2024 (\$ millions)

Figure 55. South Korea Bromine Specialty Chemicals Revenue Growth 2019-2024 (\$ millions)

Figure 56. Southeast Asia Bromine Specialty Chemicals Revenue Growth 2019-2024 (\$ millions)

Figure 57. India Bromine Specialty Chemicals Revenue Growth 2019-2024 (\$ millions)

Figure 58. Australia Bromine Specialty Chemicals Revenue Growth 2019-2024 (\$ millions)

Figure 59. China Taiwan Bromine Specialty Chemicals Revenue Growth 2019-2024 (\$ millions)

Figure 60. Europe Bromine Specialty Chemicals Sales Market Share by Country in 2023

Figure 61. Europe Bromine Specialty Chemicals Revenue Market Share by Country (2019-2024)

Figure 62. Europe Bromine Specialty Chemicals Sales Market Share by Type (2019-2024)

Figure 63. Europe Bromine Specialty Chemicals Sales Market Share by Application (2019-2024)

Figure 64. Germany Bromine Specialty Chemicals Revenue Growth 2019-2024 (\$ millions)

Figure 65. France Bromine Specialty Chemicals Revenue Growth 2019-2024 (\$ millions)

Figure 66. UK Bromine Specialty Chemicals Revenue Growth 2019-2024 (\$ millions)

Figure 67. Italy Bromine Specialty Chemicals Revenue Growth 2019-2024 (\$ millions)

Figure 68. Russia Bromine Specialty Chemicals Revenue Growth 2019-2024 (\$ millions)

Figure 69. Middle East & Africa Bromine Specialty Chemicals Sales Market Share by Country (2019-2024)

Figure 70. Middle East & Africa Bromine Specialty Chemicals Sales Market Share by Type (2019-2024)

Figure 71. Middle East & Africa Bromine Specialty Chemicals Sales Market Share by Application (2019-2024)

Figure 72. Egypt Bromine Specialty Chemicals Revenue Growth 2019-2024 (\$ millions)

Figure 73. South Africa Bromine Specialty Chemicals Revenue Growth 2019-2024 (\$ millions)



- Figure 74. Israel Bromine Specialty Chemicals Revenue Growth 2019-2024 (\$ millions)
- Figure 75. Turkey Bromine Specialty Chemicals Revenue Growth 2019-2024 (\$ millions)
- Figure 76. GCC Countries Bromine Specialty Chemicals Revenue Growth 2019-2024 (\$ millions)
- Figure 77. Manufacturing Cost Structure Analysis of Bromine Specialty Chemicals in 2023
- Figure 78. Manufacturing Process Analysis of Bromine Specialty Chemicals
- Figure 79. Industry Chain Structure of Bromine Specialty Chemicals
- Figure 80. Channels of Distribution
- Figure 81. Global Bromine Specialty Chemicals Sales Market Forecast by Region (2025-2030)
- Figure 82. Global Bromine Specialty Chemicals Revenue Market Share Forecast by Region (2025-2030)
- Figure 83. Global Bromine Specialty Chemicals Sales Market Share Forecast by Type (2025-2030)
- Figure 84. Global Bromine Specialty Chemicals Revenue Market Share Forecast by Type (2025-2030)
- Figure 85. Global Bromine Specialty Chemicals Sales Market Share Forecast by Application (2025-2030)
- Figure 86. Global Bromine Specialty Chemicals Revenue Market Share Forecast by Application (2025-2030)



I would like to order

Product name: Global Bromine Specialty Chemicals Market Growth 2024-2030

Product link: https://marketpublishers.com/r/GBE1C1D8BB49EN.html

Price: US\$ 3,660.00 (Single User License / Electronic Delivery)

If you want to order Corporate License or Hard Copy, please, contact our Customer

Service:

info@marketpublishers.com

Payment

To pay by Credit Card (Visa, MasterCard, American Express, PayPal), please, click button on product page https://marketpublishers.com/r/GBE1C1D8BB49EN.html

To pay by Wire Transfer, please, fill in your contact details in the form below:

First name:		
Last name:		
Email:		
Company:		
Address:		
City:		
Zip code:		
Country:		
Tel:		
Fax:		
Your message:		
	**All fields are required	
	Custumer signature	

Please, note that by ordering from marketpublishers.com you are agreeing to our Terms & Conditions at https://marketpublishers.com/docs/terms.html

To place an order via fax simply print this form, fill in the information below and fax the completed form to +44 20 7900 3970