

# Global Brewer's Yeast Market Growth 2024-2030

https://marketpublishers.com/r/GCFA958D162EEN.html

Date: March 2024

Pages: 143

Price: US\$ 3,660.00 (Single User License)

ID: GCFA958D162EEN

# **Abstracts**

The report requires updating with new data and is sent in 48 hours after order is placed.

According to our LPI (LP Information) latest study, the global Brewer's Yeast market size was valued at US\$ 2629.3 million in 2023. With growing demand in downstream market, the Brewer's Yeast is forecast to a readjusted size of US\$ 3694.6 million by 2030 with a CAGR of 5.0% during review period.

The research report highlights the growth potential of the global Brewer's Yeast market. Brewer's Yeast are expected to show stable growth in the future market. However, product differentiation, reducing costs, and supply chain optimization remain crucial for the widespread adoption of Brewer's Yeast. Market players need to invest in research and development, forge strategic partnerships, and align their offerings with evolving consumer preferences to capitalize on the immense opportunities presented by the Brewer's Yeast market.

The byproduct yeast left after brewing, often used in medicine and foods and as a dietarysupplement.

### Key Features:

The report on Brewer's Yeast market reflects various aspects and provide valuable insights into the industry.

Market Size and Growth: The research report provide an overview of the current size and growth of the Brewer's Yeast market. It may include historical data, market segmentation by Type (e.g., Liquid, Dry), and regional breakdowns.

Market Drivers and Challenges: The report can identify and analyse the factors driving



the growth of the Brewer's Yeast market, such as government regulations, environmental concerns, technological advancements, and changing consumer preferences. It can also highlight the challenges faced by the industry, including infrastructure limitations, range anxiety, and high upfront costs.

Competitive Landscape: The research report provides analysis of the competitive landscape within the Brewer's Yeast market. It includes profiles of key players, their market share, strategies, and product offerings. The report can also highlight emerging players and their potential impact on the market.

Technological Developments: The research report can delve into the latest technological developments in the Brewer's Yeast industry. This include advancements in Brewer's Yeast technology, Brewer's Yeast new entrants, Brewer's Yeast new investment, and other innovations that are shaping the future of Brewer's Yeast.

Downstream Procumbent Preference: The report can shed light on customer procumbent behaviour and adoption trends in the Brewer's Yeast market. It includes factors influencing customer 'purchasing decisions, preferences for Brewer's Yeast product.

Government Policies and Incentives: The research report analyse the impact of government policies and incentives on the Brewer's Yeast market. This may include an assessment of regulatory frameworks, subsidies, tax incentives, and other measures aimed at promoting Brewer's Yeast market. The report also evaluates the effectiveness of these policies in driving market growth.

Environmental Impact and Sustainability: The research report assess the environmental impact and sustainability aspects of the Brewer's Yeast market.

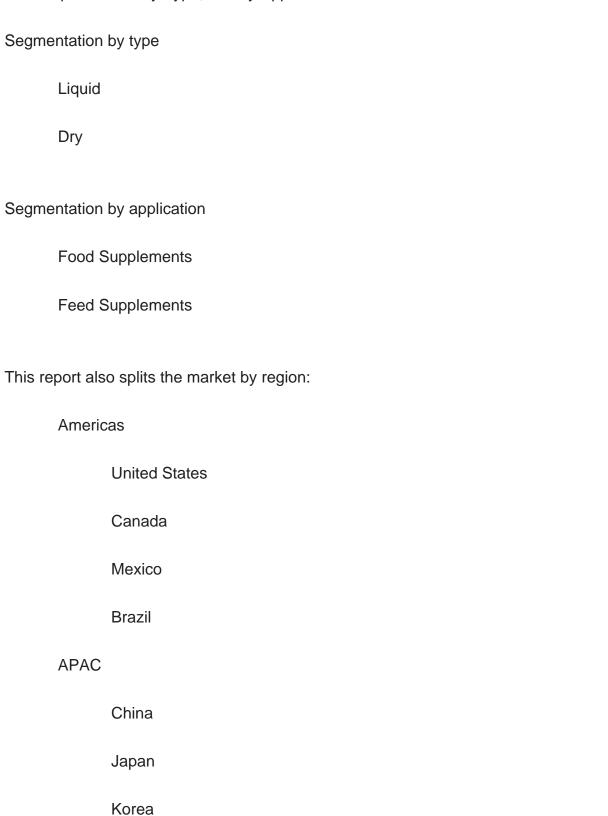
Market Forecasts and Future Outlook: Based on the analysis conducted, the research report provide market forecasts and outlook for the Brewer's Yeast industry. This includes projections of market size, growth rates, regional trends, and predictions on technological advancements and policy developments.

Recommendations and Opportunities: The report conclude with recommendations for industry stakeholders, policymakers, and investors. It highlights potential opportunities for market players to capitalize on emerging trends, overcome challenges, and contribute to the growth and development of the Brewer's Yeast market.




# Market Segmentation:

Brewer's Yeast market is split by Type and by Application. For the period 2019-2030, the growth among segments provides accurate calculations and forecasts for consumption value by Type, and by Application in terms of volume and value.





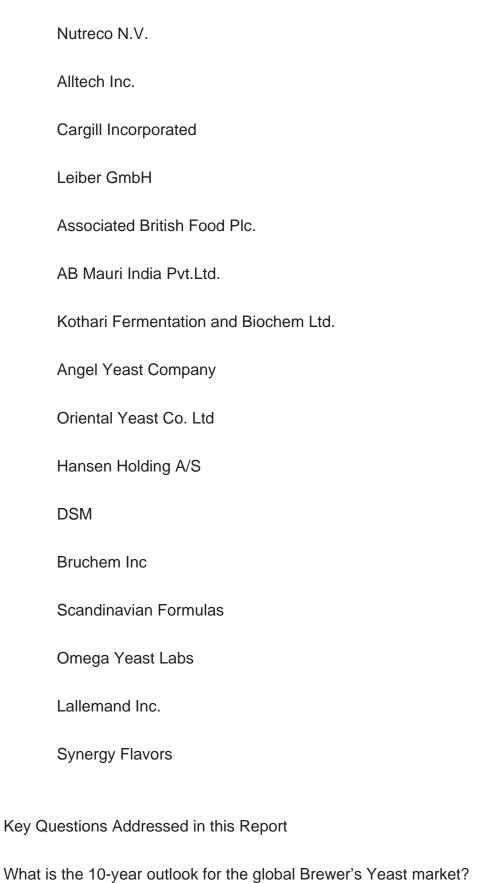


The below companies that are profiled have been selected based on inputs gathered from primary experts and analyzing the company's coverage, product portfolio, its market penetration.

Lesaffre Group

Archer Daniels Midland Company





What factors are driving Brewer's Yeast market growth, globally and by region?

Global Brewer's Yeast Market Growth 2024-2030



Which technologies are poised for the fastest growth by market and region?

How do Brewer's Yeast market opportunities vary by end market size?

How does Brewer's Yeast break out type, application?



# **Contents**

#### 1 SCOPE OF THE REPORT

- 1.1 Market Introduction
- 1.2 Years Considered
- 1.3 Research Objectives
- 1.4 Market Research Methodology
- 1.5 Research Process and Data Source
- 1.6 Economic Indicators
- 1.7 Currency Considered
- 1.8 Market Estimation Caveats

### **2 EXECUTIVE SUMMARY**

- 2.1 World Market Overview
  - 2.1.1 Global Brewer's Yeast Annual Sales 2019-2030
- 2.1.2 World Current & Future Analysis for Brewer's Yeast by Geographic Region, 2019, 2023 & 2030
- 2.1.3 World Current & Future Analysis for Brewer's Yeast by Country/Region, 2019, 2023 & 2030
- 2.2 Brewer's Yeast Segment by Type
  - 2.2.1 Liquid
  - 2.2.2 Dry
- 2.3 Brewer's Yeast Sales by Type
  - 2.3.1 Global Brewer's Yeast Sales Market Share by Type (2019-2024)
  - 2.3.2 Global Brewer's Yeast Revenue and Market Share by Type (2019-2024)
  - 2.3.3 Global Brewer's Yeast Sale Price by Type (2019-2024)
- 2.4 Brewer's Yeast Segment by Application
  - 2.4.1 Food Supplements
  - 2.4.2 Feed Supplements
- 2.5 Brewer's Yeast Sales by Application
  - 2.5.1 Global Brewer's Yeast Sale Market Share by Application (2019-2024)
  - 2.5.2 Global Brewer's Yeast Revenue and Market Share by Application (2019-2024)
  - 2.5.3 Global Brewer's Yeast Sale Price by Application (2019-2024)

# 3 GLOBAL BREWER'S YEAST BY COMPANY

3.1 Global Brewer's Yeast Breakdown Data by Company



- 3.1.1 Global Brewer's Yeast Annual Sales by Company (2019-2024)
- 3.1.2 Global Brewer's Yeast Sales Market Share by Company (2019-2024)
- 3.2 Global Brewer's Yeast Annual Revenue by Company (2019-2024)
  - 3.2.1 Global Brewer's Yeast Revenue by Company (2019-2024)
  - 3.2.2 Global Brewer's Yeast Revenue Market Share by Company (2019-2024)
- 3.3 Global Brewer's Yeast Sale Price by Company
- 3.4 Key Manufacturers Brewer's Yeast Producing Area Distribution, Sales Area, Product Type
- 3.4.1 Key Manufacturers Brewer's Yeast Product Location Distribution
- 3.4.2 Players Brewer's Yeast Products Offered
- 3.5 Market Concentration Rate Analysis
  - 3.5.1 Competition Landscape Analysis
  - 3.5.2 Concentration Ratio (CR3, CR5 and CR10) & (2019-2024)
- 3.6 New Products and Potential Entrants
- 3.7 Mergers & Acquisitions, Expansion

#### 4 WORLD HISTORIC REVIEW FOR BREWER'S YEAST BY GEOGRAPHIC REGION

- 4.1 World Historic Brewer's Yeast Market Size by Geographic Region (2019-2024)
- 4.1.1 Global Brewer's Yeast Annual Sales by Geographic Region (2019-2024)
- 4.1.2 Global Brewer's Yeast Annual Revenue by Geographic Region (2019-2024)
- 4.2 World Historic Brewer's Yeast Market Size by Country/Region (2019-2024)
  - 4.2.1 Global Brewer's Yeast Annual Sales by Country/Region (2019-2024)
  - 4.2.2 Global Brewer's Yeast Annual Revenue by Country/Region (2019-2024)
- 4.3 Americas Brewer's Yeast Sales Growth
- 4.4 APAC Brewer's Yeast Sales Growth
- 4.5 Europe Brewer's Yeast Sales Growth
- 4.6 Middle East & Africa Brewer's Yeast Sales Growth

# **5 AMERICAS**

- 5.1 Americas Brewer's Yeast Sales by Country
  - 5.1.1 Americas Brewer's Yeast Sales by Country (2019-2024)
  - 5.1.2 Americas Brewer's Yeast Revenue by Country (2019-2024)
- 5.2 Americas Brewer's Yeast Sales by Type
- 5.3 Americas Brewer's Yeast Sales by Application
- 5.4 United States
- 5.5 Canada
- 5.6 Mexico



### 5.7 Brazil

### 6 APAC

- 6.1 APAC Brewer's Yeast Sales by Region
  - 6.1.1 APAC Brewer's Yeast Sales by Region (2019-2024)
- 6.1.2 APAC Brewer's Yeast Revenue by Region (2019-2024)
- 6.2 APAC Brewer's Yeast Sales by Type
- 6.3 APAC Brewer's Yeast Sales by Application
- 6.4 China
- 6.5 Japan
- 6.6 South Korea
- 6.7 Southeast Asia
- 6.8 India
- 6.9 Australia
- 6.10 China Taiwan

#### **7 EUROPE**

- 7.1 Europe Brewer's Yeast by Country
  - 7.1.1 Europe Brewer's Yeast Sales by Country (2019-2024)
  - 7.1.2 Europe Brewer's Yeast Revenue by Country (2019-2024)
- 7.2 Europe Brewer's Yeast Sales by Type
- 7.3 Europe Brewer's Yeast Sales by Application
- 7.4 Germany
- 7.5 France
- 7.6 UK
- 7.7 Italy
- 7.8 Russia

# **8 MIDDLE EAST & AFRICA**

- 8.1 Middle East & Africa Brewer's Yeast by Country
- 8.1.1 Middle East & Africa Brewer's Yeast Sales by Country (2019-2024)
- 8.1.2 Middle East & Africa Brewer's Yeast Revenue by Country (2019-2024)
- 8.2 Middle East & Africa Brewer's Yeast Sales by Type
- 8.3 Middle East & Africa Brewer's Yeast Sales by Application
- 8.4 Egypt
- 8.5 South Africa



- 8.6 Israel
- 8.7 Turkey
- 8.8 GCC Countries

# 9 MARKET DRIVERS, CHALLENGES AND TRENDS

- 9.1 Market Drivers & Growth Opportunities
- 9.2 Market Challenges & Risks
- 9.3 Industry Trends

## 10 MANUFACTURING COST STRUCTURE ANALYSIS

- 10.1 Raw Material and Suppliers
- 10.2 Manufacturing Cost Structure Analysis of Brewer's Yeast
- 10.3 Manufacturing Process Analysis of Brewer's Yeast
- 10.4 Industry Chain Structure of Brewer's Yeast

# 11 MARKETING, DISTRIBUTORS AND CUSTOMER

- 11.1 Sales Channel
  - 11.1.1 Direct Channels
  - 11.1.2 Indirect Channels
- 11.2 Brewer's Yeast Distributors
- 11.3 Brewer's Yeast Customer

# 12 WORLD FORECAST REVIEW FOR BREWER'S YEAST BY GEOGRAPHIC REGION

- 12.1 Global Brewer's Yeast Market Size Forecast by Region
  - 12.1.1 Global Brewer's Yeast Forecast by Region (2025-2030)
- 12.1.2 Global Brewer's Yeast Annual Revenue Forecast by Region (2025-2030)
- 12.2 Americas Forecast by Country
- 12.3 APAC Forecast by Region
- 12.4 Europe Forecast by Country
- 12.5 Middle East & Africa Forecast by Country
- 12.6 Global Brewer's Yeast Forecast by Type
- 12.7 Global Brewer's Yeast Forecast by Application

# 13 KEY PLAYERS ANALYSIS



- 13.1 Lesaffre Group
  - 13.1.1 Lesaffre Group Company Information
  - 13.1.2 Lesaffre Group Brewer's Yeast Product Portfolios and Specifications
- 13.1.3 Lesaffre Group Brewer's Yeast Sales, Revenue, Price and Gross Margin (2019-2024)
  - 13.1.4 Lesaffre Group Main Business Overview
  - 13.1.5 Lesaffre Group Latest Developments
- 13.2 Archer Daniels Midland Company
  - 13.2.1 Archer Daniels Midland Company Company Information
- 13.2.2 Archer Daniels Midland Company Brewer's Yeast Product Portfolios and Specifications
- 13.2.3 Archer Daniels Midland Company Brewer's Yeast Sales, Revenue, Price and Gross Margin (2019-2024)
  - 13.2.4 Archer Daniels Midland Company Main Business Overview
  - 13.2.5 Archer Daniels Midland Company Latest Developments
- 13.3 Nutreco N.V.
  - 13.3.1 Nutreco N.V. Company Information
  - 13.3.2 Nutreco N.V. Brewer's Yeast Product Portfolios and Specifications
- 13.3.3 Nutreco N.V. Brewer's Yeast Sales, Revenue, Price and Gross Margin (2019-2024)
  - 13.3.4 Nutreco N.V. Main Business Overview
  - 13.3.5 Nutreco N.V. Latest Developments
- 13.4 Alltech Inc.
  - 13.4.1 Alltech Inc. Company Information
  - 13.4.2 Alltech Inc. Brewer's Yeast Product Portfolios and Specifications
- 13.4.3 Alltech Inc. Brewer's Yeast Sales, Revenue, Price and Gross Margin (2019-2024)
  - 13.4.4 Alltech Inc. Main Business Overview
  - 13.4.5 Alltech Inc. Latest Developments
- 13.5 Cargill Incorporated
  - 13.5.1 Cargill Incorporated Company Information
  - 13.5.2 Cargill Incorporated Brewer's Yeast Product Portfolios and Specifications
- 13.5.3 Cargill Incorporated Brewer's Yeast Sales, Revenue, Price and Gross Margin (2019-2024)
  - 13.5.4 Cargill Incorporated Main Business Overview
  - 13.5.5 Cargill Incorporated Latest Developments
- 13.6 Leiber GmbH
- 13.6.1 Leiber GmbH Company Information



- 13.6.2 Leiber GmbH Brewer's Yeast Product Portfolios and Specifications
- 13.6.3 Leiber GmbH Brewer's Yeast Sales, Revenue, Price and Gross Margin (2019-2024)
  - 13.6.4 Leiber GmbH Main Business Overview
  - 13.6.5 Leiber GmbH Latest Developments
- 13.7 Associated British Food Plc.
  - 13.7.1 Associated British Food Plc. Company Information
- 13.7.2 Associated British Food Plc. Brewer's Yeast Product Portfolios and Specifications
- 13.7.3 Associated British Food Plc. Brewer's Yeast Sales, Revenue, Price and Gross Margin (2019-2024)
  - 13.7.4 Associated British Food Plc. Main Business Overview
  - 13.7.5 Associated British Food Plc. Latest Developments
- 13.8 AB Mauri India Pvt.Ltd.
- 13.8.1 AB Mauri India Pvt.Ltd. Company Information
- 13.8.2 AB Mauri India Pvt.Ltd. Brewer's Yeast Product Portfolios and Specifications
- 13.8.3 AB Mauri India Pvt.Ltd. Brewer's Yeast Sales, Revenue, Price and Gross Margin (2019-2024)
  - 13.8.4 AB Mauri India Pvt.Ltd. Main Business Overview
  - 13.8.5 AB Mauri India Pvt.Ltd. Latest Developments
- 13.9 Kothari Fermentation and Biochem Ltd.
- 13.9.1 Kothari Fermentation and Biochem Ltd. Company Information
- 13.9.2 Kothari Fermentation and Biochem Ltd. Brewer's Yeast Product Portfolios and Specifications
- 13.9.3 Kothari Fermentation and Biochem Ltd. Brewer's Yeast Sales, Revenue, Price and Gross Margin (2019-2024)
  - 13.9.4 Kothari Fermentation and Biochem Ltd. Main Business Overview
  - 13.9.5 Kothari Fermentation and Biochem Ltd. Latest Developments
- 13.10 Angel Yeast Company
- 13.10.1 Angel Yeast Company Company Information
- 13.10.2 Angel Yeast Company Brewer's Yeast Product Portfolios and Specifications
- 13.10.3 Angel Yeast Company Brewer's Yeast Sales, Revenue, Price and Gross Margin (2019-2024)
  - 13.10.4 Angel Yeast Company Main Business Overview
  - 13.10.5 Angel Yeast Company Latest Developments
- 13.11 Oriental Yeast Co. Ltd
  - 13.11.1 Oriental Yeast Co. Ltd Company Information
  - 13.11.2 Oriental Yeast Co. Ltd Brewer's Yeast Product Portfolios and Specifications
  - 13.11.3 Oriental Yeast Co. Ltd Brewer's Yeast Sales, Revenue, Price and Gross



# Margin (2019-2024)

- 13.11.4 Oriental Yeast Co. Ltd Main Business Overview
- 13.11.5 Oriental Yeast Co. Ltd Latest Developments
- 13.12 Hansen Holding A/S
- 13.12.1 Hansen Holding A/S Company Information
- 13.12.2 Hansen Holding A/S Brewer's Yeast Product Portfolios and Specifications
- 13.12.3 Hansen Holding A/S Brewer's Yeast Sales, Revenue, Price and Gross Margin (2019-2024)
  - 13.12.4 Hansen Holding A/S Main Business Overview
  - 13.12.5 Hansen Holding A/S Latest Developments
- 13.13 DSM
  - 13.13.1 DSM Company Information
  - 13.13.2 DSM Brewer's Yeast Product Portfolios and Specifications
  - 13.13.3 DSM Brewer's Yeast Sales, Revenue, Price and Gross Margin (2019-2024)
  - 13.13.4 DSM Main Business Overview
  - 13.13.5 DSM Latest Developments
- 13.14 Bruchem Inc
  - 13.14.1 Bruchem Inc Company Information
  - 13.14.2 Bruchem Inc Brewer's Yeast Product Portfolios and Specifications
- 13.14.3 Bruchem Inc Brewer's Yeast Sales, Revenue, Price and Gross Margin (2019-2024)
  - 13.14.4 Bruchem Inc Main Business Overview
  - 13.14.5 Bruchem Inc Latest Developments
- 13.15 Scandinavian Formulas
  - 13.15.1 Scandinavian Formulas Company Information
  - 13.15.2 Scandinavian Formulas Brewer's Yeast Product Portfolios and Specifications
- 13.15.3 Scandinavian Formulas Brewer's Yeast Sales, Revenue, Price and Gross Margin (2019-2024)
  - 13.15.4 Scandinavian Formulas Main Business Overview
  - 13.15.5 Scandinavian Formulas Latest Developments
- 13.16 Omega Yeast Labs
  - 13.16.1 Omega Yeast Labs Company Information
  - 13.16.2 Omega Yeast Labs Brewer's Yeast Product Portfolios and Specifications
- 13.16.3 Omega Yeast Labs Brewer's Yeast Sales, Revenue, Price and Gross Margin (2019-2024)
  - 13.16.4 Omega Yeast Labs Main Business Overview
  - 13.16.5 Omega Yeast Labs Latest Developments
- 13.17 Lallemand Inc.
- 13.17.1 Lallemand Inc. Company Information



- 13.17.2 Lallemand Inc. Brewer's Yeast Product Portfolios and Specifications
- 13.17.3 Lallemand Inc. Brewer's Yeast Sales, Revenue, Price and Gross Margin (2019-2024)
  - 13.17.4 Lallemand Inc. Main Business Overview
  - 13.17.5 Lallemand Inc. Latest Developments
- 13.18 Synergy Flavors
  - 13.18.1 Synergy Flavors Company Information
  - 13.18.2 Synergy Flavors Brewer's Yeast Product Portfolios and Specifications
- 13.18.3 Synergy Flavors Brewer's Yeast Sales, Revenue, Price and Gross Margin (2019-2024)
  - 13.18.4 Synergy Flavors Main Business Overview
  - 13.18.5 Synergy Flavors Latest Developments

# 14 RESEARCH FINDINGS AND CONCLUSION



# **List Of Tables**

### LIST OF TABLES

- Table 1. Brewer's Yeast Annual Sales CAGR by Geographic Region (2019, 2023 &
- 2030) & (\$ millions)
- Table 2. Brewer's Yeast Annual Sales CAGR by Country/Region (2019, 2023 & 2030)
- & (\$ millions)
- Table 3. Major Players of Liquid
- Table 4. Major Players of Dry
- Table 5. Global Brewer's Yeast Sales by Type (2019-2024) & (K MT)
- Table 6. Global Brewer's Yeast Sales Market Share by Type (2019-2024)
- Table 7. Global Brewer's Yeast Revenue by Type (2019-2024) & (\$ million)
- Table 8. Global Brewer's Yeast Revenue Market Share by Type (2019-2024)
- Table 9. Global Brewer's Yeast Sale Price by Type (2019-2024) & (USD/MT)
- Table 10. Global Brewer's Yeast Sales by Application (2019-2024) & (K MT)
- Table 11. Global Brewer's Yeast Sales Market Share by Application (2019-2024)
- Table 12. Global Brewer's Yeast Revenue by Application (2019-2024)
- Table 13. Global Brewer's Yeast Revenue Market Share by Application (2019-2024)
- Table 14. Global Brewer's Yeast Sale Price by Application (2019-2024) & (USD/MT)
- Table 15. Global Brewer's Yeast Sales by Company (2019-2024) & (K MT)
- Table 16. Global Brewer's Yeast Sales Market Share by Company (2019-2024)
- Table 17. Global Brewer's Yeast Revenue by Company (2019-2024) (\$ Millions)
- Table 18. Global Brewer's Yeast Revenue Market Share by Company (2019-2024)
- Table 19. Global Brewer's Yeast Sale Price by Company (2019-2024) & (USD/MT)
- Table 20. Key Manufacturers Brewer's Yeast Producing Area Distribution and Sales Area
- Table 21. Players Brewer's Yeast Products Offered
- Table 22. Brewer's Yeast Concentration Ratio (CR3, CR5 and CR10) & (2019-2024)
- Table 23. New Products and Potential Entrants
- Table 24. Mergers & Acquisitions, Expansion
- Table 25. Global Brewer's Yeast Sales by Geographic Region (2019-2024) & (K MT)
- Table 26. Global Brewer's Yeast Sales Market Share Geographic Region (2019-2024)
- Table 27. Global Brewer's Yeast Revenue by Geographic Region (2019-2024) & (\$ millions)
- Table 28. Global Brewer's Yeast Revenue Market Share by Geographic Region (2019-2024)
- Table 29. Global Brewer's Yeast Sales by Country/Region (2019-2024) & (K MT)
- Table 30. Global Brewer's Yeast Sales Market Share by Country/Region (2019-2024)



- Table 31. Global Brewer's Yeast Revenue by Country/Region (2019-2024) & (\$ millions)
- Table 32. Global Brewer's Yeast Revenue Market Share by Country/Region (2019-2024)
- Table 33. Americas Brewer's Yeast Sales by Country (2019-2024) & (K MT)
- Table 34. Americas Brewer's Yeast Sales Market Share by Country (2019-2024)
- Table 35. Americas Brewer's Yeast Revenue by Country (2019-2024) & (\$ Millions)
- Table 36. Americas Brewer's Yeast Revenue Market Share by Country (2019-2024)
- Table 37. Americas Brewer's Yeast Sales by Type (2019-2024) & (K MT)
- Table 38. Americas Brewer's Yeast Sales by Application (2019-2024) & (K MT)
- Table 39. APAC Brewer's Yeast Sales by Region (2019-2024) & (K MT)
- Table 40. APAC Brewer's Yeast Sales Market Share by Region (2019-2024)
- Table 41. APAC Brewer's Yeast Revenue by Region (2019-2024) & (\$ Millions)
- Table 42. APAC Brewer's Yeast Revenue Market Share by Region (2019-2024)
- Table 43. APAC Brewer's Yeast Sales by Type (2019-2024) & (K MT)
- Table 44. APAC Brewer's Yeast Sales by Application (2019-2024) & (K MT)
- Table 45. Europe Brewer's Yeast Sales by Country (2019-2024) & (K MT)
- Table 46. Europe Brewer's Yeast Sales Market Share by Country (2019-2024)
- Table 47. Europe Brewer's Yeast Revenue by Country (2019-2024) & (\$ Millions)
- Table 48. Europe Brewer's Yeast Revenue Market Share by Country (2019-2024)
- Table 49. Europe Brewer's Yeast Sales by Type (2019-2024) & (K MT)
- Table 50. Europe Brewer's Yeast Sales by Application (2019-2024) & (K MT)
- Table 51. Middle East & Africa Brewer's Yeast Sales by Country (2019-2024) & (K MT)
- Table 52. Middle East & Africa Brewer's Yeast Sales Market Share by Country (2019-2024)
- Table 53. Middle East & Africa Brewer's Yeast Revenue by Country (2019-2024) & (\$ Millions)
- Table 54. Middle East & Africa Brewer's Yeast Revenue Market Share by Country (2019-2024)
- Table 55. Middle East & Africa Brewer's Yeast Sales by Type (2019-2024) & (K MT)
- Table 56. Middle East & Africa Brewer's Yeast Sales by Application (2019-2024) & (K MT)
- Table 57. Key Market Drivers & Growth Opportunities of Brewer's Yeast
- Table 58. Key Market Challenges & Risks of Brewer's Yeast
- Table 59. Key Industry Trends of Brewer's Yeast
- Table 60. Brewer's Yeast Raw Material
- Table 61. Key Suppliers of Raw Materials
- Table 62. Brewer's Yeast Distributors List
- Table 63. Brewer's Yeast Customer List



- Table 64. Global Brewer's Yeast Sales Forecast by Region (2025-2030) & (K MT)
- Table 65. Global Brewer's Yeast Revenue Forecast by Region (2025-2030) & (\$ millions)
- Table 66. Americas Brewer's Yeast Sales Forecast by Country (2025-2030) & (K MT)
- Table 67. Americas Brewer's Yeast Revenue Forecast by Country (2025-2030) & (\$ millions)
- Table 68. APAC Brewer's Yeast Sales Forecast by Region (2025-2030) & (K MT)
- Table 69. APAC Brewer's Yeast Revenue Forecast by Region (2025-2030) & (\$ millions)
- Table 70. Europe Brewer's Yeast Sales Forecast by Country (2025-2030) & (K MT)
- Table 71. Europe Brewer's Yeast Revenue Forecast by Country (2025-2030) & (\$ millions)
- Table 72. Middle East & Africa Brewer's Yeast Sales Forecast by Country (2025-2030) & (K MT)
- Table 73. Middle East & Africa Brewer's Yeast Revenue Forecast by Country (2025-2030) & (\$ millions)
- Table 74. Global Brewer's Yeast Sales Forecast by Type (2025-2030) & (K MT)
- Table 75. Global Brewer's Yeast Revenue Forecast by Type (2025-2030) & (\$ Millions)
- Table 76. Global Brewer's Yeast Sales Forecast by Application (2025-2030) & (K MT)
- Table 77. Global Brewer's Yeast Revenue Forecast by Application (2025-2030) & (\$ Millions)
- Table 78. Lesaffre Group Basic Information, Brewer's Yeast Manufacturing Base, Sales Area and Its Competitors
- Table 79. Lesaffre Group Brewer's Yeast Product Portfolios and Specifications
- Table 80. Lesaffre Group Brewer's Yeast Sales (K MT), Revenue (\$ Million), Price (USD/MT) and Gross Margin (2019-2024)
- Table 81. Lesaffre Group Main Business
- Table 82. Lesaffre Group Latest Developments
- Table 83. Archer Daniels Midland Company Basic Information, Brewer's Yeast Manufacturing Base, Sales Area and Its Competitors
- Table 84. Archer Daniels Midland Company Brewer's Yeast Product Portfolios and Specifications
- Table 85. Archer Daniels Midland Company Brewer's Yeast Sales (K MT), Revenue (\$ Million), Price (USD/MT) and Gross Margin (2019-2024)
- Table 86. Archer Daniels Midland Company Main Business
- Table 87. Archer Daniels Midland Company Latest Developments
- Table 88. Nutreco N.V. Basic Information, Brewer's Yeast Manufacturing Base, Sales Area and Its Competitors
- Table 89. Nutreco N.V. Brewer's Yeast Product Portfolios and Specifications



Table 90. Nutreco N.V. Brewer's Yeast Sales (K MT), Revenue (\$ Million), Price (USD/MT) and Gross Margin (2019-2024)

Table 91. Nutreco N.V. Main Business

Table 92. Nutreco N.V. Latest Developments

Table 93. Alltech Inc. Basic Information, Brewer's Yeast Manufacturing Base, Sales Area and Its Competitors

Table 94. Alltech Inc. Brewer's Yeast Product Portfolios and Specifications

Table 95. Alltech Inc. Brewer's Yeast Sales (K MT), Revenue (\$ Million), Price

(USD/MT) and Gross Margin (2019-2024)

Table 96. Alltech Inc. Main Business

Table 97. Alltech Inc. Latest Developments

Table 98. Cargill Incorporated Basic Information, Brewer's Yeast Manufacturing Base,

Sales Area and Its Competitors

Table 99. Cargill Incorporated Brewer's Yeast Product Portfolios and Specifications

Table 100. Cargill Incorporated Brewer's Yeast Sales (K MT), Revenue (\$ Million),

Price (USD/MT) and Gross Margin (2019-2024)

Table 101. Cargill Incorporated Main Business

Table 102. Cargill Incorporated Latest Developments

Table 103. Leiber GmbH Basic Information, Brewer's Yeast Manufacturing Base, Sales Area and Its Competitors

Table 104. Leiber GmbH Brewer's Yeast Product Portfolios and Specifications

Table 105. Leiber GmbH Brewer's Yeast Sales (K MT), Revenue (\$ Million), Price

(USD/MT) and Gross Margin (2019-2024)

Table 106. Leiber GmbH Main Business

Table 107. Leiber GmbH Latest Developments

Table 108. Associated British Food Plc. Basic Information, Brewer's Yeast

Manufacturing Base, Sales Area and Its Competitors

Table 109. Associated British Food Plc. Brewer's Yeast Product Portfolios and Specifications

Table 110. Associated British Food Plc. Brewer's Yeast Sales (K MT), Revenue (\$

Million), Price (USD/MT) and Gross Margin (2019-2024)

Table 111. Associated British Food Plc. Main Business

Table 112. Associated British Food Plc. Latest Developments

Table 113. AB Mauri India Pvt.Ltd. Basic Information, Brewer's Yeast Manufacturing

Base, Sales Area and Its Competitors

Table 114. AB Mauri India Pvt.Ltd. Brewer's Yeast Product Portfolios and

**Specifications** 

Table 115. AB Mauri India Pvt.Ltd. Brewer's Yeast Sales (K MT), Revenue (\$ Million),

Price (USD/MT) and Gross Margin (2019-2024)



Table 116. AB Mauri India Pvt.Ltd. Main Business

Table 117. AB Mauri India Pvt.Ltd. Latest Developments

Table 118. Kothari Fermentation and Biochem Ltd. Basic Information, Brewer's Yeast Manufacturing Base, Sales Area and Its Competitors

Table 119. Kothari Fermentation and Biochem Ltd. Brewer's Yeast Product Portfolios and Specifications

Table 120. Kothari Fermentation and Biochem Ltd. Brewer's Yeast Sales (K MT),

Revenue (\$ Million), Price (USD/MT) and Gross Margin (2019-2024)

Table 121, Kothari Fermentation and Biochem Ltd. Main Business

Table 122. Kothari Fermentation and Biochem Ltd. Latest Developments

Table 123. Angel Yeast Company Basic Information, Brewer's Yeast Manufacturing

Base, Sales Area and Its Competitors

Table 124. Angel Yeast Company Brewer's Yeast Product Portfolios and Specifications

Table 125. Angel Yeast Company Brewer's Yeast Sales (K MT), Revenue (\$ Million),

Price (USD/MT) and Gross Margin (2019-2024)

Table 126. Angel Yeast Company Main Business

Table 127. Angel Yeast Company Latest Developments

Table 128. Oriental Yeast Co. Ltd Basic Information, Brewer's Yeast Manufacturing

Base, Sales Area and Its Competitors

Table 129. Oriental Yeast Co. Ltd Brewer's Yeast Product Portfolios and Specifications

Table 130. Oriental Yeast Co. Ltd Brewer's Yeast Sales (K MT), Revenue (\$ Million),

Price (USD/MT) and Gross Margin (2019-2024)

Table 131. Oriental Yeast Co. Ltd Main Business

Table 132. Oriental Yeast Co. Ltd Latest Developments

Table 133. Hansen Holding A/S Basic Information, Brewer's Yeast Manufacturing

Base, Sales Area and Its Competitors

Table 134. Hansen Holding A/S Brewer's Yeast Product Portfolios and Specifications

Table 135. Hansen Holding A/S Brewer's Yeast Sales (K MT), Revenue (\$ Million),

Price (USD/MT) and Gross Margin (2019-2024)

Table 136. Hansen Holding A/S Main Business

Table 137. Hansen Holding A/S Latest Developments

Table 138. DSM Basic Information, Brewer's Yeast Manufacturing Base, Sales Area and Its Competitors

Table 139. DSM Brewer's Yeast Product Portfolios and Specifications

Table 140. DSM Brewer's Yeast Sales (K MT), Revenue (\$ Million), Price (USD/MT)

and Gross Margin (2019-2024)

Table 141. DSM Main Business

Table 142. DSM Latest Developments

Table 143. Bruchem Inc Basic Information, Brewer's Yeast Manufacturing Base, Sales



Area and Its Competitors

Table 144. Bruchem Inc Brewer's Yeast Product Portfolios and Specifications

Table 145. Bruchem Inc Brewer's Yeast Sales (K MT), Revenue (\$ Million), Price

(USD/MT) and Gross Margin (2019-2024)

Table 146. Bruchem Inc Main Business

Table 147. Bruchem Inc Latest Developments

Table 148. Scandinavian Formulas Basic Information, Brewer's Yeast Manufacturing

Base, Sales Area and Its Competitors

Table 149. Scandinavian Formulas Brewer's Yeast Product Portfolios and

Specifications

Table 150. Scandinavian Formulas Brewer's Yeast Sales (K MT), Revenue (\$ Million),

Price (USD/MT) and Gross Margin (2019-2024)

Table 151. Scandinavian Formulas Main Business

Table 152. Scandinavian Formulas Latest Developments

Table 153. Omega Yeast Labs Basic Information, Brewer's Yeast Manufacturing Base,

Sales Area and Its Competitors

Table 154. Omega Yeast Labs Brewer's Yeast Product Portfolios and Specifications

Table 155. Omega Yeast Labs Brewer's Yeast Sales (K MT), Revenue (\$ Million), Price

(USD/MT) and Gross Margin (2019-2024)

Table 156. Omega Yeast Labs Main Business

Table 157. Omega Yeast Labs Latest Developments

Table 158. Lallemand Inc. Basic Information, Brewer's Yeast Manufacturing Base,

Sales Area and Its Competitors

Table 159. Lallemand Inc. Brewer's Yeast Product Portfolios and Specifications

Table 160. Lallemand Inc. Brewer's Yeast Sales (K MT), Revenue (\$ Million), Price

(USD/MT) and Gross Margin (2019-2024)

Table 161. Lallemand Inc. Main Business

Table 162. Lallemand Inc. Latest Developments

Table 163. Synergy Flavors Basic Information, Brewer's Yeast Manufacturing Base,

Sales Area and Its Competitors

Table 164. Synergy Flavors Brewer's Yeast Product Portfolios and Specifications

Table 165. Synergy Flavors Brewer's Yeast Sales (K MT), Revenue (\$ Million), Price

(USD/MT) and Gross Margin (2019-2024)

Table 166. Synergy Flavors Main Business

Table 167. Synergy Flavors Latest Developments



# **List Of Figures**

### LIST OF FIGURES

- Figure 1. Picture of Brewer's Yeast
- Figure 2. Brewer's Yeast Report Years Considered
- Figure 3. Research Objectives
- Figure 4. Research Methodology
- Figure 5. Research Process and Data Source
- Figure 6. Global Brewer's Yeast Sales Growth Rate 2019-2030 (K MT)
- Figure 7. Global Brewer's Yeast Revenue Growth Rate 2019-2030 (\$ Millions)
- Figure 8. Brewer's Yeast Sales by Region (2019, 2023 & 2030) & (\$ Millions)
- Figure 9. Product Picture of Liquid
- Figure 10. Product Picture of Dry
- Figure 11. Global Brewer's Yeast Sales Market Share by Type in 2023
- Figure 12. Global Brewer's Yeast Revenue Market Share by Type (2019-2024)
- Figure 13. Brewer's Yeast Consumed in Food Supplements
- Figure 14. Global Brewer's Yeast Market: Food Supplements (2019-2024) & (K MT)
- Figure 15. Brewer's Yeast Consumed in Feed Supplements
- Figure 16. Global Brewer's Yeast Market: Feed Supplements (2019-2024) & (K MT)
- Figure 17. Global Brewer's Yeast Sales Market Share by Application (2023)
- Figure 18. Global Brewer's Yeast Revenue Market Share by Application in 2023
- Figure 19. Brewer's Yeast Sales Market by Company in 2023 (K MT)
- Figure 20. Global Brewer's Yeast Sales Market Share by Company in 2023
- Figure 21. Brewer's Yeast Revenue Market by Company in 2023 (\$ Million)
- Figure 22. Global Brewer's Yeast Revenue Market Share by Company in 2023
- Figure 23. Global Brewer's Yeast Sales Market Share by Geographic Region (2019-2024)
- Figure 24. Global Brewer's Yeast Revenue Market Share by Geographic Region in 2023
- Figure 25. Americas Brewer's Yeast Sales 2019-2024 (K MT)
- Figure 26. Americas Brewer's Yeast Revenue 2019-2024 (\$ Millions)
- Figure 27. APAC Brewer's Yeast Sales 2019-2024 (K MT)
- Figure 28. APAC Brewer's Yeast Revenue 2019-2024 (\$ Millions)
- Figure 29. Europe Brewer's Yeast Sales 2019-2024 (K MT)
- Figure 30. Europe Brewer's Yeast Revenue 2019-2024 (\$ Millions)
- Figure 31. Middle East & Africa Brewer's Yeast Sales 2019-2024 (K MT)
- Figure 32. Middle East & Africa Brewer's Yeast Revenue 2019-2024 (\$ Millions)
- Figure 33. Americas Brewer's Yeast Sales Market Share by Country in 2023



- Figure 34. Americas Brewer's Yeast Revenue Market Share by Country in 2023
- Figure 35. Americas Brewer's Yeast Sales Market Share by Type (2019-2024)
- Figure 36. Americas Brewer's Yeast Sales Market Share by Application (2019-2024)
- Figure 37. United States Brewer's Yeast Revenue Growth 2019-2024 (\$ Millions)
- Figure 38. Canada Brewer's Yeast Revenue Growth 2019-2024 (\$ Millions)
- Figure 39. Mexico Brewer's Yeast Revenue Growth 2019-2024 (\$ Millions)
- Figure 40. Brazil Brewer's Yeast Revenue Growth 2019-2024 (\$ Millions)
- Figure 41. APAC Brewer's Yeast Sales Market Share by Region in 2023
- Figure 42. APAC Brewer's Yeast Revenue Market Share by Regions in 2023
- Figure 43. APAC Brewer's Yeast Sales Market Share by Type (2019-2024)
- Figure 44. APAC Brewer's Yeast Sales Market Share by Application (2019-2024)
- Figure 45. China Brewer's Yeast Revenue Growth 2019-2024 (\$ Millions)
- Figure 46. Japan Brewer's Yeast Revenue Growth 2019-2024 (\$ Millions)
- Figure 47. South Korea Brewer's Yeast Revenue Growth 2019-2024 (\$ Millions)
- Figure 48. Southeast Asia Brewer's Yeast Revenue Growth 2019-2024 (\$ Millions)
- Figure 49. India Brewer's Yeast Revenue Growth 2019-2024 (\$ Millions)
- Figure 50. Australia Brewer's Yeast Revenue Growth 2019-2024 (\$ Millions)
- Figure 51. China Taiwan Brewer's Yeast Revenue Growth 2019-2024 (\$ Millions)
- Figure 52. Europe Brewer's Yeast Sales Market Share by Country in 2023
- Figure 53. Europe Brewer's Yeast Revenue Market Share by Country in 2023
- Figure 54. Europe Brewer's Yeast Sales Market Share by Type (2019-2024)
- Figure 55. Europe Brewer's Yeast Sales Market Share by Application (2019-2024)
- Figure 56. Germany Brewer's Yeast Revenue Growth 2019-2024 (\$ Millions)
- Figure 57. France Brewer's Yeast Revenue Growth 2019-2024 (\$ Millions)
- Figure 58. UK Brewer's Yeast Revenue Growth 2019-2024 (\$ Millions)
- Figure 59. Italy Brewer's Yeast Revenue Growth 2019-2024 (\$ Millions)
- Figure 60. Russia Brewer's Yeast Revenue Growth 2019-2024 (\$ Millions)
- Figure 61. Middle East & Africa Brewer's Yeast Sales Market Share by Country in 2023
- Figure 62. Middle East & Africa Brewer's Yeast Revenue Market Share by Country in 2023
- Figure 63. Middle East & Africa Brewer's Yeast Sales Market Share by Type (2019-2024)
- Figure 64. Middle East & Africa Brewer's Yeast Sales Market Share by Application (2019-2024)
- Figure 65. Egypt Brewer's Yeast Revenue Growth 2019-2024 (\$ Millions)
- Figure 66. South Africa Brewer's Yeast Revenue Growth 2019-2024 (\$ Millions)
- Figure 67. Israel Brewer's Yeast Revenue Growth 2019-2024 (\$ Millions)
- Figure 68. Turkey Brewer's Yeast Revenue Growth 2019-2024 (\$ Millions)
- Figure 69. GCC Country Brewer's Yeast Revenue Growth 2019-2024 (\$ Millions)



- Figure 70. Manufacturing Cost Structure Analysis of Brewer's Yeast in 2023
- Figure 71. Manufacturing Process Analysis of Brewer's Yeast
- Figure 72. Industry Chain Structure of Brewer's Yeast
- Figure 73. Channels of Distribution
- Figure 74. Global Brewer's Yeast Sales Market Forecast by Region (2025-2030)
- Figure 75. Global Brewer's Yeast Revenue Market Share Forecast by Region (2025-2030)
- Figure 76. Global Brewer's Yeast Sales Market Share Forecast by Type (2025-2030)
- Figure 77. Global Brewer's Yeast Revenue Market Share Forecast by Type (2025-2030)
- Figure 78. Global Brewer's Yeast Sales Market Share Forecast by Application (2025-2030)
- Figure 79. Global Brewer's Yeast Revenue Market Share Forecast by Application (2025-2030)



# I would like to order

Product name: Global Brewer's Yeast Market Growth 2024-2030

Product link: <a href="https://marketpublishers.com/r/GCFA958D162EEN.html">https://marketpublishers.com/r/GCFA958D162EEN.html</a>

Price: US\$ 3,660.00 (Single User License / Electronic Delivery)

If you want to order Corporate License or Hard Copy, please, contact our Customer

Service:

info@marketpublishers.com

# **Payment**

First name: Last name:

To pay by Credit Card (Visa, MasterCard, American Express, PayPal), please, click button on product page <a href="https://marketpublishers.com/r/GCFA958D162EEN.html">https://marketpublishers.com/r/GCFA958D162EEN.html</a>

To pay by Wire Transfer, please, fill in your contact details in the form below:

Email:	
Company:	
Address:	
City:	
Zip code:	
Country:	
Tel:	
Fax:	
Your message:	
	**All fields are required
	Custumer signature

Please, note that by ordering from marketpublishers.com you are agreeing to our Terms & Conditions at <a href="https://marketpublishers.com/docs/terms.html">https://marketpublishers.com/docs/terms.html</a>

To place an order via fax simply print this form, fill in the information below and fax the completed form to +44 20 7900 3970