

Global Breathable Films Market Growth 2020-2025

https://marketpublishers.com/r/G7EC1B05046BEN.html

Date: January 2021

Pages: 163

Price: US\$ 3,660.00 (Single User License)

ID: G7EC1B05046BEN

Abstracts

The report requires updating with new data and is sent in 48 hours after order is placed.

According to this study, over the next five years the Breathable Films market will register a 1.3%% CAGR in terms of revenue, the global market size will reach \$ 100.8 million by 2025, from \$ 96 million in 2019. In particular, this report presents the global market share (sales and revenue) of key companies in Breathable Films business, shared in Chapter 3.

This report presents a comprehensive overview, market shares, and growth opportunities of Breathable Films market by product type, application, key manufacturers and key regions and countries.

This study specially analyses the impact of Covid-19 outbreak on the Breathable Films, covering the supply chain analysis, impact assessment to the Breathable Films market size growth rate in several scenarios, and the measures to be undertaken by Breathable Films companies in response to the COVID-19 epidemic.

Segmentation by type: breakdown data from 2015 to 2020, in Section 2.3; and forecast to 2025 in section 11.7.

Polyethylene

Polypropylene

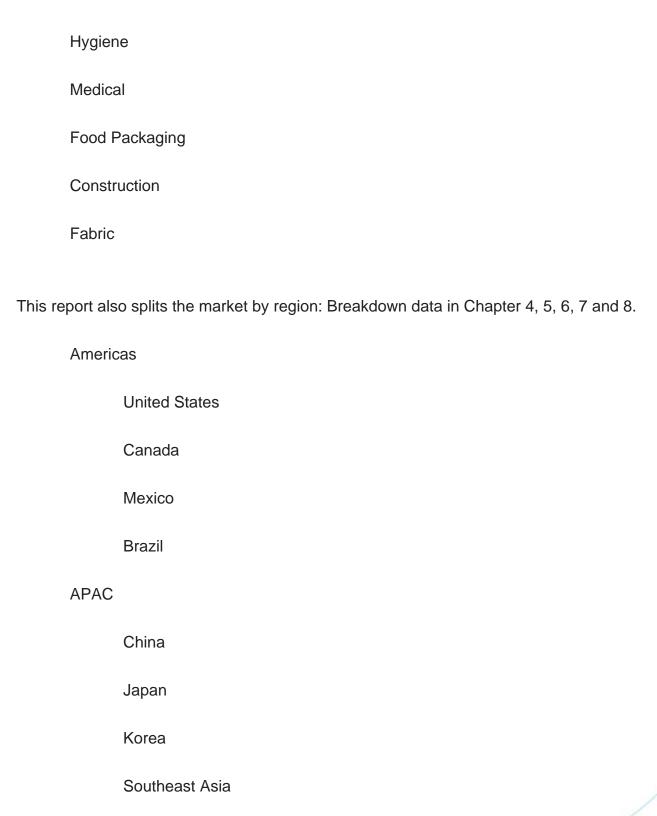
Polyurethane Polyether Block Amide

Co-Polyamide

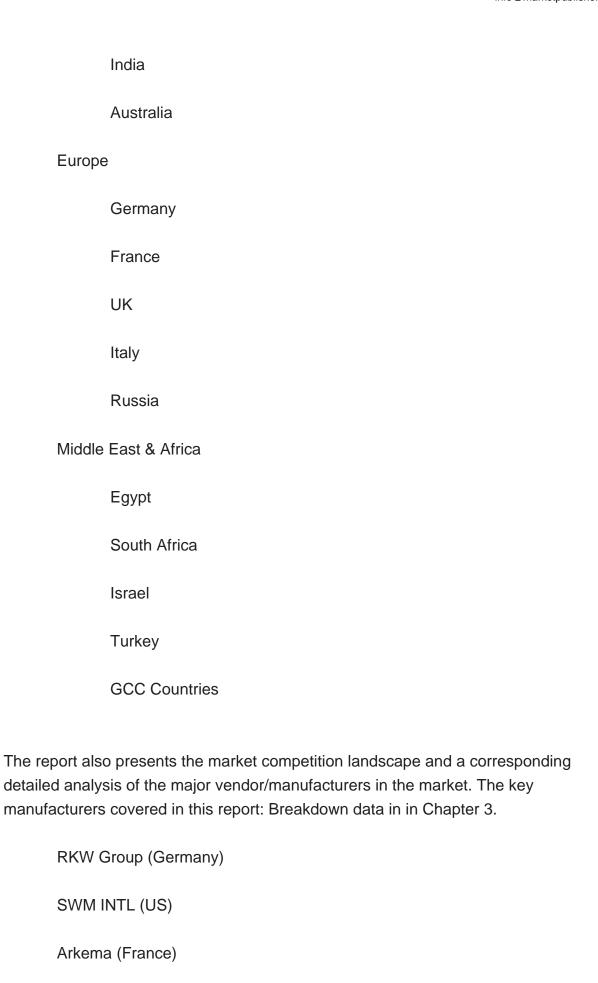


Polyether Ester

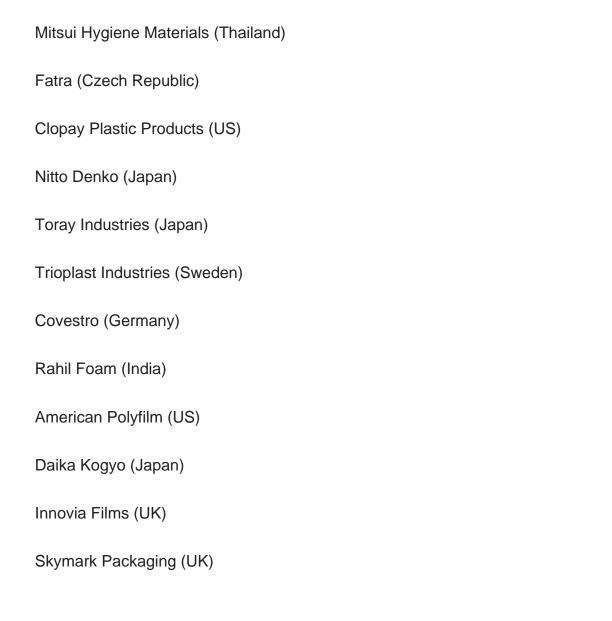
Segmentation by application: breakdown d	lata from 2015 to 2020, in Section 2.4; and
forecast to 2024 in section 11.8.	











In addition, this report discusses the key drivers influencing market growth, opportunities, the challenges and the risks faced by key manufacturers and the market as a whole. It also analyzes key emerging trends and their impact on present and future development.

Research objectives

To study and analyze the global Breathable Films consumption (value & volume) by key regions/countries, type and application, history data from 2015 to 2019, and forecast to 2025.

To understand the structure of Breathable Films market by identifying its various subsegments.



Focuses on the key global Breathable Films manufacturers, to define, describe and analyze the sales volume, value, market share, market competition landscape, SWOT analysis and development plans in next few years.

To analyze the Breathable Films with respect to individual growth trends, future prospects, and their contribution to the total market.

To share detailed information about the key factors influencing the growth of the market (growth potential, opportunities, drivers, industry-specific challenges and risks).

To project the consumption of Breathable Films submarkets, with respect to key regions (along with their respective key countries).

To analyze competitive developments such as expansions, agreements, new product launches, and acquisitions in the market.

To strategically profile the key players and comprehensively analyze their growth strategies.



Contents

1 SCOPE OF THE REPORT

- 1.1 Market Introduction
- 1.2 Research Objectives
- 1.3 Years Considered
- 1.4 Market Research Methodology
- 1.5 Data Source
- 1.6 Economic Indicators
- 1.7 Currency Considered

2 EXECUTIVE SUMMARY

- 2.1 World Market Overview
 - 2.1.1 Global Breathable Films Consumption 2015-2025
 - 2.1.2 Breathable Films Consumption CAGR by Region
- 2.2 Breathable Films Segment by Type
 - 2.2.1 Polyethylene
 - 2.2.2 Polypropylene
 - 2.2.3 Polyurethane Polyether Block Amide
 - 2.2.4 Co-Polyamide
 - 2.2.5 Polyether Ester
- 2.3 Breathable Films Consumption by Type
 - 2.3.1 Global Breathable Films Consumption Market Share by Type (2015-2020)
 - 2.3.2 Global Breathable Films Revenue and Market Share by Type (2015-2020)
 - 2.3.3 Global Breathable Films Sale Price by Type (2015-2020)
- 2.4 Breathable Films Segment by Application
 - 2.4.1 Hygiene
 - 2.4.2 Medical
 - 2.4.3 Food Packaging
 - 2.4.4 Construction
 - 2.4.5 Fabric
- 2.5 Breathable Films Consumption by Application
 - 2.5.1 Global Breathable Films Consumption Market Share by Type (2015-2020)
 - 2.5.2 Global Breathable Films Value and Market Share by Type (2015-2020)
 - 2.5.3 Global Breathable Films Sale Price by Type (2015-2020)

3 GLOBAL BREATHABLE FILMS BY COMPANY



- 3.1 Global Breathable Films Sales Market Share by Company
 - 3.1.1 Global Breathable Films Sales by Company (2018-2020)
 - 3.1.2 Global Breathable Films Sales Market Share by Company (2018-2020)
- 3.2 Global Breathable Films Revenue Market Share by Company
 - 3.2.1 Global Breathable Films Revenue by Company (2018-2020)
- 3.2.2 Global Breathable Films Revenue Market Share by Company (2018-2020)
- 3.3 Global Breathable Films Sale Price by Company
- 3.4 Global Breathable Films Manufacturing Base Distribution, Sales Area, Type by Company
- 3.4.1 Global Breathable Films Manufacturing Base Distribution and Sales Area by Company
 - 3.4.2 Players Breathable Films Products Offered
- 3.5 Market Concentration Rate Analysis
 - 3.5.1 Competition Landscape Analysis
 - 3.5.2 Concentration Ratio (CR3, CR5 and CR10) (2018-2020)
- 3.6 New Products and Potential Entrants
- 3.7 Mergers & Acquisitions, Expansion

4 BREATHABLE FILMS BY REGIONS

- 4.1 Breathable Films by Regions
- 4.2 Americas Breathable Films Consumption Growth
- 4.3 APAC Breathable Films Consumption Growth
- 4.4 Europe Breathable Films Consumption Growth
- 4.5 Middle East & Africa Breathable Films Consumption Growth

5 AMERICAS

- 5.1 Americas Breathable Films Consumption by Countries
 - 5.1.1 Americas Breathable Films Consumption by Countries (2015-2020)
 - 5.1.2 Americas Breathable Films Value by Countries (2015-2020)
- 5.2 Americas Breathable Films Consumption by Type
- 5.3 Americas Breathable Films Consumption by Application
- 5.4 United States
- 5.5 Canada
- 5.6 Mexico
- 5.7 Brazil
- 5.8 Key Economic Indicators of Few Americas Countries



6 APAC

- 6.1 APAC Breathable Films Consumption by Regions
 - 6.1.1 APAC Breathable Films Consumption by Regions (2015-2020)
 - 6.1.2 APAC Breathable Films Value by Regions (2015-2020)
- 6.2 APAC Breathable Films Consumption by Type
- 6.3 APAC Breathable Films Consumption by Application
- 6.4 China
- 6.5 Japan
- 6.6 Korea
- 6.7 Southeast Asia
- 6.8 India
- 6.9 Australia
- 6.10 Key Economic Indicators of Few APAC Regions

7 EUROPE

- 7.1 Europe Breathable Films by Countries
 - 7.1.1 Europe Breathable Films Consumption by Countries (2015-2020)
 - 7.1.2 Europe Breathable Films Value by Countries (2015-2020)
- 7.2 Europe Breathable Films Consumption by Type
- 7.3 Europe Breathable Films Consumption by Application
- 7.4 Germany
- 7.5 France
- 7.6 UK
- 7.7 Italy
- 7.8 Russia
- 7.9 Key Economic Indicators of Few Europe Countries

8 MIDDLE EAST & AFRICA

- 8.1 Middle East & Africa Breathable Films by Countries
- 8.1.1 Middle East & Africa Breathable Films Consumption by Countries (2015-2020)
- 8.1.2 Middle East & Africa Breathable Films Value by Countries (2015-2020)
- 8.2 Middle East & Africa Breathable Films Consumption by Type
- 8.3 Middle East & Africa Breathable Films Consumption by Application
- 8.4 Egypt
- 8.5 South Africa



- 8.6 Israel
- 8.7 Turkey
- 8.8 GCC Countries

9 MARKET DRIVERS, CHALLENGES AND TRENDS

- 9.1 Market Drivers and Impact
 - 9.1.1 Growing Demand from Key Regions
 - 9.1.2 Growing Demand from Key Applications and Potential Industries
- 9.2 Market Challenges and Impact
- 9.3 Market Trends

10 MARKETING, DISTRIBUTORS AND CUSTOMER

- 10.1 Sales Channel
 - 10.1.1 Direct Channels
 - 10.1.2 Indirect Channels
- 10.2 Breathable Films Distributors
- 10.3 Breathable Films Customer

11 GLOBAL BREATHABLE FILMS MARKET FORECAST

- 11.1 Global Breathable Films Consumption Forecast (2021-2025)
- 11.2 Global Breathable Films Forecast by Regions
 - 11.2.1 Global Breathable Films Forecast by Regions (2021-2025)
 - 11.2.2 Global Breathable Films Value Forecast by Regions (2021-2025)
 - 11.2.3 Americas Consumption Forecast
 - 11.2.4 APAC Consumption Forecast
 - 11.2.5 Europe Consumption Forecast
 - 11.2.6 Middle East & Africa Consumption Forecast
- 11.3 Americas Forecast by Countries
 - 11.3.1 United States Market Forecast
 - 11.3.2 Canada Market Forecast
 - 11.3.3 Mexico Market Forecast
 - 11.3.4 Brazil Market Forecast
- 11.4 APAC Forecast by Regions
 - 11.4.1 China Market Forecast
 - 11.4.2 Japan Market Forecast
 - 11.4.3 Korea Market Forecast



- 11.4.4 Southeast Asia Market Forecast
- 11.4.5 India Market Forecast
- 11.4.6 Australia Market Forecast
- 11.5 Europe Forecast by Countries
 - 11.5.1 Germany Market Forecast
 - 11.5.2 France Market Forecast
 - 11.5.3 UK Market Forecast
 - 11.5.4 Italy Market Forecast
 - 11.5.5 Russia Market Forecast
- 11.6 Middle East & Africa Forecast by Countries
 - 11.6.1 Egypt Market Forecast
 - 11.6.2 South Africa Market Forecast
 - 11.6.3 Israel Market Forecast
 - 11.6.4 Turkey Market Forecast
- 11.6.5 GCC Countries Market Forecast
- 11.7 Global Breathable Films Forecast by Type
- 11.8 Global Breathable Films Forecast by Application

12 KEY PLAYERS ANALYSIS

- 12.1 RKW Group (Germany)
 - 12.1.1 Company Information
 - 12.1.2 Breathable Films Product Offered
- 12.1.3 RKW Group (Germany) Breathable Films Sales, Revenue, Price and Gross Margin (2018-2020)
 - 12.1.4 Main Business Overview
 - 12.1.5 RKW Group (Germany) Latest Developments
- 12.2 SWM INTL (US)
 - 12.2.1 Company Information
 - 12.2.2 Breathable Films Product Offered
- 12.2.3 SWM INTL (US) Breathable Films Sales, Revenue, Price and Gross Margin (2018-2020)
 - 12.2.4 Main Business Overview
 - 12.2.5 SWM INTL (US) Latest Developments
- 12.3 Arkema (France)
 - 12.3.1 Company Information
 - 12.3.2 Breathable Films Product Offered
- 12.3.3 Arkema (France) Breathable Films Sales, Revenue, Price and Gross Margin (2018-2020)



- 12.3.4 Main Business Overview
- 12.3.5 Arkema (France) Latest Developments
- 12.4 Mitsui Hygiene Materials (Thailand)
 - 12.4.1 Company Information
 - 12.4.2 Breathable Films Product Offered
- 12.4.3 Mitsui Hygiene Materials (Thailand) Breathable Films Sales, Revenue, Price and Gross Margin (2018-2020)
 - 12.4.4 Main Business Overview
 - 12.4.5 Mitsui Hygiene Materials (Thailand) Latest Developments
- 12.5 Fatra (Czech Republic)
 - 12.5.1 Company Information
 - 12.5.2 Breathable Films Product Offered
- 12.5.3 Fatra (Czech Republic) Breathable Films Sales, Revenue, Price and Gross Margin (2018-2020)
 - 12.5.4 Main Business Overview
 - 12.5.5 Fatra (Czech Republic) Latest Developments
- 12.6 Clopay Plastic Products (US)
 - 12.6.1 Company Information
 - 12.6.2 Breathable Films Product Offered
- 12.6.3 Clopay Plastic Products (US) Breathable Films Sales, Revenue, Price and Gross Margin (2018-2020)
 - 12.6.4 Main Business Overview
 - 12.6.5 Clopay Plastic Products (US) Latest Developments
- 12.7 Nitto Denko (Japan)
 - 12.7.1 Company Information
 - 12.7.2 Breathable Films Product Offered
- 12.7.3 Nitto Denko (Japan) Breathable Films Sales, Revenue, Price and Gross Margin (2018-2020)
 - 12.7.4 Main Business Overview
 - 12.7.5 Nitto Denko (Japan) Latest Developments
- 12.8 Toray Industries (Japan)
 - 12.8.1 Company Information
 - 12.8.2 Breathable Films Product Offered
- 12.8.3 Toray Industries (Japan) Breathable Films Sales, Revenue, Price and Gross Margin (2018-2020)
 - 12.8.4 Main Business Overview
 - 12.8.5 Toray Industries (Japan) Latest Developments
- 12.9 Trioplast Industries (Sweden)
 - 12.9.1 Company Information



- 12.9.2 Breathable Films Product Offered
- 12.9.3 Trioplast Industries (Sweden) Breathable Films Sales, Revenue, Price and Gross Margin (2018-2020)
 - 12.9.4 Main Business Overview
 - 12.9.5 Trioplast Industries (Sweden) Latest Developments
- 12.10 Covestro (Germany)
 - 12.10.1 Company Information
 - 12.10.2 Breathable Films Product Offered
- 12.10.3 Covestro (Germany) Breathable Films Sales, Revenue, Price and Gross Margin (2018-2020)
 - 12.10.4 Main Business Overview
 - 12.10.5 Covestro (Germany) Latest Developments
- 12.11 Rahil Foam (India)
 - 12.11.1 Company Information
 - 12.11.2 Breathable Films Product Offered
- 12.11.3 Rahil Foam (India) Breathable Films Sales, Revenue, Price and Gross Margin (2018-2020)
 - 12.11.4 Main Business Overview
 - 12.11.5 Rahil Foam (India) Latest Developments
- 12.12 American Polyfilm (US)
 - 12.12.1 Company Information
 - 12.12.2 Breathable Films Product Offered
- 12.12.3 American Polyfilm (US) Breathable Films Sales, Revenue, Price and Gross Margin (2018-2020)
 - 12.12.4 Main Business Overview
 - 12.12.5 American Polyfilm (US) Latest Developments
- 12.13 Daika Kogyo (Japan)
 - 12.13.1 Company Information
 - 12.13.2 Breathable Films Product Offered
- 12.13.3 Daika Kogyo (Japan) Breathable Films Sales, Revenue, Price and Gross Margin (2018-2020)
 - 12.13.4 Main Business Overview
 - 12.13.5 Daika Kogyo (Japan) Latest Developments
- 12.14 Innovia Films (UK)
 - 12.14.1 Company Information
 - 12.14.2 Breathable Films Product Offered
- 12.14.3 Innovia Films (UK) Breathable Films Sales, Revenue, Price and Gross Margin (2018-2020)
 - 12.14.4 Main Business Overview



- 12.14.5 Innovia Films (UK) Latest Developments
- 12.15 Skymark Packaging (UK)
 - 12.15.1 Company Information
 - 12.15.2 Breathable Films Product Offered
- 12.15.3 Skymark Packaging (UK) Breathable Films Sales, Revenue, Price and Gross Margin (2018-2020)
 - 12.15.4 Main Business Overview
 - 12.15.5 Skymark Packaging (UK) Latest Developments

13 RESEARCH FINDINGS AND CONCLUSION



List Of Tables

LIST OF TABLES

- Table 1. Research Methodology
- Table 2. Data Source
- Table 3. Breathable Films Consumption CAGR by Region 2015-2025 (\$ Millions)
- Table 4. Major Players of Polyethylene
- Table 5. Major Players of Polypropylene
- Table 6. Major Players of Polyurethane Polyether Block Amide
- Table 7. Major Players of Co-Polyamide
- Table 8. Major Players of Polyether Ester
- Table 9. Global Consumption Sales by Type (2015-2020)
- Table 10. Global Breathable Films Consumption Market Share by Type (2015-2020)
- Table 11. Global Breathable Films Revenue by Type (2015-2020) (\$ million)
- Table 12. Global Breathable Films Value Market Share by Type (2015-2020) (\$ Millions)
- Table 13. Global Breathable Films Sale Price by Type (2015-2020)
- Table 14. Global Consumption Sales by Application (2015-2020)
- Table 15. Global Breathable Films Consumption Market Share by Application (2015-2020)
- Table 16. Global Breathable Films Value by Application (2015-2020)
- Table 17. Global Breathable Films Value Market Share by Application (2015-2020)
- Table 18. Global Breathable Films Sale Price by Application (2015-2020)
- Table 19. Global Breathable Films Sales by Company (2017-2019) (K MT)
- Table 20. Global Breathable Films Sales Market Share by Company (2017-2019)
- Table 21. Global Breathable Films Revenue by Company (2017-2019) (\$ Millions)
- Table 22. Global Breathable Films Revenue Market Share by Company (2017-2019)
- Table 23. Global Breathable Films Sale Price by Company (2017-2019)
- Table 24. Global Breathable Films Manufacturing Base Distribution and Sales Area by Manufacturers
- Table 25. Players Breathable Films Products Offered
- Table 26. Breathable Films Concentration Ratio (CR3, CR5 and CR10) (2017-2019)
- Table 27. Global Breathable Films Consumption by Regions 2015-2020 (K MT)
- Table 28. Global Breathable Films Consumption Market Share by Regions 2015-2020
- Table 29. Global Breathable Films Value by Regions 2015-2020 (\$ Millions)
- Table 30. Global Breathable Films Value Market Share by Regions 2015-2020
- Table 31. Americas Breathable Films Consumption by Countries (2015-2020) (K MT)
- Table 32. Americas Breathable Films Consumption Market Share by Countries (2015-2020)



- Table 33. Americas Breathable Films Value by Countries (2015-2020) (\$ Millions)
- Table 34. Americas Breathable Films Value Market Share by Countries (2015-2020)
- Table 35. Americas Breathable Films Consumption by Type (2015-2020) (K MT)
- Table 36. Americas Breathable Films Consumption Market Share by Type (2015-2020)
- Table 37. Americas Breathable Films Consumption by Application (2015-2020) (K MT)
- Table 38. Americas Breathable Films Consumption Market Share by Application (2015-2020)
- Table 39. APAC Breathable Films Consumption by Regions (2015-2020) (K MT)
- Table 40. APAC Breathable Films Consumption Market Share by Regions (2015-2020)
- Table 41. APAC Breathable Films Value by Regions (2015-2020) (\$ Millions)
- Table 42. APAC Breathable Films Value Market Share by Regions (2015-2020)
- Table 43. APAC Breathable Films Consumption by Type (2015-2020) (K MT)
- Table 44. APAC Breathable Films Consumption Market Share by Type (2015-2020)
- Table 45. APAC Breathable Films Consumption by Application (2015-2020) (K MT)
- Table 46. APAC Breathable Films Consumption Market Share by Application (2015-2020)
- Table 47. Europe Breathable Films Consumption by Countries (2015-2020) (K MT)
- Table 48. Europe Breathable Films Consumption Market Share by Countries (2015-2020)
- Table 49. Europe Breathable Films Value by Countries (2015-2020) (\$ Millions)
- Table 50. Europe Breathable Films Value Market Share by Countries (2015-2020)
- Table 51. Europe Breathable Films Consumption by Type (2015-2020) (K MT)
- Table 52. Europe Breathable Films Consumption Market Share by Type (2015-2020)
- Table 53. Europe Breathable Films Consumption by Application (2015-2020) (K MT)
- Table 54. Europe Breathable Films Consumption Market Share by Application (2015-2020)
- Table 55. Middle East & Africa Breathable Films Consumption by Countries (2015-2020) (K MT)
- Table 56. Middle East & Africa Breathable Films Consumption Market Share by Countries (2015-2020)
- Table 57. Middle East & Africa Breathable Films Value by Countries (2015-2020) (\$ Millions)
- Table 58. Middle East & Africa Breathable Films Value Market Share by Countries (2015-2020)
- Table 59. Middle East & Africa Breathable Films Consumption by Type (2015-2020) (K MT)
- Table 60. Middle East & Africa Breathable Films Consumption Market Share by Type (2015-2020)
- Table 61. Middle East & Africa Breathable Films Consumption by Application



(2015-2020) (K MT)

Table 62. Middle East & Africa Breathable Films Consumption Market Share by Application (2015-2020)

Table 63. Breathable Films Distributors List

Table 64. Breathable Films Customer List

Table 65. Global Breathable Films Consumption Forecast by Countries (2021-2025) (K MT)

Table 66. Global Breathable Films Consumption Market Forecast by Regions

Table 67. Global Breathable Films Value Forecast by Countries (2021-2025) (\$ Millions)

Table 68. Global Breathable Films Value Market Share Forecast by Regions

Table 69. Global Breathable Films Consumption Forecast by Type (2021-2025) (K MT)

Table 70. Global Breathable Films Consumption Market Share Forecast by Type (2021-2025)

Table 71. Global Breathable Films Value Forecast by Type (2021-2025) (\$ Millions)

Table 72. Global Breathable Films Value Market Share Forecast by Type (2021-2025)

Table 73. Global Breathable Films Consumption Forecast by Application (2021-2025) (K MT)

Table 74. Global Breathable Films Consumption Market Share Forecast by Application (2021-2025)

Table 75. Global Breathable Films Value Forecast by Application (2021-2025) (\$ Millions)

Table 76. Global Breathable Films Value Market Share Forecast by Application (2021-2025)

Table 77. RKW Group (Germany) Product Offered

Table 78. RKW Group (Germany) Breathable Films Sales (K MT), Revenue (\$ Million),

Price (USD/MT) and Gross Margin (2018-2020E)

Table 79. RKW Group (Germany) Main Business

Table 80. RKW Group (Germany) Latest Developments

Table 81. RKW Group (Germany) Basic Information, Company Total Revenue (in \$

million), Breathable Films Manufacturing Base, Sales Area and Its Competitors

Table 82. SWM INTL (US) Product Offered

Table 83. SWM INTL (US) Breathable Films Sales (K MT), Revenue (\$ Million), Price (USD/MT) and Gross Margin (2018-2020E)

Table 84. SWM INTL (US) Main Business

Table 85. SWM INTL (US) Latest Developments

Table 86. SWM INTL (US) Basic Information, Company Total Revenue (in \$ million),

Breathable Films Manufacturing Base, Sales Area and Its Competitors

Table 87. Arkema (France) Product Offered

Table 88. Arkema (France) Breathable Films Sales (K MT), Revenue (\$ Million), Price



(USD/MT) and Gross Margin (2018-2020E)

Table 89. Arkema (France) Main Business

Table 90. Arkema (France) Latest Developments

Table 91. Arkema (France) Basic Information, Company Total Revenue (in \$ million),

Breathable Films Manufacturing Base, Sales Area and Its Competitors

Table 92. Mitsui Hygiene Materials (Thailand) Product Offered

Table 93. Mitsui Hygiene Materials (Thailand) Breathable Films Sales (K MT), Revenue

(\$ Million), Price (USD/MT) and Gross Margin (2018-2020E)

Table 94. Mitsui Hygiene Materials (Thailand) Main Business

Table 95. Mitsui Hygiene Materials (Thailand) Latest Developments

Table 96. Mitsui Hygiene Materials (Thailand) Basic Information, Company Total

Revenue (in \$ million), Breathable Films Manufacturing Base, Sales Area and Its Competitors

Table 97. Fatra (Czech Republic) Product Offered

Table 98. Fatra (Czech Republic) Breathable Films Sales (K MT), Revenue (\$ Million),

Price (USD/MT) and Gross Margin (2018-2020E)

Table 99. Fatra (Czech Republic) Main Business

Table 100. Fatra (Czech Republic) Latest Developments

Table 101. Fatra (Czech Republic) Basic Information, Company Total Revenue (in \$

million), Breathable Films Manufacturing Base, Sales Area and Its Competitors

Table 102. Clopay Plastic Products (US) Product Offered

Table 103. Clopay Plastic Products (US) Breathable Films Sales (K MT), Revenue (\$

Million), Price (USD/MT) and Gross Margin (2018-2020E)

Table 104. Clopay Plastic Products (US) Main Business

Table 105. Clopay Plastic Products (US) Latest Developments

Table 106. Clopay Plastic Products (US) Basic Information, Company Total Revenue (in

\$ million), Breathable Films Manufacturing Base, Sales Area and Its Competitors

Table 107. Nitto Denko (Japan) Product Offered

Table 108. Nitto Denko (Japan) Basic Information, Company Total Revenue (in \$

million), Breathable Films Manufacturing Base, Sales Area and Its Competitors

Table 109. Nitto Denko (Japan) Main Business

Table 110. Nitto Denko (Japan) Latest Developments

Table 111. Nitto Denko (Japan) Breathable Films Sales (K MT), Revenue (\$ Million),

Price (USD/MT) and Gross Margin (2018-2020E)

Table 112. Toray Industries (Japan) Product Offered

Table 113. Toray Industries (Japan) Breathable Films Sales (K MT), Revenue (\$

Million), Price (USD/MT) and Gross Margin (2018-2020E)

Table 114. Toray Industries (Japan) Main Business

Table 115. Toray Industries (Japan) Latest Developments



Table 116. Toray Industries (Japan) Basic Information, Company Total Revenue (in \$ million), Breathable Films Manufacturing Base, Sales Area and Its Competitors

Table 117. Trioplast Industries (Sweden) Product Offered

Table 118. Trioplast Industries (Sweden) Breathable Films Sales (K MT), Revenue (\$

Million), Price (USD/MT) and Gross Margin (2018-2020E)

Table 119. Trioplast Industries (Sweden) Main Business

Table 120. Trioplast Industries (Sweden) Latest Developments

Table 121. Trioplast Industries (Sweden) Basic Information, Company Total Revenue

(in \$ million), Breathable Films Manufacturing Base, Sales Area and Its Competitors

Table 122. Covestro (Germany) Product Offered

Table 123. Covestro (Germany) Breathable Films Sales (K MT), Revenue (\$ Million),

Price (USD/MT) and Gross Margin (2018-2020E)

Table 124. Covestro (Germany) Main Business

Table 125. Covestro (Germany) Latest Developments

Table 126. Covestro (Germany) Basic Information, Company Total Revenue (in \$

million), Breathable Films Manufacturing Base, Sales Area and Its Competitors

Table 127. Rahil Foam (India) Product Offered

Table 128. Rahil Foam (India) Breathable Films Sales (K MT), Revenue (\$ Million),

Price (USD/MT) and Gross Margin (2018-2020E)

Table 129. Rahil Foam (India) Main Business

Table 130. Rahil Foam (India) Basic Information, Manufacturing Base, Sales Area and Its Competitors

Table 131. Rahil Foam (India) Latest Developments

Table 132. American Polyfilm (US) Product Offered

Table 133. American Polyfilm (US) Breathable Films Sales (K MT), Revenue (\$ Million),

Price (USD/MT) and Gross Margin (2018-2020E)

Table 134. American Polyfilm (US) Main Business

Table 135. American Polyfilm (US) Basic Information, Manufacturing Base, Sales Area and Its Competitors

Table 136. American Polyfilm (US) Latest Developments

Table 137. Daika Kogyo (Japan) Product Offered

Table 138. Daika Kogyo (Japan) Breathable Films Sales (K MT), Revenue (\$ Million),

Price (USD/MT) and Gross Margin (2018-2020E)

Table 139. Daika Kogyo (Japan) Main Business

Table 140. Daika Kogyo (Japan) Latest Developments

Table 141. Daika Kogyo (Japan) Basic Information, Manufacturing Base, Sales Area and Its Competitors

Table 142. Innovia Films (UK) Product Offered

Table 143. Innovia Films (UK) Breathable Films Sales (K MT), Revenue (\$ Million),



Price (USD/MT) and Gross Margin (2018-2020E)

Table 144. Innovia Films (UK) Main Business

Table 145. Innovia Films (UK) Latest Developments

Table 146. Innovia Films (UK) Basic Information, Manufacturing Base, Sales Area and Its Competitors

Table 147. Skymark Packaging (UK) Product Offered

Table 148. Skymark Packaging (UK) Breathable Films Sales (K MT), Revenue (\$

Million), Price (USD/MT) and Gross Margin (2018-2020E)

Table 149. Skymark Packaging (UK) Main Business

Table 150. Skymark Packaging (UK) Latest Developments

Table 151. Skymark Packaging (UK) Basic Information, Manufacturing Base, Sales

Area and Its Competitors



List Of Figures

LIST OF FIGURES

- Figure 1. Picture of Breathable Films
- Figure 2. Breathable Films Report Years Considered
- Figure 3. Market Research Methodology
- Figure 4. Global Breathable Films Consumption Growth Rate 2015-2025 (K MT)
- Figure 5. Global Breathable Films Value Growth Rate 2015-2025 (\$ Millions)
- Figure 6. Product Picture of Polyethylene
- Figure 7. Product Picture of Polypropylene
- Figure 8. Product Picture of Polyurethane Polyether Block Amide
- Figure 9. Product Picture of Co-Polyamide
- Figure 10. Product Picture of Polyether Ester
- Figure 11. Global Breathable Films Consumption Market Share by Type (2015-2020)
- Figure 12. Global Breathable Films Value Market Share by Type (2015-2020)
- Figure 13. Breathable Films Consumed in Hygiene
- Figure 14. Global Breathable Films Market: Hygiene (2015-2020) (K MT)
- Figure 15. Global Breathable Films Market: Hygiene (2015-2020) (\$ Millions)
- Figure 16. Breathable Films Consumed in Medical
- Figure 17. Global Breathable Films Market: Medical (2015-2020) (K MT)
- Figure 18. Global Breathable Films Market: Medical (2015-2020) (\$ Millions)
- Figure 19. Breathable Films Consumed in Food Packaging
- Figure 20. Global Breathable Films Market: Food Packaging (2015-2020) (K MT)
- Figure 21. Global Breathable Films Market: Food Packaging (2015-2020) (\$ Millions)
- Figure 22. Breathable Films Consumed in Construction
- Figure 23. Global Breathable Films Market: Construction (2015-2020) (K MT)
- Figure 24. Global Breathable Films Market: Construction (2015-2020) (\$ Millions)
- Figure 25. Breathable Films Consumed in Fabric
- Figure 26. Global Breathable Films Market: Fabric (2015-2020) (K MT)
- Figure 27. Global Breathable Films Market: Fabric (2015-2020) (\$ Millions)
- Figure 28. Global Breathable Films Consumption Market Share by Application (2015-2020)
- Figure 29. Global Breathable Films Value Market Share by Application (2015-2020)
- Figure 30. Global Breathable Films Sales Market Share by Company in 2017
- Figure 31. Global Breathable Films Sales Market Share by Company in 2019
- Figure 32. Global Breathable Films Revenue Market Share by Company in 2017
- Figure 33. Global Breathable Films Revenue Market Share by Company in 2019
- Figure 34. Global Breathable Films Sale Price by Company in 2019



- Figure 35. Global Breathable Films Consumption Market Share by Regions 2015-2020
- Figure 36. Global Breathable Films Value Market Share by Regions 2015-2020
- Figure 37. Americas Breathable Films Consumption 2015-2020 (K MT)
- Figure 38. Americas Breathable Films Value 2015-2020 (\$ Millions)
- Figure 39. APAC Breathable Films Consumption 2015-2020 (K MT)
- Figure 40. APAC Breathable Films Value 2015-2020 (\$ Millions)
- Figure 41. Europe Breathable Films Consumption 2015-2020 (K MT)
- Figure 42. Europe Breathable Films Value 2015-2020 (\$ Millions)
- Figure 43. Middle East & Africa Breathable Films Consumption 2015-2020 (K MT)
- Figure 44. Middle East & Africa Breathable Films Value 2015-2020 (\$ Millions)
- Figure 45. Americas Breathable Films Consumption Market Share by Countries in 2019
- Figure 46. Americas Breathable Films Value Market Share by Countries in 2019
- Figure 47. Americas Breathable Films Consumption Market Share by Type in 2019
- Figure 48. Americas Breathable Films Consumption Market Share by Application in 2019
- Figure 49. United States Breathable Films Consumption Growth 2015-2020 (K MT)
- Figure 50. United States Breathable Films Value Growth 2015-2020 (\$ Millions)
- Figure 51. Canada Breathable Films Consumption Growth 2015-2020 (K MT)
- Figure 52. Canada Breathable Films Value Growth 2015-2020 (\$ Millions)
- Figure 53. Mexico Breathable Films Consumption Growth 2015-2020 (K MT)
- Figure 54. Mexico Breathable Films Value Growth 2015-2020 (\$ Millions)
- Figure 55. APAC Breathable Films Consumption Market Share by Countries in 2019
- Figure 56. APAC Breathable Films Value Market Share by Regions in 2019
- Figure 57. APAC Breathable Films Consumption Market Share by Type in 2019
- Figure 58. APAC Breathable Films Consumption Market Share by Application in 2019
- Figure 59. China Breathable Films Consumption Growth 2015-2020 (K MT)
- Figure 60. China Breathable Films Value Growth 2015-2020 (\$ Millions)
- Figure 61. Japan Breathable Films Consumption Growth 2015-2020 (K MT)
- Figure 62. Japan Breathable Films Value Growth 2015-2020 (\$ Millions)
- Figure 63. Korea Breathable Films Consumption Growth 2015-2020 (K MT)
- Figure 64. Korea Breathable Films Value Growth 2015-2020 (\$ Millions)
- Figure 65. Southeast Asia Breathable Films Consumption Growth 2015-2020 (K MT)
- Figure 66. Southeast Asia Breathable Films Value Growth 2015-2020 (\$ Millions)
- Figure 67. India Breathable Films Consumption Growth 2015-2020 (K MT)
- Figure 68. India Breathable Films Value Growth 2015-2020 (\$ Millions)
- Figure 69. Australia Breathable Films Consumption Growth 2015-2020 (K MT)
- Figure 70. Australia Breathable Films Value Growth 2015-2020 (\$ Millions)
- Figure 71. Europe Breathable Films Consumption Market Share by Countries in 2019
- Figure 72. Europe Breathable Films Value Market Share by Countries in 2019



- Figure 73. Europe Breathable Films Consumption Market Share by Type in 2019
- Figure 74. Europe Breathable Films Consumption Market Share by Application in 2019
- Figure 75. Germany Breathable Films Consumption Growth 2015-2020 (K MT)
- Figure 76. Germany Breathable Films Value Growth 2015-2020 (\$ Millions)
- Figure 77. France Breathable Films Consumption Growth 2015-2020 (K MT)
- Figure 78. France Breathable Films Value Growth 2015-2020 (\$ Millions)
- Figure 79. UK Breathable Films Consumption Growth 2015-2020 (K MT)
- Figure 80. UK Breathable Films Value Growth 2015-2020 (\$ Millions)
- Figure 81. Italy Breathable Films Consumption Growth 2015-2020 (K MT)
- Figure 82. Italy Breathable Films Value Growth 2015-2020 (\$ Millions)
- Figure 83. Russia Breathable Films Consumption Growth 2015-2020 (K MT)
- Figure 84. Russia Breathable Films Value Growth 2015-2020 (\$ Millions)
- Figure 85. Middle East & Africa Breathable Films Consumption Market Share by Countries in 2019
- Figure 86. Middle East & Africa Breathable Films Value Market Share by Countries in 2019
- Figure 87. Middle East & Africa Breathable Films Consumption Market Share by Type in 2019
- Figure 88. Middle East & Africa Breathable Films Consumption Market Share by Application in 2019
- Figure 89. Egypt Breathable Films Consumption Growth 2015-2020 (K MT)
- Figure 90. Egypt Breathable Films Value Growth 2015-2020 (\$ Millions)
- Figure 91. South Africa Breathable Films Consumption Growth 2015-2020 (K MT)
- Figure 92. South Africa Breathable Films Value Growth 2015-2020 (\$ Millions)
- Figure 93. Israel Breathable Films Consumption Growth 2015-2020 (K MT)
- Figure 94. Israel Breathable Films Value Growth 2015-2020 (\$ Millions)
- Figure 95. Turkey Breathable Films Consumption Growth 2015-2020 (K MT)
- Figure 96. Turkey Breathable Films Value Growth 2015-2020 (\$ Millions)
- Figure 97. GCC Countries Breathable Films Consumption Growth 2015-2020 (K MT)
- Figure 98. GCC Countries Breathable Films Value Growth 2015-2020 (\$ Millions)
- Figure 99. Global Breathable Films Consumption Growth Rate Forecast (2021-2025) (K MT)
- Figure 100. Global Breathable Films Value Growth Rate Forecast (2021-2025) (\$ Millions)
- Figure 101. Americas Breathable Films Consumption 2021-2025 (K MT)
- Figure 102. Americas Breathable Films Value 2021-2025 (\$ Millions)
- Figure 103. APAC Breathable Films Consumption 2021-2025 (K MT)
- Figure 104. APAC Breathable Films Value 2021-2025 (\$ Millions)
- Figure 105. Europe Breathable Films Consumption 2021-2025 (K MT)



- Figure 106. Europe Breathable Films Value 2021-2025 (\$ Millions)
- Figure 107. Middle East & Africa Breathable Films Consumption 2021-2025 (K MT)
- Figure 108. Middle East & Africa Breathable Films Value 2021-2025 (\$ Millions)
- Figure 109. United States Breathable Films Consumption 2021-2025 (K MT)
- Figure 110. United States Breathable Films Value 2021-2025 (\$ Millions)
- Figure 111. Canada Breathable Films Consumption 2021-2025 (K MT)
- Figure 112. Canada Breathable Films Value 2021-2025 (\$ Millions)
- Figure 113. Mexico Breathable Films Consumption 2021-2025 (K MT)
- Figure 114. Mexico Breathable Films Value 2021-2025 (\$ Millions)
- Figure 115. Brazil Breathable Films Consumption 2021-2025 (K MT)
- Figure 116. Brazil Breathable Films Value 2021-2025 (\$ Millions)
- Figure 117. China Breathable Films Consumption 2021-2025 (K MT)
- Figure 118. China Breathable Films Value 2021-2025 (\$ Millions)
- Figure 119. Japan Breathable Films Consumption 2021-2025 (K MT)
- Figure 120. Japan Breathable Films Value 2021-2025 (\$ Millions)
- Figure 121. Korea Breathable Films Consumption 2021-2025 (K MT)
- Figure 122. Korea Breathable Films Value 2021-2025 (\$ Millions)
- Figure 123. Southeast Asia Breathable Films Consumption 2021-2025 (K MT)
- Figure 124. Southeast Asia Breathable Films Value 2021-2025 (\$ Millions)
- Figure 125. India Breathable Films Consumption 2021-2025 (K MT)
- Figure 126. India Breathable Films Value 2021-2025 (\$ Millions)
- Figure 127. Australia Breathable Films Consumption 2021-2025 (K MT)
- Figure 128. Australia Breathable Films Value 2021-2025 (\$ Millions)
- Figure 129. Germany Breathable Films Consumption 2021-2025 (K MT)
- Figure 130. Germany Breathable Films Value 2021-2025 (\$ Millions)
- Figure 131. France Breathable Films Consumption 2021-2025 (K MT)
- Figure 132. France Breathable Films Value 2021-2025 (\$ Millions)
- Figure 133. UK Breathable Films Consumption 2021-2025 (K MT)
- Figure 134. UK Breathable Films Value 2021-2025 (\$ Millions)
- Figure 135. Italy Breathable Films Consumption 2021-2025 (K MT)
- Figure 136. Italy Breathable Films Value 2021-2025 (\$ Millions)
- Figure 137. Russia Breathable Films Consumption 2021-2025 (K MT)
- Figure 138. Russia Breathable Films Value 2021-2025 (\$ Millions)
- Figure 139. Spain Breathable Films Consumption 2021-2025 (K MT)
- Figure 140. Spain Breathable Films Value 2021-2025 (\$ Millions)
- Figure 141. Egypt Breathable Films Consumption 2021-2025 (K MT)
- Figure 142. Egypt Breathable Films Value 2021-2025 (\$ Millions)
- Figure 143. South Africa Breathable Films Consumption 2021-2025 (K MT)
- Figure 144. South Africa Breathable Films Value 2021-2025 (\$ Millions)



- Figure 145. Israel Breathable Films Consumption 2021-2025 (K MT)
- Figure 146. Israel Breathable Films Value 2021-2025 (\$ Millions)
- Figure 147. Turkey Breathable Films Consumption 2021-2025 (K MT)
- Figure 148. Turkey Breathable Films Value 2021-2025 (\$ Millions)
- Figure 149. GCC Countries Breathable Films Consumption 2021-2025 (K MT)
- Figure 150. GCC Countries Breathable Films Value 2021-2025 (\$ Millions)
- Figure 151. RKW Group (Germany) Breathable Films Market Share (2018-2020)
- Figure 152. SWM INTL (US) Breathable Films Market Share (2018-2020)
- Figure 153. Arkema (France) Breathable Films Market Share (2018-2020)
- Figure 154. Mitsui Hygiene Materials (Thailand) Breathable Films Market Share (2018-2020)
- Figure 155. Fatra (Czech Republic) Breathable Films Market Share (2018-2020)
- Figure 156. Clopay Plastic Products (US) Breathable Films Market Share (2018-2020)
- Figure 157. Nitto Denko (Japan) Breathable Films Market Share (2018-2020)
- Figure 158. Toray Industries (Japan) Breathable Films Market Share (2018-2020)
- Figure 159. Trioplast Industries (Sweden) Breathable Films Market Share (2018-2020)
- Figure 160. Covestro (Germany) Breathable Films Market Share (2018-2020)
- Figure 161. Rahil Foam (India) Breathable Films Market Share (2018-2020)
- Figure 162. American Polyfilm (US) Breathable Films Market Share (2018-2020)
- Figure 163. Daika Kogyo (Japan) Breathable Films Market Share (2018-2020)
- Figure 164. Innovia Films (UK) Breathable Films Market Share (2018-2020)
- Figure 165. Skymark Packaging (UK) Breathable Films Market Share (2018-2020)



I would like to order

Product name: Global Breathable Films Market Growth 2020-2025

Product link: https://marketpublishers.com/r/G7EC1B05046BEN.html

Price: US\$ 3,660.00 (Single User License / Electronic Delivery)

If you want to order Corporate License or Hard Copy, please, contact our Customer

Service:

info@marketpublishers.com

Payment

To pay by Credit Card (Visa, MasterCard, American Express, PayPal), please, click button on product page https://marketpublishers.com/r/G7EC1B05046BEN.html

To pay by Wire Transfer, please, fill in your contact details in the form below:

First name:	
Last name:	
Email:	
Company:	
Address:	
City:	
Zip code:	
Country:	
Tel:	
Fax:	
Your message:	
	**All fields are required
	Custumer signature

Please, note that by ordering from marketpublishers.com you are agreeing to our Terms & Conditions at https://marketpublishers.com/docs/terms.html

To place an order via fax simply print this form, fill in the information below and fax the completed form to +44 20 7900 3970