

Global Breath Freshener Spray Market Growth 2023-2029

https://marketpublishers.com/r/GD8630D93D96EN.html

Date: January 2023

Pages: 120

Price: US\$ 3,660.00 (Single User License)

ID: GD8630D93D96EN

Abstracts

The report requires updating with new data and is sent in 48 hours after order is placed.

The spray used for oral cleaning is mainly composed of cetyl chloramine (CPC) with its own sterilization and anti-plaque effects, mint extract, propolis and other natural ingredients, without artificial additives, sugar-free and alcohol-free, suitable for pregnant women, Drivers and people with oral ulcers can use it with confidence.

LPI (LP Information)' newest research report, the "Breath Freshener Spray Industry Forecast" looks at past sales and reviews total world Breath Freshener Spray sales in 2022, providing a comprehensive analysis by region and market sector of projected Breath Freshener Spray sales for 2023 through 2029. With Breath Freshener Spray sales broken down by region, market sector and sub-sector, this report provides a detailed analysis in US\$ millions of the world Breath Freshener Spray industry.

This Insight Report provides a comprehensive analysis of the global Breath Freshener Spray landscape and highlights key trends related to product segmentation, company formation, revenue, and market share, latest development, and M&A activity. This report also analyzes the strategies of leading global companies with a focus on Breath Freshener Spray portfolios and capabilities, market entry strategies, market positions, and geographic footprints, to better understand these firms' unique position in an accelerating global Breath Freshener Spray market.

This Insight Report evaluates the key market trends, drivers, and affecting factors shaping the global outlook for Breath Freshener Spray and breaks down the forecast by type, by application, geography, and market size to highlight emerging pockets of opportunity. With a transparent methodology based on hundreds of bottom-up



qualitative and quantitative market inputs, this study forecast offers a highly nuanced view of the current state and future trajectory in the global Breath Freshener Spray.

The global Breath Freshener Spray market size is projected to grow from US\$ million in 2022 to US\$ million in 2029; it is expected to grow at a CAGR of % from 2023 to 2029.

United States market for Breath Freshener Spray is estimated to increase from US\$ million in 2022 to US\$ million by 2029, at a CAGR of % from 2023 through 2029.

China market for Breath Freshener Spray is estimated to increase from US\$ million in 2022 to US\$ million by 2029, at a CAGR of % from 2023 through 2029.

Europe market for Breath Freshener Spray is estimated to increase from US\$ million in 2022 to US\$ million by 2029, at a CAGR of % from 2023 through 2029.

Global key Breath Freshener Spray players cover Listerine, Colgate, Oral-B, Propolinse, SUNSTAR, Toothfilm, TheraBreath, DARLIE and BleuM, etc. In terms of revenue, the global two largest companies occupied for a share nearly % in 2022.

This report presents a comprehensive overview, market shares, and growth opportunities of Breath Freshener Spray market by product type, application, key manufacturers and key regions and countries.

Market Segmentation:

Segmentation by type

Fresh Breath

Anti-Sensitive

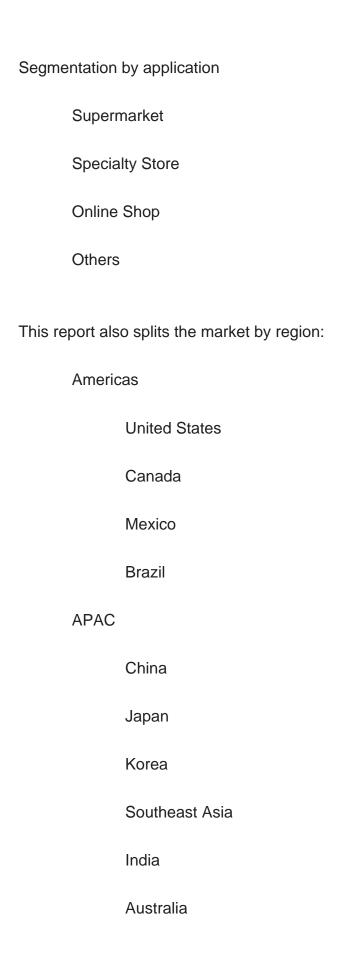
Anti-Moth Repair

Gum Automotivee

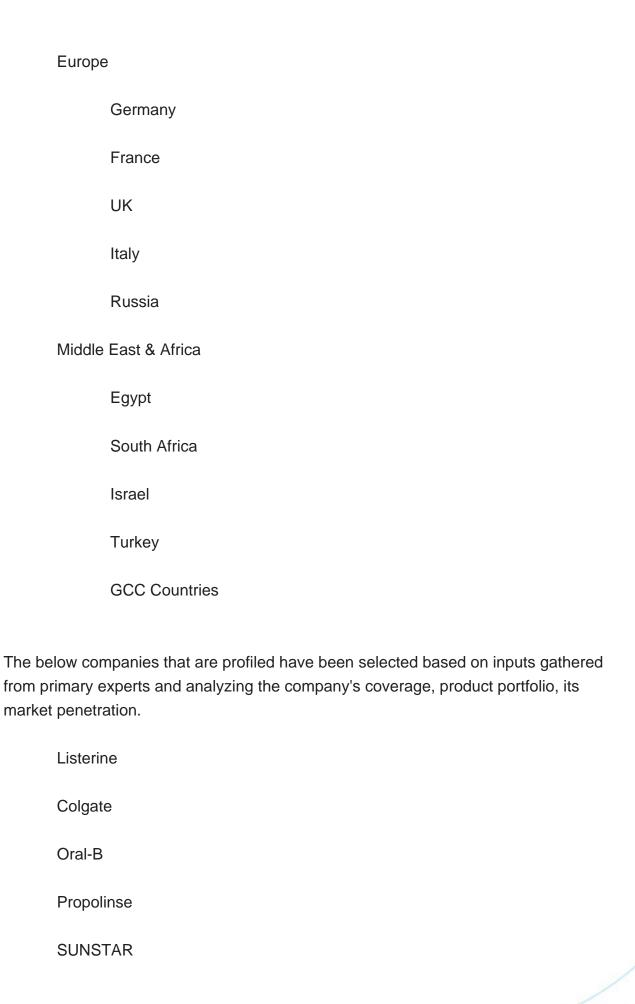
Others

Antibacterial

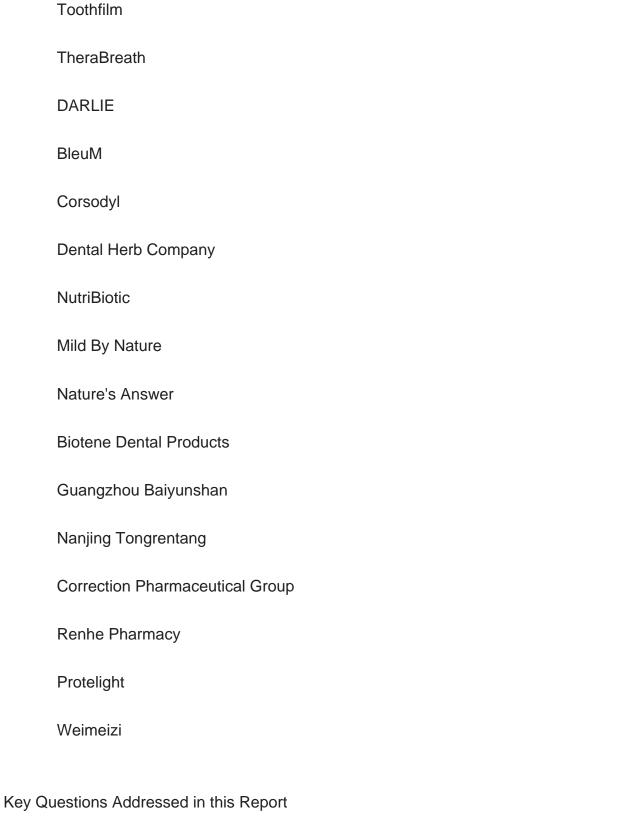












What is the 10-year outlook for the global Breath Freshener Spray market?

What factors are driving Breath Freshener Spray market growth, globally and by region?



Which technologies are poised for the fastest growth by market and region?

How do Breath Freshener Spray market opportunities vary by end market size?

How does Breath Freshener Spray break out type, application?

What are the influences of COVID-19 and Russia-Ukraine war?



Contents

1 SCOPE OF THE REPORT

- 1.1 Market Introduction
- 1.2 Years Considered
- 1.3 Research Objectives
- 1.4 Market Research Methodology
- 1.5 Research Process and Data Source
- 1.6 Economic Indicators
- 1.7 Currency Considered
- 1.8 Market Estimation Caveats

2 EXECUTIVE SUMMARY

- 2.1 World Market Overview
 - 2.1.1 Global Breath Freshener Spray Annual Sales 2018-2029
- 2.1.2 World Current & Future Analysis for Breath Freshener Spray by Geographic Region, 2018, 2022 & 2029
- 2.1.3 World Current & Future Analysis for Breath Freshener Spray by Country/Region, 2018, 2022 & 2029
- 2.2 Breath Freshener Spray Segment by Type
 - 2.2.1 Fresh Breath
 - 2.2.2 Anti-Sensitive
 - 2.2.3 Anti-Moth Repair
 - 2.2.4 Gum Automotivee
 - 2.2.5 Antibacterial
 - 2.2.6 Others
- 2.3 Breath Freshener Spray Sales by Type
 - 2.3.1 Global Breath Freshener Spray Sales Market Share by Type (2018-2023)
 - 2.3.2 Global Breath Freshener Spray Revenue and Market Share by Type (2018-2023)
 - 2.3.3 Global Breath Freshener Spray Sale Price by Type (2018-2023)
- 2.4 Breath Freshener Spray Segment by Application
 - 2.4.1 Supermarket
 - 2.4.2 Specialty Store
 - 2.4.3 Online Shop
 - 2.4.4 Others
- 2.5 Breath Freshener Spray Sales by Application
 - 2.5.1 Global Breath Freshener Spray Sale Market Share by Application (2018-2023)



- 2.5.2 Global Breath Freshener Spray Revenue and Market Share by Application (2018-2023)
- 2.5.3 Global Breath Freshener Spray Sale Price by Application (2018-2023)

3 GLOBAL BREATH FRESHENER SPRAY BY COMPANY

- 3.1 Global Breath Freshener Spray Breakdown Data by Company
 - 3.1.1 Global Breath Freshener Spray Annual Sales by Company (2018-2023)
 - 3.1.2 Global Breath Freshener Spray Sales Market Share by Company (2018-2023)
- 3.2 Global Breath Freshener Spray Annual Revenue by Company (2018-2023)
 - 3.2.1 Global Breath Freshener Spray Revenue by Company (2018-2023)
- 3.2.2 Global Breath Freshener Spray Revenue Market Share by Company (2018-2023)
- 3.3 Global Breath Freshener Spray Sale Price by Company
- 3.4 Key Manufacturers Breath Freshener Spray Producing Area Distribution, Sales Area, Product Type
 - 3.4.1 Key Manufacturers Breath Freshener Spray Product Location Distribution
 - 3.4.2 Players Breath Freshener Spray Products Offered
- 3.5 Market Concentration Rate Analysis
 - 3.5.1 Competition Landscape Analysis
 - 3.5.2 Concentration Ratio (CR3, CR5 and CR10) & (2018-2023)
- 3.6 New Products and Potential Entrants
- 3.7 Mergers & Acquisitions, Expansion

4 WORLD HISTORIC REVIEW FOR BREATH FRESHENER SPRAY BY GEOGRAPHIC REGION

- 4.1 World Historic Breath Freshener Spray Market Size by Geographic Region (2018-2023)
- 4.1.1 Global Breath Freshener Spray Annual Sales by Geographic Region (2018-2023)
- 4.1.2 Global Breath Freshener Spray Annual Revenue by Geographic Region (2018-2023)
- 4.2 World Historic Breath Freshener Spray Market Size by Country/Region (2018-2023)
 - 4.2.1 Global Breath Freshener Spray Annual Sales by Country/Region (2018-2023)
 - 4.2.2 Global Breath Freshener Spray Annual Revenue by Country/Region (2018-2023)
- 4.3 Americas Breath Freshener Spray Sales Growth
- 4.4 APAC Breath Freshener Spray Sales Growth
- 4.5 Europe Breath Freshener Spray Sales Growth



4.6 Middle East & Africa Breath Freshener Spray Sales Growth

5 AMERICAS

- 5.1 Americas Breath Freshener Spray Sales by Country
 - 5.1.1 Americas Breath Freshener Spray Sales by Country (2018-2023)
 - 5.1.2 Americas Breath Freshener Spray Revenue by Country (2018-2023)
- 5.2 Americas Breath Freshener Spray Sales by Type
- 5.3 Americas Breath Freshener Spray Sales by Application
- 5.4 United States
- 5.5 Canada
- 5.6 Mexico
- 5.7 Brazil

6 APAC

- 6.1 APAC Breath Freshener Spray Sales by Region
 - 6.1.1 APAC Breath Freshener Spray Sales by Region (2018-2023)
 - 6.1.2 APAC Breath Freshener Spray Revenue by Region (2018-2023)
- 6.2 APAC Breath Freshener Spray Sales by Type
- 6.3 APAC Breath Freshener Spray Sales by Application
- 6.4 China
- 6.5 Japan
- 6.6 South Korea
- 6.7 Southeast Asia
- 6.8 India
- 6.9 Australia
- 6.10 China Taiwan

7 EUROPE

- 7.1 Europe Breath Freshener Spray by Country
 - 7.1.1 Europe Breath Freshener Spray Sales by Country (2018-2023)
 - 7.1.2 Europe Breath Freshener Spray Revenue by Country (2018-2023)
- 7.2 Europe Breath Freshener Spray Sales by Type
- 7.3 Europe Breath Freshener Spray Sales by Application
- 7.4 Germany
- 7.5 France
- 7.6 UK



- 7.7 Italy
- 7.8 Russia

8 MIDDLE EAST & AFRICA

- 8.1 Middle East & Africa Breath Freshener Spray by Country
 - 8.1.1 Middle East & Africa Breath Freshener Spray Sales by Country (2018-2023)
- 8.1.2 Middle East & Africa Breath Freshener Spray Revenue by Country (2018-2023)
- 8.2 Middle East & Africa Breath Freshener Spray Sales by Type
- 8.3 Middle East & Africa Breath Freshener Spray Sales by Application
- 8.4 Egypt
- 8.5 South Africa
- 8.6 Israel
- 8.7 Turkey
- 8.8 GCC Countries

9 MARKET DRIVERS, CHALLENGES AND TRENDS

- 9.1 Market Drivers & Growth Opportunities
- 9.2 Market Challenges & Risks
- 9.3 Industry Trends

10 MANUFACTURING COST STRUCTURE ANALYSIS

- 10.1 Raw Material and Suppliers
- 10.2 Manufacturing Cost Structure Analysis of Breath Freshener Spray
- 10.3 Manufacturing Process Analysis of Breath Freshener Spray
- 10.4 Industry Chain Structure of Breath Freshener Spray

11 MARKETING, DISTRIBUTORS AND CUSTOMER

- 11.1 Sales Channel
 - 11.1.1 Direct Channels
 - 11.1.2 Indirect Channels
- 11.2 Breath Freshener Spray Distributors
- 11.3 Breath Freshener Spray Customer

12 WORLD FORECAST REVIEW FOR BREATH FRESHENER SPRAY BY GEOGRAPHIC REGION



- 12.1 Global Breath Freshener Spray Market Size Forecast by Region
 - 12.1.1 Global Breath Freshener Spray Forecast by Region (2024-2029)
- 12.1.2 Global Breath Freshener Spray Annual Revenue Forecast by Region (2024-2029)
- 12.2 Americas Forecast by Country
- 12.3 APAC Forecast by Region
- 12.4 Europe Forecast by Country
- 12.5 Middle East & Africa Forecast by Country
- 12.6 Global Breath Freshener Spray Forecast by Type
- 12.7 Global Breath Freshener Spray Forecast by Application

13 KEY PLAYERS ANALYSIS

- 13.1 Listerine
 - 13.1.1 Listerine Company Information
- 13.1.2 Listerine Breath Freshener Spray Product Portfolios and Specifications
- 13.1.3 Listerine Breath Freshener Spray Sales, Revenue, Price and Gross Margin (2018-2023)
 - 13.1.4 Listerine Main Business Overview
 - 13.1.5 Listerine Latest Developments
- 13.2 Colgate
- 13.2.1 Colgate Company Information
- 13.2.2 Colgate Breath Freshener Spray Product Portfolios and Specifications
- 13.2.3 Colgate Breath Freshener Spray Sales, Revenue, Price and Gross Margin (2018-2023)
 - 13.2.4 Colgate Main Business Overview
 - 13.2.5 Colgate Latest Developments
- 13.3 Oral-B
 - 13.3.1 Oral-B Company Information
 - 13.3.2 Oral-B Breath Freshener Spray Product Portfolios and Specifications
- 13.3.3 Oral-B Breath Freshener Spray Sales, Revenue, Price and Gross Margin (2018-2023)
 - 13.3.4 Oral-B Main Business Overview
 - 13.3.5 Oral-B Latest Developments
- 13.4 Propolinse
 - 13.4.1 Propolinse Company Information
 - 13.4.2 Propolinse Breath Freshener Spray Product Portfolios and Specifications
- 13.4.3 Propolinse Breath Freshener Spray Sales, Revenue, Price and Gross Margin



(2018-2023)

- 13.4.4 Propolinse Main Business Overview
- 13.4.5 Propolinse Latest Developments

13.5 SUNSTAR

- 13.5.1 SUNSTAR Company Information
- 13.5.2 SUNSTAR Breath Freshener Spray Product Portfolios and Specifications
- 13.5.3 SUNSTAR Breath Freshener Spray Sales, Revenue, Price and Gross Margin (2018-2023)
 - 13.5.4 SUNSTAR Main Business Overview
 - 13.5.5 SUNSTAR Latest Developments

13.6 Toothfilm

- 13.6.1 Toothfilm Company Information
- 13.6.2 Toothfilm Breath Freshener Spray Product Portfolios and Specifications
- 13.6.3 Toothfilm Breath Freshener Spray Sales, Revenue, Price and Gross Margin (2018-2023)
 - 13.6.4 Toothfilm Main Business Overview
 - 13.6.5 Toothfilm Latest Developments

13.7 TheraBreath

- 13.7.1 TheraBreath Company Information
- 13.7.2 TheraBreath Breath Freshener Spray Product Portfolios and Specifications
- 13.7.3 TheraBreath Breath Freshener Spray Sales, Revenue, Price and Gross Margin (2018-2023)
 - 13.7.4 TheraBreath Main Business Overview
 - 13.7.5 TheraBreath Latest Developments

13.8 DARLIE

- 13.8.1 DARLIE Company Information
- 13.8.2 DARLIE Breath Freshener Spray Product Portfolios and Specifications
- 13.8.3 DARLIE Breath Freshener Spray Sales, Revenue, Price and Gross Margin (2018-2023)
 - 13.8.4 DARLIE Main Business Overview
 - 13.8.5 DARLIE Latest Developments

13.9 BleuM

- 13.9.1 BleuM Company Information
- 13.9.2 BleuM Breath Freshener Spray Product Portfolios and Specifications
- 13.9.3 BleuM Breath Freshener Spray Sales, Revenue, Price and Gross Margin (2018-2023)
 - 13.9.4 BleuM Main Business Overview
 - 13.9.5 BleuM Latest Developments
- 13.10 Corsodyl



- 13.10.1 Corsodyl Company Information
- 13.10.2 Corsodyl Breath Freshener Spray Product Portfolios and Specifications
- 13.10.3 Corsodyl Breath Freshener Spray Sales, Revenue, Price and Gross Margin (2018-2023)
 - 13.10.4 Corsodyl Main Business Overview
 - 13.10.5 Corsodyl Latest Developments
- 13.11 Dental Herb Company
 - 13.11.1 Dental Herb Company Company Information
- 13.11.2 Dental Herb Company Breath Freshener Spray Product Portfolios and Specifications
- 13.11.3 Dental Herb Company Breath Freshener Spray Sales, Revenue, Price and Gross Margin (2018-2023)
 - 13.11.4 Dental Herb Company Main Business Overview
 - 13.11.5 Dental Herb Company Latest Developments
- 13.12 NutriBiotic
 - 13.12.1 NutriBiotic Company Information
 - 13.12.2 NutriBiotic Breath Freshener Spray Product Portfolios and Specifications
- 13.12.3 NutriBiotic Breath Freshener Spray Sales, Revenue, Price and Gross Margin (2018-2023)
 - 13.12.4 NutriBiotic Main Business Overview
 - 13.12.5 NutriBiotic Latest Developments
- 13.13 Mild By Nature
 - 13.13.1 Mild By Nature Company Information
- 13.13.2 Mild By Nature Breath Freshener Spray Product Portfolios and Specifications
- 13.13.3 Mild By Nature Breath Freshener Spray Sales, Revenue, Price and Gross Margin (2018-2023)
 - 13.13.4 Mild By Nature Main Business Overview
 - 13.13.5 Mild By Nature Latest Developments
- 13.14 Nature's Answer
 - 13.14.1 Nature's Answer Company Information
- 13.14.2 Nature's Answer Breath Freshener Spray Product Portfolios and

Specifications

- 13.14.3 Nature's Answer Breath Freshener Spray Sales, Revenue, Price and Gross Margin (2018-2023)
 - 13.14.4 Nature's Answer Main Business Overview
 - 13.14.5 Nature's Answer Latest Developments
- 13.15 Biotene Dental Products
 - 13.15.1 Biotene Dental Products Company Information
 - 13.15.2 Biotene Dental Products Breath Freshener Spray Product Portfolios and



Specifications

- 13.15.3 Biotene Dental Products Breath Freshener Spray Sales, Revenue, Price and Gross Margin (2018-2023)
 - 13.15.4 Biotene Dental Products Main Business Overview
 - 13.15.5 Biotene Dental Products Latest Developments
- 13.16 Guangzhou Baiyunshan
 - 13.16.1 Guangzhou Baiyunshan Company Information
- 13.16.2 Guangzhou Baiyunshan Breath Freshener Spray Product Portfolios and Specifications
- 13.16.3 Guangzhou Baiyunshan Breath Freshener Spray Sales, Revenue, Price and Gross Margin (2018-2023)
 - 13.16.4 Guangzhou Baiyunshan Main Business Overview
 - 13.16.5 Guangzhou Baiyunshan Latest Developments
- 13.17 Nanjing Tongrentang
 - 13.17.1 Nanjing Tongrentang Company Information
- 13.17.2 Nanjing Tongrentang Breath Freshener Spray Product Portfolios and Specifications
- 13.17.3 Nanjing Tongrentang Breath Freshener Spray Sales, Revenue, Price and Gross Margin (2018-2023)
 - 13.17.4 Nanjing Tongrentang Main Business Overview
 - 13.17.5 Nanjing Tongrentang Latest Developments
- 13.18 Correction Pharmaceutical Group
 - 13.18.1 Correction Pharmaceutical Group Company Information
- 13.18.2 Correction Pharmaceutical Group Breath Freshener Spray Product Portfolios and Specifications
- 13.18.3 Correction Pharmaceutical Group Breath Freshener Spray Sales, Revenue, Price and Gross Margin (2018-2023)
 - 13.18.4 Correction Pharmaceutical Group Main Business Overview
 - 13.18.5 Correction Pharmaceutical Group Latest Developments
- 13.19 Renhe Pharmacy
 - 13.19.1 Renhe Pharmacy Company Information
- 13.19.2 Renhe Pharmacy Breath Freshener Spray Product Portfolios and Specifications
- 13.19.3 Renhe Pharmacy Breath Freshener Spray Sales, Revenue, Price and Gross Margin (2018-2023)
 - 13.19.4 Renhe Pharmacy Main Business Overview
 - 13.19.5 Renhe Pharmacy Latest Developments
- 13.20 Protelight
- 13.20.1 Protelight Company Information



- 13.20.2 Protelight Breath Freshener Spray Product Portfolios and Specifications
- 13.20.3 Protelight Breath Freshener Spray Sales, Revenue, Price and Gross Margin (2018-2023)
 - 13.20.4 Protelight Main Business Overview
 - 13.20.5 Protelight Latest Developments
- 13.21 Weimeizi
 - 13.21.1 Weimeizi Company Information
 - 13.21.2 Weimeizi Breath Freshener Spray Product Portfolios and Specifications
- 13.21.3 Weimeizi Breath Freshener Spray Sales, Revenue, Price and Gross Margin (2018-2023)
 - 13.21.4 Weimeizi Main Business Overview
 - 13.21.5 Weimeizi Latest Developments

14 RESEARCH FINDINGS AND CONCLUSION



List Of Tables

LIST OF TABLES

- Table 1. Breath Freshener Spray Annual Sales CAGR by Geographic Region (2018,
- 2022 & 2029) & (\$ millions)
- Table 2. Breath Freshener Spray Annual Sales CAGR by Country/Region (2018, 2022
- & 2029) & (\$ millions)
- Table 3. Major Players of Fresh Breath
- Table 4. Major Players of Anti-Sensitive
- Table 5. Major Players of Anti-Moth Repair
- Table 6. Major Players of Gum Automotivee
- Table 7. Major Players of Antibacterial
- Table 8. Major Players of Others
- Table 9. Global Breath Freshener Spray Sales by Type (2018-2023) & (K Units)
- Table 10. Global Breath Freshener Spray Sales Market Share by Type (2018-2023)
- Table 11. Global Breath Freshener Spray Revenue by Type (2018-2023) & (\$ million)
- Table 12. Global Breath Freshener Spray Revenue Market Share by Type (2018-2023)
- Table 13. Global Breath Freshener Spray Sale Price by Type (2018-2023) & (US\$/Unit)
- Table 14. Global Breath Freshener Spray Sales by Application (2018-2023) & (K Units)
- Table 15. Global Breath Freshener Spray Sales Market Share by Application (2018-2023)
- Table 16. Global Breath Freshener Spray Revenue by Application (2018-2023)
- Table 17. Global Breath Freshener Spray Revenue Market Share by Application (2018-2023)
- Table 18. Global Breath Freshener Spray Sale Price by Application (2018-2023) & (US\$/Unit)
- Table 19. Global Breath Freshener Spray Sales by Company (2018-2023) & (K Units)
- Table 20. Global Breath Freshener Spray Sales Market Share by Company (2018-2023)
- Table 21. Global Breath Freshener Spray Revenue by Company (2018-2023) (\$ Millions)
- Table 22. Global Breath Freshener Spray Revenue Market Share by Company (2018-2023)
- Table 23. Global Breath Freshener Spray Sale Price by Company (2018-2023) & (US\$/Unit)
- Table 24. Key Manufacturers Breath Freshener Spray Producing Area Distribution and Sales Area
- Table 25. Players Breath Freshener Spray Products Offered
- Table 26. Breath Freshener Spray Concentration Ratio (CR3, CR5 and CR10) &



- (2018-2023)
- Table 27. New Products and Potential Entrants
- Table 28. Mergers & Acquisitions, Expansion
- Table 29. Global Breath Freshener Spray Sales by Geographic Region (2018-2023) & (K Units)
- Table 30. Global Breath Freshener Spray Sales Market Share Geographic Region (2018-2023)
- Table 31. Global Breath Freshener Spray Revenue by Geographic Region (2018-2023) & (\$ millions)
- Table 32. Global Breath Freshener Spray Revenue Market Share by Geographic Region (2018-2023)
- Table 33. Global Breath Freshener Spray Sales by Country/Region (2018-2023) & (K Units)
- Table 34. Global Breath Freshener Spray Sales Market Share by Country/Region (2018-2023)
- Table 35. Global Breath Freshener Spray Revenue by Country/Region (2018-2023) & (\$ millions)
- Table 36. Global Breath Freshener Spray Revenue Market Share by Country/Region (2018-2023)
- Table 37. Americas Breath Freshener Spray Sales by Country (2018-2023) & (K Units)
- Table 38. Americas Breath Freshener Spray Sales Market Share by Country (2018-2023)
- Table 39. Americas Breath Freshener Spray Revenue by Country (2018-2023) & (\$ Millions)
- Table 40. Americas Breath Freshener Spray Revenue Market Share by Country (2018-2023)
- Table 41. Americas Breath Freshener Spray Sales by Type (2018-2023) & (K Units)
- Table 42. Americas Breath Freshener Spray Sales by Application (2018-2023) & (K Units)
- Table 43. APAC Breath Freshener Spray Sales by Region (2018-2023) & (K Units)
- Table 44. APAC Breath Freshener Spray Sales Market Share by Region (2018-2023)
- Table 45. APAC Breath Freshener Spray Revenue by Region (2018-2023) & (\$ Millions)
- Table 46. APAC Breath Freshener Spray Revenue Market Share by Region (2018-2023)
- Table 47. APAC Breath Freshener Spray Sales by Type (2018-2023) & (K Units)
- Table 48. APAC Breath Freshener Spray Sales by Application (2018-2023) & (K Units)
- Table 49. Europe Breath Freshener Spray Sales by Country (2018-2023) & (K Units)
- Table 50. Europe Breath Freshener Spray Sales Market Share by Country (2018-2023)
- Table 51. Europe Breath Freshener Spray Revenue by Country (2018-2023) & (\$



Millions)

- Table 52. Europe Breath Freshener Spray Revenue Market Share by Country (2018-2023)
- Table 53. Europe Breath Freshener Spray Sales by Type (2018-2023) & (K Units)
- Table 54. Europe Breath Freshener Spray Sales by Application (2018-2023) & (K Units)
- Table 55. Middle East & Africa Breath Freshener Spray Sales by Country (2018-2023) & (K Units)
- Table 56. Middle East & Africa Breath Freshener Spray Sales Market Share by Country (2018-2023)
- Table 57. Middle East & Africa Breath Freshener Spray Revenue by Country (2018-2023) & (\$ Millions)
- Table 58. Middle East & Africa Breath Freshener Spray Revenue Market Share by Country (2018-2023)
- Table 59. Middle East & Africa Breath Freshener Spray Sales by Type (2018-2023) & (K Units)
- Table 60. Middle East & Africa Breath Freshener Spray Sales by Application (2018-2023) & (K Units)
- Table 61. Key Market Drivers & Growth Opportunities of Breath Freshener Spray
- Table 62. Key Market Challenges & Risks of Breath Freshener Spray
- Table 63. Key Industry Trends of Breath Freshener Spray
- Table 64. Breath Freshener Spray Raw Material
- Table 65. Key Suppliers of Raw Materials
- Table 66. Breath Freshener Spray Distributors List
- Table 67. Breath Freshener Spray Customer List
- Table 68. Global Breath Freshener Spray Sales Forecast by Region (2024-2029) & (K Units)
- Table 69. Global Breath Freshener Spray Revenue Forecast by Region (2024-2029) & (\$ millions)
- Table 70. Americas Breath Freshener Spray Sales Forecast by Country (2024-2029) & (K Units)
- Table 71. Americas Breath Freshener Spray Revenue Forecast by Country (2024-2029) & (\$ millions)
- Table 72. APAC Breath Freshener Spray Sales Forecast by Region (2024-2029) & (K Units)
- Table 73. APAC Breath Freshener Spray Revenue Forecast by Region (2024-2029) & (\$ millions)
- Table 74. Europe Breath Freshener Spray Sales Forecast by Country (2024-2029) & (K Units)
- Table 75. Europe Breath Freshener Spray Revenue Forecast by Country (2024-2029) &



(\$ millions)

Table 76. Middle East & Africa Breath Freshener Spray Sales Forecast by Country (2024-2029) & (K Units)

Table 77. Middle East & Africa Breath Freshener Spray Revenue Forecast by Country (2024-2029) & (\$ millions)

Table 78. Global Breath Freshener Spray Sales Forecast by Type (2024-2029) & (K Units)

Table 79. Global Breath Freshener Spray Revenue Forecast by Type (2024-2029) & (\$ Millions)

Table 80. Global Breath Freshener Spray Sales Forecast by Application (2024-2029) & (K Units)

Table 81. Global Breath Freshener Spray Revenue Forecast by Application (2024-2029) & (\$ Millions)

Table 82. Listerine Basic Information, Breath Freshener Spray Manufacturing Base, Sales Area and Its Competitors

Table 83. Listerine Breath Freshener Spray Product Portfolios and Specifications

Table 84. Listerine Breath Freshener Spray Sales (K Units), Revenue (\$ Million), Price (US\$/Unit) and Gross Margin (2018-2023)

Table 85. Listerine Main Business

Table 86. Listerine Latest Developments

Table 87. Colgate Basic Information, Breath Freshener Spray Manufacturing Base,

Sales Area and Its Competitors

Table 88. Colgate Breath Freshener Spray Product Portfolios and Specifications

Table 89. Colgate Breath Freshener Spray Sales (K Units), Revenue (\$ Million), Price (US\$/Unit) and Gross Margin (2018-2023)

Table 90. Colgate Main Business

Table 91. Colgate Latest Developments

Table 92. Oral-B Basic Information, Breath Freshener Spray Manufacturing Base, Sales Area and Its Competitors

Table 93. Oral-B Breath Freshener Spray Product Portfolios and Specifications

Table 94. Oral-B Breath Freshener Spray Sales (K Units), Revenue (\$ Million), Price (US\$/Unit) and Gross Margin (2018-2023)

Table 95. Oral-B Main Business

Table 96. Oral-B Latest Developments

Table 97. Propolinse Basic Information, Breath Freshener Spray Manufacturing Base, Sales Area and Its Competitors

Table 98. Propolinse Breath Freshener Spray Product Portfolios and Specifications

Table 99. Propolinse Breath Freshener Spray Sales (K Units), Revenue (\$ Million),

Price (US\$/Unit) and Gross Margin (2018-2023)



Table 100. Propolinse Main Business

Table 101. Propolinse Latest Developments

Table 102. SUNSTAR Basic Information, Breath Freshener Spray Manufacturing Base,

Sales Area and Its Competitors

Table 103. SUNSTAR Breath Freshener Spray Product Portfolios and Specifications

Table 104. SUNSTAR Breath Freshener Spray Sales (K Units), Revenue (\$ Million),

Price (US\$/Unit) and Gross Margin (2018-2023)

Table 105. SUNSTAR Main Business

Table 106. SUNSTAR Latest Developments

Table 107. Toothfilm Basic Information, Breath Freshener Spray Manufacturing Base,

Sales Area and Its Competitors

Table 108. Toothfilm Breath Freshener Spray Product Portfolios and Specifications

Table 109. Toothfilm Breath Freshener Spray Sales (K Units), Revenue (\$ Million),

Price (US\$/Unit) and Gross Margin (2018-2023)

Table 110. Toothfilm Main Business

Table 111. Toothfilm Latest Developments

Table 112. TheraBreath Basic Information, Breath Freshener Spray Manufacturing

Base, Sales Area and Its Competitors

Table 113. TheraBreath Breath Freshener Spray Product Portfolios and Specifications

Table 114. TheraBreath Breath Freshener Spray Sales (K Units), Revenue (\$ Million),

Price (US\$/Unit) and Gross Margin (2018-2023)

Table 115. TheraBreath Main Business

Table 116. TheraBreath Latest Developments

Table 117. DARLIE Basic Information, Breath Freshener Spray Manufacturing Base,

Sales Area and Its Competitors

Table 118. DARLIE Breath Freshener Spray Product Portfolios and Specifications

Table 119. DARLIE Breath Freshener Spray Sales (K Units), Revenue (\$ Million), Price

(US\$/Unit) and Gross Margin (2018-2023)

Table 120. DARLIE Main Business

Table 121. DARLIE Latest Developments

Table 122. BleuM Basic Information, Breath Freshener Spray Manufacturing Base,

Sales Area and Its Competitors

Table 123. BleuM Breath Freshener Spray Product Portfolios and Specifications

Table 124. BleuM Breath Freshener Spray Sales (K Units), Revenue (\$ Million), Price

(US\$/Unit) and Gross Margin (2018-2023)

Table 125. BleuM Main Business

Table 126. BleuM Latest Developments

Table 127. Corsodyl Basic Information, Breath Freshener Spray Manufacturing Base,

Sales Area and Its Competitors



Table 128. Corsodyl Breath Freshener Spray Product Portfolios and Specifications

Table 129. Corsodyl Breath Freshener Spray Sales (K Units), Revenue (\$ Million), Price

(US\$/Unit) and Gross Margin (2018-2023)

Table 130. Corsodyl Main Business

Table 131. Corsodyl Latest Developments

Table 132. Dental Herb Company Basic Information, Breath Freshener Spray

Manufacturing Base, Sales Area and Its Competitors

Table 133. Dental Herb Company Breath Freshener Spray Product Portfolios and

Specifications

Table 134. Dental Herb Company Breath Freshener Spray Sales (K Units), Revenue (\$

Million), Price (US\$/Unit) and Gross Margin (2018-2023)

Table 135. Dental Herb Company Main Business

Table 136. Dental Herb Company Latest Developments

Table 137. NutriBiotic Basic Information, Breath Freshener Spray Manufacturing Base,

Sales Area and Its Competitors

Table 138. NutriBiotic Breath Freshener Spray Product Portfolios and Specifications

Table 139. NutriBiotic Breath Freshener Spray Sales (K Units), Revenue (\$ Million),

Price (US\$/Unit) and Gross Margin (2018-2023)

Table 140. NutriBiotic Main Business

Table 141. NutriBiotic Latest Developments

Table 142. Mild By Nature Basic Information, Breath Freshener Spray Manufacturing

Base, Sales Area and Its Competitors

Table 143. Mild By Nature Breath Freshener Spray Product Portfolios and

Specifications

Table 144. Mild By Nature Breath Freshener Spray Sales (K Units), Revenue (\$ Million),

Price (US\$/Unit) and Gross Margin (2018-2023)

Table 145. Mild By Nature Main Business

Table 146. Mild By Nature Latest Developments

Table 147. Nature's Answer Basic Information, Breath Freshener Spray Manufacturing

Base, Sales Area and Its Competitors

Table 148. Nature's Answer Breath Freshener Spray Product Portfolios and

Specifications

Table 149. Nature's Answer Breath Freshener Spray Sales (K Units), Revenue (\$

Million), Price (US\$/Unit) and Gross Margin (2018-2023)

Table 150. Nature's Answer Main Business

Table 151. Nature's Answer Latest Developments

Table 152. Biotene Dental Products Basic Information, Breath Freshener Spray

Manufacturing Base, Sales Area and Its Competitors

Table 153. Biotene Dental Products Breath Freshener Spray Product Portfolios and



Specifications

Table 154. Biotene Dental Products Breath Freshener Spray Sales (K Units), Revenue

(\$ Million), Price (US\$/Unit) and Gross Margin (2018-2023)

Table 155. Biotene Dental Products Main Business

Table 156. Biotene Dental Products Latest Developments

Table 157. Guangzhou Baiyunshan Basic Information, Breath Freshener Spray

Manufacturing Base, Sales Area and Its Competitors

Table 158. Guangzhou Baiyunshan Breath Freshener Spray Product Portfolios and Specifications

Table 159. Guangzhou Baiyunshan Breath Freshener Spray Sales (K Units), Revenue

(\$ Million), Price (US\$/Unit) and Gross Margin (2018-2023)

Table 160. Guangzhou Baiyunshan Main Business

Table 161. Guangzhou Baiyunshan Latest Developments

Table 162. Nanjing Tongrentang Basic Information, Breath Freshener Spray

Manufacturing Base, Sales Area and Its Competitors

Table 163. Nanjing Tongrentang Breath Freshener Spray Product Portfolios and Specifications

Table 164. Nanjing Tongrentang Breath Freshener Spray Sales (K Units), Revenue (\$

Million), Price (US\$/Unit) and Gross Margin (2018-2023)

Table 165. Nanjing Tongrentang Main Business

Table 166. Nanjing Tongrentang Latest Developments

Table 167. Correction Pharmaceutical Group Basic Information, Breath Freshener

Spray Manufacturing Base, Sales Area and Its Competitors

Table 168. Correction Pharmaceutical Group Breath Freshener Spray Product Portfolios and Specifications

Table 169. Correction Pharmaceutical Group Breath Freshener Spray Sales (K Units),

Revenue (\$ Million), Price (US\$/Unit) and Gross Margin (2018-2023)

Table 170. Correction Pharmaceutical Group Main Business

Table 171. Correction Pharmaceutical Group Latest Developments

Table 172. Renhe Pharmacy Basic Information, Breath Freshener Spray Manufacturing

Base, Sales Area and Its Competitors

Table 173. Renhe Pharmacy Breath Freshener Spray Product Portfolios and Specifications

Table 174. Renhe Pharmacy Breath Freshener Spray Sales (K Units), Revenue (\$

Million), Price (US\$/Unit) and Gross Margin (2018-2023)

Table 175. Renhe Pharmacy Main Business

Table 176. Renhe Pharmacy Latest Developments

Table 177. Protelight Basic Information, Breath Freshener Spray Manufacturing Base,

Sales Area and Its Competitors



Table 178. Protelight Breath Freshener Spray Product Portfolios and Specifications

Table 179. Protelight Breath Freshener Spray Sales (K Units), Revenue (\$ Million),

Price (US\$/Unit) and Gross Margin (2018-2023)

Table 180. Protelight Main Business

Table 181. Protelight Latest Developments

Table 182. Weimeizi Basic Information, Breath Freshener Spray Manufacturing Base,

Sales Area and Its Competitors

Table 183. Weimeizi Breath Freshener Spray Product Portfolios and Specifications

Table 184. Weimeizi Breath Freshener Spray Sales (K Units), Revenue (\$ Million), Price

(US\$/Unit) and Gross Margin (2018-2023)

Table 185. Weimeizi Main Business

Table 186. Weimeizi Latest Developments



List Of Figures

LIST OF FIGURES

- Figure 1. Picture of Breath Freshener Spray
- Figure 2. Breath Freshener Spray Report Years Considered
- Figure 3. Research Objectives
- Figure 4. Research Methodology
- Figure 5. Research Process and Data Source
- Figure 6. Global Breath Freshener Spray Sales Growth Rate 2018-2029 (K Units)
- Figure 7. Global Breath Freshener Spray Revenue Growth Rate 2018-2029 (\$ Millions)
- Figure 8. Breath Freshener Spray Sales by Region (2018, 2022 & 2029) & (\$ Millions)
- Figure 9. Product Picture of Fresh Breath
- Figure 10. Product Picture of Anti-Sensitive
- Figure 11. Product Picture of Anti-Moth Repair
- Figure 12. Product Picture of Gum Automotivee
- Figure 13. Product Picture of Antibacterial
- Figure 14. Product Picture of Others
- Figure 15. Global Breath Freshener Spray Sales Market Share by Type in 2022
- Figure 16. Global Breath Freshener Spray Revenue Market Share by Type (2018-2023)
- Figure 17. Breath Freshener Spray Consumed in Supermarket
- Figure 18. Global Breath Freshener Spray Market: Supermarket (2018-2023) & (K Units)
- Figure 19. Breath Freshener Spray Consumed in Specialty Store
- Figure 20. Global Breath Freshener Spray Market: Specialty Store (2018-2023) & (K Units)
- Figure 21. Breath Freshener Spray Consumed in Online Shop
- Figure 22. Global Breath Freshener Spray Market: Online Shop (2018-2023) & (K Units)
- Figure 23. Breath Freshener Spray Consumed in Others
- Figure 24. Global Breath Freshener Spray Market: Others (2018-2023) & (K Units)
- Figure 25. Global Breath Freshener Spray Sales Market Share by Application (2022)
- Figure 26. Global Breath Freshener Spray Revenue Market Share by Application in 2022
- Figure 27. Breath Freshener Spray Sales Market by Company in 2022 (K Units)
- Figure 28. Global Breath Freshener Spray Sales Market Share by Company in 2022
- Figure 29. Breath Freshener Spray Revenue Market by Company in 2022 (\$ Million)
- Figure 30. Global Breath Freshener Spray Revenue Market Share by Company in 2022
- Figure 31. Global Breath Freshener Spray Sales Market Share by Geographic Region (2018-2023)



- Figure 32. Global Breath Freshener Spray Revenue Market Share by Geographic Region in 2022
- Figure 33. Americas Breath Freshener Spray Sales 2018-2023 (K Units)
- Figure 34. Americas Breath Freshener Spray Revenue 2018-2023 (\$ Millions)
- Figure 35. APAC Breath Freshener Spray Sales 2018-2023 (K Units)
- Figure 36. APAC Breath Freshener Spray Revenue 2018-2023 (\$ Millions)
- Figure 37. Europe Breath Freshener Spray Sales 2018-2023 (K Units)
- Figure 38. Europe Breath Freshener Spray Revenue 2018-2023 (\$ Millions)
- Figure 39. Middle East & Africa Breath Freshener Spray Sales 2018-2023 (K Units)
- Figure 40. Middle East & Africa Breath Freshener Spray Revenue 2018-2023 (\$ Millions)
- Figure 41. Americas Breath Freshener Spray Sales Market Share by Country in 2022
- Figure 42. Americas Breath Freshener Spray Revenue Market Share by Country in 2022
- Figure 43. Americas Breath Freshener Spray Sales Market Share by Type (2018-2023)
- Figure 44. Americas Breath Freshener Spray Sales Market Share by Application (2018-2023)
- Figure 45. United States Breath Freshener Spray Revenue Growth 2018-2023 (\$ Millions)
- Figure 46. Canada Breath Freshener Spray Revenue Growth 2018-2023 (\$ Millions)
- Figure 47. Mexico Breath Freshener Spray Revenue Growth 2018-2023 (\$ Millions)
- Figure 48. Brazil Breath Freshener Spray Revenue Growth 2018-2023 (\$ Millions)
- Figure 49. APAC Breath Freshener Spray Sales Market Share by Region in 2022
- Figure 50. APAC Breath Freshener Spray Revenue Market Share by Regions in 2022
- Figure 51. APAC Breath Freshener Spray Sales Market Share by Type (2018-2023)
- Figure 52. APAC Breath Freshener Spray Sales Market Share by Application (2018-2023)
- Figure 53. China Breath Freshener Spray Revenue Growth 2018-2023 (\$ Millions)
- Figure 54. Japan Breath Freshener Spray Revenue Growth 2018-2023 (\$ Millions)
- Figure 55. South Korea Breath Freshener Spray Revenue Growth 2018-2023 (\$ Millions)
- Figure 56. Southeast Asia Breath Freshener Spray Revenue Growth 2018-2023 (\$ Millions)
- Figure 57. India Breath Freshener Spray Revenue Growth 2018-2023 (\$ Millions)
- Figure 58. Australia Breath Freshener Spray Revenue Growth 2018-2023 (\$ Millions)
- Figure 59. China Taiwan Breath Freshener Spray Revenue Growth 2018-2023 (\$ Millions)
- Figure 60. Europe Breath Freshener Spray Sales Market Share by Country in 2022
- Figure 61. Europe Breath Freshener Spray Revenue Market Share by Country in 2022



- Figure 62. Europe Breath Freshener Spray Sales Market Share by Type (2018-2023)
- Figure 63. Europe Breath Freshener Spray Sales Market Share by Application (2018-2023)
- Figure 64. Germany Breath Freshener Spray Revenue Growth 2018-2023 (\$ Millions)
- Figure 65. France Breath Freshener Spray Revenue Growth 2018-2023 (\$ Millions)
- Figure 66. UK Breath Freshener Spray Revenue Growth 2018-2023 (\$ Millions)
- Figure 67. Italy Breath Freshener Spray Revenue Growth 2018-2023 (\$ Millions)
- Figure 68. Russia Breath Freshener Spray Revenue Growth 2018-2023 (\$ Millions)
- Figure 69. Middle East & Africa Breath Freshener Spray Sales Market Share by Country in 2022
- Figure 70. Middle East & Africa Breath Freshener Spray Revenue Market Share by Country in 2022
- Figure 71. Middle East & Africa Breath Freshener Spray Sales Market Share by Type (2018-2023)
- Figure 72. Middle East & Africa Breath Freshener Spray Sales Market Share by Application (2018-2023)
- Figure 73. Egypt Breath Freshener Spray Revenue Growth 2018-2023 (\$ Millions)
- Figure 74. South Africa Breath Freshener Spray Revenue Growth 2018-2023 (\$ Millions)
- Figure 75. Israel Breath Freshener Spray Revenue Growth 2018-2023 (\$ Millions)
- Figure 76. Turkey Breath Freshener Spray Revenue Growth 2018-2023 (\$ Millions)
- Figure 77. GCC Country Breath Freshener Spray Revenue Growth 2018-2023 (\$ Millions)
- Figure 78. Manufacturing Cost Structure Analysis of Breath Freshener Spray in 2022
- Figure 79. Manufacturing Process Analysis of Breath Freshener Spray
- Figure 80. Industry Chain Structure of Breath Freshener Spray
- Figure 81. Channels of Distribution
- Figure 82. Global Breath Freshener Spray Sales Market Forecast by Region (2024-2029)
- Figure 83. Global Breath Freshener Spray Revenue Market Share Forecast by Region (2024-2029)
- Figure 84. Global Breath Freshener Spray Sales Market Share Forecast by Type (2024-2029)
- Figure 85. Global Breath Freshener Spray Revenue Market Share Forecast by Type (2024-2029)
- Figure 86. Global Breath Freshener Spray Sales Market Share Forecast by Application (2024-2029)
- Figure 87. Global Breath Freshener Spray Revenue Market Share Forecast by Application (2024-2029)



I would like to order

Product name: Global Breath Freshener Spray Market Growth 2023-2029

Product link: https://marketpublishers.com/r/GD8630D93D96EN.html

Price: US\$ 3,660.00 (Single User License / Electronic Delivery)

If you want to order Corporate License or Hard Copy, please, contact our Customer

Service:

info@marketpublishers.com

Payment

To pay by Credit Card (Visa, MasterCard, American Express, PayPal), please, click button on product page https://marketpublishers.com/r/GD8630D93D96EN.html