

# **Global Boxing Gear Market Growth 2024-2030**

https://marketpublishers.com/r/G259DD9C8DD0EN.html

Date: June 2024

Pages: 118

Price: US\$ 3,660.00 (Single User License)

ID: G259DD9C8DD0EN

# **Abstracts**

The report requires updating with new data and is sent in 48 hours after order is placed.

According to our LPI (LP Information) latest study, the global Boxing Gear market size was valued at US\$ million in 2023. With growing demand in downstream market, the Boxing Gear is forecast to a readjusted size of US\$ million by 2030 with a CAGR of % during review period.

The research report highlights the growth potential of the global Boxing Gear market. Boxing Gear are expected to show stable growth in the future market. However, product differentiation, reducing costs, and supply chain optimization remain crucial for the widespread adoption of Boxing Gear. Market players need to invest in research and development, forge strategic partnerships, and align their offerings with evolving consumer preferences to capitalize on the immense opportunities presented by the Boxing Gear market.

# Key Features:

The report on Boxing Gear market reflects various aspects and provide valuable insights into the industry.

Market Size and Growth: The research report provide an overview of the current size and growth of the Boxing Gear market. It may include historical data, market segmentation by Type (e.g., Punching Bags, Gloves), and regional breakdowns.

Market Drivers and Challenges: The report can identify and analyse the factors driving the growth of the Boxing Gear market, such as government regulations, environmental concerns, technological advancements, and changing consumer preferences. It can also highlight the challenges faced by the industry, including infrastructure limitations,



range anxiety, and high upfront costs.

Competitive Landscape: The research report provides analysis of the competitive landscape within the Boxing Gear market. It includes profiles of key players, their market share, strategies, and product offerings. The report can also highlight emerging players and their potential impact on the market.

Technological Developments: The research report can delve into the latest technological developments in the Boxing Gear industry. This include advancements in Boxing Gear technology, Boxing Gear new entrants, Boxing Gear new investment, and other innovations that are shaping the future of Boxing Gear.

Downstream Procumbent Preference: The report can shed light on customer procumbent behaviour and adoption trends in the Boxing Gear market. It includes factors influencing customer 'purchasing decisions, preferences for Boxing Gear product.

Government Policies and Incentives: The research report analyse the impact of government policies and incentives on the Boxing Gear market. This may include an assessment of regulatory frameworks, subsidies, tax incentives, and other measures aimed at promoting Boxing Gear market. The report also evaluates the effectiveness of these policies in driving market growth.

Environmental Impact and Sustainability: The research report assess the environmental impact and sustainability aspects of the Boxing Gear market.

Market Forecasts and Future Outlook: Based on the analysis conducted, the research report provide market forecasts and outlook for the Boxing Gear industry. This includes projections of market size, growth rates, regional trends, and predictions on technological advancements and policy developments.

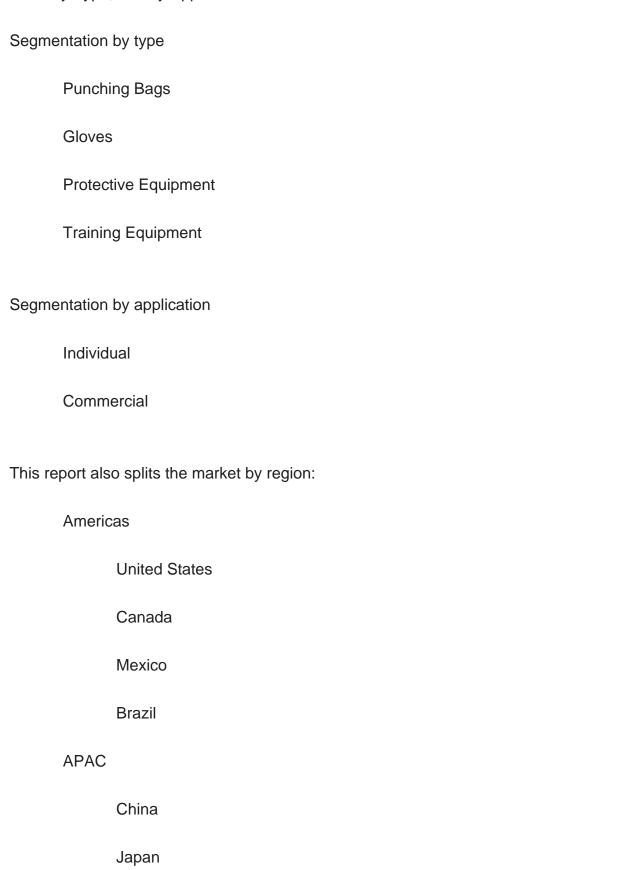
Recommendations and Opportunities: The report conclude with recommendations for industry stakeholders, policymakers, and investors. It highlights potential opportunities for market players to capitalize on emerging trends, overcome challenges, and contribute to the growth and development of the Boxing Gear market.

Market Segmentation:

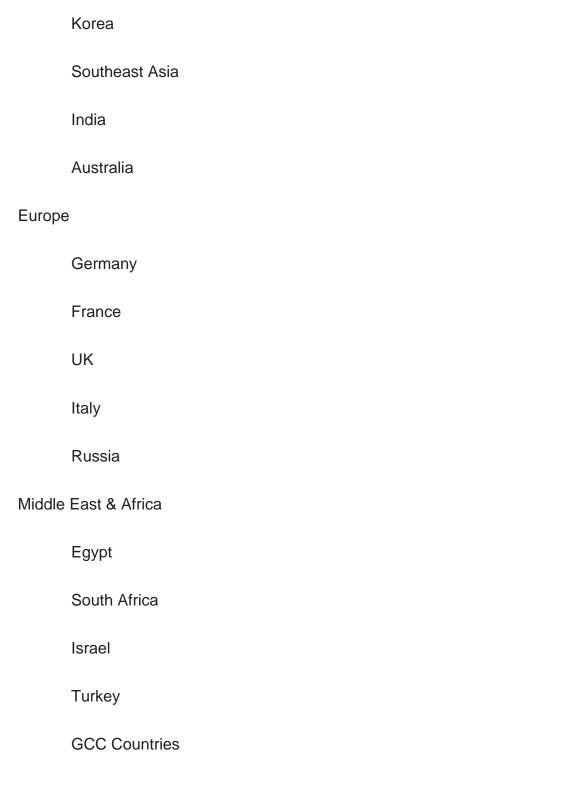
Boxing Gear market is split by Type and by Application. For the period 2019-2030, the



growth among segments provides accurate calculations and forecasts for consumption value by Type, and by Application in terms of volume and value.



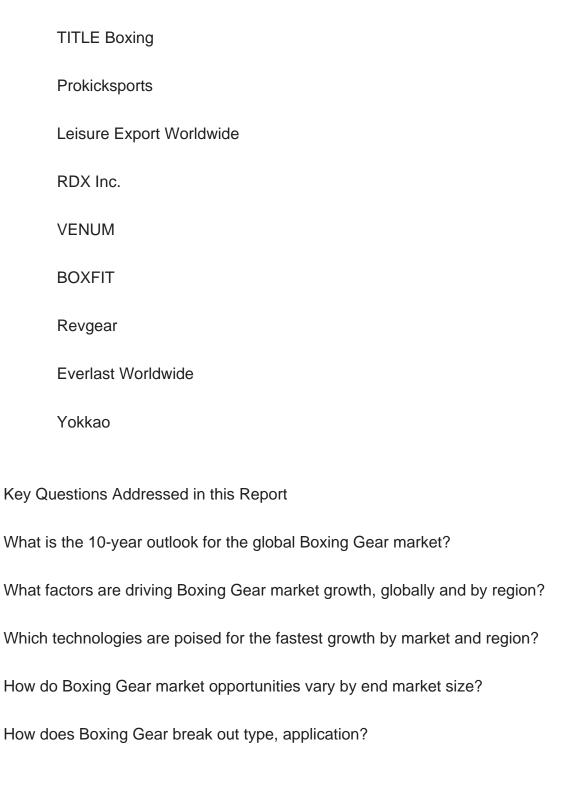




The below companies that are profiled have been selected based on inputs gathered from primary experts and analyzing the company's coverage, product portfolio, its market penetration.

Sportsjam







# **Contents**

#### 1 SCOPE OF THE REPORT

- 1.1 Market Introduction
- 1.2 Years Considered
- 1.3 Research Objectives
- 1.4 Market Research Methodology
- 1.5 Research Process and Data Source
- 1.6 Economic Indicators
- 1.7 Currency Considered
- 1.8 Market Estimation Caveats

#### **2 EXECUTIVE SUMMARY**

- 2.1 World Market Overview
  - 2.1.1 Global Boxing Gear Annual Sales 2019-2030
- 2.1.2 World Current & Future Analysis for Boxing Gear by Geographic Region, 2019, 2023 & 2030
- 2.1.3 World Current & Future Analysis for Boxing Gear by Country/Region, 2019, 2023 & 2030
- 2.2 Boxing Gear Segment by Type
  - 2.2.1 Punching Bags
  - 2.2.2 Gloves
  - 2.2.3 Protective Equipment
  - 2.2.4 Training Equipment
- 2.3 Boxing Gear Sales by Type
  - 2.3.1 Global Boxing Gear Sales Market Share by Type (2019-2024)
  - 2.3.2 Global Boxing Gear Revenue and Market Share by Type (2019-2024)
  - 2.3.3 Global Boxing Gear Sale Price by Type (2019-2024)
- 2.4 Boxing Gear Segment by Application
  - 2.4.1 Individual
  - 2.4.2 Commercial
- 2.5 Boxing Gear Sales by Application
  - 2.5.1 Global Boxing Gear Sale Market Share by Application (2019-2024)
  - 2.5.2 Global Boxing Gear Revenue and Market Share by Application (2019-2024)
  - 2.5.3 Global Boxing Gear Sale Price by Application (2019-2024)

#### **3 GLOBAL BOXING GEAR BY COMPANY**



- 3.1 Global Boxing Gear Breakdown Data by Company
  - 3.1.1 Global Boxing Gear Annual Sales by Company (2019-2024)
- 3.1.2 Global Boxing Gear Sales Market Share by Company (2019-2024)
- 3.2 Global Boxing Gear Annual Revenue by Company (2019-2024)
  - 3.2.1 Global Boxing Gear Revenue by Company (2019-2024)
  - 3.2.2 Global Boxing Gear Revenue Market Share by Company (2019-2024)
- 3.3 Global Boxing Gear Sale Price by Company
- 3.4 Key Manufacturers Boxing Gear Producing Area Distribution, Sales Area, Product Type
  - 3.4.1 Key Manufacturers Boxing Gear Product Location Distribution
  - 3.4.2 Players Boxing Gear Products Offered
- 3.5 Market Concentration Rate Analysis
  - 3.5.1 Competition Landscape Analysis
  - 3.5.2 Concentration Ratio (CR3, CR5 and CR10) & (2019-2024)
- 3.6 New Products and Potential Entrants
- 3.7 Mergers & Acquisitions, Expansion

#### 4 WORLD HISTORIC REVIEW FOR BOXING GEAR BY GEOGRAPHIC REGION

- 4.1 World Historic Boxing Gear Market Size by Geographic Region (2019-2024)
  - 4.1.1 Global Boxing Gear Annual Sales by Geographic Region (2019-2024)
  - 4.1.2 Global Boxing Gear Annual Revenue by Geographic Region (2019-2024)
- 4.2 World Historic Boxing Gear Market Size by Country/Region (2019-2024)
  - 4.2.1 Global Boxing Gear Annual Sales by Country/Region (2019-2024)
  - 4.2.2 Global Boxing Gear Annual Revenue by Country/Region (2019-2024)
- 4.3 Americas Boxing Gear Sales Growth
- 4.4 APAC Boxing Gear Sales Growth
- 4.5 Europe Boxing Gear Sales Growth
- 4.6 Middle East & Africa Boxing Gear Sales Growth

#### **5 AMERICAS**

- 5.1 Americas Boxing Gear Sales by Country
  - 5.1.1 Americas Boxing Gear Sales by Country (2019-2024)
  - 5.1.2 Americas Boxing Gear Revenue by Country (2019-2024)
- 5.2 Americas Boxing Gear Sales by Type
- 5.3 Americas Boxing Gear Sales by Application
- 5.4 United States



- 5.5 Canada
- 5.6 Mexico
- 5.7 Brazil

#### 6 APAC

- 6.1 APAC Boxing Gear Sales by Region
  - 6.1.1 APAC Boxing Gear Sales by Region (2019-2024)
  - 6.1.2 APAC Boxing Gear Revenue by Region (2019-2024)
- 6.2 APAC Boxing Gear Sales by Type
- 6.3 APAC Boxing Gear Sales by Application
- 6.4 China
- 6.5 Japan
- 6.6 South Korea
- 6.7 Southeast Asia
- 6.8 India
- 6.9 Australia
- 6.10 China Taiwan

#### **7 EUROPE**

- 7.1 Europe Boxing Gear by Country
  - 7.1.1 Europe Boxing Gear Sales by Country (2019-2024)
  - 7.1.2 Europe Boxing Gear Revenue by Country (2019-2024)
- 7.2 Europe Boxing Gear Sales by Type
- 7.3 Europe Boxing Gear Sales by Application
- 7.4 Germany
- 7.5 France
- 7.6 UK
- 7.7 Italy
- 7.8 Russia

#### **8 MIDDLE EAST & AFRICA**

- 8.1 Middle East & Africa Boxing Gear by Country
- 8.1.1 Middle East & Africa Boxing Gear Sales by Country (2019-2024)
- 8.1.2 Middle East & Africa Boxing Gear Revenue by Country (2019-2024)
- 8.2 Middle East & Africa Boxing Gear Sales by Type
- 8.3 Middle East & Africa Boxing Gear Sales by Application



- 8.4 Egypt
- 8.5 South Africa
- 8.6 Israel
- 8.7 Turkey
- 8.8 GCC Countries

### 9 MARKET DRIVERS, CHALLENGES AND TRENDS

- 9.1 Market Drivers & Growth Opportunities
- 9.2 Market Challenges & Risks
- 9.3 Industry Trends

#### 10 MANUFACTURING COST STRUCTURE ANALYSIS

- 10.1 Raw Material and Suppliers
- 10.2 Manufacturing Cost Structure Analysis of Boxing Gear
- 10.3 Manufacturing Process Analysis of Boxing Gear
- 10.4 Industry Chain Structure of Boxing Gear

#### 11 MARKETING, DISTRIBUTORS AND CUSTOMER

- 11.1 Sales Channel
  - 11.1.1 Direct Channels
- 11.1.2 Indirect Channels
- 11.2 Boxing Gear Distributors
- 11.3 Boxing Gear Customer

#### 12 WORLD FORECAST REVIEW FOR BOXING GEAR BY GEOGRAPHIC REGION

- 12.1 Global Boxing Gear Market Size Forecast by Region
  - 12.1.1 Global Boxing Gear Forecast by Region (2025-2030)
- 12.1.2 Global Boxing Gear Annual Revenue Forecast by Region (2025-2030)
- 12.2 Americas Forecast by Country
- 12.3 APAC Forecast by Region
- 12.4 Europe Forecast by Country
- 12.5 Middle East & Africa Forecast by Country
- 12.6 Global Boxing Gear Forecast by Type
- 12.7 Global Boxing Gear Forecast by Application



#### 13 KEY PLAYERS ANALYSIS

	_							
1	٠.٧	1	<u> </u>	$\sim$	rte	$\sim$ 1	$\mathbf{a}$	m
	·).	- 1	S	UU	11 13	וכ	$\boldsymbol{a}$	

- 13.1.1 Sportsjam Company Information
- 13.1.2 Sportsjam Boxing Gear Product Portfolios and Specifications
- 13.1.3 Sportsjam Boxing Gear Sales, Revenue, Price and Gross Margin (2019-2024)
- 13.1.4 Sportsjam Main Business Overview
- 13.1.5 Sportsjam Latest Developments
- 13.2 TITLE Boxing
  - 13.2.1 TITLE Boxing Company Information
  - 13.2.2 TITLE Boxing Boxing Gear Product Portfolios and Specifications
- 13.2.3 TITLE Boxing Boxing Gear Sales, Revenue, Price and Gross Margin (2019-2024)
  - 13.2.4 TITLE Boxing Main Business Overview
  - 13.2.5 TITLE Boxing Latest Developments
- 13.3 Prokicksports
  - 13.3.1 Prokicksports Company Information
  - 13.3.2 Prokicksports Boxing Gear Product Portfolios and Specifications
- 13.3.3 Prokicksports Boxing Gear Sales, Revenue, Price and Gross Margin (2019-2024)
  - 13.3.4 Prokicksports Main Business Overview
  - 13.3.5 Prokicksports Latest Developments
- 13.4 Leisure Export Worldwide
  - 13.4.1 Leisure Export Worldwide Company Information
  - 13.4.2 Leisure Export Worldwide Boxing Gear Product Portfolios and Specifications
- 13.4.3 Leisure Export Worldwide Boxing Gear Sales, Revenue, Price and Gross Margin (2019-2024)
- 13.4.4 Leisure Export Worldwide Main Business Overview
- 13.4.5 Leisure Export Worldwide Latest Developments
- 13.5 RDX Inc.
  - 13.5.1 RDX Inc. Company Information
  - 13.5.2 RDX Inc. Boxing Gear Product Portfolios and Specifications
  - 13.5.3 RDX Inc. Boxing Gear Sales, Revenue, Price and Gross Margin (2019-2024)
  - 13.5.4 RDX Inc. Main Business Overview
  - 13.5.5 RDX Inc. Latest Developments
- **13.6 VENUM**
- 13.6.1 VENUM Company Information
- 13.6.2 VENUM Boxing Gear Product Portfolios and Specifications
- 13.6.3 VENUM Boxing Gear Sales, Revenue, Price and Gross Margin (2019-2024)



- 13.6.4 VENUM Main Business Overview
- 13.6.5 VENUM Latest Developments
- **13.7 BOXFIT** 
  - 13.7.1 BOXFIT Company Information
  - 13.7.2 BOXFIT Boxing Gear Product Portfolios and Specifications
  - 13.7.3 BOXFIT Boxing Gear Sales, Revenue, Price and Gross Margin (2019-2024)
  - 13.7.4 BOXFIT Main Business Overview
  - 13.7.5 BOXFIT Latest Developments
- 13.8 Revgear
  - 13.8.1 Revgear Company Information
  - 13.8.2 Revgear Boxing Gear Product Portfolios and Specifications
  - 13.8.3 Revgear Boxing Gear Sales, Revenue, Price and Gross Margin (2019-2024)
  - 13.8.4 Revgear Main Business Overview
  - 13.8.5 Revgear Latest Developments
- 13.9 Everlast Worldwide
  - 13.9.1 Everlast Worldwide Company Information
  - 13.9.2 Everlast Worldwide Boxing Gear Product Portfolios and Specifications
- 13.9.3 Everlast Worldwide Boxing Gear Sales, Revenue, Price and Gross Margin (2019-2024)
  - 13.9.4 Everlast Worldwide Main Business Overview
  - 13.9.5 Everlast Worldwide Latest Developments
- 13.10 Yokkao
  - 13.10.1 Yokkao Company Information
  - 13.10.2 Yokkao Boxing Gear Product Portfolios and Specifications
  - 13.10.3 Yokkao Boxing Gear Sales, Revenue, Price and Gross Margin (2019-2024)
  - 13.10.4 Yokkao Main Business Overview
  - 13.10.5 Yokkao Latest Developments

#### 14 RESEARCH FINDINGS AND CONCLUSION



# **List Of Tables**

#### LIST OF TABLES

- Table 1. Boxing Gear Annual Sales CAGR by Geographic Region (2019, 2023 & 2030) & (\$ millions)
- Table 2. Boxing Gear Annual Sales CAGR by Country/Region (2019, 2023 & 2030) & (\$ millions)
- Table 3. Major Players of Punching Bags
- Table 4. Major Players of Gloves
- Table 5. Major Players of Protective Equipment
- Table 6. Major Players of Training Equipment
- Table 7. Global Boxing Gear Sales by Type (2019-2024) & (K Units)
- Table 8. Global Boxing Gear Sales Market Share by Type (2019-2024)
- Table 9. Global Boxing Gear Revenue by Type (2019-2024) & (\$ million)
- Table 10. Global Boxing Gear Revenue Market Share by Type (2019-2024)
- Table 11. Global Boxing Gear Sale Price by Type (2019-2024) & (US\$/Unit)
- Table 12. Global Boxing Gear Sales by Application (2019-2024) & (K Units)
- Table 13. Global Boxing Gear Sales Market Share by Application (2019-2024)
- Table 14. Global Boxing Gear Revenue by Application (2019-2024)
- Table 15. Global Boxing Gear Revenue Market Share by Application (2019-2024)
- Table 16. Global Boxing Gear Sale Price by Application (2019-2024) & (US\$/Unit)
- Table 17. Global Boxing Gear Sales by Company (2019-2024) & (K Units)
- Table 18. Global Boxing Gear Sales Market Share by Company (2019-2024)
- Table 19. Global Boxing Gear Revenue by Company (2019-2024) (\$ Millions)
- Table 20. Global Boxing Gear Revenue Market Share by Company (2019-2024)
- Table 21. Global Boxing Gear Sale Price by Company (2019-2024) & (US\$/Unit)
- Table 22. Key Manufacturers Boxing Gear Producing Area Distribution and Sales Area
- Table 23. Players Boxing Gear Products Offered
- Table 24. Boxing Gear Concentration Ratio (CR3, CR5 and CR10) & (2019-2024)
- Table 25. New Products and Potential Entrants
- Table 26. Mergers & Acquisitions, Expansion
- Table 27. Global Boxing Gear Sales by Geographic Region (2019-2024) & (K Units)
- Table 28. Global Boxing Gear Sales Market Share Geographic Region (2019-2024)
- Table 29. Global Boxing Gear Revenue by Geographic Region (2019-2024) & (\$ millions)
- Table 30. Global Boxing Gear Revenue Market Share by Geographic Region (2019-2024)
- Table 31. Global Boxing Gear Sales by Country/Region (2019-2024) & (K Units)



- Table 32. Global Boxing Gear Sales Market Share by Country/Region (2019-2024)
- Table 33. Global Boxing Gear Revenue by Country/Region (2019-2024) & (\$ millions)
- Table 34. Global Boxing Gear Revenue Market Share by Country/Region (2019-2024)
- Table 35. Americas Boxing Gear Sales by Country (2019-2024) & (K Units)
- Table 36. Americas Boxing Gear Sales Market Share by Country (2019-2024)
- Table 37. Americas Boxing Gear Revenue by Country (2019-2024) & (\$ Millions)
- Table 38. Americas Boxing Gear Revenue Market Share by Country (2019-2024)
- Table 39. Americas Boxing Gear Sales by Type (2019-2024) & (K Units)
- Table 40. Americas Boxing Gear Sales by Application (2019-2024) & (K Units)
- Table 41. APAC Boxing Gear Sales by Region (2019-2024) & (K Units)
- Table 42. APAC Boxing Gear Sales Market Share by Region (2019-2024)
- Table 43. APAC Boxing Gear Revenue by Region (2019-2024) & (\$ Millions)
- Table 44. APAC Boxing Gear Revenue Market Share by Region (2019-2024)
- Table 45. APAC Boxing Gear Sales by Type (2019-2024) & (K Units)
- Table 46. APAC Boxing Gear Sales by Application (2019-2024) & (K Units)
- Table 47. Europe Boxing Gear Sales by Country (2019-2024) & (K Units)
- Table 48. Europe Boxing Gear Sales Market Share by Country (2019-2024)
- Table 49. Europe Boxing Gear Revenue by Country (2019-2024) & (\$ Millions)
- Table 50. Europe Boxing Gear Revenue Market Share by Country (2019-2024)
- Table 51. Europe Boxing Gear Sales by Type (2019-2024) & (K Units)
- Table 52. Europe Boxing Gear Sales by Application (2019-2024) & (K Units)
- Table 53. Middle East & Africa Boxing Gear Sales by Country (2019-2024) & (K Units)
- Table 54. Middle East & Africa Boxing Gear Sales Market Share by Country (2019-2024)
- Table 55. Middle East & Africa Boxing Gear Revenue by Country (2019-2024) & (\$ Millions)
- Table 56. Middle East & Africa Boxing Gear Revenue Market Share by Country (2019-2024)
- Table 57. Middle East & Africa Boxing Gear Sales by Type (2019-2024) & (K Units)
- Table 58. Middle East & Africa Boxing Gear Sales by Application (2019-2024) & (K Units)
- Table 59. Key Market Drivers & Growth Opportunities of Boxing Gear
- Table 60. Key Market Challenges & Risks of Boxing Gear
- Table 61. Key Industry Trends of Boxing Gear
- Table 62. Boxing Gear Raw Material
- Table 63. Key Suppliers of Raw Materials
- Table 64. Boxing Gear Distributors List
- Table 65. Boxing Gear Customer List
- Table 66. Global Boxing Gear Sales Forecast by Region (2025-2030) & (K Units)



- Table 67. Global Boxing Gear Revenue Forecast by Region (2025-2030) & (\$ millions)
- Table 68. Americas Boxing Gear Sales Forecast by Country (2025-2030) & (K Units)
- Table 69. Americas Boxing Gear Revenue Forecast by Country (2025-2030) & (\$ millions)
- Table 70. APAC Boxing Gear Sales Forecast by Region (2025-2030) & (K Units)
- Table 71. APAC Boxing Gear Revenue Forecast by Region (2025-2030) & (\$ millions)
- Table 72. Europe Boxing Gear Sales Forecast by Country (2025-2030) & (K Units)
- Table 73. Europe Boxing Gear Revenue Forecast by Country (2025-2030) & (\$ millions)
- Table 74. Middle East & Africa Boxing Gear Sales Forecast by Country (2025-2030) & (K Units)
- Table 75. Middle East & Africa Boxing Gear Revenue Forecast by Country (2025-2030) & (\$ millions)
- Table 76. Global Boxing Gear Sales Forecast by Type (2025-2030) & (K Units)
- Table 77. Global Boxing Gear Revenue Forecast by Type (2025-2030) & (\$ Millions)
- Table 78. Global Boxing Gear Sales Forecast by Application (2025-2030) & (K Units)
- Table 79. Global Boxing Gear Revenue Forecast by Application (2025-2030) & (\$ Millions)
- Table 80. Sportsjam Basic Information, Boxing Gear Manufacturing Base, Sales Area and Its Competitors
- Table 81. Sportsjam Boxing Gear Product Portfolios and Specifications
- Table 82. Sportsjam Boxing Gear Sales (K Units), Revenue (\$ Million), Price (US\$/Unit) and Gross Margin (2019-2024)
- Table 83. Sportsjam Main Business
- Table 84. Sportsjam Latest Developments
- Table 85. TITLE Boxing Basic Information, Boxing Gear Manufacturing Base, Sales Area and Its Competitors
- Table 86. TITLE Boxing Boxing Gear Product Portfolios and Specifications
- Table 87. TITLE Boxing Boxing Gear Sales (K Units), Revenue (\$ Million), Price (US\$/Unit) and Gross Margin (2019-2024)
- Table 88. TITLE Boxing Main Business
- Table 89. TITLE Boxing Latest Developments
- Table 90. Prokicksports Basic Information, Boxing Gear Manufacturing Base, Sales Area and Its Competitors
- Table 91. Prokicksports Boxing Gear Product Portfolios and Specifications
- Table 92. Prokicksports Boxing Gear Sales (K Units), Revenue (\$ Million), Price (US\$/Unit) and Gross Margin (2019-2024)
- Table 93. Prokicksports Main Business
- Table 94. Prokicksports Latest Developments
- Table 95. Leisure Export Worldwide Basic Information, Boxing Gear Manufacturing



Base, Sales Area and Its Competitors

Table 96. Leisure Export Worldwide Boxing Gear Product Portfolios and Specifications

Table 97. Leisure Export Worldwide Boxing Gear Sales (K Units), Revenue (\$ Million),

Price (US\$/Unit) and Gross Margin (2019-2024)

Table 98. Leisure Export Worldwide Main Business

Table 99. Leisure Export Worldwide Latest Developments

Table 100. RDX Inc. Basic Information, Boxing Gear Manufacturing Base, Sales Area and Its Competitors

Table 101. RDX Inc. Boxing Gear Product Portfolios and Specifications

Table 102. RDX Inc. Boxing Gear Sales (K Units), Revenue (\$ Million), Price (US\$/Unit) and Gross Margin (2019-2024)

Table 103. RDX Inc. Main Business

Table 104. RDX Inc. Latest Developments

Table 105. VENUM Basic Information, Boxing Gear Manufacturing Base, Sales Area and Its Competitors

Table 106. VENUM Boxing Gear Product Portfolios and Specifications

Table 107. VENUM Boxing Gear Sales (K Units), Revenue (\$ Million), Price (US\$/Unit) and Gross Margin (2019-2024)

Table 108. VENUM Main Business

Table 109. VENUM Latest Developments

Table 110. BOXFIT Basic Information, Boxing Gear Manufacturing Base, Sales Area and Its Competitors

Table 111. BOXFIT Boxing Gear Product Portfolios and Specifications

Table 112. BOXFIT Boxing Gear Sales (K Units), Revenue (\$ Million), Price (US\$/Unit) and Gross Margin (2019-2024)

Table 113. BOXFIT Main Business

Table 114. BOXFIT Latest Developments

Table 115. Revgear Basic Information, Boxing Gear Manufacturing Base, Sales Area and Its Competitors

Table 116. Revgear Boxing Gear Product Portfolios and Specifications

Table 117. Revgear Boxing Gear Sales (K Units), Revenue (\$ Million), Price (US\$/Unit) and Gross Margin (2019-2024)

Table 118. Revgear Main Business

Table 119. Revgear Latest Developments

Table 120. Everlast Worldwide Basic Information, Boxing Gear Manufacturing Base,

Sales Area and Its Competitors

Table 121. Everlast Worldwide Boxing Gear Product Portfolios and Specifications

Table 122. Everlast Worldwide Boxing Gear Sales (K Units), Revenue (\$ Million), Price (US\$/Unit) and Gross Margin (2019-2024)



Table 123. Everlast Worldwide Main Business

Table 124. Everlast Worldwide Latest Developments

Table 125. Yokkao Basic Information, Boxing Gear Manufacturing Base, Sales Area and Its Competitors

Table 126. Yokkao Boxing Gear Product Portfolios and Specifications

Table 127. Yokkao Boxing Gear Sales (K Units), Revenue (\$ Million), Price (US\$/Unit)

and Gross Margin (2019-2024)

Table 128. Yokkao Main Business

Table 129. Yokkao Latest Developments



# **List Of Figures**

#### LIST OF FIGURES

- Figure 1. Picture of Boxing Gear
- Figure 2. Boxing Gear Report Years Considered
- Figure 3. Research Objectives
- Figure 4. Research Methodology
- Figure 5. Research Process and Data Source
- Figure 6. Global Boxing Gear Sales Growth Rate 2019-2030 (K Units)
- Figure 7. Global Boxing Gear Revenue Growth Rate 2019-2030 (\$ Millions)
- Figure 8. Boxing Gear Sales by Region (2019, 2023 & 2030) & (\$ Millions)
- Figure 9. Product Picture of Punching Bags
- Figure 10. Product Picture of Gloves
- Figure 11. Product Picture of Protective Equipment
- Figure 12. Product Picture of Training Equipment
- Figure 13. Global Boxing Gear Sales Market Share by Type in 2023
- Figure 14. Global Boxing Gear Revenue Market Share by Type (2019-2024)
- Figure 15. Boxing Gear Consumed in Individual
- Figure 16. Global Boxing Gear Market: Individual (2019-2024) & (K Units)
- Figure 17. Boxing Gear Consumed in Commercial
- Figure 18. Global Boxing Gear Market: Commercial (2019-2024) & (K Units)
- Figure 19. Global Boxing Gear Sales Market Share by Application (2023)
- Figure 20. Global Boxing Gear Revenue Market Share by Application in 2023
- Figure 21. Boxing Gear Sales Market by Company in 2023 (K Units)
- Figure 22. Global Boxing Gear Sales Market Share by Company in 2023
- Figure 23. Boxing Gear Revenue Market by Company in 2023 (\$ Million)
- Figure 24. Global Boxing Gear Revenue Market Share by Company in 2023
- Figure 25. Global Boxing Gear Sales Market Share by Geographic Region (2019-2024)
- Figure 26. Global Boxing Gear Revenue Market Share by Geographic Region in 2023
- Figure 27. Americas Boxing Gear Sales 2019-2024 (K Units)
- Figure 28. Americas Boxing Gear Revenue 2019-2024 (\$ Millions)
- Figure 29. APAC Boxing Gear Sales 2019-2024 (K Units)
- Figure 30. APAC Boxing Gear Revenue 2019-2024 (\$ Millions)
- Figure 31. Europe Boxing Gear Sales 2019-2024 (K Units)
- Figure 32. Europe Boxing Gear Revenue 2019-2024 (\$ Millions)
- Figure 33. Middle East & Africa Boxing Gear Sales 2019-2024 (K Units)
- Figure 34. Middle East & Africa Boxing Gear Revenue 2019-2024 (\$ Millions)
- Figure 35. Americas Boxing Gear Sales Market Share by Country in 2023



- Figure 36. Americas Boxing Gear Revenue Market Share by Country in 2023
- Figure 37. Americas Boxing Gear Sales Market Share by Type (2019-2024)
- Figure 38. Americas Boxing Gear Sales Market Share by Application (2019-2024)
- Figure 39. United States Boxing Gear Revenue Growth 2019-2024 (\$ Millions)
- Figure 40. Canada Boxing Gear Revenue Growth 2019-2024 (\$ Millions)
- Figure 41. Mexico Boxing Gear Revenue Growth 2019-2024 (\$ Millions)
- Figure 42. Brazil Boxing Gear Revenue Growth 2019-2024 (\$ Millions)
- Figure 43. APAC Boxing Gear Sales Market Share by Region in 2023
- Figure 44. APAC Boxing Gear Revenue Market Share by Regions in 2023
- Figure 45. APAC Boxing Gear Sales Market Share by Type (2019-2024)
- Figure 46. APAC Boxing Gear Sales Market Share by Application (2019-2024)
- Figure 47. China Boxing Gear Revenue Growth 2019-2024 (\$ Millions)
- Figure 48. Japan Boxing Gear Revenue Growth 2019-2024 (\$ Millions)
- Figure 49. South Korea Boxing Gear Revenue Growth 2019-2024 (\$ Millions)
- Figure 50. Southeast Asia Boxing Gear Revenue Growth 2019-2024 (\$ Millions)
- Figure 51. India Boxing Gear Revenue Growth 2019-2024 (\$ Millions)
- Figure 52. Australia Boxing Gear Revenue Growth 2019-2024 (\$ Millions)
- Figure 53. China Taiwan Boxing Gear Revenue Growth 2019-2024 (\$ Millions)
- Figure 54. Europe Boxing Gear Sales Market Share by Country in 2023
- Figure 55. Europe Boxing Gear Revenue Market Share by Country in 2023
- Figure 56. Europe Boxing Gear Sales Market Share by Type (2019-2024)
- Figure 57. Europe Boxing Gear Sales Market Share by Application (2019-2024)
- Figure 58. Germany Boxing Gear Revenue Growth 2019-2024 (\$ Millions)
- Figure 59. France Boxing Gear Revenue Growth 2019-2024 (\$ Millions)
- Figure 60. UK Boxing Gear Revenue Growth 2019-2024 (\$ Millions)
- Figure 61. Italy Boxing Gear Revenue Growth 2019-2024 (\$ Millions)
- Figure 62. Russia Boxing Gear Revenue Growth 2019-2024 (\$ Millions)
- Figure 63. Middle East & Africa Boxing Gear Sales Market Share by Country in 2023
- Figure 64. Middle East & Africa Boxing Gear Revenue Market Share by Country in 2023
- Figure 65. Middle East & Africa Boxing Gear Sales Market Share by Type (2019-2024)
- Figure 66. Middle East & Africa Boxing Gear Sales Market Share by Application (2019-2024)
- Figure 67. Egypt Boxing Gear Revenue Growth 2019-2024 (\$ Millions)
- Figure 68. South Africa Boxing Gear Revenue Growth 2019-2024 (\$ Millions)
- Figure 69. Israel Boxing Gear Revenue Growth 2019-2024 (\$ Millions)
- Figure 70. Turkey Boxing Gear Revenue Growth 2019-2024 (\$ Millions)
- Figure 71. GCC Country Boxing Gear Revenue Growth 2019-2024 (\$ Millions)
- Figure 72. Manufacturing Cost Structure Analysis of Boxing Gear in 2023
- Figure 73. Manufacturing Process Analysis of Boxing Gear



- Figure 74. Industry Chain Structure of Boxing Gear
- Figure 75. Channels of Distribution
- Figure 76. Global Boxing Gear Sales Market Forecast by Region (2025-2030)
- Figure 77. Global Boxing Gear Revenue Market Share Forecast by Region (2025-2030)
- Figure 78. Global Boxing Gear Sales Market Share Forecast by Type (2025-2030)
- Figure 79. Global Boxing Gear Revenue Market Share Forecast by Type (2025-2030)
- Figure 80. Global Boxing Gear Sales Market Share Forecast by Application (2025-2030)
- Figure 81. Global Boxing Gear Revenue Market Share Forecast by Application (2025-2030)



#### I would like to order

Product name: Global Boxing Gear Market Growth 2024-2030

Product link: <a href="https://marketpublishers.com/r/G259DD9C8DD0EN.html">https://marketpublishers.com/r/G259DD9C8DD0EN.html</a>

Price: US\$ 3,660.00 (Single User License / Electronic Delivery)

If you want to order Corporate License or Hard Copy, please, contact our Customer

Service:

info@marketpublishers.com

# **Payment**

To pay by Credit Card (Visa, MasterCard, American Express, PayPal), please, click button on product page <a href="https://marketpublishers.com/r/G259DD9C8DD0EN.html">https://marketpublishers.com/r/G259DD9C8DD0EN.html</a>

To pay by Wire Transfer, please, fill in your contact details in the form below:

First name:					
Last name:					
Email:					
Company:					
Address:					
City:					
Zip code:					
Country:					
Tel:					
Fax:					
Your message:					
	**All fields are required				
	Custumer signature				

Please, note that by ordering from marketpublishers.com you are agreeing to our Terms & Conditions at <a href="https://marketpublishers.com/docs/terms.html">https://marketpublishers.com/docs/terms.html</a>

To place an order via fax simply print this form, fill in the information below and fax the completed form to +44 20 7900 3970