

# Global Bipolar Membrane Electrodialysis Equipment Market Growth 2024-2030

https://marketpublishers.com/r/GBC6288120FDEN.html

Date: May 2024

Pages: 129

Price: US\$ 3,660.00 (Single User License)

ID: GBC6288120FDEN

#### **Abstracts**

The report requires updating with new data and is sent in 48 hours after order is placed.

Bipolar Electrodialysis uses the basics of electrodialysis but introduces a bipolar membrane which splits water into H+ and OH- within an electrodialysis stack. The application is wide, for example: Acid Recovery: In industries where acid solutions are used, such as metal plating or chemical manufacturing, BED can be applied to recover and regenerate the acid from spent solutions. The bipolar membrane enables the selective transport of acidic ions while blocking other unwanted species, allowing for efficient acid recovery. Water Treatment: BED has potential applications in water treatment processes to remove specific ions or contaminants. It can be used to separate and concentrate certain ions, such as heavy metals or toxic compounds, from wastewater or industrial effluents. Resource Recovery: BED can facilitate the recovery and recycling of valuable resources from various waste streams. For example, it can be employed to extract precious metals from electronic waste or to recover valuable chemicals from industrial byproducts.

The global Bipolar Membrane Electrodialysis Equipment market size is projected to grow from US\$ 195 million in 2024 to US\$ 293 million in 2030; it is expected to grow at a CAGR of 7.1% from 2024 to 2030.

LP Information, Inc. (LPI) 'newest research report, the "Bipolar Membrane Electrodialysis Equipment Industry Forecast" looks at past sales and reviews total world Bipolar Membrane Electrodialysis Equipment sales in 2023, providing a comprehensive analysis by region and market sector of projected Bipolar Membrane Electrodialysis Equipment sales for 2024 through 2030. With Bipolar Membrane Electrodialysis Equipment sales broken down by region, market sector and sub-sector, this report



provides a detailed analysis in US\$ millions of the world Bipolar Membrane Electrodialysis Equipment industry.

This Insight Report provides a comprehensive analysis of the global Bipolar Membrane Electrodialysis Equipment landscape and highlights key trends related to product segmentation, company formation, revenue, and market share, latest development, and M&A activity. This report also analyzes the strategies of leading global companies with a focus on Bipolar Membrane Electrodialysis Equipment portfolios and capabilities, market entry strategies, market positions, and geographic footprints, to better understand these firms' unique position in an accelerating global Bipolar Membrane Electrodialysis Equipment market.

This Insight Report evaluates the key market trends, drivers, and affecting factors shaping the global outlook for Bipolar Membrane Electrodialysis Equipment and breaks down the forecast by Type, by Application, geography, and market size to highlight emerging pockets of opportunity. With a transparent methodology based on hundreds of bottom-up qualitative and quantitative market inputs, this study forecast offers a highly nuanced view of the current state and future trajectory in the global Bipolar Membrane Electrodialysis Equipment.

The key players of Bipolar Membrane Electrodialysis in China include Hangzhou Lanran Environmental, Shandong Tianwei and Bluestar (Hangzhou), etc. The top three players hold a share over 47%. In terms of product type, Two-compartment is the largest segment, occupied for a share of about 64%, and for application and in terms of application, Acid and Alkali Production has a share about 36%.

This report presents a comprehensive overview, market shares, and growth opportunities of Bipolar Membrane Electrodialysis Equipment market by product type, application, key manufacturers and key regions and countries.

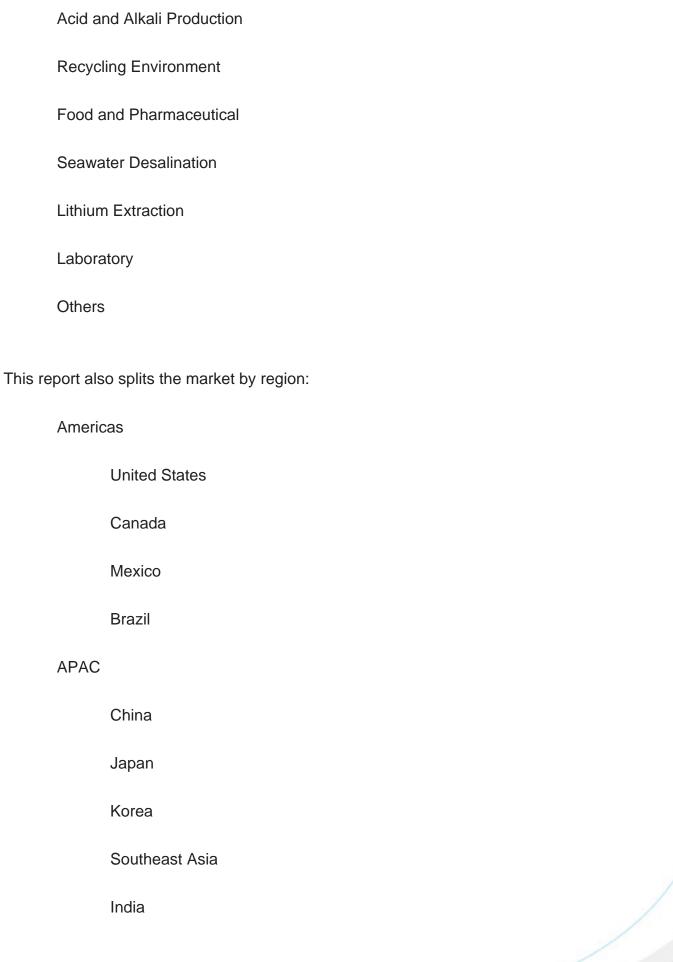
Segmentation by Type:

Two-compartment

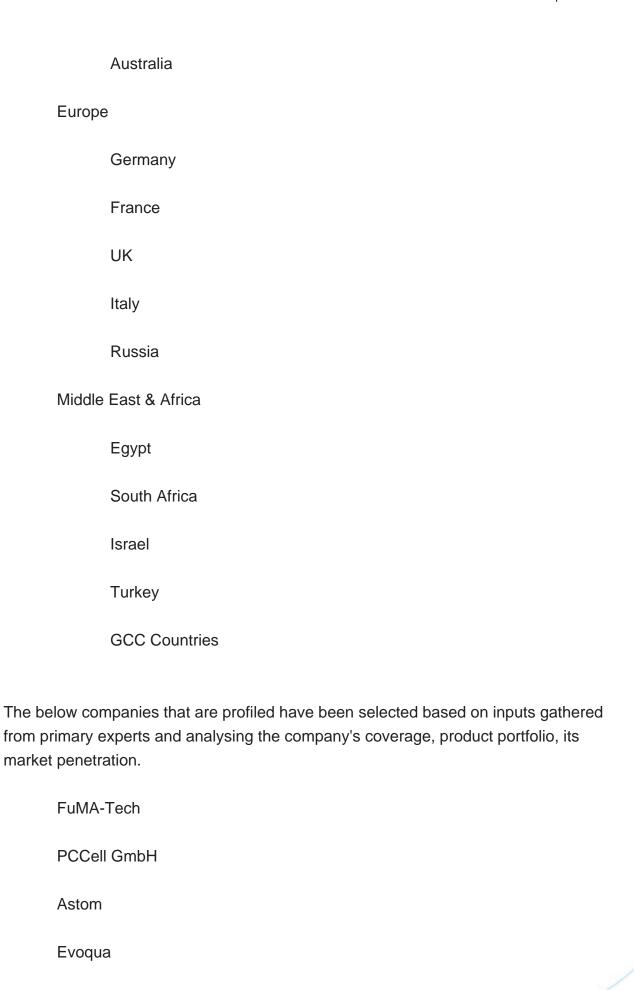
Three-compartment

Segmentation by Application:

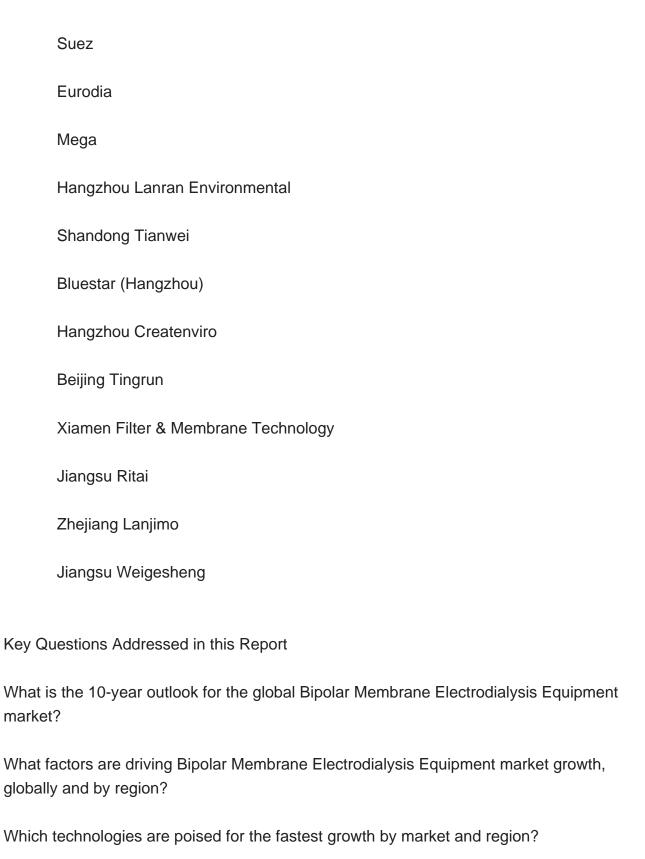












How does Bipolar Membrane Electrodialysis Equipment break out by Type, by

How do Bipolar Membrane Electrodialysis Equipment market opportunities vary by end

market size?



Application?



#### **Contents**

#### 1 SCOPE OF THE REPORT

- 1.1 Market Introduction
- 1.2 Years Considered
- 1.3 Research Objectives
- 1.4 Market Research Methodology
- 1.5 Research Process and Data Source
- 1.6 Economic Indicators
- 1.7 Currency Considered
- 1.8 Market Estimation Caveats

#### **2 EXECUTIVE SUMMARY**

- 2.1 World Market Overview
- 2.1.1 Global Bipolar Membrane Electrodialysis Equipment Annual Sales 2019-2030
- 2.1.2 World Current & Future Analysis for Bipolar Membrane Electrodialysis

Equipment by Geographic Region, 2019, 2023 & 2030

- 2.1.3 World Current & Future Analysis for Bipolar Membrane Electrodialysis Equipment by Country/Region, 2019, 2023 & 2030
- 2.2 Bipolar Membrane Electrodialysis Equipment Segment by Type
  - 2.2.1 Two-compartment
  - 2.2.2 Three-compartment
- 2.3 Bipolar Membrane Electrodialysis Equipment Sales by Type
- 2.3.1 Global Bipolar Membrane Electrodialysis Equipment Sales Market Share by Type (2019-2024)
- 2.3.2 Global Bipolar Membrane Electrodialysis Equipment Revenue and Market Share by Type (2019-2024)
- 2.3.3 Global Bipolar Membrane Electrodialysis Equipment Sale Price by Type (2019-2024)
- 2.4 Bipolar Membrane Electrodialysis Equipment Segment by Application
  - 2.4.1 Acid and Alkali Production
  - 2.4.2 Recycling Environment
  - 2.4.3 Food and Pharmaceutical
  - 2.4.4 Seawater Desalination
  - 2.4.5 Lithium Extraction
  - 2.4.6 Laboratory
  - 2.4.7 Others



- 2.5 Bipolar Membrane Electrodialysis Equipment Sales by Application
- 2.5.1 Global Bipolar Membrane Electrodialysis Equipment Sale Market Share by Application (2019-2024)
- 2.5.2 Global Bipolar Membrane Electrodialysis Equipment Revenue and Market Share by Application (2019-2024)
- 2.5.3 Global Bipolar Membrane Electrodialysis Equipment Sale Price by Application (2019-2024)

#### **3 GLOBAL BY COMPANY**

- 3.1 Global Bipolar Membrane Electrodialysis Equipment Breakdown Data by Company
- 3.1.1 Global Bipolar Membrane Electrodialysis Equipment Annual Sales by Company (2019-2024)
- 3.1.2 Global Bipolar Membrane Electrodialysis Equipment Sales Market Share by Company (2019-2024)
- 3.2 Global Bipolar Membrane Electrodialysis Equipment Annual Revenue by Company (2019-2024)
- 3.2.1 Global Bipolar Membrane Electrodialysis Equipment Revenue by Company (2019-2024)
- 3.2.2 Global Bipolar Membrane Electrodialysis Equipment Revenue Market Share by Company (2019-2024)
- 3.3 Global Bipolar Membrane Electrodialysis Equipment Sale Price by Company
- 3.4 Key Manufacturers Bipolar Membrane Electrodialysis Equipment Producing Area Distribution, Sales Area, Product Type
- 3.4.1 Key Manufacturers Bipolar Membrane Electrodialysis Equipment Product Location Distribution
- 3.4.2 Players Bipolar Membrane Electrodialysis Equipment Products Offered
- 3.5 Market Concentration Rate Analysis
  - 3.5.1 Competition Landscape Analysis
  - 3.5.2 Concentration Ratio (CR3, CR5 and CR10) & (2019-2024)
- 3.6 New Products and Potential Entrants
- 3.7 Market M&A Activity & Strategy

## 4 WORLD HISTORIC REVIEW FOR BIPOLAR MEMBRANE ELECTRODIALYSIS EQUIPMENT BY GEOGRAPHIC REGION

- 4.1 World Historic Bipolar Membrane Electrodialysis Equipment Market Size by Geographic Region (2019-2024)
  - 4.1.1 Global Bipolar Membrane Electrodialysis Equipment Annual Sales by



#### Geographic Region (2019-2024)

- 4.1.2 Global Bipolar Membrane Electrodialysis Equipment Annual Revenue by Geographic Region (2019-2024)
- 4.2 World Historic Bipolar Membrane Electrodialysis Equipment Market Size by Country/Region (2019-2024)
- 4.2.1 Global Bipolar Membrane Electrodialysis Equipment Annual Sales by Country/Region (2019-2024)
- 4.2.2 Global Bipolar Membrane Electrodialysis Equipment Annual Revenue by Country/Region (2019-2024)
- 4.3 Americas Bipolar Membrane Electrodialysis Equipment Sales Growth
- 4.4 APAC Bipolar Membrane Electrodialysis Equipment Sales Growth
- 4.5 Europe Bipolar Membrane Electrodialysis Equipment Sales Growth
- 4.6 Middle East & Africa Bipolar Membrane Electrodialysis Equipment Sales Growth

#### **5 AMERICAS**

- 5.1 Americas Bipolar Membrane Electrodialysis Equipment Sales by Country
- 5.1.1 Americas Bipolar Membrane Electrodialysis Equipment Sales by Country (2019-2024)
- 5.1.2 Americas Bipolar Membrane Electrodialysis Equipment Revenue by Country (2019-2024)
- 5.2 Americas Bipolar Membrane Electrodialysis Equipment Sales by Type (2019-2024)
- 5.3 Americas Bipolar Membrane Electrodialysis Equipment Sales by Application (2019-2024)
- 5.4 United States
- 5.5 Canada
- 5.6 Mexico
- 5.7 Brazil

#### 6 APAC

- 6.1 APAC Bipolar Membrane Electrodialysis Equipment Sales by Region
- 6.1.1 APAC Bipolar Membrane Electrodialysis Equipment Sales by Region (2019-2024)
- 6.1.2 APAC Bipolar Membrane Electrodialysis Equipment Revenue by Region (2019-2024)
- 6.2 APAC Bipolar Membrane Electrodialysis Equipment Sales by Type (2019-2024)
- 6.3 APAC Bipolar Membrane Electrodialysis Equipment Sales by Application (2019-2024)



- 6.4 China
- 6.5 Japan
- 6.6 South Korea
- 6.7 Southeast Asia
- 6.8 India
- 6.9 Australia
- 6.10 China Taiwan

#### **7 EUROPE**

- 7.1 Europe Bipolar Membrane Electrodialysis Equipment by Country
- 7.1.1 Europe Bipolar Membrane Electrodialysis Equipment Sales by Country (2019-2024)
- 7.1.2 Europe Bipolar Membrane Electrodialysis Equipment Revenue by Country (2019-2024)
- 7.2 Europe Bipolar Membrane Electrodialysis Equipment Sales by Type (2019-2024)
- 7.3 Europe Bipolar Membrane Electrodialysis Equipment Sales by Application (2019-2024)
- 7.4 Germany
- 7.5 France
- 7.6 UK
- 7.7 Italy
- 7.8 Russia

#### **8 MIDDLE EAST & AFRICA**

- 8.1 Middle East & Africa Bipolar Membrane Electrodialysis Equipment by Country
- 8.1.1 Middle East & Africa Bipolar Membrane Electrodialysis Equipment Sales by Country (2019-2024)
- 8.1.2 Middle East & Africa Bipolar Membrane Electrodialysis Equipment Revenue by Country (2019-2024)
- 8.2 Middle East & Africa Bipolar Membrane Electrodialysis Equipment Sales by Type (2019-2024)
- 8.3 Middle East & Africa Bipolar Membrane Electrodialysis Equipment Sales by Application (2019-2024)
- 8.4 Egypt
- 8.5 South Africa
- 8.6 Israel
- 8.7 Turkey



#### 8.8 GCC Countries

#### 9 MARKET DRIVERS, CHALLENGES AND TRENDS

- 9.1 Market Drivers & Growth Opportunities
- 9.2 Market Challenges & Risks
- 9.3 Industry Trends

#### 10 MANUFACTURING COST STRUCTURE ANALYSIS

- 10.1 Raw Material and Suppliers
- 10.2 Manufacturing Cost Structure Analysis of Bipolar Membrane Electrodialysis Equipment
- 10.3 Manufacturing Process Analysis of Bipolar Membrane Electrodialysis Equipment
- 10.4 Industry Chain Structure of Bipolar Membrane Electrodialysis Equipment

#### 11 MARKETING, DISTRIBUTORS AND CUSTOMER

- 11.1 Sales Channel
  - 11.1.1 Direct Channels
  - 11.1.2 Indirect Channels
- 11.2 Bipolar Membrane Electrodialysis Equipment Distributors
- 11.3 Bipolar Membrane Electrodialysis Equipment Customer

# 12 WORLD FORECAST REVIEW FOR BIPOLAR MEMBRANE ELECTRODIALYSIS EQUIPMENT BY GEOGRAPHIC REGION

- 12.1 Global Bipolar Membrane Electrodialysis Equipment Market Size Forecast by Region
- 12.1.1 Global Bipolar Membrane Electrodialysis Equipment Forecast by Region (2025-2030)
- 12.1.2 Global Bipolar Membrane Electrodialysis Equipment Annual Revenue Forecast by Region (2025-2030)
- 12.2 Americas Forecast by Country (2025-2030)
- 12.3 APAC Forecast by Region (2025-2030)
- 12.4 Europe Forecast by Country (2025-2030)
- 12.5 Middle East & Africa Forecast by Country (2025-2030)
- 12.6 Global Bipolar Membrane Electrodialysis Equipment Forecast by Type (2025-2030)



12.7 Global Bipolar Membrane Electrodialysis Equipment Forecast by Application (2025-2030)

#### 13 KEY PLAYERS ANALYSIS

- 13.1 FuMA-Tech
  - 13.1.1 FuMA-Tech Company Information
- 13.1.2 FuMA-Tech Bipolar Membrane Electrodialysis Equipment Product Portfolios and Specifications
- 13.1.3 FuMA-Tech Bipolar Membrane Electrodialysis Equipment Sales, Revenue, Price and Gross Margin (2019-2024)
  - 13.1.4 FuMA-Tech Main Business Overview
  - 13.1.5 FuMA-Tech Latest Developments
- 13.2 PCCell GmbH
  - 13.2.1 PCCell GmbH Company Information
- 13.2.2 PCCell GmbH Bipolar Membrane Electrodialysis Equipment Product Portfolios and Specifications
- 13.2.3 PCCell GmbH Bipolar Membrane Electrodialysis Equipment Sales, Revenue, Price and Gross Margin (2019-2024)
  - 13.2.4 PCCell GmbH Main Business Overview
  - 13.2.5 PCCell GmbH Latest Developments
- 13.3 Astom
  - 13.3.1 Astom Company Information
- 13.3.2 Astom Bipolar Membrane Electrodialysis Equipment Product Portfolios and Specifications
- 13.3.3 Astom Bipolar Membrane Electrodialysis Equipment Sales, Revenue, Price and Gross Margin (2019-2024)
  - 13.3.4 Astom Main Business Overview
  - 13.3.5 Astom Latest Developments
- 13.4 Evoqua
  - 13.4.1 Evoqua Company Information
- 13.4.2 Evoqua Bipolar Membrane Electrodialysis Equipment Product Portfolios and Specifications
- 13.4.3 Evoqua Bipolar Membrane Electrodialysis Equipment Sales, Revenue, Price and Gross Margin (2019-2024)
  - 13.4.4 Evoqua Main Business Overview
  - 13.4.5 Evoqua Latest Developments
- 13.5 Suez
- 13.5.1 Suez Company Information



- 13.5.2 Suez Bipolar Membrane Electrodialysis Equipment Product Portfolios and Specifications
- 13.5.3 Suez Bipolar Membrane Electrodialysis Equipment Sales, Revenue, Price and Gross Margin (2019-2024)
  - 13.5.4 Suez Main Business Overview
  - 13.5.5 Suez Latest Developments
- 13.6 Eurodia
- 13.6.1 Eurodia Company Information
- 13.6.2 Eurodia Bipolar Membrane Electrodialysis Equipment Product Portfolios and Specifications
- 13.6.3 Eurodia Bipolar Membrane Electrodialysis Equipment Sales, Revenue, Price and Gross Margin (2019-2024)
  - 13.6.4 Eurodia Main Business Overview
  - 13.6.5 Eurodia Latest Developments
- 13.7 Mega
- 13.7.1 Mega Company Information
- 13.7.2 Mega Bipolar Membrane Electrodialysis Equipment Product Portfolios and Specifications
- 13.7.3 Mega Bipolar Membrane Electrodialysis Equipment Sales, Revenue, Price and Gross Margin (2019-2024)
  - 13.7.4 Mega Main Business Overview
  - 13.7.5 Mega Latest Developments
- 13.8 Hangzhou Lanran Environmental
- 13.8.1 Hangzhou Lanran Environmental Company Information
- 13.8.2 Hangzhou Lanran Environmental Bipolar Membrane Electrodialysis Equipment Product Portfolios and Specifications
- 13.8.3 Hangzhou Lanran Environmental Bipolar Membrane Electrodialysis Equipment Sales, Revenue, Price and Gross Margin (2019-2024)
  - 13.8.4 Hangzhou Lanran Environmental Main Business Overview
  - 13.8.5 Hangzhou Lanran Environmental Latest Developments
- 13.9 Shandong Tianwei
- 13.9.1 Shandong Tianwei Company Information
- 13.9.2 Shandong Tianwei Bipolar Membrane Electrodialysis Equipment Product Portfolios and Specifications
  - 13.9.3 Shandong Tianwei Bipolar Membrane Electrodialysis Equipment Sales,
- Revenue, Price and Gross Margin (2019-2024)
  - 13.9.4 Shandong Tianwei Main Business Overview
  - 13.9.5 Shandong Tianwei Latest Developments
- 13.10 Bluestar (Hangzhou)



- 13.10.1 Bluestar (Hangzhou) Company Information
- 13.10.2 Bluestar (Hangzhou) Bipolar Membrane Electrodialysis Equipment Product Portfolios and Specifications
- 13.10.3 Bluestar (Hangzhou) Bipolar Membrane Electrodialysis Equipment Sales, Revenue, Price and Gross Margin (2019-2024)
  - 13.10.4 Bluestar (Hangzhou) Main Business Overview
  - 13.10.5 Bluestar (Hangzhou) Latest Developments
- 13.11 Hangzhou Createnviro
  - 13.11.1 Hangzhou Createnviro Company Information
- 13.11.2 Hangzhou Createnviro Bipolar Membrane Electrodialysis Equipment Product Portfolios and Specifications
- 13.11.3 Hangzhou Createnviro Bipolar Membrane Electrodialysis Equipment Sales, Revenue, Price and Gross Margin (2019-2024)
- 13.11.4 Hangzhou Createnviro Main Business Overview
- 13.11.5 Hangzhou Createnviro Latest Developments
- 13.12 Beijing Tingrun
  - 13.12.1 Beijing Tingrun Company Information
- 13.12.2 Beijing Tingrun Bipolar Membrane Electrodialysis Equipment Product Portfolios and Specifications
- 13.12.3 Beijing Tingrun Bipolar Membrane Electrodialysis Equipment Sales, Revenue, Price and Gross Margin (2019-2024)
  - 13.12.4 Beijing Tingrun Main Business Overview
  - 13.12.5 Beijing Tingrun Latest Developments
- 13.13 Xiamen Filter & Membrane Technology
  - 13.13.1 Xiamen Filter & Membrane Technology Company Information
- 13.13.2 Xiamen Filter & Membrane Technology Bipolar Membrane Electrodialysis Equipment Product Portfolios and Specifications
- 13.13.3 Xiamen Filter & Membrane Technology Bipolar Membrane Electrodialysis Equipment Sales, Revenue, Price and Gross Margin (2019-2024)
- 13.13.4 Xiamen Filter & Membrane Technology Main Business Overview
- 13.13.5 Xiamen Filter & Membrane Technology Latest Developments
- 13.14 Jiangsu Ritai
  - 13.14.1 Jiangsu Ritai Company Information
- 13.14.2 Jiangsu Ritai Bipolar Membrane Electrodialysis Equipment Product Portfolios and Specifications
- 13.14.3 Jiangsu Ritai Bipolar Membrane Electrodialysis Equipment Sales, Revenue, Price and Gross Margin (2019-2024)
  - 13.14.4 Jiangsu Ritai Main Business Overview
- 13.14.5 Jiangsu Ritai Latest Developments



- 13.15 Zhejiang Lanjimo
  - 13.15.1 Zhejiang Lanjimo Company Information
- 13.15.2 Zhejiang Lanjimo Bipolar Membrane Electrodialysis Equipment Product Portfolios and Specifications
- 13.15.3 Zhejiang Lanjimo Bipolar Membrane Electrodialysis Equipment Sales,
- Revenue, Price and Gross Margin (2019-2024)
  - 13.15.4 Zhejiang Lanjimo Main Business Overview
  - 13.15.5 Zhejiang Lanjimo Latest Developments
- 13.16 Jiangsu Weigesheng
  - 13.16.1 Jiangsu Weigesheng Company Information
- 13.16.2 Jiangsu Weigesheng Bipolar Membrane Electrodialysis Equipment Product Portfolios and Specifications
- 13.16.3 Jiangsu Weigesheng Bipolar Membrane Electrodialysis Equipment Sales, Revenue, Price and Gross Margin (2019-2024)
  - 13.16.4 Jiangsu Weigesheng Main Business Overview
  - 13.16.5 Jiangsu Weigesheng Latest Developments

#### 14 RESEARCH FINDINGS AND CONCLUSION



#### **List Of Tables**

#### LIST OF TABLES

Table 1. Bipolar Membrane Electrodialysis Equipment Annual Sales CAGR by Geographic Region (2019, 2023 & 2030) & (\$ millions)

Table 2. Bipolar Membrane Electrodialysis Equipment Annual Sales CAGR by Country/Region (2019, 2023 & 2030) & (\$ millions)

Table 3. Major Players of Two-compartment

Table 4. Major Players of Three-compartment

Table 5. Global Bipolar Membrane Electrodialysis Equipment Sales by Type (2019-2024) & (Units)

Table 6. Global Bipolar Membrane Electrodialysis Equipment Sales Market Share by Type (2019-2024)

Table 7. Global Bipolar Membrane Electrodialysis Equipment Revenue by Type (2019-2024) & (\$ million)

Table 8. Global Bipolar Membrane Electrodialysis Equipment Revenue Market Share by Type (2019-2024)

Table 9. Global Bipolar Membrane Electrodialysis Equipment Sale Price by Type (2019-2024) & (US\$/Unit)

Table 10. Global Bipolar Membrane Electrodialysis Equipment Sale by Application (2019-2024) & (Units)

Table 11. Global Bipolar Membrane Electrodialysis Equipment Sale Market Share by Application (2019-2024)

Table 12. Global Bipolar Membrane Electrodialysis Equipment Revenue by Application (2019-2024) & (\$ million)

Table 13. Global Bipolar Membrane Electrodialysis Equipment Revenue Market Share by Application (2019-2024)

Table 14. Global Bipolar Membrane Electrodialysis Equipment Sale Price by Application (2019-2024) & (US\$/Unit)

Table 15. Global Bipolar Membrane Electrodialysis Equipment Sales by Company (2019-2024) & (Units)

Table 16. Global Bipolar Membrane Electrodialysis Equipment Sales Market Share by Company (2019-2024)

Table 17. Global Bipolar Membrane Electrodialysis Equipment Revenue by Company (2019-2024) & (\$ millions)

Table 18. Global Bipolar Membrane Electrodialysis Equipment Revenue Market Share by Company (2019-2024)

Table 19. Global Bipolar Membrane Electrodialysis Equipment Sale Price by Company



(2019-2024) & (US\$/Unit)

Table 20. Key Manufacturers Bipolar Membrane Electrodialysis Equipment Producing Area Distribution and Sales Area

Table 21. Players Bipolar Membrane Electrodialysis Equipment Products Offered

Table 22. Bipolar Membrane Electrodialysis Equipment Concentration Ratio (CR3, CR5 and CR10) & (2019-2024)

Table 23. New Products and Potential Entrants

Table 24. Market M&A Activity & Strategy

Table 25. Global Bipolar Membrane Electrodialysis Equipment Sales by Geographic Region (2019-2024) & (Units)

Table 26. Global Bipolar Membrane Electrodialysis Equipment Sales Market Share Geographic Region (2019-2024)

Table 27. Global Bipolar Membrane Electrodialysis Equipment Revenue by Geographic Region (2019-2024) & (\$ millions)

Table 28. Global Bipolar Membrane Electrodialysis Equipment Revenue Market Share by Geographic Region (2019-2024)

Table 29. Global Bipolar Membrane Electrodialysis Equipment Sales by Country/Region (2019-2024) & (Units)

Table 30. Global Bipolar Membrane Electrodialysis Equipment Sales Market Share by Country/Region (2019-2024)

Table 31. Global Bipolar Membrane Electrodialysis Equipment Revenue by Country/Region (2019-2024) & (\$ millions)

Table 32. Global Bipolar Membrane Electrodialysis Equipment Revenue Market Share by Country/Region (2019-2024)

Table 33. Americas Bipolar Membrane Electrodialysis Equipment Sales by Country (2019-2024) & (Units)

Table 34. Americas Bipolar Membrane Electrodialysis Equipment Sales Market Share by Country (2019-2024)

Table 35. Americas Bipolar Membrane Electrodialysis Equipment Revenue by Country (2019-2024) & (\$ millions)

Table 36. Americas Bipolar Membrane Electrodialysis Equipment Sales by Type (2019-2024) & (Units)

Table 37. Americas Bipolar Membrane Electrodialysis Equipment Sales by Application (2019-2024) & (Units)

Table 38. APAC Bipolar Membrane Electrodialysis Equipment Sales by Region (2019-2024) & (Units)

Table 39. APAC Bipolar Membrane Electrodialysis Equipment Sales Market Share by Region (2019-2024)

Table 40. APAC Bipolar Membrane Electrodialysis Equipment Revenue by Region



(2019-2024) & (\$ millions)

Table 41. APAC Bipolar Membrane Electrodialysis Equipment Sales by Type (2019-2024) & (Units)

Table 42. APAC Bipolar Membrane Electrodialysis Equipment Sales by Application (2019-2024) & (Units)

Table 43. Europe Bipolar Membrane Electrodialysis Equipment Sales by Country (2019-2024) & (Units)

Table 44. Europe Bipolar Membrane Electrodialysis Equipment Revenue by Country (2019-2024) & (\$ millions)

Table 45. Europe Bipolar Membrane Electrodialysis Equipment Sales by Type (2019-2024) & (Units)

Table 46. Europe Bipolar Membrane Electrodialysis Equipment Sales by Application (2019-2024) & (Units)

Table 47. Middle East & Africa Bipolar Membrane Electrodialysis Equipment Sales by Country (2019-2024) & (Units)

Table 48. Middle East & Africa Bipolar Membrane Electrodialysis Equipment Revenue Market Share by Country (2019-2024)

Table 49. Middle East & Africa Bipolar Membrane Electrodialysis Equipment Sales by Type (2019-2024) & (Units)

Table 50. Middle East & Africa Bipolar Membrane Electrodialysis Equipment Sales by Application (2019-2024) & (Units)

Table 51. Key Market Drivers & Growth Opportunities of Bipolar Membrane Electrodialysis Equipment

Table 52. Key Market Challenges & Risks of Bipolar Membrane Electrodialysis Equipment

Table 53. Key Industry Trends of Bipolar Membrane Electrodialysis Equipment

Table 54. Bipolar Membrane Electrodialysis Equipment Raw Material

Table 55. Key Suppliers of Raw Materials

Table 56. Bipolar Membrane Electrodialysis Equipment Distributors List

Table 57. Bipolar Membrane Electrodialysis Equipment Customer List

Table 58. Global Bipolar Membrane Electrodialysis Equipment Sales Forecast by Region (2025-2030) & (Units)

Table 59. Global Bipolar Membrane Electrodialysis Equipment Revenue Forecast by Region (2025-2030) & (\$ millions)

Table 60. Americas Bipolar Membrane Electrodialysis Equipment Sales Forecast by Country (2025-2030) & (Units)

Table 61. Americas Bipolar Membrane Electrodialysis Equipment Annual Revenue Forecast by Country (2025-2030) & (\$ millions)

Table 62. APAC Bipolar Membrane Electrodialysis Equipment Sales Forecast by



Region (2025-2030) & (Units)

Table 63. APAC Bipolar Membrane Electrodialysis Equipment Annual Revenue Forecast by Region (2025-2030) & (\$ millions)

Table 64. Europe Bipolar Membrane Electrodialysis Equipment Sales Forecast by Country (2025-2030) & (Units)

Table 65. Europe Bipolar Membrane Electrodialysis Equipment Revenue Forecast by Country (2025-2030) & (\$ millions)

Table 66. Middle East & Africa Bipolar Membrane Electrodialysis Equipment Sales Forecast by Country (2025-2030) & (Units)

Table 67. Middle East & Africa Bipolar Membrane Electrodialysis Equipment Revenue Forecast by Country (2025-2030) & (\$ millions)

Table 68. Global Bipolar Membrane Electrodialysis Equipment Sales Forecast by Type (2025-2030) & (Units)

Table 69. Global Bipolar Membrane Electrodialysis Equipment Revenue Forecast by Type (2025-2030) & (\$ millions)

Table 70. Global Bipolar Membrane Electrodialysis Equipment Sales Forecast by Application (2025-2030) & (Units)

Table 71. Global Bipolar Membrane Electrodialysis Equipment Revenue Forecast by Application (2025-2030) & (\$ millions)

Table 72. FuMA-Tech Basic Information, Bipolar Membrane Electrodialysis Equipment Manufacturing Base, Sales Area and Its Competitors

Table 73. FuMA-Tech Bipolar Membrane Electrodialysis Equipment Product Portfolios and Specifications

Table 74. FuMA-Tech Bipolar Membrane Electrodialysis Equipment Sales (Units),

Revenue (\$ Million), Price (US\$/Unit) and Gross Margin (2019-2024)

Table 75. FuMA-Tech Main Business

Table 76. FuMA-Tech Latest Developments

Table 77. PCCell GmbH Basic Information, Bipolar Membrane Electrodialysis

Equipment Manufacturing Base, Sales Area and Its Competitors

Table 78. PCCell GmbH Bipolar Membrane Electrodialysis Equipment Product Portfolios and Specifications

Table 79. PCCell GmbH Bipolar Membrane Electrodialysis Equipment Sales (Units),

Revenue (\$ Million), Price (US\$/Unit) and Gross Margin (2019-2024)

Table 80. PCCell GmbH Main Business

Table 81. PCCell GmbH Latest Developments

Table 82. Astom Basic Information, Bipolar Membrane Electrodialysis Equipment Manufacturing Base, Sales Area and Its Competitors

Table 83. Astom Bipolar Membrane Electrodialysis Equipment Product Portfolios and Specifications



Table 84. Astom Bipolar Membrane Electrodialysis Equipment Sales (Units), Revenue (\$ Million), Price (US\$/Unit) and Gross Margin (2019-2024)

Table 85. Astom Main Business

Table 86. Astom Latest Developments

Table 87. Evoqua Basic Information, Bipolar Membrane Electrodialysis Equipment Manufacturing Base, Sales Area and Its Competitors

Table 88. Evoqua Bipolar Membrane Electrodialysis Equipment Product Portfolios and Specifications

Table 89. Evoqua Bipolar Membrane Electrodialysis Equipment Sales (Units), Revenue (\$ Million), Price (US\$/Unit) and Gross Margin (2019-2024)

Table 90. Evoqua Main Business

Table 91. Evoqua Latest Developments

Table 92. Suez Basic Information, Bipolar Membrane Electrodialysis Equipment Manufacturing Base, Sales Area and Its Competitors

Table 93. Suez Bipolar Membrane Electrodialysis Equipment Product Portfolios and Specifications

Table 94. Suez Bipolar Membrane Electrodialysis Equipment Sales (Units), Revenue (\$ Million), Price (US\$/Unit) and Gross Margin (2019-2024)

Table 95. Suez Main Business

Table 96. Suez Latest Developments

Table 97. Eurodia Basic Information, Bipolar Membrane Electrodialysis Equipment Manufacturing Base, Sales Area and Its Competitors

Table 98. Eurodia Bipolar Membrane Electrodialysis Equipment Product Portfolios and Specifications

Table 99. Eurodia Bipolar Membrane Electrodialysis Equipment Sales (Units), Revenue (\$ Million), Price (US\$/Unit) and Gross Margin (2019-2024)

Table 100. Eurodia Main Business

Table 101. Eurodia Latest Developments

Table 102. Mega Basic Information, Bipolar Membrane Electrodialysis Equipment Manufacturing Base, Sales Area and Its Competitors

Table 103. Mega Bipolar Membrane Electrodialysis Equipment Product Portfolios and Specifications

Table 104. Mega Bipolar Membrane Electrodialysis Equipment Sales (Units), Revenue (\$ Million), Price (US\$/Unit) and Gross Margin (2019-2024)

Table 105. Mega Main Business

Table 106. Mega Latest Developments

Table 107. Hangzhou Lanran Environmental Basic Information, Bipolar Membrane Electrodialysis Equipment Manufacturing Base, Sales Area and Its Competitors

Table 108. Hangzhou Lanran Environmental Bipolar Membrane Electrodialysis



**Equipment Product Portfolios and Specifications** 

Table 109. Hangzhou Lanran Environmental Bipolar Membrane Electrodialysis Equipment Sales (Units), Revenue (\$ Million), Price (US\$/Unit) and Gross Margin (2019-2024)

Table 110. Hangzhou Lanran Environmental Main Business

Table 111. Hangzhou Lanran Environmental Latest Developments

Table 112. Shandong Tianwei Basic Information, Bipolar Membrane Electrodialysis

Equipment Manufacturing Base, Sales Area and Its Competitors

Table 113. Shandong Tianwei Bipolar Membrane Electrodialysis Equipment Product Portfolios and Specifications

Table 114. Shandong Tianwei Bipolar Membrane Electrodialysis Equipment Sales (Units), Revenue (\$ Million), Price (US\$/Unit) and Gross Margin (2019-2024)

Table 115. Shandong Tianwei Main Business

Table 116. Shandong Tianwei Latest Developments

Table 117. Bluestar (Hangzhou) Basic Information, Bipolar Membrane Electrodialysis Equipment Manufacturing Base, Sales Area and Its Competitors

Table 118. Bluestar (Hangzhou) Bipolar Membrane Electrodialysis Equipment Product Portfolios and Specifications

Table 119. Bluestar (Hangzhou) Bipolar Membrane Electrodialysis Equipment Sales (Units), Revenue (\$ Million), Price (US\$/Unit) and Gross Margin (2019-2024)

Table 120. Bluestar (Hangzhou) Main Business

Table 121. Bluestar (Hangzhou) Latest Developments

Table 122. Hangzhou Createnviro Basic Information, Bipolar Membrane Electrodialysis Equipment Manufacturing Base, Sales Area and Its Competitors

Table 123. Hangzhou Createnviro Bipolar Membrane Electrodialysis Equipment Product Portfolios and Specifications

Table 124. Hangzhou Createnviro Bipolar Membrane Electrodialysis Equipment Sales (Units), Revenue (\$ Million), Price (US\$/Unit) and Gross Margin (2019-2024)

Table 125. Hangzhou Createnviro Main Business

Table 126. Hangzhou Createnviro Latest Developments

Table 127. Beijing Tingrun Basic Information, Bipolar Membrane Electrodialysis

Equipment Manufacturing Base, Sales Area and Its Competitors

Table 128. Beijing Tingrun Bipolar Membrane Electrodialysis Equipment Product Portfolios and Specifications

Table 129. Beijing Tingrun Bipolar Membrane Electrodialysis Equipment Sales (Units),

Revenue (\$ Million), Price (US\$/Unit) and Gross Margin (2019-2024)

Table 130. Beijing Tingrun Main Business

Table 131. Beijing Tingrun Latest Developments

Table 132. Xiamen Filter & Membrane Technology Basic Information, Bipolar



Membrane Electrodialysis Equipment Manufacturing Base, Sales Area and Its Competitors

Table 133. Xiamen Filter & Membrane Technology Bipolar Membrane Electrodialysis Equipment Product Portfolios and Specifications

Table 134. Xiamen Filter & Membrane Technology Bipolar Membrane Electrodialysis Equipment Sales (Units), Revenue (\$ Million), Price (US\$/Unit) and Gross Margin (2019-2024)

Table 135. Xiamen Filter & Membrane Technology Main Business

Table 136. Xiamen Filter & Membrane Technology Latest Developments

Table 137. Jiangsu Ritai Basic Information, Bipolar Membrane Electrodialysis

Equipment Manufacturing Base, Sales Area and Its Competitors

Table 138. Jiangsu Ritai Bipolar Membrane Electrodialysis Equipment Product Portfolios and Specifications

Table 139. Jiangsu Ritai Bipolar Membrane Electrodialysis Equipment Sales (Units), Revenue (\$ Million), Price (US\$/Unit) and Gross Margin (2019-2024)

Table 140. Jiangsu Ritai Main Business

Table 141. Jiangsu Ritai Latest Developments

Table 142. Zhejiang Lanjimo Basic Information, Bipolar Membrane Electrodialysis Equipment Manufacturing Base, Sales Area and Its Competitors

Table 143. Zhejiang Lanjimo Bipolar Membrane Electrodialysis Equipment Product Portfolios and Specifications

Table 144. Zhejiang Lanjimo Bipolar Membrane Electrodialysis Equipment Sales (Units), Revenue (\$ Million), Price (US\$/Unit) and Gross Margin (2019-2024)

Table 145. Zhejiang Lanjimo Main Business

Table 146. Zhejiang Lanjimo Latest Developments

Table 147. Jiangsu Weigesheng Basic Information, Bipolar Membrane Electrodialysis Equipment Manufacturing Base, Sales Area and Its Competitors

Table 148. Jiangsu Weigesheng Bipolar Membrane Electrodialysis Equipment Product Portfolios and Specifications

Table 149. Jiangsu Weigesheng Bipolar Membrane Electrodialysis Equipment Sales (Units), Revenue (\$ Million), Price (US\$/Unit) and Gross Margin (2019-2024)

Table 150. Jiangsu Weigesheng Main Business

Table 151. Jiangsu Weigesheng Latest Developments



### **List Of Figures**

#### LIST OF FIGURES

- Figure 1. Picture of Bipolar Membrane Electrodialysis Equipment
- Figure 2. Bipolar Membrane Electrodialysis Equipment Report Years Considered
- Figure 3. Research Objectives
- Figure 4. Research Methodology
- Figure 5. Research Process and Data Source
- Figure 6. Global Bipolar Membrane Electrodialysis Equipment Sales Growth Rate 2019-2030 (Units)
- Figure 7. Global Bipolar Membrane Electrodialysis Equipment Revenue Growth Rate 2019-2030 (\$ millions)
- Figure 8. Bipolar Membrane Electrodialysis Equipment Sales by Geographic Region (2019, 2023 & 2030) & (\$ millions)
- Figure 9. Bipolar Membrane Electrodialysis Equipment Sales Market Share by Country/Region (2023)
- Figure 10. Bipolar Membrane Electrodialysis Equipment Sales Market Share by Country/Region (2019, 2023 & 2030)
- Figure 11. Product Picture of Two-compartment
- Figure 12. Product Picture of Three-compartment
- Figure 13. Global Bipolar Membrane Electrodialysis Equipment Sales Market Share by Type in 2023
- Figure 14. Global Bipolar Membrane Electrodialysis Equipment Revenue Market Share by Type (2019-2024)
- Figure 15. Bipolar Membrane Electrodialysis Equipment Consumed in Acid and Alkali Production
- Figure 16. Global Bipolar Membrane Electrodialysis Equipment Market: Acid and Alkali Production (2019-2024) & (Units)
- Figure 17. Bipolar Membrane Electrodialysis Equipment Consumed in Recycling Environment
- Figure 18. Global Bipolar Membrane Electrodialysis Equipment Market: Recycling Environment (2019-2024) & (Units)
- Figure 19. Bipolar Membrane Electrodialysis Equipment Consumed in Food and Pharmaceutical
- Figure 20. Global Bipolar Membrane Electrodialysis Equipment Market: Food and Pharmaceutical (2019-2024) & (Units)
- Figure 21. Bipolar Membrane Electrodialysis Equipment Consumed in Seawater Desalination



- Figure 22. Global Bipolar Membrane Electrodialysis Equipment Market: Seawater Desalination (2019-2024) & (Units)
- Figure 23. Bipolar Membrane Electrodialysis Equipment Consumed in Lithium Extraction
- Figure 24. Global Bipolar Membrane Electrodialysis Equipment Market: Lithium Extraction (2019-2024) & (Units)
- Figure 25. Bipolar Membrane Electrodialysis Equipment Consumed in Laboratory
- Figure 26. Global Bipolar Membrane Electrodialysis Equipment Market: Laboratory (2019-2024) & (Units)
- Figure 27. Bipolar Membrane Electrodialysis Equipment Consumed in Others
- Figure 28. Global Bipolar Membrane Electrodialysis Equipment Market: Others (2019-2024) & (Units)
- Figure 29. Global Bipolar Membrane Electrodialysis Equipment Sale Market Share by Application (2023)
- Figure 30. Global Bipolar Membrane Electrodialysis Equipment Revenue Market Share by Application in 2023
- Figure 31. Bipolar Membrane Electrodialysis Equipment Sales by Company in 2023 (Units)
- Figure 32. Global Bipolar Membrane Electrodialysis Equipment Sales Market Share by Company in 2023
- Figure 33. Bipolar Membrane Electrodialysis Equipment Revenue by Company in 2023 (\$ millions)
- Figure 34. Global Bipolar Membrane Electrodialysis Equipment Revenue Market Share by Company in 2023
- Figure 35. Global Bipolar Membrane Electrodialysis Equipment Sales Market Share by Geographic Region (2019-2024)
- Figure 36. Global Bipolar Membrane Electrodialysis Equipment Revenue Market Share by Geographic Region in 2023
- Figure 37. Americas Bipolar Membrane Electrodialysis Equipment Sales 2019-2024 (Units)
- Figure 38. Americas Bipolar Membrane Electrodialysis Equipment Revenue 2019-2024 (\$ millions)
- Figure 39. APAC Bipolar Membrane Electrodialysis Equipment Sales 2019-2024 (Units)
- Figure 40. APAC Bipolar Membrane Electrodialysis Equipment Revenue 2019-2024 (\$ millions)
- Figure 41. Europe Bipolar Membrane Electrodialysis Equipment Sales 2019-2024 (Units)
- Figure 42. Europe Bipolar Membrane Electrodialysis Equipment Revenue 2019-2024 (\$ millions)



Figure 43. Middle East & Africa Bipolar Membrane Electrodialysis Equipment Sales 2019-2024 (Units)

Figure 44. Middle East & Africa Bipolar Membrane Electrodialysis Equipment Revenue 2019-2024 (\$ millions)

Figure 45. Americas Bipolar Membrane Electrodialysis Equipment Sales Market Share by Country in 2023

Figure 46. Americas Bipolar Membrane Electrodialysis Equipment Revenue Market Share by Country (2019-2024)

Figure 47. Americas Bipolar Membrane Electrodialysis Equipment Sales Market Share by Type (2019-2024)

Figure 48. Americas Bipolar Membrane Electrodialysis Equipment Sales Market Share by Application (2019-2024)

Figure 49. United States Bipolar Membrane Electrodialysis Equipment Revenue Growth 2019-2024 (\$ millions)

Figure 50. Canada Bipolar Membrane Electrodialysis Equipment Revenue Growth 2019-2024 (\$ millions)

Figure 51. Mexico Bipolar Membrane Electrodialysis Equipment Revenue Growth 2019-2024 (\$ millions)

Figure 52. Brazil Bipolar Membrane Electrodialysis Equipment Revenue Growth 2019-2024 (\$ millions)

Figure 53. APAC Bipolar Membrane Electrodialysis Equipment Sales Market Share by Region in 2023

Figure 54. APAC Bipolar Membrane Electrodialysis Equipment Revenue Market Share by Region (2019-2024)

Figure 55. APAC Bipolar Membrane Electrodialysis Equipment Sales Market Share by Type (2019-2024)

Figure 56. APAC Bipolar Membrane Electrodialysis Equipment Sales Market Share by Application (2019-2024)

Figure 57. China Bipolar Membrane Electrodialysis Equipment Revenue Growth 2019-2024 (\$ millions)

Figure 58. Japan Bipolar Membrane Electrodialysis Equipment Revenue Growth 2019-2024 (\$ millions)

Figure 59. South Korea Bipolar Membrane Electrodialysis Equipment Revenue Growth 2019-2024 (\$ millions)

Figure 60. Southeast Asia Bipolar Membrane Electrodialysis Equipment Revenue Growth 2019-2024 (\$ millions)

Figure 61. India Bipolar Membrane Electrodialysis Equipment Revenue Growth 2019-2024 (\$ millions)

Figure 62. Australia Bipolar Membrane Electrodialysis Equipment Revenue Growth



2019-2024 (\$ millions)

Figure 63. China Taiwan Bipolar Membrane Electrodialysis Equipment Revenue Growth 2019-2024 (\$ millions)

Figure 64. Europe Bipolar Membrane Electrodialysis Equipment Sales Market Share by Country in 2023

Figure 65. Europe Bipolar Membrane Electrodialysis Equipment Revenue Market Share by Country (2019-2024)

Figure 66. Europe Bipolar Membrane Electrodialysis Equipment Sales Market Share by Type (2019-2024)

Figure 67. Europe Bipolar Membrane Electrodialysis Equipment Sales Market Share by Application (2019-2024)

Figure 68. Germany Bipolar Membrane Electrodialysis Equipment Revenue Growth 2019-2024 (\$ millions)

Figure 69. France Bipolar Membrane Electrodialysis Equipment Revenue Growth 2019-2024 (\$ millions)

Figure 70. UK Bipolar Membrane Electrodialysis Equipment Revenue Growth 2019-2024 (\$ millions)

Figure 71. Italy Bipolar Membrane Electrodialysis Equipment Revenue Growth 2019-2024 (\$ millions)

Figure 72. Russia Bipolar Membrane Electrodialysis Equipment Revenue Growth 2019-2024 (\$ millions)

Figure 73. Middle East & Africa Bipolar Membrane Electrodialysis Equipment Sales Market Share by Country (2019-2024)

Figure 74. Middle East & Africa Bipolar Membrane Electrodialysis Equipment Sales Market Share by Type (2019-2024)

Figure 75. Middle East & Africa Bipolar Membrane Electrodialysis Equipment Sales Market Share by Application (2019-2024)

Figure 76. Egypt Bipolar Membrane Electrodialysis Equipment Revenue Growth 2019-2024 (\$ millions)

Figure 77. South Africa Bipolar Membrane Electrodialysis Equipment Revenue Growth 2019-2024 (\$ millions)

Figure 78. Israel Bipolar Membrane Electrodialysis Equipment Revenue Growth 2019-2024 (\$ millions)

Figure 79. Turkey Bipolar Membrane Electrodialysis Equipment Revenue Growth 2019-2024 (\$ millions)

Figure 80. GCC Countries Bipolar Membrane Electrodialysis Equipment Revenue Growth 2019-2024 (\$ millions)

Figure 81. Manufacturing Cost Structure Analysis of Bipolar Membrane Electrodialysis Equipment in 2023



Figure 82. Manufacturing Process Analysis of Bipolar Membrane Electrodialysis Equipment

Figure 83. Industry Chain Structure of Bipolar Membrane Electrodialysis Equipment

Figure 84. Channels of Distribution

Figure 85. Global Bipolar Membrane Electrodialysis Equipment Sales Market Forecast by Region (2025-2030)

Figure 86. Global Bipolar Membrane Electrodialysis Equipment Revenue Market Share Forecast by Region (2025-2030)

Figure 87. Global Bipolar Membrane Electrodialysis Equipment Sales Market Share Forecast by Type (2025-2030)

Figure 88. Global Bipolar Membrane Electrodialysis Equipment Revenue Market Share Forecast by Type (2025-2030)

Figure 89. Global Bipolar Membrane Electrodialysis Equipment Sales Market Share Forecast by Application (2025-2030)

Figure 90. Global Bipolar Membrane Electrodialysis Equipment Revenue Market Share Forecast by Application (2025-2030)



#### I would like to order

Product name: Global Bipolar Membrane Electrodialysis Equipment Market Growth 2024-2030

Product link: https://marketpublishers.com/r/GBC6288120FDEN.html

Price: US\$ 3,660.00 (Single User License / Electronic Delivery)

If you want to order Corporate License or Hard Copy, please, contact our Customer

Service:

info@marketpublishers.com

### **Payment**

To pay by Credit Card (Visa, MasterCard, American Express, PayPal), please, click button on product page <a href="https://marketpublishers.com/r/GBC6288120FDEN.html">https://marketpublishers.com/r/GBC6288120FDEN.html</a>

To pay by Wire Transfer, please, fill in your contact details in the form below:

First name:	
Last name:	
Email:	
Company:	
Address:	
City:	
Zip code:	
Country:	
Tel:	
Fax:	
Your message:	
	**All fields are required
	Custumer signature

Please, note that by ordering from marketpublishers.com you are agreeing to our Terms & Conditions at <a href="https://marketpublishers.com/docs/terms.html">https://marketpublishers.com/docs/terms.html</a>

To place an order via fax simply print this form, fill in the information below and fax the completed form to +44 20 7900 3970