

Global Biopsy Needle Tracking System Market Growth 2023-2029

https://marketpublishers.com/r/G70FEB4B5B03EN.html

Date: August 2023

Pages: 109

Price: US\$ 3,660.00 (Single User License)

ID: G70FEB4B5B03EN

Abstracts

The report requires updating with new data and is sent in 48 hours after order is placed.

According to our (LP Info Research) latest study, the global Biopsy Needle Tracking System market size was valued at US\$ million in 2022. With growing demand in downstream market and recovery from influence of COVID-19 and the Russia-Ukraine War, the Biopsy Needle Tracking System is forecast to a readjusted size of US\$ million by 2029 with a CAGR of % during review period.

The research report highlights the growth potential of the global Biopsy Needle Tracking System market. With recovery from influence of COVID-19 and the Russia-Ukraine War, Biopsy Needle Tracking System are expected to show stable growth in the future market. However, product differentiation, reducing costs, and supply chain optimization remain crucial for the widespread adoption of Biopsy Needle Tracking System. Market players need to invest in research and development, forge strategic partnerships, and align their offerings with evolving consumer preferences to capitalize on the immense opportunities presented by the Biopsy Needle Tracking System market.

Key Features:

The report on Biopsy Needle Tracking System market reflects various aspects and provide valuable insights into the industry.

Market Size and Growth: The research report provide an overview of the current size and growth of the Biopsy Needle Tracking System market. It may include historical data, market segmentation by Type (e.g., Electromagnet, Optical), and regional breakdowns.



Market Drivers and Challenges: The report can identify and analyse the factors driving the growth of the Biopsy Needle Tracking System market, such as government regulations, environmental concerns, technological advancements, and changing consumer preferences. It can also highlight the challenges faced by the industry, including infrastructure limitations, range anxiety, and high upfront costs.

Competitive Landscape: The research report provides analysis of the competitive landscape within the Biopsy Needle Tracking System market. It includes profiles of key players, their market share, strategies, and product offerings. The report can also highlight emerging players and their potential impact on the market.

Technological Developments: The research report can delve into the latest technological developments in the Biopsy Needle Tracking System industry. This include advancements in Biopsy Needle Tracking System technology, Biopsy Needle Tracking System new investment, and other innovations that are shaping the future of Biopsy Needle Tracking System.

Downstream Procumbent Preference: The report can shed light on customer procumbent behaviour and adoption trends in the Biopsy Needle Tracking System market. It includes factors influencing customer ' purchasing decisions, preferences for Biopsy Needle Tracking System product.

Government Policies and Incentives: The research report analyse the impact of government policies and incentives on the Biopsy Needle Tracking System market. This may include an assessment of regulatory frameworks, subsidies, tax incentives, and other measures aimed at promoting Biopsy Needle Tracking System market. The report also evaluates the effectiveness of these policies in driving market growth.

Environmental Impact and Sustainability: The research report assess the environmental impact and sustainability aspects of the Biopsy Needle Tracking System market.

Market Forecasts and Future Outlook: Based on the analysis conducted, the research report provide market forecasts and outlook for the Biopsy Needle Tracking System industry. This includes projections of market size, growth rates, regional trends, and predictions on technological advancements and policy developments.

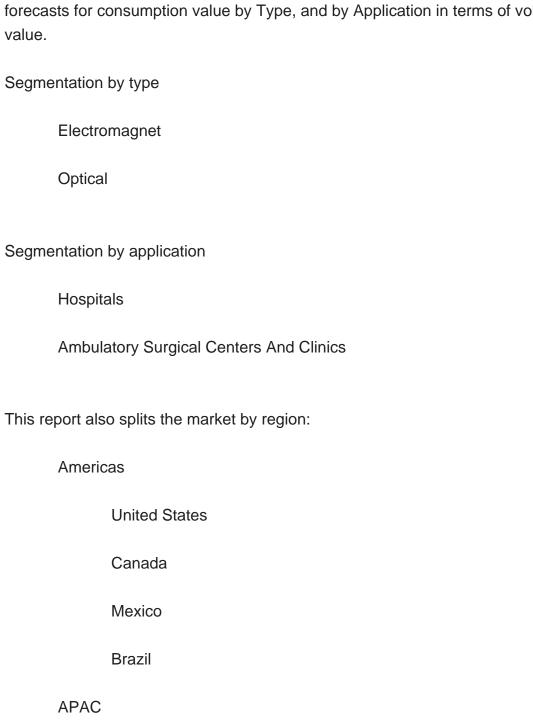
Recommendations and Opportunities: The report conclude with recommendations for industry stakeholders, policymakers, and investors. It highlights potential opportunities for market players to capitalize on emerging trends, overcome challenges, and



contribute to the growth and development of the Biopsy Needle Tracking System market.

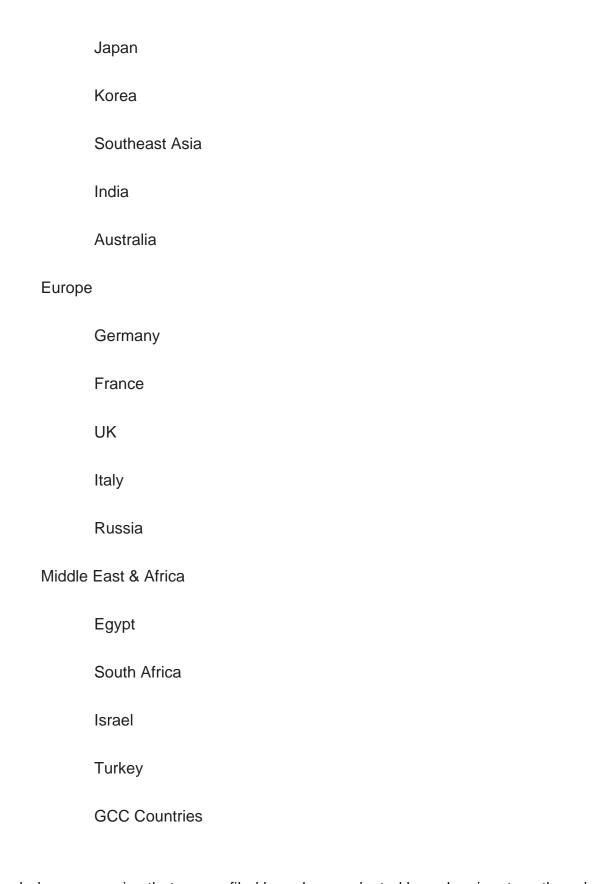
Market Segmentation:

Biopsy Needle Tracking System market is split by Type and by Application. For the period 2018-2029, the growth among segments provides accurate calculations and forecasts for consumption value by Type, and by Application in terms of volume and value.



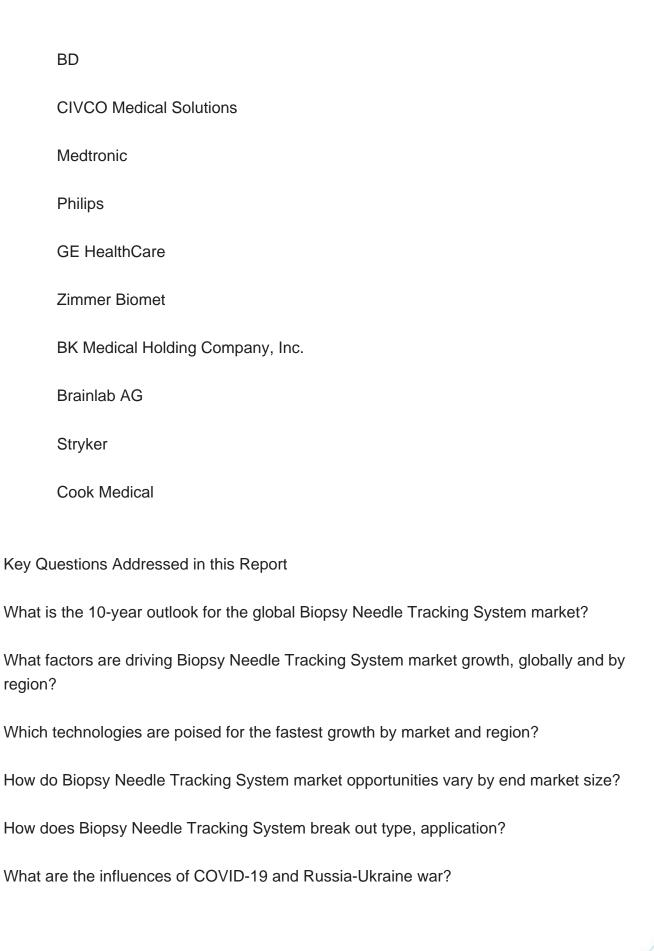
China





The below companies that are profiled have been selected based on inputs gathered from primary experts and analyzing the company's coverage, product portfolio, its market penetration.







Contents

1 SCOPE OF THE REPORT

- 1.1 Market Introduction
- 1.2 Years Considered
- 1.3 Research Objectives
- 1.4 Market Research Methodology
- 1.5 Research Process and Data Source
- 1.6 Economic Indicators
- 1.7 Currency Considered
- 1.8 Market Estimation Caveats

2 EXECUTIVE SUMMARY

- 2.1 World Market Overview
 - 2.1.1 Global Biopsy Needle Tracking System Annual Sales 2018-2029
- 2.1.2 World Current & Future Analysis for Biopsy Needle Tracking System by Geographic Region, 2018, 2022 & 2029
- 2.1.3 World Current & Future Analysis for Biopsy Needle Tracking System by Country/Region, 2018, 2022 & 2029
- 2.2 Biopsy Needle Tracking System Segment by Type
 - 2.2.1 Electromagnet
 - 2.2.2 Optical
- 2.3 Biopsy Needle Tracking System Sales by Type
- 2.3.1 Global Biopsy Needle Tracking System Sales Market Share by Type (2018-2023)
- 2.3.2 Global Biopsy Needle Tracking System Revenue and Market Share by Type (2018-2023)
 - 2.3.3 Global Biopsy Needle Tracking System Sale Price by Type (2018-2023)
- 2.4 Biopsy Needle Tracking System Segment by Application
 - 2.4.1 Hospitals
 - 2.4.2 Ambulatory Surgical Centers And Clinics
- 2.5 Biopsy Needle Tracking System Sales by Application
- 2.5.1 Global Biopsy Needle Tracking System Sale Market Share by Application (2018-2023)
- 2.5.2 Global Biopsy Needle Tracking System Revenue and Market Share by Application (2018-2023)
- 2.5.3 Global Biopsy Needle Tracking System Sale Price by Application (2018-2023)



3 GLOBAL BIOPSY NEEDLE TRACKING SYSTEM BY COMPANY

- 3.1 Global Biopsy Needle Tracking System Breakdown Data by Company
 - 3.1.1 Global Biopsy Needle Tracking System Annual Sales by Company (2018-2023)
- 3.1.2 Global Biopsy Needle Tracking System Sales Market Share by Company (2018-2023)
- 3.2 Global Biopsy Needle Tracking System Annual Revenue by Company (2018-2023)
 - 3.2.1 Global Biopsy Needle Tracking System Revenue by Company (2018-2023)
- 3.2.2 Global Biopsy Needle Tracking System Revenue Market Share by Company (2018-2023)
- 3.3 Global Biopsy Needle Tracking System Sale Price by Company
- 3.4 Key Manufacturers Biopsy Needle Tracking System Producing Area Distribution, Sales Area, Product Type
 - 3.4.1 Key Manufacturers Biopsy Needle Tracking System Product Location Distribution
 - 3.4.2 Players Biopsy Needle Tracking System Products Offered
- 3.5 Market Concentration Rate Analysis
 - 3.5.1 Competition Landscape Analysis
 - 3.5.2 Concentration Ratio (CR3, CR5 and CR10) & (2018-2023)
- 3.6 New Products and Potential Entrants
- 3.7 Mergers & Acquisitions, Expansion

4 WORLD HISTORIC REVIEW FOR BIOPSY NEEDLE TRACKING SYSTEM BY GEOGRAPHIC REGION

- 4.1 World Historic Biopsy Needle Tracking System Market Size by Geographic Region (2018-2023)
- 4.1.1 Global Biopsy Needle Tracking System Annual Sales by Geographic Region (2018-2023)
- 4.1.2 Global Biopsy Needle Tracking System Annual Revenue by Geographic Region (2018-2023)
- 4.2 World Historic Biopsy Needle Tracking System Market Size by Country/Region (2018-2023)
- 4.2.1 Global Biopsy Needle Tracking System Annual Sales by Country/Region (2018-2023)
- 4.2.2 Global Biopsy Needle Tracking System Annual Revenue by Country/Region (2018-2023)
- 4.3 Americas Biopsy Needle Tracking System Sales Growth
- 4.4 APAC Biopsy Needle Tracking System Sales Growth



- 4.5 Europe Biopsy Needle Tracking System Sales Growth
- 4.6 Middle East & Africa Biopsy Needle Tracking System Sales Growth

5 AMERICAS

- 5.1 Americas Biopsy Needle Tracking System Sales by Country
 - 5.1.1 Americas Biopsy Needle Tracking System Sales by Country (2018-2023)
- 5.1.2 Americas Biopsy Needle Tracking System Revenue by Country (2018-2023)
- 5.2 Americas Biopsy Needle Tracking System Sales by Type
- 5.3 Americas Biopsy Needle Tracking System Sales by Application
- 5.4 United States
- 5.5 Canada
- 5.6 Mexico
- 5.7 Brazil

6 APAC

- 6.1 APAC Biopsy Needle Tracking System Sales by Region
 - 6.1.1 APAC Biopsy Needle Tracking System Sales by Region (2018-2023)
 - 6.1.2 APAC Biopsy Needle Tracking System Revenue by Region (2018-2023)
- 6.2 APAC Biopsy Needle Tracking System Sales by Type
- 6.3 APAC Biopsy Needle Tracking System Sales by Application
- 6.4 China
- 6.5 Japan
- 6.6 South Korea
- 6.7 Southeast Asia
- 6.8 India
- 6.9 Australia
- 6.10 China Taiwan

7 EUROPE

- 7.1 Europe Biopsy Needle Tracking System by Country
 - 7.1.1 Europe Biopsy Needle Tracking System Sales by Country (2018-2023)
 - 7.1.2 Europe Biopsy Needle Tracking System Revenue by Country (2018-2023)
- 7.2 Europe Biopsy Needle Tracking System Sales by Type
- 7.3 Europe Biopsy Needle Tracking System Sales by Application
- 7.4 Germany
- 7.5 France



- 7.6 UK
- 7.7 Italy
- 7.8 Russia

8 MIDDLE EAST & AFRICA

- 8.1 Middle East & Africa Biopsy Needle Tracking System by Country
- 8.1.1 Middle East & Africa Biopsy Needle Tracking System Sales by Country (2018-2023)
- 8.1.2 Middle East & Africa Biopsy Needle Tracking System Revenue by Country (2018-2023)
- 8.2 Middle East & Africa Biopsy Needle Tracking System Sales by Type
- 8.3 Middle East & Africa Biopsy Needle Tracking System Sales by Application
- 8.4 Egypt
- 8.5 South Africa
- 8.6 Israel
- 8.7 Turkey
- 8.8 GCC Countries

9 MARKET DRIVERS, CHALLENGES AND TRENDS

- 9.1 Market Drivers & Growth Opportunities
- 9.2 Market Challenges & Risks
- 9.3 Industry Trends

10 MANUFACTURING COST STRUCTURE ANALYSIS

- 10.1 Raw Material and Suppliers
- 10.2 Manufacturing Cost Structure Analysis of Biopsy Needle Tracking System
- 10.3 Manufacturing Process Analysis of Biopsy Needle Tracking System
- 10.4 Industry Chain Structure of Biopsy Needle Tracking System

11 MARKETING, DISTRIBUTORS AND CUSTOMER

- 11.1 Sales Channel
 - 11.1.1 Direct Channels
 - 11.1.2 Indirect Channels
- 11.2 Biopsy Needle Tracking System Distributors
- 11.3 Biopsy Needle Tracking System Customer



12 WORLD FORECAST REVIEW FOR BIOPSY NEEDLE TRACKING SYSTEM BY GEOGRAPHIC REGION

- 12.1 Global Biopsy Needle Tracking System Market Size Forecast by Region
- 12.1.1 Global Biopsy Needle Tracking System Forecast by Region (2024-2029)
- 12.1.2 Global Biopsy Needle Tracking System Annual Revenue Forecast by Region (2024-2029)
- 12.2 Americas Forecast by Country
- 12.3 APAC Forecast by Region
- 12.4 Europe Forecast by Country
- 12.5 Middle East & Africa Forecast by Country
- 12.6 Global Biopsy Needle Tracking System Forecast by Type
- 12.7 Global Biopsy Needle Tracking System Forecast by Application

13 KEY PLAYERS ANALYSIS

- 13.1 BD
 - 13.1.1 BD Company Information
 - 13.1.2 BD Biopsy Needle Tracking System Product Portfolios and Specifications
- 13.1.3 BD Biopsy Needle Tracking System Sales, Revenue, Price and Gross Margin (2018-2023)
 - 13.1.4 BD Main Business Overview
 - 13.1.5 BD Latest Developments
- 13.2 CIVCO Medical Solutions
 - 13.2.1 CIVCO Medical Solutions Company Information
- 13.2.2 CIVCO Medical Solutions Biopsy Needle Tracking System Product Portfolios and Specifications
- 13.2.3 CIVCO Medical Solutions Biopsy Needle Tracking System Sales, Revenue, Price and Gross Margin (2018-2023)
 - 13.2.4 CIVCO Medical Solutions Main Business Overview
 - 13.2.5 CIVCO Medical Solutions Latest Developments
- 13.3 Medtronic
 - 13.3.1 Medtronic Company Information
- 13.3.2 Medtronic Biopsy Needle Tracking System Product Portfolios and Specifications
- 13.3.3 Medtronic Biopsy Needle Tracking System Sales, Revenue, Price and Gross Margin (2018-2023)
 - 13.3.4 Medtronic Main Business Overview



- 13.3.5 Medtronic Latest Developments
- 13.4 Philips
- 13.4.1 Philips Company Information
- 13.4.2 Philips Biopsy Needle Tracking System Product Portfolios and Specifications
- 13.4.3 Philips Biopsy Needle Tracking System Sales, Revenue, Price and Gross Margin (2018-2023)
 - 13.4.4 Philips Main Business Overview
 - 13.4.5 Philips Latest Developments
- 13.5 GE HealthCare
- 13.5.1 GE HealthCare Company Information
- 13.5.2 GE HealthCare Biopsy Needle Tracking System Product Portfolios and Specifications
- 13.5.3 GE HealthCare Biopsy Needle Tracking System Sales, Revenue, Price and Gross Margin (2018-2023)
 - 13.5.4 GE HealthCare Main Business Overview
 - 13.5.5 GE HealthCare Latest Developments
- 13.6 Zimmer Biomet
- 13.6.1 Zimmer Biomet Company Information
- 13.6.2 Zimmer Biomet Biopsy Needle Tracking System Product Portfolios and Specifications
- 13.6.3 Zimmer Biomet Biopsy Needle Tracking System Sales, Revenue, Price and Gross Margin (2018-2023)
 - 13.6.4 Zimmer Biomet Main Business Overview
 - 13.6.5 Zimmer Biomet Latest Developments
- 13.7 BK Medical Holding Company, Inc.
 - 13.7.1 BK Medical Holding Company, Inc. Company Information
- 13.7.2 BK Medical Holding Company, Inc. Biopsy Needle Tracking System Product Portfolios and Specifications
- 13.7.3 BK Medical Holding Company, Inc. Biopsy Needle Tracking System Sales, Revenue, Price and Gross Margin (2018-2023)
 - 13.7.4 BK Medical Holding Company, Inc. Main Business Overview
- 13.7.5 BK Medical Holding Company, Inc. Latest Developments
- 13.8 Brainlab AG
 - 13.8.1 Brainlab AG Company Information
- 13.8.2 Brainlab AG Biopsy Needle Tracking System Product Portfolios and Specifications
- 13.8.3 Brainlab AG Biopsy Needle Tracking System Sales, Revenue, Price and Gross Margin (2018-2023)
 - 13.8.4 Brainlab AG Main Business Overview



- 13.8.5 Brainlab AG Latest Developments
- 13.9 Stryker
 - 13.9.1 Stryker Company Information
 - 13.9.2 Stryker Biopsy Needle Tracking System Product Portfolios and Specifications
- 13.9.3 Stryker Biopsy Needle Tracking System Sales, Revenue, Price and Gross Margin (2018-2023)
 - 13.9.4 Stryker Main Business Overview
 - 13.9.5 Stryker Latest Developments
- 13.10 Cook Medical
 - 13.10.1 Cook Medical Company Information
- 13.10.2 Cook Medical Biopsy Needle Tracking System Product Portfolios and Specifications
- 13.10.3 Cook Medical Biopsy Needle Tracking System Sales, Revenue, Price and Gross Margin (2018-2023)
 - 13.10.4 Cook Medical Main Business Overview
 - 13.10.5 Cook Medical Latest Developments

14 RESEARCH FINDINGS AND CONCLUSION



List Of Tables

LIST OF TABLES

- Table 1. Biopsy Needle Tracking System Annual Sales CAGR by Geographic Region (2018, 2022 & 2029) & (\$ millions)
- Table 2. Biopsy Needle Tracking System Annual Sales CAGR by Country/Region (2018, 2022 & 2029) & (\$ millions)
- Table 3. Major Players of Electromagnet
- Table 4. Major Players of Optical
- Table 5. Global Biopsy Needle Tracking System Sales by Type (2018-2023) & (K Units)
- Table 6. Global Biopsy Needle Tracking System Sales Market Share by Type (2018-2023)
- Table 7. Global Biopsy Needle Tracking System Revenue by Type (2018-2023) & (\$million)
- Table 8. Global Biopsy Needle Tracking System Revenue Market Share by Type (2018-2023)
- Table 9. Global Biopsy Needle Tracking System Sale Price by Type (2018-2023) & (US\$/Unit)
- Table 10. Global Biopsy Needle Tracking System Sales by Application (2018-2023) & (K Units)
- Table 11. Global Biopsy Needle Tracking System Sales Market Share by Application (2018-2023)
- Table 12. Global Biopsy Needle Tracking System Revenue by Application (2018-2023)
- Table 13. Global Biopsy Needle Tracking System Revenue Market Share by Application (2018-2023)
- Table 14. Global Biopsy Needle Tracking System Sale Price by Application (2018-2023) & (US\$/Unit)
- Table 15. Global Biopsy Needle Tracking System Sales by Company (2018-2023) & (K Units)
- Table 16. Global Biopsy Needle Tracking System Sales Market Share by Company (2018-2023)
- Table 17. Global Biopsy Needle Tracking System Revenue by Company (2018-2023) (\$ Millions)
- Table 18. Global Biopsy Needle Tracking System Revenue Market Share by Company (2018-2023)
- Table 19. Global Biopsy Needle Tracking System Sale Price by Company (2018-2023) & (US\$/Unit)
- Table 20. Key Manufacturers Biopsy Needle Tracking System Producing Area



Distribution and Sales Area

Table 21. Players Biopsy Needle Tracking System Products Offered

Table 22. Biopsy Needle Tracking System Concentration Ratio (CR3, CR5 and CR10) & (2018-2023)

Table 23. New Products and Potential Entrants

Table 24. Mergers & Acquisitions, Expansion

Table 25. Global Biopsy Needle Tracking System Sales by Geographic Region (2018-2023) & (K Units)

Table 26. Global Biopsy Needle Tracking System Sales Market Share Geographic Region (2018-2023)

Table 27. Global Biopsy Needle Tracking System Revenue by Geographic Region (2018-2023) & (\$ millions)

Table 28. Global Biopsy Needle Tracking System Revenue Market Share by Geographic Region (2018-2023)

Table 29. Global Biopsy Needle Tracking System Sales by Country/Region (2018-2023) & (K Units)

Table 30. Global Biopsy Needle Tracking System Sales Market Share by Country/Region (2018-2023)

Table 31. Global Biopsy Needle Tracking System Revenue by Country/Region (2018-2023) & (\$ millions)

Table 32. Global Biopsy Needle Tracking System Revenue Market Share by Country/Region (2018-2023)

Table 33. Americas Biopsy Needle Tracking System Sales by Country (2018-2023) & (K Units)

Table 34. Americas Biopsy Needle Tracking System Sales Market Share by Country (2018-2023)

Table 35. Americas Biopsy Needle Tracking System Revenue by Country (2018-2023) & (\$ Millions)

Table 36. Americas Biopsy Needle Tracking System Revenue Market Share by Country (2018-2023)

Table 37. Americas Biopsy Needle Tracking System Sales by Type (2018-2023) & (K Units)

Table 38. Americas Biopsy Needle Tracking System Sales by Application (2018-2023) & (K Units)

Table 39. APAC Biopsy Needle Tracking System Sales by Region (2018-2023) & (K Units)

Table 40. APAC Biopsy Needle Tracking System Sales Market Share by Region (2018-2023)

Table 41. APAC Biopsy Needle Tracking System Revenue by Region (2018-2023) & (\$



Millions)

- Table 42. APAC Biopsy Needle Tracking System Revenue Market Share by Region (2018-2023)
- Table 43. APAC Biopsy Needle Tracking System Sales by Type (2018-2023) & (K Units)
- Table 44. APAC Biopsy Needle Tracking System Sales by Application (2018-2023) & (K Units)
- Table 45. Europe Biopsy Needle Tracking System Sales by Country (2018-2023) & (K Units)
- Table 46. Europe Biopsy Needle Tracking System Sales Market Share by Country (2018-2023)
- Table 47. Europe Biopsy Needle Tracking System Revenue by Country (2018-2023) & (\$ Millions)
- Table 48. Europe Biopsy Needle Tracking System Revenue Market Share by Country (2018-2023)
- Table 49. Europe Biopsy Needle Tracking System Sales by Type (2018-2023) & (K Units)
- Table 50. Europe Biopsy Needle Tracking System Sales by Application (2018-2023) & (K Units)
- Table 51. Middle East & Africa Biopsy Needle Tracking System Sales by Country (2018-2023) & (K Units)
- Table 52. Middle East & Africa Biopsy Needle Tracking System Sales Market Share by Country (2018-2023)
- Table 53. Middle East & Africa Biopsy Needle Tracking System Revenue by Country (2018-2023) & (\$ Millions)
- Table 54. Middle East & Africa Biopsy Needle Tracking System Revenue Market Share by Country (2018-2023)
- Table 55. Middle East & Africa Biopsy Needle Tracking System Sales by Type (2018-2023) & (K Units)
- Table 56. Middle East & Africa Biopsy Needle Tracking System Sales by Application (2018-2023) & (K Units)
- Table 57. Key Market Drivers & Growth Opportunities of Biopsy Needle Tracking System
- Table 58. Key Market Challenges & Risks of Biopsy Needle Tracking System
- Table 59. Key Industry Trends of Biopsy Needle Tracking System
- Table 60. Biopsy Needle Tracking System Raw Material
- Table 61. Key Suppliers of Raw Materials
- Table 62. Biopsy Needle Tracking System Distributors List
- Table 63. Biopsy Needle Tracking System Customer List



Table 64. Global Biopsy Needle Tracking System Sales Forecast by Region (2024-2029) & (K Units)

Table 65. Global Biopsy Needle Tracking System Revenue Forecast by Region (2024-2029) & (\$ millions)

Table 66. Americas Biopsy Needle Tracking System Sales Forecast by Country (2024-2029) & (K Units)

Table 67. Americas Biopsy Needle Tracking System Revenue Forecast by Country (2024-2029) & (\$ millions)

Table 68. APAC Biopsy Needle Tracking System Sales Forecast by Region (2024-2029) & (K Units)

Table 69. APAC Biopsy Needle Tracking System Revenue Forecast by Region (2024-2029) & (\$ millions)

Table 70. Europe Biopsy Needle Tracking System Sales Forecast by Country (2024-2029) & (K Units)

Table 71. Europe Biopsy Needle Tracking System Revenue Forecast by Country (2024-2029) & (\$ millions)

Table 72. Middle East & Africa Biopsy Needle Tracking System Sales Forecast by Country (2024-2029) & (K Units)

Table 73. Middle East & Africa Biopsy Needle Tracking System Revenue Forecast by Country (2024-2029) & (\$ millions)

Table 74. Global Biopsy Needle Tracking System Sales Forecast by Type (2024-2029) & (K Units)

Table 75. Global Biopsy Needle Tracking System Revenue Forecast by Type (2024-2029) & (\$ Millions)

Table 76. Global Biopsy Needle Tracking System Sales Forecast by Application (2024-2029) & (K Units)

Table 77. Global Biopsy Needle Tracking System Revenue Forecast by Application (2024-2029) & (\$ Millions)

Table 78. BD Basic Information, Biopsy Needle Tracking System Manufacturing Base, Sales Area and Its Competitors

Table 79. BD Biopsy Needle Tracking System Product Portfolios and Specifications

Table 80. BD Biopsy Needle Tracking System Sales (K Units), Revenue (\$ Million),

Price (US\$/Unit) and Gross Margin (2018-2023)

Table 81. BD Main Business

Table 82. BD Latest Developments

Table 83. CIVCO Medical Solutions Basic Information, Biopsy Needle Tracking System Manufacturing Base, Sales Area and Its Competitors

Table 84. CIVCO Medical Solutions Biopsy Needle Tracking System Product Portfolios and Specifications



Table 85. CIVCO Medical Solutions Biopsy Needle Tracking System Sales (K Units),

Revenue (\$ Million), Price (US\$/Unit) and Gross Margin (2018-2023)

Table 86. CIVCO Medical Solutions Main Business

Table 87. CIVCO Medical Solutions Latest Developments

Table 88. Medtronic Basic Information, Biopsy Needle Tracking System Manufacturing

Base, Sales Area and Its Competitors

Table 89. Medtronic Biopsy Needle Tracking System Product Portfolios and

Specifications

Table 90. Medtronic Biopsy Needle Tracking System Sales (K Units), Revenue (\$

Million), Price (US\$/Unit) and Gross Margin (2018-2023)

Table 91. Medtronic Main Business

Table 92. Medtronic Latest Developments

Table 93. Philips Basic Information, Biopsy Needle Tracking System Manufacturing

Base, Sales Area and Its Competitors

Table 94. Philips Biopsy Needle Tracking System Product Portfolios and Specifications

Table 95. Philips Biopsy Needle Tracking System Sales (K Units), Revenue (\$ Million),

Price (US\$/Unit) and Gross Margin (2018-2023)

Table 96. Philips Main Business

Table 97. Philips Latest Developments

Table 98. GE HealthCare Basic Information, Biopsy Needle Tracking System

Manufacturing Base, Sales Area and Its Competitors

Table 99. GE HealthCare Biopsy Needle Tracking System Product Portfolios and Specifications

Table 100. GE HealthCare Biopsy Needle Tracking System Sales (K Units), Revenue (\$

Million), Price (US\$/Unit) and Gross Margin (2018-2023)

Table 101. GE HealthCare Main Business

Table 102. GE HealthCare Latest Developments

Table 103. Zimmer Biomet Basic Information, Biopsy Needle Tracking System

Manufacturing Base, Sales Area and Its Competitors

Table 104. Zimmer Biomet Biopsy Needle Tracking System Product Portfolios and Specifications

Table 105. Zimmer Biomet Biopsy Needle Tracking System Sales (K Units), Revenue (\$

Million), Price (US\$/Unit) and Gross Margin (2018-2023)

Table 106. Zimmer Biomet Main Business

Table 107. Zimmer Biomet Latest Developments

Table 108. BK Medical Holding Company, Inc. Basic Information, Biopsy Needle

Tracking System Manufacturing Base, Sales Area and Its Competitors

Table 109. BK Medical Holding Company, Inc. Biopsy Needle Tracking System Product

Portfolios and Specifications



Table 110. BK Medical Holding Company, Inc. Biopsy Needle Tracking System Sales (K

Units), Revenue (\$ Million), Price (US\$/Unit) and Gross Margin (2018-2023)

Table 111. BK Medical Holding Company, Inc. Main Business

Table 112. BK Medical Holding Company, Inc. Latest Developments

Table 113. Brainlab AG Basic Information, Biopsy Needle Tracking System

Manufacturing Base, Sales Area and Its Competitors

Table 114. Brainlab AG Biopsy Needle Tracking System Product Portfolios and Specifications

Table 115. Brainlab AG Biopsy Needle Tracking System Sales (K Units), Revenue (\$

Million), Price (US\$/Unit) and Gross Margin (2018-2023)

Table 116. Brainlab AG Main Business

Table 117. Brainlab AG Latest Developments

Table 118. Stryker Basic Information, Biopsy Needle Tracking System Manufacturing

Base, Sales Area and Its Competitors

Table 119. Stryker Biopsy Needle Tracking System Product Portfolios and

Specifications

Table 120. Stryker Biopsy Needle Tracking System Sales (K Units), Revenue (\$

Million), Price (US\$/Unit) and Gross Margin (2018-2023)

Table 121. Stryker Main Business

Table 122. Stryker Latest Developments

Table 123. Cook Medical Basic Information, Biopsy Needle Tracking System

Manufacturing Base, Sales Area and Its Competitors

Table 124. Cook Medical Biopsy Needle Tracking System Product Portfolios and Specifications

Table 125. Cook Medical Biopsy Needle Tracking System Sales (K Units), Revenue (\$

Million), Price (US\$/Unit) and Gross Margin (2018-2023)

Table 126. Cook Medical Main Business

Table 127. Cook Medical Latest Developments



List Of Figures

LIST OF FIGURES

- Figure 1. Picture of Biopsy Needle Tracking System
- Figure 2. Biopsy Needle Tracking System Report Years Considered
- Figure 3. Research Objectives
- Figure 4. Research Methodology
- Figure 5. Research Process and Data Source
- Figure 6. Global Biopsy Needle Tracking System Sales Growth Rate 2018-2029 (K Units)
- Figure 7. Global Biopsy Needle Tracking System Revenue Growth Rate 2018-2029 (\$ Millions)
- Figure 8. Biopsy Needle Tracking System Sales by Region (2018, 2022 & 2029) & (\$ Millions)
- Figure 9. Product Picture of Electromagnet
- Figure 10. Product Picture of Optical
- Figure 11. Global Biopsy Needle Tracking System Sales Market Share by Type in 2022
- Figure 12. Global Biopsy Needle Tracking System Revenue Market Share by Type (2018-2023)
- Figure 13. Biopsy Needle Tracking System Consumed in Hospitals
- Figure 14. Global Biopsy Needle Tracking System Market: Hospitals (2018-2023) & (K Units)
- Figure 15. Biopsy Needle Tracking System Consumed in Ambulatory Surgical Centers And Clinics
- Figure 16. Global Biopsy Needle Tracking System Market: Ambulatory Surgical Centers And Clinics (2018-2023) & (K Units)
- Figure 17. Global Biopsy Needle Tracking System Sales Market Share by Application (2022)
- Figure 18. Global Biopsy Needle Tracking System Revenue Market Share by Application in 2022
- Figure 19. Biopsy Needle Tracking System Sales Market by Company in 2022 (K Units)
- Figure 20. Global Biopsy Needle Tracking System Sales Market Share by Company in 2022
- Figure 21. Biopsy Needle Tracking System Revenue Market by Company in 2022 (\$ Million)
- Figure 22. Global Biopsy Needle Tracking System Revenue Market Share by Company in 2022
- Figure 23. Global Biopsy Needle Tracking System Sales Market Share by Geographic



Region (2018-2023)

Figure 24. Global Biopsy Needle Tracking System Revenue Market Share by Geographic Region in 2022

Figure 25. Americas Biopsy Needle Tracking System Sales 2018-2023 (K Units)

Figure 26. Americas Biopsy Needle Tracking System Revenue 2018-2023 (\$ Millions)

Figure 27. APAC Biopsy Needle Tracking System Sales 2018-2023 (K Units)

Figure 28. APAC Biopsy Needle Tracking System Revenue 2018-2023 (\$ Millions)

Figure 29. Europe Biopsy Needle Tracking System Sales 2018-2023 (K Units)

Figure 30. Europe Biopsy Needle Tracking System Revenue 2018-2023 (\$ Millions)

Figure 31. Middle East & Africa Biopsy Needle Tracking System Sales 2018-2023 (K Units)

Figure 32. Middle East & Africa Biopsy Needle Tracking System Revenue 2018-2023 (\$ Millions)

Figure 33. Americas Biopsy Needle Tracking System Sales Market Share by Country in 2022

Figure 34. Americas Biopsy Needle Tracking System Revenue Market Share by Country in 2022

Figure 35. Americas Biopsy Needle Tracking System Sales Market Share by Type (2018-2023)

Figure 36. Americas Biopsy Needle Tracking System Sales Market Share by Application (2018-2023)

Figure 37. United States Biopsy Needle Tracking System Revenue Growth 2018-2023 (\$ Millions)

Figure 38. Canada Biopsy Needle Tracking System Revenue Growth 2018-2023 (\$ Millions)

Figure 39. Mexico Biopsy Needle Tracking System Revenue Growth 2018-2023 (\$ Millions)

Figure 40. Brazil Biopsy Needle Tracking System Revenue Growth 2018-2023 (\$ Millions)

Figure 41. APAC Biopsy Needle Tracking System Sales Market Share by Region in 2022

Figure 42. APAC Biopsy Needle Tracking System Revenue Market Share by Regions in 2022

Figure 43. APAC Biopsy Needle Tracking System Sales Market Share by Type (2018-2023)

Figure 44. APAC Biopsy Needle Tracking System Sales Market Share by Application (2018-2023)

Figure 45. China Biopsy Needle Tracking System Revenue Growth 2018-2023 (\$ Millions)



- Figure 46. Japan Biopsy Needle Tracking System Revenue Growth 2018-2023 (\$ Millions)
- Figure 47. South Korea Biopsy Needle Tracking System Revenue Growth 2018-2023 (\$ Millions)
- Figure 48. Southeast Asia Biopsy Needle Tracking System Revenue Growth 2018-2023 (\$ Millions)
- Figure 49. India Biopsy Needle Tracking System Revenue Growth 2018-2023 (\$ Millions)
- Figure 50. Australia Biopsy Needle Tracking System Revenue Growth 2018-2023 (\$ Millions)
- Figure 51. China Taiwan Biopsy Needle Tracking System Revenue Growth 2018-2023 (\$ Millions)
- Figure 52. Europe Biopsy Needle Tracking System Sales Market Share by Country in 2022
- Figure 53. Europe Biopsy Needle Tracking System Revenue Market Share by Country in 2022
- Figure 54. Europe Biopsy Needle Tracking System Sales Market Share by Type (2018-2023)
- Figure 55. Europe Biopsy Needle Tracking System Sales Market Share by Application (2018-2023)
- Figure 56. Germany Biopsy Needle Tracking System Revenue Growth 2018-2023 (\$ Millions)
- Figure 57. France Biopsy Needle Tracking System Revenue Growth 2018-2023 (\$ Millions)
- Figure 58. UK Biopsy Needle Tracking System Revenue Growth 2018-2023 (\$ Millions)
- Figure 59. Italy Biopsy Needle Tracking System Revenue Growth 2018-2023 (\$ Millions)
- Figure 60. Russia Biopsy Needle Tracking System Revenue Growth 2018-2023 (\$ Millions)
- Figure 61. Middle East & Africa Biopsy Needle Tracking System Sales Market Share by Country in 2022
- Figure 62. Middle East & Africa Biopsy Needle Tracking System Revenue Market Share by Country in 2022
- Figure 63. Middle East & Africa Biopsy Needle Tracking System Sales Market Share by Type (2018-2023)
- Figure 64. Middle East & Africa Biopsy Needle Tracking System Sales Market Share by Application (2018-2023)
- Figure 65. Egypt Biopsy Needle Tracking System Revenue Growth 2018-2023 (\$ Millions)



Figure 66. South Africa Biopsy Needle Tracking System Revenue Growth 2018-2023 (\$ Millions)

Figure 67. Israel Biopsy Needle Tracking System Revenue Growth 2018-2023 (\$ Millions)

Figure 68. Turkey Biopsy Needle Tracking System Revenue Growth 2018-2023 (\$ Millions)

Figure 69. GCC Country Biopsy Needle Tracking System Revenue Growth 2018-2023 (\$ Millions)

Figure 70. Manufacturing Cost Structure Analysis of Biopsy Needle Tracking System in 2022

Figure 71. Manufacturing Process Analysis of Biopsy Needle Tracking System

Figure 72. Industry Chain Structure of Biopsy Needle Tracking System

Figure 73. Channels of Distribution

Figure 74. Global Biopsy Needle Tracking System Sales Market Forecast by Region (2024-2029)

Figure 75. Global Biopsy Needle Tracking System Revenue Market Share Forecast by Region (2024-2029)

Figure 76. Global Biopsy Needle Tracking System Sales Market Share Forecast by Type (2024-2029)

Figure 77. Global Biopsy Needle Tracking System Revenue Market Share Forecast by Type (2024-2029)

Figure 78. Global Biopsy Needle Tracking System Sales Market Share Forecast by Application (2024-2029)

Figure 79. Global Biopsy Needle Tracking System Revenue Market Share Forecast by Application (2024-2029)



I would like to order

Product name: Global Biopsy Needle Tracking System Market Growth 2023-2029

Product link: https://marketpublishers.com/r/G70FEB4B5B03EN.html

Price: US\$ 3,660.00 (Single User License / Electronic Delivery)

If you want to order Corporate License or Hard Copy, please, contact our Customer

Service:

info@marketpublishers.com

Payment

First name:

To pay by Credit Card (Visa, MasterCard, American Express, PayPal), please, click button on product page https://marketpublishers.com/r/G70FEB4B5B03EN.html

To pay by Wire Transfer, please, fill in your contact details in the form below:

Last name:	
Email:	
Company:	
Address:	
City:	
Zip code:	
Country:	
Tel:	
Fax:	
Your message:	
	**All fields are required
	Custumer signature

Please, note that by ordering from marketpublishers.com you are agreeing to our Terms & Conditions at https://marketpublishers.com/docs/terms.html

To place an order via fax simply print this form, fill in the information below and fax the completed form to +44 20 7900 3970