

# Global Biodegradable Seeded Mats Market Growth 2023-2029

https://marketpublishers.com/r/G40EDB6DF40AEN.html

Date: November 2023

Pages: 117

Price: US\$ 3,660.00 (Single User License)

ID: G40EDB6DF40AEN

# **Abstracts**

The report requires updating with new data and is sent in 48 hours after order is placed.

According to our LPI (LP Information) latest study, the global Biodegradable Seeded Mats market size was valued at US\$ million in 2022. With growing demand in downstream market, the Biodegradable Seeded Mats is forecast to a readjusted size of US\$ million by 2029 with a CAGR of % during review period.

The research report highlights the growth potential of the global Biodegradable Seeded Mats market. Biodegradable Seeded Mats are expected to show stable growth in the future market. However, product differentiation, reducing costs, and supply chain optimization remain crucial for the widespread adoption of Biodegradable Seeded Mats. Market players need to invest in research and development, forge strategic partnerships, and align their offerings with evolving consumer preferences to capitalize on the immense opportunities presented by the Biodegradable Seeded Mats market.

#### Key Features:

The report on Biodegradable Seeded Mats market reflects various aspects and provide valuable insights into the industry.

Market Size and Growth: The research report provide an overview of the current size and growth of the Biodegradable Seeded Mats market. It may include historical data, market segmentation by Type (e.g., Tall Fescue, Perennial Ryegrass), and regional breakdowns.

Market Drivers and Challenges: The report can identify and analyse the factors driving



the growth of the Biodegradable Seeded Mats market, such as government regulations, environmental concerns, technological advancements, and changing consumer preferences. It can also highlight the challenges faced by the industry, including infrastructure limitations, range anxiety, and high upfront costs.

Competitive Landscape: The research report provides analysis of the competitive landscape within the Biodegradable Seeded Mats market. It includes profiles of key players, their market share, strategies, and product offerings. The report can also highlight emerging players and their potential impact on the market.

Technological Developments: The research report can delve into the latest technological developments in the Biodegradable Seeded Mats industry. This include advancements in Biodegradable Seeded Mats technology, Biodegradable Seeded Mats new entrants, Biodegradable Seeded Mats new investment, and other innovations that are shaping the future of Biodegradable Seeded Mats.

Downstream Procumbent Preference: The report can shed light on customer procumbent behaviour and adoption trends in the Biodegradable Seeded Mats market. It includes factors influencing customer ' purchasing decisions, preferences for Biodegradable Seeded Mats product.

Government Policies and Incentives: The research report analyse the impact of government policies and incentives on the Biodegradable Seeded Mats market. This may include an assessment of regulatory frameworks, subsidies, tax incentives, and other measures aimed at promoting Biodegradable Seeded Mats market. The report also evaluates the effectiveness of these policies in driving market growth.

Environmental Impact and Sustainability: The research report assess the environmental impact and sustainability aspects of the Biodegradable Seeded Mats market.

Market Forecasts and Future Outlook: Based on the analysis conducted, the research report provide market forecasts and outlook for the Biodegradable Seeded Mats industry. This includes projections of market size, growth rates, regional trends, and predictions on technological advancements and policy developments.

Recommendations and Opportunities: The report conclude with recommendations for industry stakeholders, policymakers, and investors. It highlights potential opportunities for market players to capitalize on emerging trends, overcome challenges, and contribute to the growth and development of the Biodegradable Seeded Mats market.

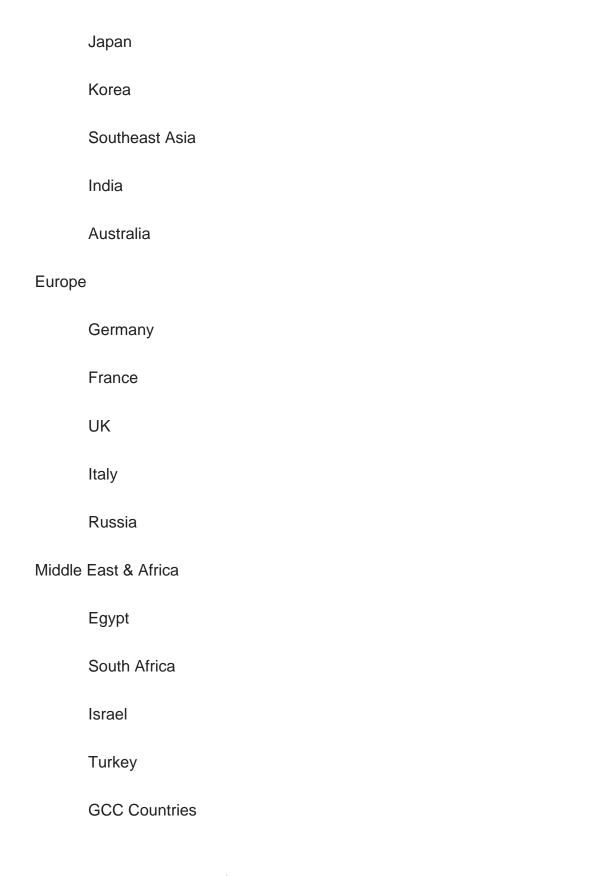


# Market Segmentation:

Biodegradable Seeded Mats market is split by Type and by Application. For the period 2018-2029, the growth among segments provides accurate calculations and forecasts for consumption value by Type, and by Application in terms of volume and value.

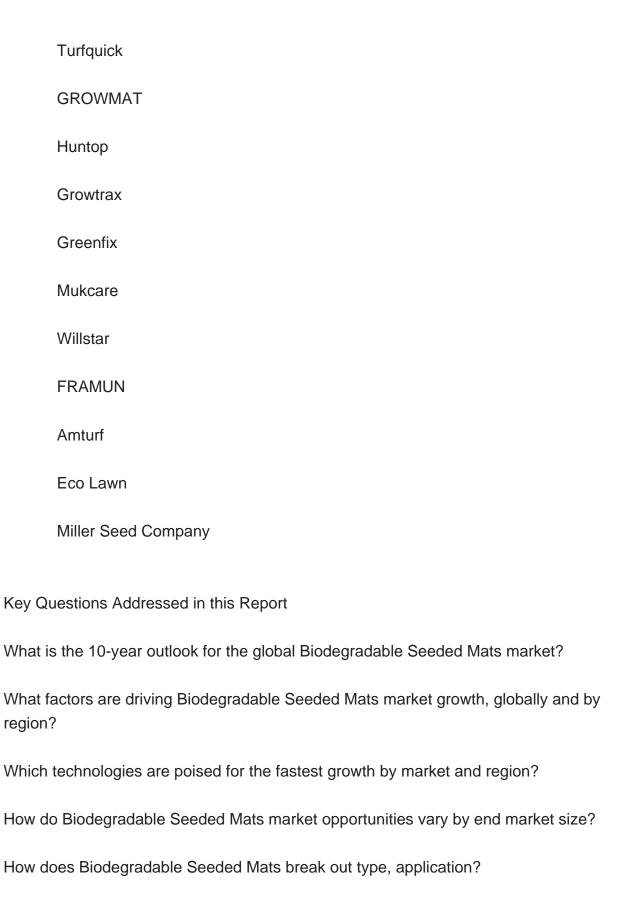






The below companies that are profiled have been selected based on inputs gathered from primary experts and analyzing the company's coverage, product portfolio, its market penetration.







# **Contents**

The report requires updating with new data and is sent in 48 hours after order is placed.

According to our LPI (LP Information) latest study, the global Biodegradable Seeded Mats market size was valued at US\$ million in 2022. With growing demand in downstream market, the Biodegradable Seeded Mats is forecast to a readjusted size of US\$ million by 2029 with a CAGR of % during review period.

The research report highlights the growth potential of the global Biodegradable Seeded Mats market. Biodegradable Seeded Mats are expected to show stable growth in the future market. However, product differentiation, reducing costs, and supply chain optimization remain crucial for the widespread adoption of Biodegradable Seeded Mats. Market players need to invest in research and development, forge strategic partnerships, and align their offerings with evolving consumer preferences to capitalize on the immense opportunities presented by the Biodegradable Seeded Mats market.

### Key Features:

The report on Biodegradable Seeded Mats market reflects various aspects and provide valuable insights into the industry.

Market Size and Growth: The research report provide an overview of the current size and growth of the Biodegradable Seeded Mats market. It may include historical data, market segmentation by Type (e.g., Tall Fescue, Perennial Ryegrass), and regional breakdowns.

Market Drivers and Challenges: The report can identify and analyse the factors driving the growth of the Biodegradable Seeded Mats market, such as government regulations, environmental concerns, technological advancements, and changing consumer preferences. It can also highlight the challenges faced by the industry, including infrastructure limitations, range anxiety, and high upfront costs.

Competitive Landscape: The research report provides analysis of the competitive landscape within the Biodegradable Seeded Mats market. It includes profiles of key players, their market share, strategies, and product offerings. The report can also highlight emerging players and their potential impact on the market.



Technological Developments: The research report can delve into the latest technological developments in the Biodegradable Seeded Mats industry. This include advancements in Biodegradable Seeded Mats technology, Biodegradable Seeded Mats new entrants, Biodegradable Seeded Mats new investment, and other innovations that are shaping the future of Biodegradable Seeded Mats.

Downstream Procumbent Preference: The report can shed light on customer procumbent behaviour and adoption trends in the Biodegradable Seeded Mats market. It includes factors influencing customer 'purchasing decisions, preferences for Biodegradable Seeded Mats product.

Government Policies and Incentives: The research report analyse the impact of government policies and incentives on the Biodegradable Seeded Mats market. This may include an assessment of regulatory frameworks, subsidies, tax incentives, and other measures aimed at promoting Biodegradable Seeded Mats market. The report also evaluates the effectiveness of these policies in driving market growth.

Environmental Impact and Sustainability: The research report assess the environmental impact and sustainability aspects of the Biodegradable Seeded Mats market.

Market Forecasts and Future Outlook: Based on the analysis conducted, the research report provide market forecasts and outlook for the Biodegradable Seeded Mats industry. This includes projections of market size, growth rates, regional trends, and predictions on technological advancements and policy developments.

Recommendations and Opportunities: The report conclude with recommendations for industry stakeholders, policymakers, and investors. It highlights potential opportunities for market players to capitalize on emerging trends, overcome challenges, and contribute to the growth and development of the Biodegradable Seeded Mats market.

#### Market Segmentation:

Biodegradable Seeded Mats market is split by Type and by Application. For the period 2018-2029, the growth among segments provides accurate calculations and forecasts for consumption value by Type, and by Application in terms of volume and value.

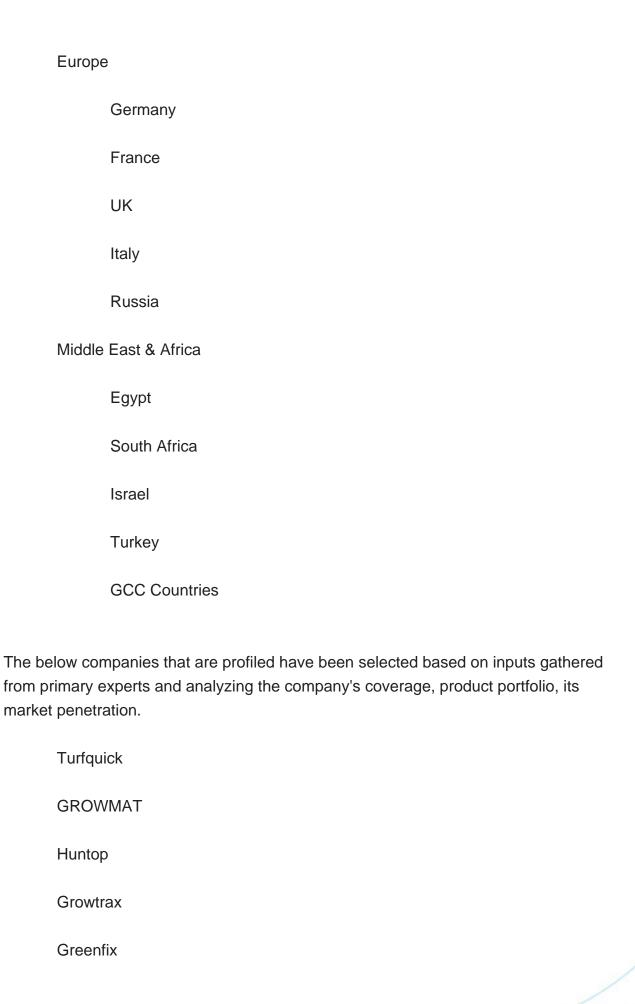
Segmentation by type

Tall Fescue



Perenr	nial Ryegrass
Others	
Segmentation	by application
Housel	nold
Comm	ercial
This report als	o splits the market by region:
rino roport dio	o opino uno maritot di rogioni
Americ	as
	United States
	Canada
	Mexico
	Brazil
APAC	
	China
	Japan
	Korea
	Southeast Asia
	India
	Australia







Mukcare
Willstar
FRAMUN
Amturf
Eco Lawn
Miller Seed Company
Key Questions Addressed in this Report
What is the 10-year outlook for the global Biodegradable Seeded Mats market?
What factors are driving Biodegradable Seeded Mats market growth, globally and by region?
Which technologies are poised for the fastest growth by market and region?
How do Biodegradable Seeded Mats market opportunities vary by end market size?
How does Biodegradable Seeded Mats break out type, application?



# **List Of Tables**

#### LIST OF TABLES

- Table 1. Biodegradable Seeded Mats Annual Sales CAGR by Geographic Region (2018, 2022 & 2029) & (\$ millions)
- Table 2. Biodegradable Seeded Mats Annual Sales CAGR by Country/Region (2018, 2022 & 2029) & (\$ millions)
- Table 3. Major Players of Tall Fescue
- Table 4. Major Players of Perennial Ryegrass
- Table 5. Major Players of Others
- Table 6. Global Biodegradable Seeded Mats Sales by Type (2018-2023) & (K Units)
- Table 7. Global Biodegradable Seeded Mats Sales Market Share by Type (2018-2023)
- Table 8. Global Biodegradable Seeded Mats Revenue by Type (2018-2023) & (\$ million)
- Table 9. Global Biodegradable Seeded Mats Revenue Market Share by Type (2018-2023)
- Table 10. Global Biodegradable Seeded Mats Sale Price by Type (2018-2023) & (US\$/Unit)
- Table 11. Global Biodegradable Seeded Mats Sales by Application (2018-2023) & (K Units)
- Table 12. Global Biodegradable Seeded Mats Sales Market Share by Application (2018-2023)
- Table 13. Global Biodegradable Seeded Mats Revenue by Application (2018-2023)
- Table 14. Global Biodegradable Seeded Mats Revenue Market Share by Application (2018-2023)
- Table 15. Global Biodegradable Seeded Mats Sale Price by Application (2018-2023) & (US\$/Unit)
- Table 16. Global Biodegradable Seeded Mats Sales by Company (2018-2023) & (K Units)
- Table 17. Global Biodegradable Seeded Mats Sales Market Share by Company (2018-2023)
- Table 18. Global Biodegradable Seeded Mats Revenue by Company (2018-2023) (\$ Millions)
- Table 19. Global Biodegradable Seeded Mats Revenue Market Share by Company (2018-2023)
- Table 20. Global Biodegradable Seeded Mats Sale Price by Company (2018-2023) & (US\$/Unit)
- Table 21. Key Manufacturers Biodegradable Seeded Mats Producing Area Distribution



- and Sales Area
- Table 22. Players Biodegradable Seeded Mats Products Offered
- Table 23. Biodegradable Seeded Mats Concentration Ratio (CR3, CR5 and CR10) & (2018-2023)
- Table 24. New Products and Potential Entrants
- Table 25. Mergers & Acquisitions, Expansion
- Table 26. Global Biodegradable Seeded Mats Sales by Geographic Region (2018-2023) & (K Units)
- Table 27. Global Biodegradable Seeded Mats Sales Market Share Geographic Region (2018-2023)
- Table 28. Global Biodegradable Seeded Mats Revenue by Geographic Region (2018-2023) & (\$ millions)
- Table 29. Global Biodegradable Seeded Mats Revenue Market Share by Geographic Region (2018-2023)
- Table 30. Global Biodegradable Seeded Mats Sales by Country/Region (2018-2023) & (K Units)
- Table 31. Global Biodegradable Seeded Mats Sales Market Share by Country/Region (2018-2023)
- Table 32. Global Biodegradable Seeded Mats Revenue by Country/Region (2018-2023) & (\$ millions)
- Table 33. Global Biodegradable Seeded Mats Revenue Market Share by Country/Region (2018-2023)
- Table 34. Americas Biodegradable Seeded Mats Sales by Country (2018-2023) & (K Units)
- Table 35. Americas Biodegradable Seeded Mats Sales Market Share by Country (2018-2023)
- Table 36. Americas Biodegradable Seeded Mats Revenue by Country (2018-2023) & (\$ Millions)
- Table 37. Americas Biodegradable Seeded Mats Revenue Market Share by Country (2018-2023)
- Table 38. Americas Biodegradable Seeded Mats Sales by Type (2018-2023) & (K Units)
- Table 39. Americas Biodegradable Seeded Mats Sales by Application (2018-2023) & (K Units)
- Table 40. APAC Biodegradable Seeded Mats Sales by Region (2018-2023) & (K Units)
- Table 41. APAC Biodegradable Seeded Mats Sales Market Share by Region (2018-2023)
- Table 42. APAC Biodegradable Seeded Mats Revenue by Region (2018-2023) & (\$ Millions)
- Table 43. APAC Biodegradable Seeded Mats Revenue Market Share by Region



(2018-2023)

Table 44. APAC Biodegradable Seeded Mats Sales by Type (2018-2023) & (K Units)

Table 45. APAC Biodegradable Seeded Mats Sales by Application (2018-2023) & (K Units)

Table 46. Europe Biodegradable Seeded Mats Sales by Country (2018-2023) & (K Units)

Table 47. Europe Biodegradable Seeded Mats Sales Market Share by Country (2018-2023)

Table 48. Europe Biodegradable Seeded Mats Revenue by Country (2018-2023) & (\$ Millions)

Table 49. Europe Biodegradable Seeded Mats Revenue Market Share by Country (2018-2023)

Table 50. Europe Biodegradable Seeded Mats Sales by Type (2018-2023) & (K Units)

Table 51. Europe Biodegradable Seeded Mats Sales by Application (2018-2023) & (K Units)

Table 52. Middle East & Africa Biodegradable Seeded Mats Sales by Country (2018-2023) & (K Units)

Table 53. Middle East & Africa Biodegradable Seeded Mats Sales Market Share by Country (2018-2023)

Table 54. Middle East & Africa Biodegradable Seeded Mats Revenue by Country (2018-2023) & (\$ Millions)

Table 55. Middle East & Africa Biodegradable Seeded Mats Revenue Market Share by Country (2018-2023)

Table 56. Middle East & Africa Biodegradable Seeded Mats Sales by Type (2018-2023) & (K Units)

Table 57. Middle East & Africa Biodegradable Seeded Mats Sales by Application (2018-2023) & (K Units)

Table 58. Key Market Drivers & Growth Opportunities of Biodegradable Seeded Mats

Table 59. Key Market Challenges & Risks of Biodegradable Seeded Mats

Table 60. Key Industry Trends of Biodegradable Seeded Mats

Table 61. Biodegradable Seeded Mats Raw Material

Table 62. Key Suppliers of Raw Materials

Table 63. Biodegradable Seeded Mats Distributors List

Table 64. Biodegradable Seeded Mats Customer List

Table 65. Global Biodegradable Seeded Mats Sales Forecast by Region (2024-2029) & (K Units)

Table 66. Global Biodegradable Seeded Mats Revenue Forecast by Region (2024-2029) & (\$ millions)

Table 67. Americas Biodegradable Seeded Mats Sales Forecast by Country



(2024-2029) & (K Units)

Table 68. Americas Biodegradable Seeded Mats Revenue Forecast by Country (2024-2029) & (\$ millions)

Table 69. APAC Biodegradable Seeded Mats Sales Forecast by Region (2024-2029) & (K Units)

Table 70. APAC Biodegradable Seeded Mats Revenue Forecast by Region (2024-2029) & (\$ millions)

Table 71. Europe Biodegradable Seeded Mats Sales Forecast by Country (2024-2029) & (K Units)

Table 72. Europe Biodegradable Seeded Mats Revenue Forecast by Country (2024-2029) & (\$ millions)

Table 73. Middle East & Africa Biodegradable Seeded Mats Sales Forecast by Country (2024-2029) & (K Units)

Table 74. Middle East & Africa Biodegradable Seeded Mats Revenue Forecast by Country (2024-2029) & (\$ millions)

Table 75. Global Biodegradable Seeded Mats Sales Forecast by Type (2024-2029) & (K Units)

Table 76. Global Biodegradable Seeded Mats Revenue Forecast by Type (2024-2029) & (\$ Millions)

Table 77. Global Biodegradable Seeded Mats Sales Forecast by Application (2024-2029) & (K Units)

Table 78. Global Biodegradable Seeded Mats Revenue Forecast by Application (2024-2029) & (\$ Millions)

Table 79. Turfquick Basic Information, Biodegradable Seeded Mats Manufacturing Base, Sales Area and Its Competitors

Table 80. Turfquick Biodegradable Seeded Mats Product Portfolios and Specifications

Table 81. Turfquick Biodegradable Seeded Mats Sales (K Units), Revenue (\$ Million),

Price (US\$/Unit) and Gross Margin (2018-2023)

Table 82. Turfquick Main Business

Table 83. Turfquick Latest Developments

Table 84. GROWMAT Basic Information, Biodegradable Seeded Mats Manufacturing Base, Sales Area and Its Competitors

Table 85. GROWMAT Biodegradable Seeded Mats Product Portfolios and Specifications

Table 86. GROWMAT Biodegradable Seeded Mats Sales (K Units), Revenue (\$ Million), Price (US\$/Unit) and Gross Margin (2018-2023)

Table 87. GROWMAT Main Business

Table 88. GROWMAT Latest Developments

Table 89. Huntop Basic Information, Biodegradable Seeded Mats Manufacturing Base,



Sales Area and Its Competitors

Table 90. Huntop Biodegradable Seeded Mats Product Portfolios and Specifications

Table 91. Huntop Biodegradable Seeded Mats Sales (K Units), Revenue (\$ Million),

Price (US\$/Unit) and Gross Margin (2018-2023)

Table 92. Huntop Main Business

Table 93. Huntop Latest Developments

Table 94. Growtrax Basic Information, Biodegradable Seeded Mats Manufacturing

Base, Sales Area and Its Competitors

Table 95. Growtrax Biodegradable Seeded Mats Product Portfolios and Specifications

Table 96. Growtrax Biodegradable Seeded Mats Sales (K Units), Revenue (\$ Million),

Price (US\$/Unit) and Gross Margin (2018-2023)

Table 97. Growtrax Main Business

Table 98. Growtrax Latest Developments

Table 99. Greenfix Basic Information, Biodegradable Seeded Mats Manufacturing Base,

Sales Area and Its Competitors

Table 100. Greenfix Biodegradable Seeded Mats Product Portfolios and Specifications

Table 101. Greenfix Biodegradable Seeded Mats Sales (K Units), Revenue (\$ Million),

Price (US\$/Unit) and Gross Margin (2018-2023)

Table 102. Greenfix Main Business

Table 103. Greenfix Latest Developments

Table 104. Mukcare Basic Information, Biodegradable Seeded Mats Manufacturing

Base, Sales Area and Its Competitors

Table 105. Mukcare Biodegradable Seeded Mats Product Portfolios and Specifications

Table 106. Mukcare Biodegradable Seeded Mats Sales (K Units), Revenue (\$ Million),

Price (US\$/Unit) and Gross Margin (2018-2023)

Table 107. Mukcare Main Business

Table 108. Mukcare Latest Developments

Table 109. Willstar Basic Information, Biodegradable Seeded Mats Manufacturing Base,

Sales Area and Its Competitors

Table 110. Willstar Biodegradable Seeded Mats Product Portfolios and Specifications

Table 111. Willstar Biodegradable Seeded Mats Sales (K Units), Revenue (\$ Million),

Price (US\$/Unit) and Gross Margin (2018-2023)

Table 112. Willstar Main Business

Table 113. Willstar Latest Developments

Table 114. FRAMUN Basic Information, Biodegradable Seeded Mats Manufacturing

Base, Sales Area and Its Competitors

Table 115. FRAMUN Biodegradable Seeded Mats Product Portfolios and Specifications

Table 116. FRAMUN Biodegradable Seeded Mats Sales (K Units), Revenue (\$ Million),

Price (US\$/Unit) and Gross Margin (2018-2023)



Table 117. FRAMUN Main Business

Table 118. FRAMUN Latest Developments

Table 119. Amturf Basic Information, Biodegradable Seeded Mats Manufacturing Base,

Sales Area and Its Competitors

Table 120. Amturf Biodegradable Seeded Mats Product Portfolios and Specifications

Table 121. Amturf Biodegradable Seeded Mats Sales (K Units), Revenue (\$ Million),

Price (US\$/Unit) and Gross Margin (2018-2023)

Table 122. Amturf Main Business

Table 123. Amturf Latest Developments

Table 124. Eco Lawn Basic Information, Biodegradable Seeded Mats Manufacturing

Base, Sales Area and Its Competitors

Table 125. Eco Lawn Biodegradable Seeded Mats Product Portfolios and Specifications

Table 126. Eco Lawn Biodegradable Seeded Mats Sales (K Units), Revenue (\$ Million),

Price (US\$/Unit) and Gross Margin (2018-2023)

Table 127. Eco Lawn Main Business

Table 128. Eco Lawn Latest Developments

Table 129. Miller Seed Company Basic Information, Biodegradable Seeded Mats

Manufacturing Base, Sales Area and Its Competitors

Table 130. Miller Seed Company Biodegradable Seeded Mats Product Portfolios and

**Specifications** 

Table 131. Miller Seed Company Biodegradable Seeded Mats Sales (K Units), Revenue

(\$ Million), Price (US\$/Unit) and Gross Margin (2018-2023)

Table 132. Miller Seed Company Main Business

Table 133. Miller Seed Company Latest Developments



# **List Of Figures**

#### **LIST OF FIGURES**

- Figure 1. Picture of Biodegradable Seeded Mats
- Figure 2. Biodegradable Seeded Mats Report Years Considered
- Figure 3. Research Objectives
- Figure 4. Research Methodology
- Figure 5. Research Process and Data Source
- Figure 6. Global Biodegradable Seeded Mats Sales Growth Rate 2018-2029 (K Units)
- Figure 7. Global Biodegradable Seeded Mats Revenue Growth Rate 2018-2029 (\$ Millions)
- Figure 8. Biodegradable Seeded Mats Sales by Region (2018, 2022 & 2029) & (\$ Millions)
- Figure 9. Product Picture of Tall Fescue
- Figure 10. Product Picture of Perennial Ryegrass
- Figure 11. Product Picture of Others
- Figure 12. Global Biodegradable Seeded Mats Sales Market Share by Type in 2022
- Figure 13. Global Biodegradable Seeded Mats Revenue Market Share by Type (2018-2023)
- Figure 14. Biodegradable Seeded Mats Consumed in Household
- Figure 15. Global Biodegradable Seeded Mats Market: Household (2018-2023) & (K Units)
- Figure 16. Biodegradable Seeded Mats Consumed in Commercial
- Figure 17. Global Biodegradable Seeded Mats Market: Commercial (2018-2023) & (K Units)
- Figure 18. Global Biodegradable Seeded Mats Sales Market Share by Application (2022)
- Figure 19. Global Biodegradable Seeded Mats Revenue Market Share by Application in 2022
- Figure 20. Biodegradable Seeded Mats Sales Market by Company in 2022 (K Units)
- Figure 21. Global Biodegradable Seeded Mats Sales Market Share by Company in 2022
- Figure 22. Biodegradable Seeded Mats Revenue Market by Company in 2022 (\$ Million)
- Figure 23. Global Biodegradable Seeded Mats Revenue Market Share by Company in 2022
- Figure 24. Global Biodegradable Seeded Mats Sales Market Share by Geographic Region (2018-2023)



- Figure 25. Global Biodegradable Seeded Mats Revenue Market Share by Geographic Region in 2022
- Figure 26. Americas Biodegradable Seeded Mats Sales 2018-2023 (K Units)
- Figure 27. Americas Biodegradable Seeded Mats Revenue 2018-2023 (\$ Millions)
- Figure 28. APAC Biodegradable Seeded Mats Sales 2018-2023 (K Units)
- Figure 29. APAC Biodegradable Seeded Mats Revenue 2018-2023 (\$ Millions)
- Figure 30. Europe Biodegradable Seeded Mats Sales 2018-2023 (K Units)
- Figure 31. Europe Biodegradable Seeded Mats Revenue 2018-2023 (\$ Millions)
- Figure 32. Middle East & Africa Biodegradable Seeded Mats Sales 2018-2023 (K Units)
- Figure 33. Middle East & Africa Biodegradable Seeded Mats Revenue 2018-2023 (\$ Millions)
- Figure 34. Americas Biodegradable Seeded Mats Sales Market Share by Country in 2022
- Figure 35. Americas Biodegradable Seeded Mats Revenue Market Share by Country in 2022
- Figure 36. Americas Biodegradable Seeded Mats Sales Market Share by Type (2018-2023)
- Figure 37. Americas Biodegradable Seeded Mats Sales Market Share by Application (2018-2023)
- Figure 38. United States Biodegradable Seeded Mats Revenue Growth 2018-2023 (\$ Millions)
- Figure 39. Canada Biodegradable Seeded Mats Revenue Growth 2018-2023 (\$ Millions)
- Figure 40. Mexico Biodegradable Seeded Mats Revenue Growth 2018-2023 (\$ Millions)
- Figure 41. Brazil Biodegradable Seeded Mats Revenue Growth 2018-2023 (\$ Millions)
- Figure 42. APAC Biodegradable Seeded Mats Sales Market Share by Region in 2022
- Figure 43. APAC Biodegradable Seeded Mats Revenue Market Share by Regions in 2022
- Figure 44. APAC Biodegradable Seeded Mats Sales Market Share by Type (2018-2023)
- Figure 45. APAC Biodegradable Seeded Mats Sales Market Share by Application (2018-2023)
- Figure 46. China Biodegradable Seeded Mats Revenue Growth 2018-2023 (\$ Millions)
- Figure 47. Japan Biodegradable Seeded Mats Revenue Growth 2018-2023 (\$ Millions)
- Figure 48. South Korea Biodegradable Seeded Mats Revenue Growth 2018-2023 (\$ Millions)
- Figure 49. Southeast Asia Biodegradable Seeded Mats Revenue Growth 2018-2023 (\$ Millions)
- Figure 50. India Biodegradable Seeded Mats Revenue Growth 2018-2023 (\$ Millions)



- Figure 51. Australia Biodegradable Seeded Mats Revenue Growth 2018-2023 (\$ Millions)
- Figure 52. China Taiwan Biodegradable Seeded Mats Revenue Growth 2018-2023 (\$ Millions)
- Figure 53. Europe Biodegradable Seeded Mats Sales Market Share by Country in 2022
- Figure 54. Europe Biodegradable Seeded Mats Revenue Market Share by Country in 2022
- Figure 55. Europe Biodegradable Seeded Mats Sales Market Share by Type (2018-2023)
- Figure 56. Europe Biodegradable Seeded Mats Sales Market Share by Application (2018-2023)
- Figure 57. Germany Biodegradable Seeded Mats Revenue Growth 2018-2023 (\$ Millions)
- Figure 58. France Biodegradable Seeded Mats Revenue Growth 2018-2023 (\$ Millions)
- Figure 59. UK Biodegradable Seeded Mats Revenue Growth 2018-2023 (\$ Millions)
- Figure 60. Italy Biodegradable Seeded Mats Revenue Growth 2018-2023 (\$ Millions)
- Figure 61. Russia Biodegradable Seeded Mats Revenue Growth 2018-2023 (\$ Millions)
- Figure 62. Middle East & Africa Biodegradable Seeded Mats Sales Market Share by Country in 2022
- Figure 63. Middle East & Africa Biodegradable Seeded Mats Revenue Market Share by Country in 2022
- Figure 64. Middle East & Africa Biodegradable Seeded Mats Sales Market Share by Type (2018-2023)
- Figure 65. Middle East & Africa Biodegradable Seeded Mats Sales Market Share by Application (2018-2023)
- Figure 66. Egypt Biodegradable Seeded Mats Revenue Growth 2018-2023 (\$ Millions)
- Figure 67. South Africa Biodegradable Seeded Mats Revenue Growth 2018-2023 (\$ Millions)
- Figure 68. Israel Biodegradable Seeded Mats Revenue Growth 2018-2023 (\$ Millions)
- Figure 69. Turkey Biodegradable Seeded Mats Revenue Growth 2018-2023 (\$ Millions)
- Figure 70. GCC Country Biodegradable Seeded Mats Revenue Growth 2018-2023 (\$ Millions)
- Figure 71. Manufacturing Cost Structure Analysis of Biodegradable Seeded Mats in 2022
- Figure 72. Manufacturing Process Analysis of Biodegradable Seeded Mats
- Figure 73. Industry Chain Structure of Biodegradable Seeded Mats
- Figure 74. Channels of Distribution
- Figure 75. Global Biodegradable Seeded Mats Sales Market Forecast by Region (2024-2029)



Figure 76. Global Biodegradable Seeded Mats Revenue Market Share Forecast by Region (2024-2029)

Figure 77. Global Biodegradable Seeded Mats Sales Market Share Forecast by Type (2024-2029)

Figure 78. Global Biodegradable Seeded Mats Revenue Market Share Forecast by Type (2024-2029)

Figure 79. Global Biodegradable Seeded Mats Sales Market Share Forecast by Application (2024-2029)

Figure 80. Global Biodegradable Seeded Mats Revenue Market Share Forecast by Application (2024-2029)



#### I would like to order

Product name: Global Biodegradable Seeded Mats Market Growth 2023-2029

Product link: <a href="https://marketpublishers.com/r/G40EDB6DF40AEN.html">https://marketpublishers.com/r/G40EDB6DF40AEN.html</a>

Price: US\$ 3,660.00 (Single User License / Electronic Delivery)

If you want to order Corporate License or Hard Copy, please, contact our Customer

Service:

info@marketpublishers.com

# **Payment**

To pay by Credit Card (Visa, MasterCard, American Express, PayPal), please, click button on product page <a href="https://marketpublishers.com/r/G40EDB6DF40AEN.html">https://marketpublishers.com/r/G40EDB6DF40AEN.html</a>

To pay by Wire Transfer, please, fill in your contact details in the form below:

First name:		
Last name:		
Email:		
Company:		
Address:		
City:		
Zip code:		
Country:		
Tel:		
Fax:		
Your message:		
	**All fields are required	
	Custumer signature	

Please, note that by ordering from marketpublishers.com you are agreeing to our Terms & Conditions at <a href="https://marketpublishers.com/docs/terms.html">https://marketpublishers.com/docs/terms.html</a>

To place an order via fax simply print this form, fill in the information below and fax the completed form to +44 20 7900 3970