

Global Binocular Camera Module Market Growth 2023-2029

https://marketpublishers.com/r/GAA5CCECF7F6EN.html

Date: November 2023

Pages: 97

Price: US\$ 3,660.00 (Single User License)

ID: GAA5CCECF7F6EN

Abstracts

The report requires updating with new data and is sent in 48 hours after order is placed.

According to our LPI (LP Information) latest study, the global Binocular Camera Module market size was valued at US\$ million in 2022. With growing demand in downstream market, the Binocular Camera Module is forecast to a readjusted size of US\$ million by 2029 with a CAGR of % during review period.

The research report highlights the growth potential of the global Binocular Camera Module market. Binocular Camera Module are expected to show stable growth in the future market. However, product differentiation, reducing costs, and supply chain optimization remain crucial for the widespread adoption of Binocular Camera Module. Market players need to invest in research and development, forge strategic partnerships, and align their offerings with evolving consumer preferences to capitalize on the immense opportunities presented by the Binocular Camera Module market.

Key Features:

The report on Binocular Camera Module market reflects various aspects and provide valuable insights into the industry.

Market Size and Growth: The research report provide an overview of the current size and growth of the Binocular Camera Module market. It may include historical data, market segmentation by Type (e.g., 2MP, 3MP), and regional breakdowns.

Market Drivers and Challenges: The report can identify and analyse the factors driving the growth of the Binocular Camera Module market, such as government regulations,



environmental concerns, technological advancements, and changing consumer preferences. It can also highlight the challenges faced by the industry, including infrastructure limitations, range anxiety, and high upfront costs.

Competitive Landscape: The research report provides analysis of the competitive landscape within the Binocular Camera Module market. It includes profiles of key players, their market share, strategies, and product offerings. The report can also highlight emerging players and their potential impact on the market.

Technological Developments: The research report can delve into the latest technological developments in the Binocular Camera Module industry. This include advancements in Binocular Camera Module technology, Binocular Camera Module new entrants, Binocular Camera Module new investment, and other innovations that are shaping the future of Binocular Camera Module.

Downstream Procumbent Preference: The report can shed light on customer procumbent behaviour and adoption trends in the Binocular Camera Module market. It includes factors influencing customer 'purchasing decisions, preferences for Binocular Camera Module product.

Government Policies and Incentives: The research report analyse the impact of government policies and incentives on the Binocular Camera Module market. This may include an assessment of regulatory frameworks, subsidies, tax incentives, and other measures aimed at promoting Binocular Camera Module market. The report also evaluates the effectiveness of these policies in driving market growth.

Environmental Impact and Sustainability: The research report assess the environmental impact and sustainability aspects of the Binocular Camera Module market.

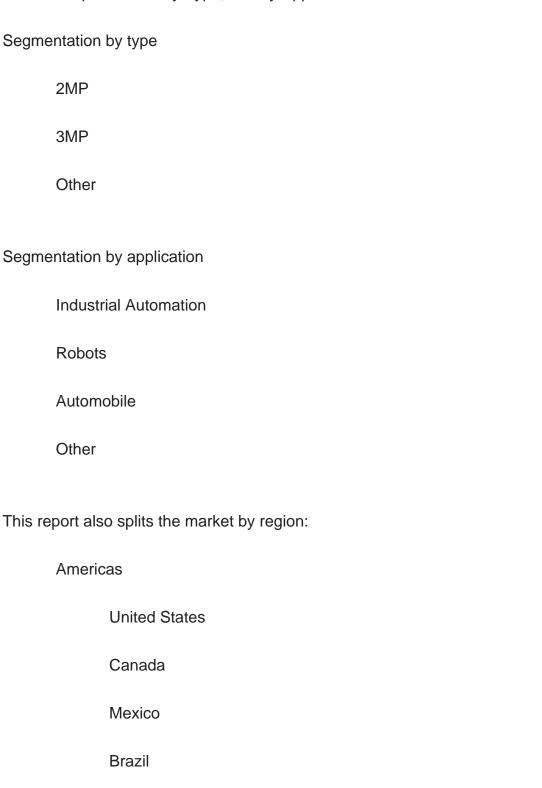
Market Forecasts and Future Outlook: Based on the analysis conducted, the research report provide market forecasts and outlook for the Binocular Camera Module industry. This includes projections of market size, growth rates, regional trends, and predictions on technological advancements and policy developments.

Recommendations and Opportunities: The report conclude with recommendations for industry stakeholders, policymakers, and investors. It highlights potential opportunities for market players to capitalize on emerging trends, overcome challenges, and contribute to the growth and development of the Binocular Camera Module market.

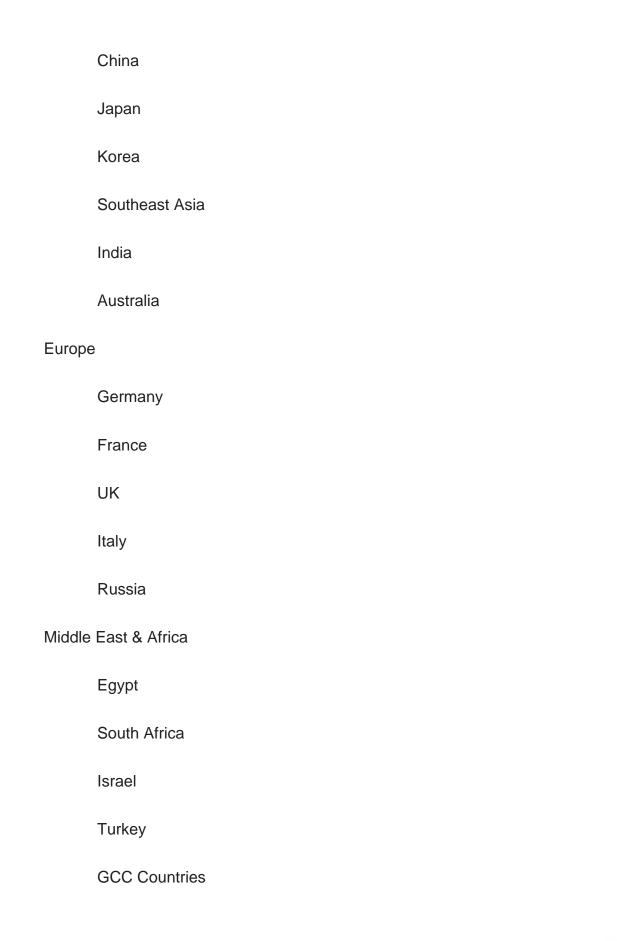


Market Segmentation:

Binocular Camera Module market is split by Type and by Application. For the period 2018-2029, the growth among segments provides accurate calculations and forecasts for consumption value by Type, and by Application in terms of volume and value.



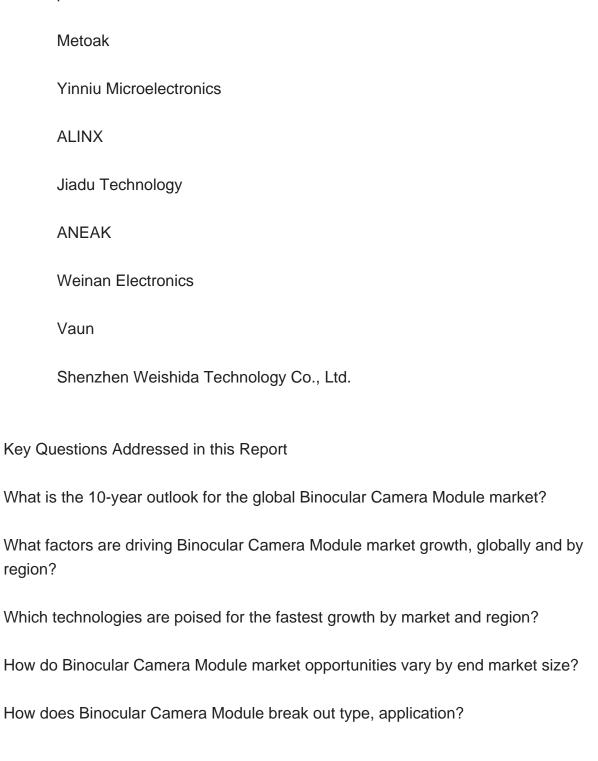




The below companies that are profiled have been selected based on inputs gathered



from primary experts and analyzing the company's coverage, product portfolio, its market penetration.





Contents

1 SCOPE OF THE REPORT

- 1.1 Market Introduction
- 1.2 Years Considered
- 1.3 Research Objectives
- 1.4 Market Research Methodology
- 1.5 Research Process and Data Source
- 1.6 Economic Indicators
- 1.7 Currency Considered
- 1.8 Market Estimation Caveats

2 EXECUTIVE SUMMARY

- 2.1 World Market Overview
- 2.1.1 Global Binocular Camera Module Annual Sales 2018-2029
- 2.1.2 World Current & Future Analysis for Binocular Camera Module by Geographic Region, 2018, 2022 & 2029
- 2.1.3 World Current & Future Analysis for Binocular Camera Module by Country/Region, 2018, 2022 & 2029
- 2.2 Binocular Camera Module Segment by Type
 - 2.2.1 2MP
 - 2.2.2 3MP
 - 2.2.3 Other
- 2.3 Binocular Camera Module Sales by Type
 - 2.3.1 Global Binocular Camera Module Sales Market Share by Type (2018-2023)
- 2.3.2 Global Binocular Camera Module Revenue and Market Share by Type (2018-2023)
- 2.3.3 Global Binocular Camera Module Sale Price by Type (2018-2023)
- 2.4 Binocular Camera Module Segment by Application
 - 2.4.1 Industrial Automation
 - 2.4.2 Robots
 - 2.4.3 Automobile
 - 2.4.4 Other
- 2.5 Binocular Camera Module Sales by Application
 - 2.5.1 Global Binocular Camera Module Sale Market Share by Application (2018-2023)
- 2.5.2 Global Binocular Camera Module Revenue and Market Share by Application (2018-2023)



2.5.3 Global Binocular Camera Module Sale Price by Application (2018-2023)

3 GLOBAL BINOCULAR CAMERA MODULE BY COMPANY

- 3.1 Global Binocular Camera Module Breakdown Data by Company
 - 3.1.1 Global Binocular Camera Module Annual Sales by Company (2018-2023)
- 3.1.2 Global Binocular Camera Module Sales Market Share by Company (2018-2023)
- 3.2 Global Binocular Camera Module Annual Revenue by Company (2018-2023)
 - 3.2.1 Global Binocular Camera Module Revenue by Company (2018-2023)
- 3.2.2 Global Binocular Camera Module Revenue Market Share by Company (2018-2023)
- 3.3 Global Binocular Camera Module Sale Price by Company
- 3.4 Key Manufacturers Binocular Camera Module Producing Area Distribution, Sales Area, Product Type
 - 3.4.1 Key Manufacturers Binocular Camera Module Product Location Distribution
 - 3.4.2 Players Binocular Camera Module Products Offered
- 3.5 Market Concentration Rate Analysis
 - 3.5.1 Competition Landscape Analysis
 - 3.5.2 Concentration Ratio (CR3, CR5 and CR10) & (2018-2023)
- 3.6 New Products and Potential Entrants
- 3.7 Mergers & Acquisitions, Expansion

4 WORLD HISTORIC REVIEW FOR BINOCULAR CAMERA MODULE BY GEOGRAPHIC REGION

- 4.1 World Historic Binocular Camera Module Market Size by Geographic Region (2018-2023)
- 4.1.1 Global Binocular Camera Module Annual Sales by Geographic Region (2018-2023)
- 4.1.2 Global Binocular Camera Module Annual Revenue by Geographic Region (2018-2023)
- 4.2 World Historic Binocular Camera Module Market Size by Country/Region (2018-2023)
 - 4.2.1 Global Binocular Camera Module Annual Sales by Country/Region (2018-2023)
- 4.2.2 Global Binocular Camera Module Annual Revenue by Country/Region (2018-2023)
- 4.3 Americas Binocular Camera Module Sales Growth
- 4.4 APAC Binocular Camera Module Sales Growth
- 4.5 Europe Binocular Camera Module Sales Growth



4.6 Middle East & Africa Binocular Camera Module Sales Growth

5 AMERICAS

- 5.1 Americas Binocular Camera Module Sales by Country
 - 5.1.1 Americas Binocular Camera Module Sales by Country (2018-2023)
- 5.1.2 Americas Binocular Camera Module Revenue by Country (2018-2023)
- 5.2 Americas Binocular Camera Module Sales by Type
- 5.3 Americas Binocular Camera Module Sales by Application
- 5.4 United States
- 5.5 Canada
- 5.6 Mexico
- 5.7 Brazil

6 APAC

- 6.1 APAC Binocular Camera Module Sales by Region
 - 6.1.1 APAC Binocular Camera Module Sales by Region (2018-2023)
 - 6.1.2 APAC Binocular Camera Module Revenue by Region (2018-2023)
- 6.2 APAC Binocular Camera Module Sales by Type
- 6.3 APAC Binocular Camera Module Sales by Application
- 6.4 China
- 6.5 Japan
- 6.6 South Korea
- 6.7 Southeast Asia
- 6.8 India
- 6.9 Australia
- 6.10 China Taiwan

7 EUROPE

- 7.1 Europe Binocular Camera Module by Country
 - 7.1.1 Europe Binocular Camera Module Sales by Country (2018-2023)
 - 7.1.2 Europe Binocular Camera Module Revenue by Country (2018-2023)
- 7.2 Europe Binocular Camera Module Sales by Type
- 7.3 Europe Binocular Camera Module Sales by Application
- 7.4 Germany
- 7.5 France
- 7.6 UK



- 7.7 Italy
- 7.8 Russia

8 MIDDLE EAST & AFRICA

- 8.1 Middle East & Africa Binocular Camera Module by Country
 - 8.1.1 Middle East & Africa Binocular Camera Module Sales by Country (2018-2023)
- 8.1.2 Middle East & Africa Binocular Camera Module Revenue by Country (2018-2023)
- 8.2 Middle East & Africa Binocular Camera Module Sales by Type
- 8.3 Middle East & Africa Binocular Camera Module Sales by Application
- 8.4 Egypt
- 8.5 South Africa
- 8.6 Israel
- 8.7 Turkey
- 8.8 GCC Countries

9 MARKET DRIVERS, CHALLENGES AND TRENDS

- 9.1 Market Drivers & Growth Opportunities
- 9.2 Market Challenges & Risks
- 9.3 Industry Trends

10 MANUFACTURING COST STRUCTURE ANALYSIS

- 10.1 Raw Material and Suppliers
- 10.2 Manufacturing Cost Structure Analysis of Binocular Camera Module
- 10.3 Manufacturing Process Analysis of Binocular Camera Module
- 10.4 Industry Chain Structure of Binocular Camera Module

11 MARKETING, DISTRIBUTORS AND CUSTOMER

- 11.1 Sales Channel
 - 11.1.1 Direct Channels
 - 11.1.2 Indirect Channels
- 11.2 Binocular Camera Module Distributors
- 11.3 Binocular Camera Module Customer

12 WORLD FORECAST REVIEW FOR BINOCULAR CAMERA MODULE BY



GEOGRAPHIC REGION

- 12.1 Global Binocular Camera Module Market Size Forecast by Region
 - 12.1.1 Global Binocular Camera Module Forecast by Region (2024-2029)
- 12.1.2 Global Binocular Camera Module Annual Revenue Forecast by Region (2024-2029)
- 12.2 Americas Forecast by Country
- 12.3 APAC Forecast by Region
- 12.4 Europe Forecast by Country
- 12.5 Middle East & Africa Forecast by Country
- 12.6 Global Binocular Camera Module Forecast by Type
- 12.7 Global Binocular Camera Module Forecast by Application

13 KEY PLAYERS ANALYSIS

- 13.1 Metoak
 - 13.1.1 Metoak Company Information
 - 13.1.2 Metoak Binocular Camera Module Product Portfolios and Specifications
- 13.1.3 Metoak Binocular Camera Module Sales, Revenue, Price and Gross Margin (2018-2023)
 - 13.1.4 Metoak Main Business Overview
 - 13.1.5 Metoak Latest Developments
- 13.2 Yinniu Microelectronics
 - 13.2.1 Yinniu Microelectronics Company Information
- 13.2.2 Yinniu Microelectronics Binocular Camera Module Product Portfolios and Specifications
- 13.2.3 Yinniu Microelectronics Binocular Camera Module Sales, Revenue, Price and Gross Margin (2018-2023)
 - 13.2.4 Yinniu Microelectronics Main Business Overview
 - 13.2.5 Yinniu Microelectronics Latest Developments
- **13.3 ALINX**
 - 13.3.1 ALINX Company Information
 - 13.3.2 ALINX Binocular Camera Module Product Portfolios and Specifications
- 13.3.3 ALINX Binocular Camera Module Sales, Revenue, Price and Gross Margin (2018-2023)
 - 13.3.4 ALINX Main Business Overview
 - 13.3.5 ALINX Latest Developments
- 13.4 Jiadu Technology
- 13.4.1 Jiadu Technology Company Information



- 13.4.2 Jiadu Technology Binocular Camera Module Product Portfolios and Specifications
- 13.4.3 Jiadu Technology Binocular Camera Module Sales, Revenue, Price and Gross Margin (2018-2023)
 - 13.4.4 Jiadu Technology Main Business Overview
 - 13.4.5 Jiadu Technology Latest Developments
- **13.5 ANEAK**
 - 13.5.1 ANEAK Company Information
 - 13.5.2 ANEAK Binocular Camera Module Product Portfolios and Specifications
- 13.5.3 ANEAK Binocular Camera Module Sales, Revenue, Price and Gross Margin (2018-2023)
 - 13.5.4 ANEAK Main Business Overview
 - 13.5.5 ANEAK Latest Developments
- 13.6 Weinan Electronics
 - 13.6.1 Weinan Electronics Company Information
- 13.6.2 Weinan Electronics Binocular Camera Module Product Portfolios and Specifications
- 13.6.3 Weinan Electronics Binocular Camera Module Sales, Revenue, Price and Gross Margin (2018-2023)
 - 13.6.4 Weinan Electronics Main Business Overview
 - 13.6.5 Weinan Electronics Latest Developments
- 13.7 Vaun
 - 13.7.1 Vaun Company Information
- 13.7.2 Vaun Binocular Camera Module Product Portfolios and Specifications
- 13.7.3 Vaun Binocular Camera Module Sales, Revenue, Price and Gross Margin (2018-2023)
 - 13.7.4 Vaun Main Business Overview
 - 13.7.5 Vaun Latest Developments
- 13.8 Shenzhen Weishida Technology Co., Ltd.
- 13.8.1 Shenzhen Weishida Technology Co., Ltd. Company Information
- 13.8.2 Shenzhen Weishida Technology Co., Ltd. Binocular Camera Module Product Portfolios and Specifications
- 13.8.3 Shenzhen Weishida Technology Co., Ltd. Binocular Camera Module Sales, Revenue, Price and Gross Margin (2018-2023)
 - 13.8.4 Shenzhen Weishida Technology Co., Ltd. Main Business Overview
 - 13.8.5 Shenzhen Weishida Technology Co., Ltd. Latest Developments

14 RESEARCH FINDINGS AND CONCLUSION







List Of Tables

LIST OF TABLES

- Table 1. Binocular Camera Module Annual Sales CAGR by Geographic Region (2018, 2022 & 2029) & (\$ millions)
- Table 2. Binocular Camera Module Annual Sales CAGR by Country/Region (2018, 2022 & 2029) & (\$ millions)
- Table 3. Major Players of 2MP
- Table 4. Major Players of 3MP
- Table 5. Major Players of Other
- Table 6. Global Binocular Camera Module Sales by Type (2018-2023) & (K Units)
- Table 7. Global Binocular Camera Module Sales Market Share by Type (2018-2023)
- Table 8. Global Binocular Camera Module Revenue by Type (2018-2023) & (\$ million)
- Table 9. Global Binocular Camera Module Revenue Market Share by Type (2018-2023)
- Table 10. Global Binocular Camera Module Sale Price by Type (2018-2023) & (US\$/Unit)
- Table 11. Global Binocular Camera Module Sales by Application (2018-2023) & (K Units)
- Table 12. Global Binocular Camera Module Sales Market Share by Application (2018-2023)
- Table 13. Global Binocular Camera Module Revenue by Application (2018-2023)
- Table 14. Global Binocular Camera Module Revenue Market Share by Application (2018-2023)
- Table 15. Global Binocular Camera Module Sale Price by Application (2018-2023) & (US\$/Unit)
- Table 16. Global Binocular Camera Module Sales by Company (2018-2023) & (K Units)
- Table 17. Global Binocular Camera Module Sales Market Share by Company (2018-2023)
- Table 18. Global Binocular Camera Module Revenue by Company (2018-2023) (\$ Millions)
- Table 19. Global Binocular Camera Module Revenue Market Share by Company (2018-2023)
- Table 20. Global Binocular Camera Module Sale Price by Company (2018-2023) & (US\$/Unit)
- Table 21. Key Manufacturers Binocular Camera Module Producing Area Distribution and Sales Area
- Table 22. Players Binocular Camera Module Products Offered
- Table 23. Binocular Camera Module Concentration Ratio (CR3, CR5 and CR10) &



- (2018-2023)
- Table 24. New Products and Potential Entrants
- Table 25. Mergers & Acquisitions, Expansion
- Table 26. Global Binocular Camera Module Sales by Geographic Region (2018-2023) & (K Units)
- Table 27. Global Binocular Camera Module Sales Market Share Geographic Region (2018-2023)
- Table 28. Global Binocular Camera Module Revenue by Geographic Region (2018-2023) & (\$ millions)
- Table 29. Global Binocular Camera Module Revenue Market Share by Geographic Region (2018-2023)
- Table 30. Global Binocular Camera Module Sales by Country/Region (2018-2023) & (K Units)
- Table 31. Global Binocular Camera Module Sales Market Share by Country/Region (2018-2023)
- Table 32. Global Binocular Camera Module Revenue by Country/Region (2018-2023) & (\$ millions)
- Table 33. Global Binocular Camera Module Revenue Market Share by Country/Region (2018-2023)
- Table 34. Americas Binocular Camera Module Sales by Country (2018-2023) & (K Units)
- Table 35. Americas Binocular Camera Module Sales Market Share by Country (2018-2023)
- Table 36. Americas Binocular Camera Module Revenue by Country (2018-2023) & (\$ Millions)
- Table 37. Americas Binocular Camera Module Revenue Market Share by Country (2018-2023)
- Table 38. Americas Binocular Camera Module Sales by Type (2018-2023) & (K Units)
- Table 39. Americas Binocular Camera Module Sales by Application (2018-2023) & (K Units)
- Table 40. APAC Binocular Camera Module Sales by Region (2018-2023) & (K Units)
- Table 41. APAC Binocular Camera Module Sales Market Share by Region (2018-2023)
- Table 42. APAC Binocular Camera Module Revenue by Region (2018-2023) & (\$ Millions)
- Table 43. APAC Binocular Camera Module Revenue Market Share by Region (2018-2023)
- Table 44. APAC Binocular Camera Module Sales by Type (2018-2023) & (K Units)
- Table 45. APAC Binocular Camera Module Sales by Application (2018-2023) & (K Units)



- Table 46. Europe Binocular Camera Module Sales by Country (2018-2023) & (K Units)
- Table 47. Europe Binocular Camera Module Sales Market Share by Country (2018-2023)
- Table 48. Europe Binocular Camera Module Revenue by Country (2018-2023) & (\$ Millions)
- Table 49. Europe Binocular Camera Module Revenue Market Share by Country (2018-2023)
- Table 50. Europe Binocular Camera Module Sales by Type (2018-2023) & (K Units)
- Table 51. Europe Binocular Camera Module Sales by Application (2018-2023) & (K Units)
- Table 52. Middle East & Africa Binocular Camera Module Sales by Country (2018-2023) & (K Units)
- Table 53. Middle East & Africa Binocular Camera Module Sales Market Share by Country (2018-2023)
- Table 54. Middle East & Africa Binocular Camera Module Revenue by Country (2018-2023) & (\$ Millions)
- Table 55. Middle East & Africa Binocular Camera Module Revenue Market Share by Country (2018-2023)
- Table 56. Middle East & Africa Binocular Camera Module Sales by Type (2018-2023) & (K Units)
- Table 57. Middle East & Africa Binocular Camera Module Sales by Application (2018-2023) & (K Units)
- Table 58. Key Market Drivers & Growth Opportunities of Binocular Camera Module
- Table 59. Key Market Challenges & Risks of Binocular Camera Module
- Table 60. Key Industry Trends of Binocular Camera Module
- Table 61. Binocular Camera Module Raw Material
- Table 62. Key Suppliers of Raw Materials
- Table 63. Binocular Camera Module Distributors List
- Table 64. Binocular Camera Module Customer List
- Table 65. Global Binocular Camera Module Sales Forecast by Region (2024-2029) & (K Units)
- Table 66. Global Binocular Camera Module Revenue Forecast by Region (2024-2029) & (\$ millions)
- Table 67. Americas Binocular Camera Module Sales Forecast by Country (2024-2029) & (K Units)
- Table 68. Americas Binocular Camera Module Revenue Forecast by Country (2024-2029) & (\$ millions)
- Table 69. APAC Binocular Camera Module Sales Forecast by Region (2024-2029) & (K Units)



Table 70. APAC Binocular Camera Module Revenue Forecast by Region (2024-2029) & (\$ millions)

Table 71. Europe Binocular Camera Module Sales Forecast by Country (2024-2029) & (K Units)

Table 72. Europe Binocular Camera Module Revenue Forecast by Country (2024-2029) & (\$ millions)

Table 73. Middle East & Africa Binocular Camera Module Sales Forecast by Country (2024-2029) & (K Units)

Table 74. Middle East & Africa Binocular Camera Module Revenue Forecast by Country (2024-2029) & (\$ millions)

Table 75. Global Binocular Camera Module Sales Forecast by Type (2024-2029) & (K Units)

Table 76. Global Binocular Camera Module Revenue Forecast by Type (2024-2029) & (\$ Millions)

Table 77. Global Binocular Camera Module Sales Forecast by Application (2024-2029) & (K Units)

Table 78. Global Binocular Camera Module Revenue Forecast by Application (2024-2029) & (\$ Millions)

Table 79. Metoak Basic Information, Binocular Camera Module Manufacturing Base, Sales Area and Its Competitors

Table 80. Metoak Binocular Camera Module Product Portfolios and Specifications

Table 81. Metoak Binocular Camera Module Sales (K Units), Revenue (\$ Million), Price (US\$/Unit) and Gross Margin (2018-2023)

Table 82. Metoak Main Business

Table 83. Metoak Latest Developments

Table 84. Yinniu Microelectronics Basic Information, Binocular Camera Module Manufacturing Base, Sales Area and Its Competitors

Table 85. Yinniu Microelectronics Binocular Camera Module Product Portfolios and Specifications

Table 86. Yinniu Microelectronics Binocular Camera Module Sales (K Units), Revenue (\$ Million), Price (US\$/Unit) and Gross Margin (2018-2023)

Table 87. Yinniu Microelectronics Main Business

Table 88. Yinniu Microelectronics Latest Developments

Table 89. ALINX Basic Information, Binocular Camera Module Manufacturing Base, Sales Area and Its Competitors

Table 90. ALINX Binocular Camera Module Product Portfolios and Specifications

Table 91. ALINX Binocular Camera Module Sales (K Units), Revenue (\$ Million), Price (US\$/Unit) and Gross Margin (2018-2023)

Table 92. ALINX Main Business



Table 93. ALINX Latest Developments

Table 94. Jiadu Technology Basic Information, Binocular Camera Module

Manufacturing Base, Sales Area and Its Competitors

Table 95. Jiadu Technology Binocular Camera Module Product Portfolios and Specifications

Table 96. Jiadu Technology Binocular Camera Module Sales (K Units), Revenue (\$ Million), Price (US\$/Unit) and Gross Margin (2018-2023)

Table 97. Jiadu Technology Main Business

Table 98. Jiadu Technology Latest Developments

Table 99. ANEAK Basic Information, Binocular Camera Module Manufacturing Base,

Sales Area and Its Competitors

Table 100. ANEAK Binocular Camera Module Product Portfolios and Specifications

Table 101. ANEAK Binocular Camera Module Sales (K Units), Revenue (\$ Million),

Price (US\$/Unit) and Gross Margin (2018-2023)

Table 102. ANEAK Main Business

Table 103. ANEAK Latest Developments

Table 104. Weinan Electronics Basic Information, Binocular Camera Module

Manufacturing Base, Sales Area and Its Competitors

Table 105. Weinan Electronics Binocular Camera Module Product Portfolios and Specifications

Table 106. Weinan Electronics Binocular Camera Module Sales (K Units), Revenue (\$ Million), Price (US\$/Unit) and Gross Margin (2018-2023)

Table 107. Weinan Electronics Main Business

Table 108. Weinan Electronics Latest Developments

Table 109. Vaun Basic Information, Binocular Camera Module Manufacturing Base,

Sales Area and Its Competitors

Table 110. Vaun Binocular Camera Module Product Portfolios and Specifications

Table 111. Vaun Binocular Camera Module Sales (K Units), Revenue (\$ Million), Price (US\$/Unit) and Gross Margin (2018-2023)

Table 112. Vaun Main Business

Table 113. Vaun Latest Developments

Table 114. Shenzhen Weishida Technology Co., Ltd. Basic Information, Binocular

Camera Module Manufacturing Base, Sales Area and Its Competitors

Table 115. Shenzhen Weishida Technology Co., Ltd. Binocular Camera Module Product Portfolios and Specifications

Table 116. Shenzhen Weishida Technology Co., Ltd. Binocular Camera Module Sales (K Units), Revenue (\$ Million), Price (US\$/Unit) and Gross Margin (2018-2023)

Table 117. Shenzhen Weishida Technology Co., Ltd. Main Business

Table 118. Shenzhen Weishida Technology Co., Ltd. Latest Developments







List Of Figures

LIST OF FIGURES

- Figure 1. Picture of Binocular Camera Module
- Figure 2. Binocular Camera Module Report Years Considered
- Figure 3. Research Objectives
- Figure 4. Research Methodology
- Figure 5. Research Process and Data Source
- Figure 6. Global Binocular Camera Module Sales Growth Rate 2018-2029 (K Units)
- Figure 7. Global Binocular Camera Module Revenue Growth Rate 2018-2029 (\$ Millions)
- Figure 8. Binocular Camera Module Sales by Region (2018, 2022 & 2029) & (\$ Millions)
- Figure 9. Product Picture of 2MP
- Figure 10. Product Picture of 3MP
- Figure 11. Product Picture of Other
- Figure 12. Global Binocular Camera Module Sales Market Share by Type in 2022
- Figure 13. Global Binocular Camera Module Revenue Market Share by Type (2018-2023)
- Figure 14. Binocular Camera Module Consumed in Industrial Automation
- Figure 15. Global Binocular Camera Module Market: Industrial Automation (2018-2023) & (K Units)
- Figure 16. Binocular Camera Module Consumed in Robots
- Figure 17. Global Binocular Camera Module Market: Robots (2018-2023) & (K Units)
- Figure 18. Binocular Camera Module Consumed in Automobile
- Figure 19. Global Binocular Camera Module Market: Automobile (2018-2023) & (K Units)
- Figure 20. Binocular Camera Module Consumed in Other
- Figure 21. Global Binocular Camera Module Market: Other (2018-2023) & (K Units)
- Figure 22. Global Binocular Camera Module Sales Market Share by Application (2022)
- Figure 23. Global Binocular Camera Module Revenue Market Share by Application in 2022
- Figure 24. Binocular Camera Module Sales Market by Company in 2022 (K Units)
- Figure 25. Global Binocular Camera Module Sales Market Share by Company in 2022
- Figure 26. Binocular Camera Module Revenue Market by Company in 2022 (\$ Million)
- Figure 27. Global Binocular Camera Module Revenue Market Share by Company in 2022
- Figure 28. Global Binocular Camera Module Sales Market Share by Geographic Region (2018-2023)



- Figure 29. Global Binocular Camera Module Revenue Market Share by Geographic Region in 2022
- Figure 30. Americas Binocular Camera Module Sales 2018-2023 (K Units)
- Figure 31. Americas Binocular Camera Module Revenue 2018-2023 (\$ Millions)
- Figure 32. APAC Binocular Camera Module Sales 2018-2023 (K Units)
- Figure 33. APAC Binocular Camera Module Revenue 2018-2023 (\$ Millions)
- Figure 34. Europe Binocular Camera Module Sales 2018-2023 (K Units)
- Figure 35. Europe Binocular Camera Module Revenue 2018-2023 (\$ Millions)
- Figure 36. Middle East & Africa Binocular Camera Module Sales 2018-2023 (K Units)
- Figure 37. Middle East & Africa Binocular Camera Module Revenue 2018-2023 (\$ Millions)
- Figure 38. Americas Binocular Camera Module Sales Market Share by Country in 2022
- Figure 39. Americas Binocular Camera Module Revenue Market Share by Country in 2022
- Figure 40. Americas Binocular Camera Module Sales Market Share by Type (2018-2023)
- Figure 41. Americas Binocular Camera Module Sales Market Share by Application (2018-2023)
- Figure 42. United States Binocular Camera Module Revenue Growth 2018-2023 (\$ Millions)
- Figure 43. Canada Binocular Camera Module Revenue Growth 2018-2023 (\$ Millions)
- Figure 44. Mexico Binocular Camera Module Revenue Growth 2018-2023 (\$ Millions)
- Figure 45. Brazil Binocular Camera Module Revenue Growth 2018-2023 (\$ Millions)
- Figure 46. APAC Binocular Camera Module Sales Market Share by Region in 2022
- Figure 47. APAC Binocular Camera Module Revenue Market Share by Regions in 2022
- Figure 48. APAC Binocular Camera Module Sales Market Share by Type (2018-2023)
- Figure 49. APAC Binocular Camera Module Sales Market Share by Application (2018-2023)
- Figure 50. China Binocular Camera Module Revenue Growth 2018-2023 (\$ Millions)
- Figure 51. Japan Binocular Camera Module Revenue Growth 2018-2023 (\$ Millions)
- Figure 52. South Korea Binocular Camera Module Revenue Growth 2018-2023 (\$ Millions)
- Figure 53. Southeast Asia Binocular Camera Module Revenue Growth 2018-2023 (\$ Millions)
- Figure 54. India Binocular Camera Module Revenue Growth 2018-2023 (\$ Millions)
- Figure 55. Australia Binocular Camera Module Revenue Growth 2018-2023 (\$ Millions)
- Figure 56. China Taiwan Binocular Camera Module Revenue Growth 2018-2023 (\$ Millions)
- Figure 57. Europe Binocular Camera Module Sales Market Share by Country in 2022



- Figure 58. Europe Binocular Camera Module Revenue Market Share by Country in 2022
- Figure 59. Europe Binocular Camera Module Sales Market Share by Type (2018-2023)
- Figure 60. Europe Binocular Camera Module Sales Market Share by Application (2018-2023)
- Figure 61. Germany Binocular Camera Module Revenue Growth 2018-2023 (\$ Millions)
- Figure 62. France Binocular Camera Module Revenue Growth 2018-2023 (\$ Millions)
- Figure 63. UK Binocular Camera Module Revenue Growth 2018-2023 (\$ Millions)
- Figure 64. Italy Binocular Camera Module Revenue Growth 2018-2023 (\$ Millions)
- Figure 65. Russia Binocular Camera Module Revenue Growth 2018-2023 (\$ Millions)
- Figure 66. Middle East & Africa Binocular Camera Module Sales Market Share by Country in 2022
- Figure 67. Middle East & Africa Binocular Camera Module Revenue Market Share by Country in 2022
- Figure 68. Middle East & Africa Binocular Camera Module Sales Market Share by Type (2018-2023)
- Figure 69. Middle East & Africa Binocular Camera Module Sales Market Share by Application (2018-2023)
- Figure 70. Egypt Binocular Camera Module Revenue Growth 2018-2023 (\$ Millions)
- Figure 71. South Africa Binocular Camera Module Revenue Growth 2018-2023 (\$ Millions)
- Figure 72. Israel Binocular Camera Module Revenue Growth 2018-2023 (\$ Millions)
- Figure 73. Turkey Binocular Camera Module Revenue Growth 2018-2023 (\$ Millions)
- Figure 74. GCC Country Binocular Camera Module Revenue Growth 2018-2023 (\$ Millions)
- Figure 75. Manufacturing Cost Structure Analysis of Binocular Camera Module in 2022
- Figure 76. Manufacturing Process Analysis of Binocular Camera Module
- Figure 77. Industry Chain Structure of Binocular Camera Module
- Figure 78. Channels of Distribution
- Figure 79. Global Binocular Camera Module Sales Market Forecast by Region (2024-2029)
- Figure 80. Global Binocular Camera Module Revenue Market Share Forecast by Region (2024-2029)
- Figure 81. Global Binocular Camera Module Sales Market Share Forecast by Type (2024-2029)
- Figure 82. Global Binocular Camera Module Revenue Market Share Forecast by Type (2024-2029)
- Figure 83. Global Binocular Camera Module Sales Market Share Forecast by Application (2024-2029)



Figure 84. Global Binocular Camera Module Revenue Market Share Forecast by Application (2024-2029)



I would like to order

Product name: Global Binocular Camera Module Market Growth 2023-2029

Product link: https://marketpublishers.com/r/GAA5CCECF7F6EN.html

Price: US\$ 3,660.00 (Single User License / Electronic Delivery)

If you want to order Corporate License or Hard Copy, please, contact our Customer

Service:

info@marketpublishers.com

Payment

To pay by Credit Card (Visa, MasterCard, American Express, PayPal), please, click button on product page https://marketpublishers.com/r/GAA5CCECF7F6EN.html

To pay by Wire Transfer, please, fill in your contact details in the form below:

First name:	
Last name:	
Email:	
Company:	
Address:	
City:	
Zip code:	
Country:	
Tel:	
Fax:	
Your message:	
	**All fields are required
	Custumer signature

Please, note that by ordering from marketpublishers.com you are agreeing to our Terms & Conditions at https://marketpublishers.com/docs/terms.html

To place an order via fax simply print this form, fill in the information below and fax the completed form to +44 20 7900 3970