

Global Bike LED Headlight Market Growth 2023-2029

https://marketpublishers.com/r/G30EFB8BB3AFEN.html

Date: January 2023

Pages: 125

Price: US\$ 3,660.00 (Single User License)

ID: G30EFB8BB3AFEN

Abstracts

The report requires updating with new data and is sent in 48 hours after order is placed.

LPI (LP Information)' newest research report, the "Bike LED Headlight Industry Forecast" looks at past sales and reviews total world Bike LED Headlight sales in 2022, providing a comprehensive analysis by region and market sector of projected Bike LED Headlight sales for 2023 through 2029. With Bike LED Headlight sales broken down by region, market sector and sub-sector, this report provides a detailed analysis in US\$ millions of the world Bike LED Headlight industry.

This Insight Report provides a comprehensive analysis of the global Bike LED Headlight landscape and highlights key trends related to product segmentation, company formation, revenue, and market share, latest development, and M&A activity. This report also analyzes the strategies of leading global companies with a focus on Bike LED Headlight portfolios and capabilities, market entry strategies, market positions, and geographic footprints, to better understand these firms' unique position in an accelerating global Bike LED Headlight market.

This Insight Report evaluates the key market trends, drivers, and affecting factors shaping the global outlook for Bike LED Headlight and breaks down the forecast by type, by application, geography, and market size to highlight emerging pockets of opportunity. With a transparent methodology based on hundreds of bottom-up qualitative and quantitative market inputs, this study forecast offers a highly nuanced view of the current state and future trajectory in the global Bike LED Headlight.

The global Bike LED Headlight market size is projected to grow from US\$ million in 2022 to US\$ million in 2029; it is expected to grow at a CAGR of % from 2023 to 2029.

United States market for Bike LED Headlight is estimated to increase from US\$ million.



in 2022 to US\$ million by 2029, at a CAGR of % from 2023 through 2029.

China market for Bike LED Headlight is estimated to increase from US\$ million in 2022 to US\$ million by 2029, at a CAGR of % from 2023 through 2029.

Europe market for Bike LED Headlight is estimated to increase from US\$ million in 2022 to US\$ million by 2029, at a CAGR of % from 2023 through 2029.

Global key Bike LED Headlight players cover Princeton Tec, Osram, OTOROYS, Halfords, Blackburn Dayblazer, Cateye Ampp, Knog, Lazyne and Moon Meteor, etc. In terms of revenue, the global two largest companies occupied for a share nearly % in 2022.

This report presents a comprehensive overview, market shares, and growth opportunities of Bike LED Headlight market by product type, application, key manufacturers and key regions and countries.

Market Segmentation:

Segmentation by type

by Max Output

Below 500 Im

500~1000 lm

Above 1000 lm

by Run Time (Max Power)

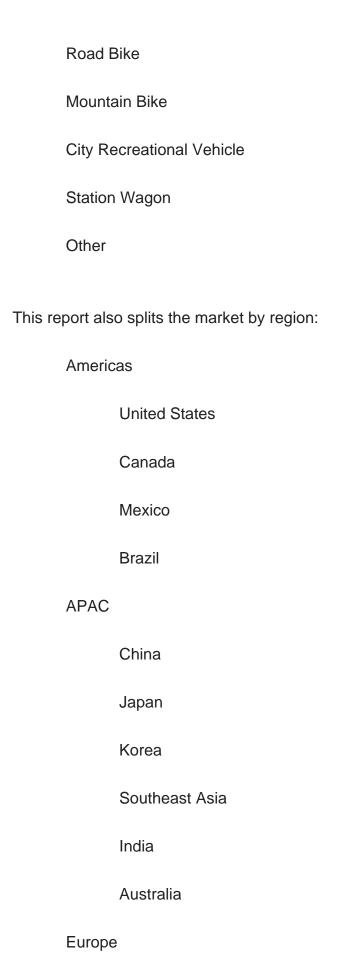
Less than 1.5 hours

1.5~2.5 hours

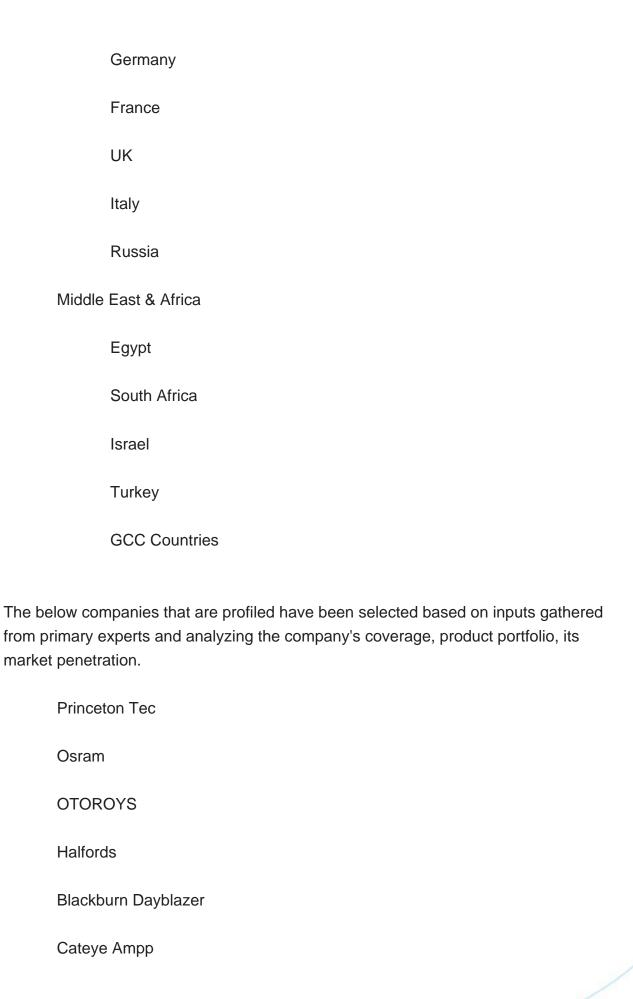
More than 2.5 hours

Segmentation by application

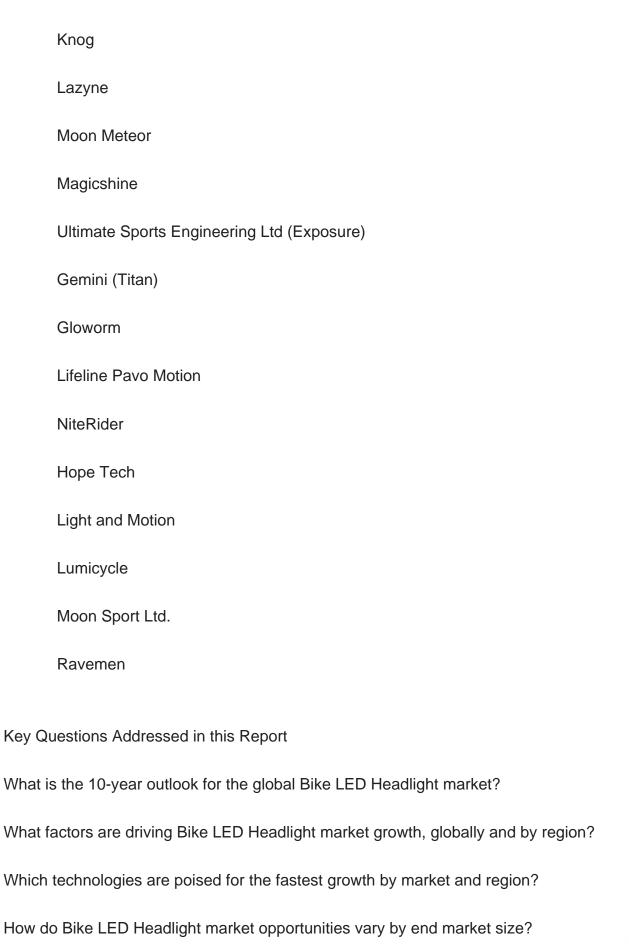














How does Bike LED Headlight break out type, application?

What are the influences of COVID-19 and Russia-Ukraine war?



Contents

1 SCOPE OF THE REPORT

- 1.1 Market Introduction
- 1.2 Years Considered
- 1.3 Research Objectives
- 1.4 Market Research Methodology
- 1.5 Research Process and Data Source
- 1.6 Economic Indicators
- 1.7 Currency Considered
- 1.8 Market Estimation Caveats

2 EXECUTIVE SUMMARY

- 2.1 World Market Overview
 - 2.1.1 Global Bike LED Headlight Annual Sales 2018-2029
- 2.1.2 World Current & Future Analysis for Bike LED Headlight by Geographic Region, 2018, 2022 & 2029
- 2.1.3 World Current & Future Analysis for Bike LED Headlight by Country/Region, 2018, 2022 & 2029
- 2.2 Bike LED Headlight Segment by Type
 - 2.2.1 Below 500 lm
 - 2.2.2 500~1000 lm
 - 2.2.3 Above 1000 lm
- 2.3 Bike LED Headlight Sales by Type
- 2.3.1 Global Bike LED Headlight Sales Market Share by Type (2018-2023)
- 2.3.2 Global Bike LED Headlight Revenue and Market Share by Type (2018-2023)
- 2.3.3 Global Bike LED Headlight Sale Price by Type (2018-2023)
- 2.4 Bike LED Headlight Segment by Application
 - 2.4.1 Road Bike
 - 2.4.2 Mountain Bike
 - 2.4.3 City Recreational Vehicle
 - 2.4.4 Station Wagon
 - 2.4.5 Other
- 2.5 Bike LED Headlight Sales by Application
- 2.5.1 Global Bike LED Headlight Sale Market Share by Application (2018-2023)
- 2.5.2 Global Bike LED Headlight Revenue and Market Share by Application (2018-2023)



2.5.3 Global Bike LED Headlight Sale Price by Application (2018-2023)

3 GLOBAL BIKE LED HEADLIGHT BY COMPANY

- 3.1 Global Bike LED Headlight Breakdown Data by Company
 - 3.1.1 Global Bike LED Headlight Annual Sales by Company (2018-2023)
- 3.1.2 Global Bike LED Headlight Sales Market Share by Company (2018-2023)
- 3.2 Global Bike LED Headlight Annual Revenue by Company (2018-2023)
 - 3.2.1 Global Bike LED Headlight Revenue by Company (2018-2023)
 - 3.2.2 Global Bike LED Headlight Revenue Market Share by Company (2018-2023)
- 3.3 Global Bike LED Headlight Sale Price by Company
- 3.4 Key Manufacturers Bike LED Headlight Producing Area Distribution, Sales Area, Product Type
 - 3.4.1 Key Manufacturers Bike LED Headlight Product Location Distribution
 - 3.4.2 Players Bike LED Headlight Products Offered
- 3.5 Market Concentration Rate Analysis
 - 3.5.1 Competition Landscape Analysis
 - 3.5.2 Concentration Ratio (CR3, CR5 and CR10) & (2018-2023)
- 3.6 New Products and Potential Entrants
- 3.7 Mergers & Acquisitions, Expansion

4 WORLD HISTORIC REVIEW FOR BIKE LED HEADLIGHT BY GEOGRAPHIC REGION

- 4.1 World Historic Bike LED Headlight Market Size by Geographic Region (2018-2023)
- 4.1.1 Global Bike LED Headlight Annual Sales by Geographic Region (2018-2023)
- 4.1.2 Global Bike LED Headlight Annual Revenue by Geographic Region (2018-2023)
- 4.2 World Historic Bike LED Headlight Market Size by Country/Region (2018-2023)
 - 4.2.1 Global Bike LED Headlight Annual Sales by Country/Region (2018-2023)
- 4.2.2 Global Bike LED Headlight Annual Revenue by Country/Region (2018-2023)
- 4.3 Americas Bike LED Headlight Sales Growth
- 4.4 APAC Bike LED Headlight Sales Growth
- 4.5 Europe Bike LED Headlight Sales Growth
- 4.6 Middle East & Africa Bike LED Headlight Sales Growth

5 AMERICAS

- 5.1 Americas Bike LED Headlight Sales by Country
 - 5.1.1 Americas Bike LED Headlight Sales by Country (2018-2023)



- 5.1.2 Americas Bike LED Headlight Revenue by Country (2018-2023)
- 5.2 Americas Bike LED Headlight Sales by Type
- 5.3 Americas Bike LED Headlight Sales by Application
- 5.4 United States
- 5.5 Canada
- 5.6 Mexico
- 5.7 Brazil

6 APAC

- 6.1 APAC Bike LED Headlight Sales by Region
- 6.1.1 APAC Bike LED Headlight Sales by Region (2018-2023)
- 6.1.2 APAC Bike LED Headlight Revenue by Region (2018-2023)
- 6.2 APAC Bike LED Headlight Sales by Type
- 6.3 APAC Bike LED Headlight Sales by Application
- 6.4 China
- 6.5 Japan
- 6.6 South Korea
- 6.7 Southeast Asia
- 6.8 India
- 6.9 Australia
- 6.10 China Taiwan

7 EUROPE

- 7.1 Europe Bike LED Headlight by Country
- 7.1.1 Europe Bike LED Headlight Sales by Country (2018-2023)
- 7.1.2 Europe Bike LED Headlight Revenue by Country (2018-2023)
- 7.2 Europe Bike LED Headlight Sales by Type
- 7.3 Europe Bike LED Headlight Sales by Application
- 7.4 Germany
- 7.5 France
- 7.6 UK
- 7.7 Italy
- 7.8 Russia

8 MIDDLE EAST & AFRICA

8.1 Middle East & Africa Bike LED Headlight by Country



- 8.1.1 Middle East & Africa Bike LED Headlight Sales by Country (2018-2023)
- 8.1.2 Middle East & Africa Bike LED Headlight Revenue by Country (2018-2023)
- 8.2 Middle East & Africa Bike LED Headlight Sales by Type
- 8.3 Middle East & Africa Bike LED Headlight Sales by Application
- 8.4 Egypt
- 8.5 South Africa
- 8.6 Israel
- 8.7 Turkey
- 8.8 GCC Countries

9 MARKET DRIVERS, CHALLENGES AND TRENDS

- 9.1 Market Drivers & Growth Opportunities
- 9.2 Market Challenges & Risks
- 9.3 Industry Trends

10 MANUFACTURING COST STRUCTURE ANALYSIS

- 10.1 Raw Material and Suppliers
- 10.2 Manufacturing Cost Structure Analysis of Bike LED Headlight
- 10.3 Manufacturing Process Analysis of Bike LED Headlight
- 10.4 Industry Chain Structure of Bike LED Headlight

11 MARKETING, DISTRIBUTORS AND CUSTOMER

- 11.1 Sales Channel
 - 11.1.1 Direct Channels
 - 11.1.2 Indirect Channels
- 11.2 Bike LED Headlight Distributors
- 11.3 Bike LED Headlight Customer

12 WORLD FORECAST REVIEW FOR BIKE LED HEADLIGHT BY GEOGRAPHIC REGION

- 12.1 Global Bike LED Headlight Market Size Forecast by Region
 - 12.1.1 Global Bike LED Headlight Forecast by Region (2024-2029)
 - 12.1.2 Global Bike LED Headlight Annual Revenue Forecast by Region (2024-2029)
- 12.2 Americas Forecast by Country
- 12.3 APAC Forecast by Region



- 12.4 Europe Forecast by Country
- 12.5 Middle East & Africa Forecast by Country
- 12.6 Global Bike LED Headlight Forecast by Type
- 12.7 Global Bike LED Headlight Forecast by Application

13 KEY PLAYERS ANALYSIS

- 13.1 Princeton Tec
 - 13.1.1 Princeton Tec Company Information
 - 13.1.2 Princeton Tec Bike LED Headlight Product Portfolios and Specifications
- 13.1.3 Princeton Tec Bike LED Headlight Sales, Revenue, Price and Gross Margin (2018-2023)
 - 13.1.4 Princeton Tec Main Business Overview
 - 13.1.5 Princeton Tec Latest Developments
- 13.2 Osram
 - 13.2.1 Osram Company Information
 - 13.2.2 Osram Bike LED Headlight Product Portfolios and Specifications
- 13.2.3 Osram Bike LED Headlight Sales, Revenue, Price and Gross Margin (2018-2023)
 - 13.2.4 Osram Main Business Overview
 - 13.2.5 Osram Latest Developments
- 13.3 OTOROYS
 - 13.3.1 OTOROYS Company Information
 - 13.3.2 OTOROYS Bike LED Headlight Product Portfolios and Specifications
- 13.3.3 OTOROYS Bike LED Headlight Sales, Revenue, Price and Gross Margin (2018-2023)
 - 13.3.4 OTOROYS Main Business Overview
 - 13.3.5 OTOROYS Latest Developments
- 13.4 Halfords
 - 13.4.1 Halfords Company Information
 - 13.4.2 Halfords Bike LED Headlight Product Portfolios and Specifications
- 13.4.3 Halfords Bike LED Headlight Sales, Revenue, Price and Gross Margin (2018-2023)
 - 13.4.4 Halfords Main Business Overview
 - 13.4.5 Halfords Latest Developments
- 13.5 Blackburn Dayblazer
 - 13.5.1 Blackburn Dayblazer Company Information
 - 13.5.2 Blackburn Dayblazer Bike LED Headlight Product Portfolios and Specifications
- 13.5.3 Blackburn Dayblazer Bike LED Headlight Sales, Revenue, Price and Gross



Margin (2018-2023)

- 13.5.4 Blackburn Dayblazer Main Business Overview
- 13.5.5 Blackburn Dayblazer Latest Developments
- 13.6 Cateye Ampp
 - 13.6.1 Cateye Ampp Company Information
 - 13.6.2 Cateye Ampp Bike LED Headlight Product Portfolios and Specifications
- 13.6.3 Cateye Ampp Bike LED Headlight Sales, Revenue, Price and Gross Margin (2018-2023)
 - 13.6.4 Cateye Ampp Main Business Overview
 - 13.6.5 Cateye Ampp Latest Developments
- 13.7 Knog
- 13.7.1 Knog Company Information
- 13.7.2 Knog Bike LED Headlight Product Portfolios and Specifications
- 13.7.3 Knog Bike LED Headlight Sales, Revenue, Price and Gross Margin (2018-2023)
 - 13.7.4 Knog Main Business Overview
 - 13.7.5 Knog Latest Developments
- 13.8 Lazyne
 - 13.8.1 Lazyne Company Information
 - 13.8.2 Lazyne Bike LED Headlight Product Portfolios and Specifications
- 13.8.3 Lazyne Bike LED Headlight Sales, Revenue, Price and Gross Margin (2018-2023)
 - 13.8.4 Lazyne Main Business Overview
 - 13.8.5 Lazyne Latest Developments
- 13.9 Moon Meteor
 - 13.9.1 Moon Meteor Company Information
 - 13.9.2 Moon Meteor Bike LED Headlight Product Portfolios and Specifications
- 13.9.3 Moon Meteor Bike LED Headlight Sales, Revenue, Price and Gross Margin (2018-2023)
 - 13.9.4 Moon Meteor Main Business Overview
 - 13.9.5 Moon Meteor Latest Developments
- 13.10 Magicshine
 - 13.10.1 Magicshine Company Information
 - 13.10.2 Magicshine Bike LED Headlight Product Portfolios and Specifications
- 13.10.3 Magicshine Bike LED Headlight Sales, Revenue, Price and Gross Margin (2018-2023)
 - 13.10.4 Magicshine Main Business Overview
 - 13.10.5 Magicshine Latest Developments
- 13.11 Ultimate Sports Engineering Ltd (Exposure)



- 13.11.1 Ultimate Sports Engineering Ltd (Exposure) Company Information
- 13.11.2 Ultimate Sports Engineering Ltd (Exposure) Bike LED Headlight Product Portfolios and Specifications
- 13.11.3 Ultimate Sports Engineering Ltd (Exposure) Bike LED Headlight Sales, Revenue, Price and Gross Margin (2018-2023)
- 13.11.4 Ultimate Sports Engineering Ltd (Exposure) Main Business Overview
- 13.11.5 Ultimate Sports Engineering Ltd (Exposure) Latest Developments
- 13.12 Gemini (Titan)
 - 13.12.1 Gemini (Titan) Company Information
 - 13.12.2 Gemini (Titan) Bike LED Headlight Product Portfolios and Specifications
- 13.12.3 Gemini (Titan) Bike LED Headlight Sales, Revenue, Price and Gross Margin (2018-2023)
 - 13.12.4 Gemini (Titan) Main Business Overview
- 13.12.5 Gemini (Titan) Latest Developments
- 13.13 Gloworm
 - 13.13.1 Gloworm Company Information
 - 13.13.2 Gloworm Bike LED Headlight Product Portfolios and Specifications
- 13.13.3 Gloworm Bike LED Headlight Sales, Revenue, Price and Gross Margin (2018-2023)
 - 13.13.4 Gloworm Main Business Overview
 - 13.13.5 Gloworm Latest Developments
- 13.14 Lifeline Pavo Motion
 - 13.14.1 Lifeline Pavo Motion Company Information
- 13.14.2 Lifeline Pavo Motion Bike LED Headlight Product Portfolios and Specifications
- 13.14.3 Lifeline Pavo Motion Bike LED Headlight Sales, Revenue, Price and Gross Margin (2018-2023)
 - 13.14.4 Lifeline Pavo Motion Main Business Overview
 - 13.14.5 Lifeline Pavo Motion Latest Developments
- 13.15 NiteRider
 - 13.15.1 NiteRider Company Information
 - 13.15.2 NiteRider Bike LED Headlight Product Portfolios and Specifications
- 13.15.3 NiteRider Bike LED Headlight Sales, Revenue, Price and Gross Margin (2018-2023)
 - 13.15.4 NiteRider Main Business Overview
 - 13.15.5 NiteRider Latest Developments
- 13.16 Hope Tech
 - 13.16.1 Hope Tech Company Information
 - 13.16.2 Hope Tech Bike LED Headlight Product Portfolios and Specifications
 - 13.16.3 Hope Tech Bike LED Headlight Sales, Revenue, Price and Gross Margin



(2018-2023)

- 13.16.4 Hope Tech Main Business Overview
- 13.16.5 Hope Tech Latest Developments
- 13.17 Light and Motion
- 13.17.1 Light and Motion Company Information
- 13.17.2 Light and Motion Bike LED Headlight Product Portfolios and Specifications
- 13.17.3 Light and Motion Bike LED Headlight Sales, Revenue, Price and Gross Margin (2018-2023)
 - 13.17.4 Light and Motion Main Business Overview
- 13.17.5 Light and Motion Latest Developments
- 13.18 Lumicycle
 - 13.18.1 Lumicycle Company Information
 - 13.18.2 Lumicycle Bike LED Headlight Product Portfolios and Specifications
- 13.18.3 Lumicycle Bike LED Headlight Sales, Revenue, Price and Gross Margin (2018-2023)
 - 13.18.4 Lumicycle Main Business Overview
 - 13.18.5 Lumicycle Latest Developments
- 13.19 Moon Sport Ltd.
 - 13.19.1 Moon Sport Ltd. Company Information
 - 13.19.2 Moon Sport Ltd. Bike LED Headlight Product Portfolios and Specifications
- 13.19.3 Moon Sport Ltd. Bike LED Headlight Sales, Revenue, Price and Gross Margin (2018-2023)
 - 13.19.4 Moon Sport Ltd. Main Business Overview
 - 13.19.5 Moon Sport Ltd. Latest Developments
- 13.20 Ravemen
 - 13.20.1 Ravemen Company Information
 - 13.20.2 Ravemen Bike LED Headlight Product Portfolios and Specifications
- 13.20.3 Ravemen Bike LED Headlight Sales, Revenue, Price and Gross Margin (2018-2023)
 - 13.20.4 Ravemen Main Business Overview
 - 13.20.5 Ravemen Latest Developments

14 RESEARCH FINDINGS AND CONCLUSION



List Of Tables

LIST OF TABLES

- Table 1. Bike LED Headlight Annual Sales CAGR by Geographic Region (2018, 2022 &
- 2029) & (\$ millions)
- Table 2. Bike LED Headlight Annual Sales CAGR by Country/Region (2018, 2022 &
- 2029) & (\$ millions)
- Table 3. Major Players of Below 500 lm
- Table 4. Major Players of 500~1000 Im
- Table 5. Major Players of Above 1000 lm
- Table 6. Global Bike LED Headlight Sales by Type (2018-2023) & (K Units)
- Table 7. Global Bike LED Headlight Sales Market Share by Type (2018-2023)
- Table 8. Global Bike LED Headlight Revenue by Type (2018-2023) & (\$ million)
- Table 9. Global Bike LED Headlight Revenue Market Share by Type (2018-2023)
- Table 10. Global Bike LED Headlight Sale Price by Type (2018-2023) & (US\$/Unit)
- Table 11. Global Bike LED Headlight Sales by Application (2018-2023) & (K Units)
- Table 12. Global Bike LED Headlight Sales Market Share by Application (2018-2023)
- Table 13. Global Bike LED Headlight Revenue by Application (2018-2023)
- Table 14. Global Bike LED Headlight Revenue Market Share by Application (2018-2023)
- Table 15. Global Bike LED Headlight Sale Price by Application (2018-2023) & (US\$/Unit)
- Table 16. Global Bike LED Headlight Sales by Company (2018-2023) & (K Units)
- Table 17. Global Bike LED Headlight Sales Market Share by Company (2018-2023)
- Table 18. Global Bike LED Headlight Revenue by Company (2018-2023) (\$ Millions)
- Table 19. Global Bike LED Headlight Revenue Market Share by Company (2018-2023)
- Table 20. Global Bike LED Headlight Sale Price by Company (2018-2023) & (US\$/Unit)
- Table 21. Key Manufacturers Bike LED Headlight Producing Area Distribution and Sales Area
- Table 22. Players Bike LED Headlight Products Offered
- Table 23. Bike LED Headlight Concentration Ratio (CR3, CR5 and CR10) & (2018-2023)
- Table 24. New Products and Potential Entrants
- Table 25. Mergers & Acquisitions, Expansion
- Table 26. Global Bike LED Headlight Sales by Geographic Region (2018-2023) & (K Units)
- Table 27. Global Bike LED Headlight Sales Market Share Geographic Region (2018-2023)



- Table 28. Global Bike LED Headlight Revenue by Geographic Region (2018-2023) & (\$ millions)
- Table 29. Global Bike LED Headlight Revenue Market Share by Geographic Region (2018-2023)
- Table 30. Global Bike LED Headlight Sales by Country/Region (2018-2023) & (K Units)
- Table 31. Global Bike LED Headlight Sales Market Share by Country/Region (2018-2023)
- Table 32. Global Bike LED Headlight Revenue by Country/Region (2018-2023) & (\$ millions)
- Table 33. Global Bike LED Headlight Revenue Market Share by Country/Region (2018-2023)
- Table 34. Americas Bike LED Headlight Sales by Country (2018-2023) & (K Units)
- Table 35. Americas Bike LED Headlight Sales Market Share by Country (2018-2023)
- Table 36. Americas Bike LED Headlight Revenue by Country (2018-2023) & (\$ Millions)
- Table 37. Americas Bike LED Headlight Revenue Market Share by Country (2018-2023)
- Table 38. Americas Bike LED Headlight Sales by Type (2018-2023) & (K Units)
- Table 39. Americas Bike LED Headlight Sales by Application (2018-2023) & (K Units)
- Table 40. APAC Bike LED Headlight Sales by Region (2018-2023) & (K Units)
- Table 41. APAC Bike LED Headlight Sales Market Share by Region (2018-2023)
- Table 42. APAC Bike LED Headlight Revenue by Region (2018-2023) & (\$ Millions)
- Table 43. APAC Bike LED Headlight Revenue Market Share by Region (2018-2023)
- Table 44. APAC Bike LED Headlight Sales by Type (2018-2023) & (K Units)
- Table 45. APAC Bike LED Headlight Sales by Application (2018-2023) & (K Units)
- Table 46. Europe Bike LED Headlight Sales by Country (2018-2023) & (K Units)
- Table 47. Europe Bike LED Headlight Sales Market Share by Country (2018-2023)
- Table 48. Europe Bike LED Headlight Revenue by Country (2018-2023) & (\$ Millions)
- Table 49. Europe Bike LED Headlight Revenue Market Share by Country (2018-2023)
- Table 50. Europe Bike LED Headlight Sales by Type (2018-2023) & (K Units)
- Table 51. Europe Bike LED Headlight Sales by Application (2018-2023) & (K Units)
- Table 52. Middle East & Africa Bike LED Headlight Sales by Country (2018-2023) & (K Units)
- Table 53. Middle East & Africa Bike LED Headlight Sales Market Share by Country (2018-2023)
- Table 54. Middle East & Africa Bike LED Headlight Revenue by Country (2018-2023) & (\$ Millions)
- Table 55. Middle East & Africa Bike LED Headlight Revenue Market Share by Country (2018-2023)
- Table 56. Middle East & Africa Bike LED Headlight Sales by Type (2018-2023) & (K Units)



- Table 57. Middle East & Africa Bike LED Headlight Sales by Application (2018-2023) & (K Units)
- Table 58. Key Market Drivers & Growth Opportunities of Bike LED Headlight
- Table 59. Key Market Challenges & Risks of Bike LED Headlight
- Table 60. Key Industry Trends of Bike LED Headlight
- Table 61. Bike LED Headlight Raw Material
- Table 62. Key Suppliers of Raw Materials
- Table 63. Bike LED Headlight Distributors List
- Table 64. Bike LED Headlight Customer List
- Table 65. Global Bike LED Headlight Sales Forecast by Region (2024-2029) & (K Units)
- Table 66. Global Bike LED Headlight Revenue Forecast by Region (2024-2029) & (\$ millions)
- Table 67. Americas Bike LED Headlight Sales Forecast by Country (2024-2029) & (K Units)
- Table 68. Americas Bike LED Headlight Revenue Forecast by Country (2024-2029) & (\$ millions)
- Table 69. APAC Bike LED Headlight Sales Forecast by Region (2024-2029) & (K Units)
- Table 70. APAC Bike LED Headlight Revenue Forecast by Region (2024-2029) & (\$ millions)
- Table 71. Europe Bike LED Headlight Sales Forecast by Country (2024-2029) & (K Units)
- Table 72. Europe Bike LED Headlight Revenue Forecast by Country (2024-2029) & (\$ millions)
- Table 73. Middle East & Africa Bike LED Headlight Sales Forecast by Country (2024-2029) & (K Units)
- Table 74. Middle East & Africa Bike LED Headlight Revenue Forecast by Country (2024-2029) & (\$ millions)
- Table 75. Global Bike LED Headlight Sales Forecast by Type (2024-2029) & (K Units)
- Table 76. Global Bike LED Headlight Revenue Forecast by Type (2024-2029) & (\$ Millions)
- Table 77. Global Bike LED Headlight Sales Forecast by Application (2024-2029) & (K Units)
- Table 78. Global Bike LED Headlight Revenue Forecast by Application (2024-2029) & (\$ Millions)
- Table 79. Princeton Tec Basic Information, Bike LED Headlight Manufacturing Base, Sales Area and Its Competitors
- Table 80. Princeton Tec Bike LED Headlight Product Portfolios and Specifications
- Table 81. Princeton Tec Bike LED Headlight Sales (K Units), Revenue (\$ Million), Price (US\$/Unit) and Gross Margin (2018-2023)



Table 82. Princeton Tec Main Business

Table 83. Princeton Tec Latest Developments

Table 84. Osram Basic Information, Bike LED Headlight Manufacturing Base, Sales

Area and Its Competitors

Table 85. Osram Bike LED Headlight Product Portfolios and Specifications

Table 86. Osram Bike LED Headlight Sales (K Units), Revenue (\$ Million), Price

(US\$/Unit) and Gross Margin (2018-2023)

Table 87. Osram Main Business

Table 88. Osram Latest Developments

Table 89. OTOROYS Basic Information, Bike LED Headlight Manufacturing Base, Sales

Area and Its Competitors

Table 90. OTOROYS Bike LED Headlight Product Portfolios and Specifications

Table 91. OTOROYS Bike LED Headlight Sales (K Units), Revenue (\$ Million), Price

(US\$/Unit) and Gross Margin (2018-2023)

Table 92. OTOROYS Main Business

Table 93. OTOROYS Latest Developments

Table 94. Halfords Basic Information, Bike LED Headlight Manufacturing Base, Sales

Area and Its Competitors

Table 95. Halfords Bike LED Headlight Product Portfolios and Specifications

Table 96. Halfords Bike LED Headlight Sales (K Units), Revenue (\$ Million), Price

(US\$/Unit) and Gross Margin (2018-2023)

Table 97. Halfords Main Business

Table 98. Halfords Latest Developments

Table 99. Blackburn Dayblazer Basic Information, Bike LED Headlight Manufacturing

Base, Sales Area and Its Competitors

Table 100. Blackburn Dayblazer Bike LED Headlight Product Portfolios and

Specifications

Table 101. Blackburn Dayblazer Bike LED Headlight Sales (K Units), Revenue (\$

Million), Price (US\$/Unit) and Gross Margin (2018-2023)

Table 102. Blackburn Dayblazer Main Business

Table 103. Blackburn Dayblazer Latest Developments

Table 104. Cateye Ampp Basic Information, Bike LED Headlight Manufacturing Base,

Sales Area and Its Competitors

Table 105. Cateye Ampp Bike LED Headlight Product Portfolios and Specifications

Table 106. Cateye Ampp Bike LED Headlight Sales (K Units), Revenue (\$ Million), Price

(US\$/Unit) and Gross Margin (2018-2023)

Table 107. Cateye Ampp Main Business

Table 108. Cateye Ampp Latest Developments

Table 109. Knog Basic Information, Bike LED Headlight Manufacturing Base, Sales



Area and Its Competitors

Table 110. Knog Bike LED Headlight Product Portfolios and Specifications

Table 111. Knog Bike LED Headlight Sales (K Units), Revenue (\$ Million), Price

(US\$/Unit) and Gross Margin (2018-2023)

Table 112. Knog Main Business

Table 113. Knog Latest Developments

Table 114. Lazyne Basic Information, Bike LED Headlight Manufacturing Base, Sales

Area and Its Competitors

Table 115. Lazyne Bike LED Headlight Product Portfolios and Specifications

Table 116. Lazyne Bike LED Headlight Sales (K Units), Revenue (\$ Million), Price

(US\$/Unit) and Gross Margin (2018-2023)

Table 117. Lazyne Main Business

Table 118. Lazyne Latest Developments

Table 119. Moon Meteor Basic Information, Bike LED Headlight Manufacturing Base,

Sales Area and Its Competitors

Table 120. Moon Meteor Bike LED Headlight Product Portfolios and Specifications

Table 121. Moon Meteor Bike LED Headlight Sales (K Units), Revenue (\$ Million), Price

(US\$/Unit) and Gross Margin (2018-2023)

Table 122. Moon Meteor Main Business

Table 123. Moon Meteor Latest Developments

Table 124. Magicshine Basic Information, Bike LED Headlight Manufacturing Base,

Sales Area and Its Competitors

Table 125. Magicshine Bike LED Headlight Product Portfolios and Specifications

Table 126. Magicshine Bike LED Headlight Sales (K Units), Revenue (\$ Million), Price

(US\$/Unit) and Gross Margin (2018-2023)

Table 127. Magicshine Main Business

Table 128. Magicshine Latest Developments

Table 129. Ultimate Sports Engineering Ltd (Exposure) Basic Information, Bike LED

Headlight Manufacturing Base, Sales Area and Its Competitors

Table 130. Ultimate Sports Engineering Ltd (Exposure) Bike LED Headlight Product

Portfolios and Specifications

Table 131. Ultimate Sports Engineering Ltd (Exposure) Bike LED Headlight Sales (K

Units), Revenue (\$ Million), Price (US\$/Unit) and Gross Margin (2018-2023)

Table 132. Ultimate Sports Engineering Ltd (Exposure) Main Business

Table 133. Ultimate Sports Engineering Ltd (Exposure) Latest Developments

Table 134. Gemini (Titan) Basic Information, Bike LED Headlight Manufacturing Base,

Sales Area and Its Competitors

Table 135. Gemini (Titan) Bike LED Headlight Product Portfolios and Specifications

Table 136. Gemini (Titan) Bike LED Headlight Sales (K Units), Revenue (\$ Million),



Price (US\$/Unit) and Gross Margin (2018-2023)

Table 137. Gemini (Titan) Main Business

Table 138. Gemini (Titan) Latest Developments

Table 139. Gloworm Basic Information, Bike LED Headlight Manufacturing Base, Sales Area and Its Competitors

Table 140. Gloworm Bike LED Headlight Product Portfolios and Specifications

Table 141. Gloworm Bike LED Headlight Sales (K Units), Revenue (\$ Million), Price

(US\$/Unit) and Gross Margin (2018-2023)

Table 142. Gloworm Main Business

Table 143. Gloworm Latest Developments

Table 144. Lifeline Pavo Motion Basic Information, Bike LED Headlight Manufacturing

Base, Sales Area and Its Competitors

Table 145. Lifeline Pavo Motion Bike LED Headlight Product Portfolios and Specifications

Table 146. Lifeline Pavo Motion Bike LED Headlight Sales (K Units), Revenue (\$

Million), Price (US\$/Unit) and Gross Margin (2018-2023)

Table 147. Lifeline Pavo Motion Main Business

Table 148. Lifeline Pavo Motion Latest Developments

Table 149. NiteRider Basic Information, Bike LED Headlight Manufacturing Base, Sales Area and Its Competitors

Table 150. NiteRider Bike LED Headlight Product Portfolios and Specifications

Table 151. NiteRider Bike LED Headlight Sales (K Units), Revenue (\$ Million), Price

(US\$/Unit) and Gross Margin (2018-2023)

Table 152. NiteRider Main Business

Table 153. NiteRider Latest Developments

Table 154. Hope Tech Basic Information, Bike LED Headlight Manufacturing Base,

Sales Area and Its Competitors

Table 155. Hope Tech Bike LED Headlight Product Portfolios and Specifications

Table 156. Hope Tech Bike LED Headlight Sales (K Units), Revenue (\$ Million), Price

(US\$/Unit) and Gross Margin (2018-2023)

Table 157. Hope Tech Main Business

Table 158. Hope Tech Latest Developments

Table 159. Light and Motion Basic Information, Bike LED Headlight Manufacturing

Base, Sales Area and Its Competitors

Table 160. Light and Motion Bike LED Headlight Product Portfolios and Specifications

Table 161. Light and Motion Bike LED Headlight Sales (K Units), Revenue (\$ Million),

Price (US\$/Unit) and Gross Margin (2018-2023)

Table 162. Light and Motion Main Business

Table 163. Light and Motion Latest Developments



Table 164. Lumicycle Basic Information, Bike LED Headlight Manufacturing Base, Sales Area and Its Competitors

Table 165. Lumicycle Bike LED Headlight Product Portfolios and Specifications

Table 166. Lumicycle Bike LED Headlight Sales (K Units), Revenue (\$ Million), Price (US\$/Unit) and Gross Margin (2018-2023)

Table 167. Lumicycle Main Business

Table 168. Lumicycle Latest Developments

Table 169. Moon Sport Ltd. Basic Information, Bike LED Headlight Manufacturing Base, Sales Area and Its Competitors

Table 170. Moon Sport Ltd. Bike LED Headlight Product Portfolios and Specifications

Table 171. Moon Sport Ltd. Bike LED Headlight Sales (K Units), Revenue (\$ Million),

Price (US\$/Unit) and Gross Margin (2018-2023)

Table 172. Moon Sport Ltd. Main Business

Table 173. Moon Sport Ltd. Latest Developments

Table 174. Ravemen Basic Information, Bike LED Headlight Manufacturing Base, Sales Area and Its Competitors

Table 175. Ravemen Bike LED Headlight Product Portfolios and Specifications

Table 176. Ravemen Bike LED Headlight Sales (K Units), Revenue (\$ Million), Price (US\$/Unit) and Gross Margin (2018-2023)

Table 177. Ravemen Main Business

Table 178. Ravemen Latest Developments



List Of Figures

LIST OF FIGURES

- Figure 1. Picture of Bike LED Headlight
- Figure 2. Bike LED Headlight Report Years Considered
- Figure 3. Research Objectives
- Figure 4. Research Methodology
- Figure 5. Research Process and Data Source
- Figure 6. Global Bike LED Headlight Sales Growth Rate 2018-2029 (K Units)
- Figure 7. Global Bike LED Headlight Revenue Growth Rate 2018-2029 (\$ Millions)
- Figure 8. Bike LED Headlight Sales by Region (2018, 2022 & 2029) & (\$ Millions)
- Figure 9. Product Picture of Below 500 Im
- Figure 10. Product Picture of 500~1000 Im
- Figure 11. Product Picture of Above 1000 Im
- Figure 12. Global Bike LED Headlight Sales Market Share by Type in 2022
- Figure 13. Global Bike LED Headlight Revenue Market Share by Type (2018-2023)
- Figure 14. Bike LED Headlight Consumed in Road Bike
- Figure 15. Global Bike LED Headlight Market: Road Bike (2018-2023) & (K Units)
- Figure 16. Bike LED Headlight Consumed in Mountain Bike
- Figure 17. Global Bike LED Headlight Market: Mountain Bike (2018-2023) & (K Units)
- Figure 18. Bike LED Headlight Consumed in City Recreational Vehicle
- Figure 19. Global Bike LED Headlight Market: City Recreational Vehicle (2018-2023) & (K Units)
- Figure 20. Bike LED Headlight Consumed in Station Wagon
- Figure 21. Global Bike LED Headlight Market: Station Wagon (2018-2023) & (K Units)
- Figure 22. Bike LED Headlight Consumed in Other
- Figure 23. Global Bike LED Headlight Market: Other (2018-2023) & (K Units)
- Figure 24. Global Bike LED Headlight Sales Market Share by Application (2022)
- Figure 25. Global Bike LED Headlight Revenue Market Share by Application in 2022
- Figure 26. Bike LED Headlight Sales Market by Company in 2022 (K Units)
- Figure 27. Global Bike LED Headlight Sales Market Share by Company in 2022
- Figure 28. Bike LED Headlight Revenue Market by Company in 2022 (\$ Million)
- Figure 29. Global Bike LED Headlight Revenue Market Share by Company in 2022
- Figure 30. Global Bike LED Headlight Sales Market Share by Geographic Region (2018-2023)
- Figure 31. Global Bike LED Headlight Revenue Market Share by Geographic Region in 2022
- Figure 32. Americas Bike LED Headlight Sales 2018-2023 (K Units)



- Figure 33. Americas Bike LED Headlight Revenue 2018-2023 (\$ Millions)
- Figure 34. APAC Bike LED Headlight Sales 2018-2023 (K Units)
- Figure 35. APAC Bike LED Headlight Revenue 2018-2023 (\$ Millions)
- Figure 36. Europe Bike LED Headlight Sales 2018-2023 (K Units)
- Figure 37. Europe Bike LED Headlight Revenue 2018-2023 (\$ Millions)
- Figure 38. Middle East & Africa Bike LED Headlight Sales 2018-2023 (K Units)
- Figure 39. Middle East & Africa Bike LED Headlight Revenue 2018-2023 (\$ Millions)
- Figure 40. Americas Bike LED Headlight Sales Market Share by Country in 2022
- Figure 41. Americas Bike LED Headlight Revenue Market Share by Country in 2022
- Figure 42. Americas Bike LED Headlight Sales Market Share by Type (2018-2023)
- Figure 43. Americas Bike LED Headlight Sales Market Share by Application (2018-2023)
- Figure 44. United States Bike LED Headlight Revenue Growth 2018-2023 (\$ Millions)
- Figure 45. Canada Bike LED Headlight Revenue Growth 2018-2023 (\$ Millions)
- Figure 46. Mexico Bike LED Headlight Revenue Growth 2018-2023 (\$ Millions)
- Figure 47. Brazil Bike LED Headlight Revenue Growth 2018-2023 (\$ Millions)
- Figure 48. APAC Bike LED Headlight Sales Market Share by Region in 2022
- Figure 49. APAC Bike LED Headlight Revenue Market Share by Regions in 2022
- Figure 50. APAC Bike LED Headlight Sales Market Share by Type (2018-2023)
- Figure 51. APAC Bike LED Headlight Sales Market Share by Application (2018-2023)
- Figure 52. China Bike LED Headlight Revenue Growth 2018-2023 (\$ Millions)
- Figure 53. Japan Bike LED Headlight Revenue Growth 2018-2023 (\$ Millions)
- Figure 54. South Korea Bike LED Headlight Revenue Growth 2018-2023 (\$ Millions)
- Figure 55. Southeast Asia Bike LED Headlight Revenue Growth 2018-2023 (\$ Millions)
- Figure 56. India Bike LED Headlight Revenue Growth 2018-2023 (\$ Millions)
- Figure 57. Australia Bike LED Headlight Revenue Growth 2018-2023 (\$ Millions)
- Figure 58. China Taiwan Bike LED Headlight Revenue Growth 2018-2023 (\$ Millions)
- Figure 59. Europe Bike LED Headlight Sales Market Share by Country in 2022
- Figure 60. Europe Bike LED Headlight Revenue Market Share by Country in 2022
- Figure 61. Europe Bike LED Headlight Sales Market Share by Type (2018-2023)
- Figure 62. Europe Bike LED Headlight Sales Market Share by Application (2018-2023)
- Figure 63. Germany Bike LED Headlight Revenue Growth 2018-2023 (\$ Millions)
- Figure 64. France Bike LED Headlight Revenue Growth 2018-2023 (\$ Millions)
- Figure 65. UK Bike LED Headlight Revenue Growth 2018-2023 (\$ Millions)
- Figure 66. Italy Bike LED Headlight Revenue Growth 2018-2023 (\$ Millions)
- Figure 67. Russia Bike LED Headlight Revenue Growth 2018-2023 (\$ Millions)
- Figure 68. Middle East & Africa Bike LED Headlight Sales Market Share by Country in 2022
- Figure 69. Middle East & Africa Bike LED Headlight Revenue Market Share by Country



in 2022

Figure 70. Middle East & Africa Bike LED Headlight Sales Market Share by Type (2018-2023)

Figure 71. Middle East & Africa Bike LED Headlight Sales Market Share by Application (2018-2023)

Figure 72. Egypt Bike LED Headlight Revenue Growth 2018-2023 (\$ Millions)

Figure 73. South Africa Bike LED Headlight Revenue Growth 2018-2023 (\$ Millions)

Figure 74. Israel Bike LED Headlight Revenue Growth 2018-2023 (\$ Millions)

Figure 75. Turkey Bike LED Headlight Revenue Growth 2018-2023 (\$ Millions)

Figure 76. GCC Country Bike LED Headlight Revenue Growth 2018-2023 (\$ Millions)

Figure 77. Manufacturing Cost Structure Analysis of Bike LED Headlight in 2022

Figure 78. Manufacturing Process Analysis of Bike LED Headlight

Figure 79. Industry Chain Structure of Bike LED Headlight

Figure 80. Channels of Distribution

Figure 81. Global Bike LED Headlight Sales Market Forecast by Region (2024-2029)

Figure 82. Global Bike LED Headlight Revenue Market Share Forecast by Region (2024-2029)

Figure 83. Global Bike LED Headlight Sales Market Share Forecast by Type (2024-2029)

Figure 84. Global Bike LED Headlight Revenue Market Share Forecast by Type (2024-2029)

Figure 85. Global Bike LED Headlight Sales Market Share Forecast by Application (2024-2029)

Figure 86. Global Bike LED Headlight Revenue Market Share Forecast by Application (2024-2029)



I would like to order

Product name: Global Bike LED Headlight Market Growth 2023-2029

Product link: https://marketpublishers.com/r/G30EFB8BB3AFEN.html

Price: US\$ 3,660.00 (Single User License / Electronic Delivery)

If you want to order Corporate License or Hard Copy, please, contact our Customer

Service:

info@marketpublishers.com

Payment

To pay by Credit Card (Visa, MasterCard, American Express, PayPal), please, click button on product page https://marketpublishers.com/r/G30EFB8BB3AFEN.html