

Global Bifuel injectors Market Growth 2023-2029

https://marketpublishers.com/r/G707E232C71EEN.html

Date: December 2023

Pages: 154

Price: US\$ 3,660.00 (Single User License)

ID: G707E232C71EEN

Abstracts

The report requires updating with new data and is sent in 48 hours after order is placed.

According to our LPI (LP Information) latest study, the global Bifuel injectors market size was valued at US\$ million in 2022. With growing demand in downstream market, the Bifuel injectors is forecast to a readjusted size of US\$ million by 2029 with a CAGR of % during review period.

The research report highlights the growth potential of the global Bifuel injectors market. Bifuel injectors are expected to show stable growth in the future market. However, product differentiation, reducing costs, and supply chain optimization remain crucial for the widespread adoption of Bifuel injectors. Market players need to invest in research and development, forge strategic partnerships, and align their offerings with evolving consumer preferences to capitalize on the immense opportunities presented by the Bifuel injectors market.

Bifuel injectors are a type of fuel injection system used in internal combustion engines, particularly in engines that can run on two different types of fuel.

Key Features:

The report on Bifuel injectors market reflects various aspects and provide valuable insights into the industry.

Market Size and Growth: The research report provide an overview of the current size and growth of the Bifuel injectors market. It may include historical data, market segmentation by Type (e.g., Port Type, Direct Injection Type), and regional breakdowns.



Market Drivers and Challenges: The report can identify and analyse the factors driving the growth of the Bifuel injectors market, such as government regulations, environmental concerns, technological advancements, and changing consumer preferences. It can also highlight the challenges faced by the industry, including infrastructure limitations, range anxiety, and high upfront costs.

Competitive Landscape: The research report provides analysis of the competitive landscape within the Bifuel injectors market. It includes profiles of key players, their market share, strategies, and product offerings. The report can also highlight emerging players and their potential impact on the market.

Technological Developments: The research report can delve into the latest technological developments in the Bifuel injectors industry. This include advancements in Bifuel injectors technology, Bifuel injectors new entrants, Bifuel injectors new investment, and other innovations that are shaping the future of Bifuel injectors.

Downstream Procumbent Preference: The report can shed light on customer procumbent behaviour and adoption trends in the Bifuel injectors market. It includes factors influencing customer 'purchasing decisions, preferences for Bifuel injectors product.

Government Policies and Incentives: The research report analyse the impact of government policies and incentives on the Bifuel injectors market. This may include an assessment of regulatory frameworks, subsidies, tax incentives, and other measures aimed at promoting Bifuel injectors market. The report also evaluates the effectiveness of these policies in driving market growth.

Environmental Impact and Sustainability: The research report assess the environmental impact and sustainability aspects of the Bifuel injectors market.

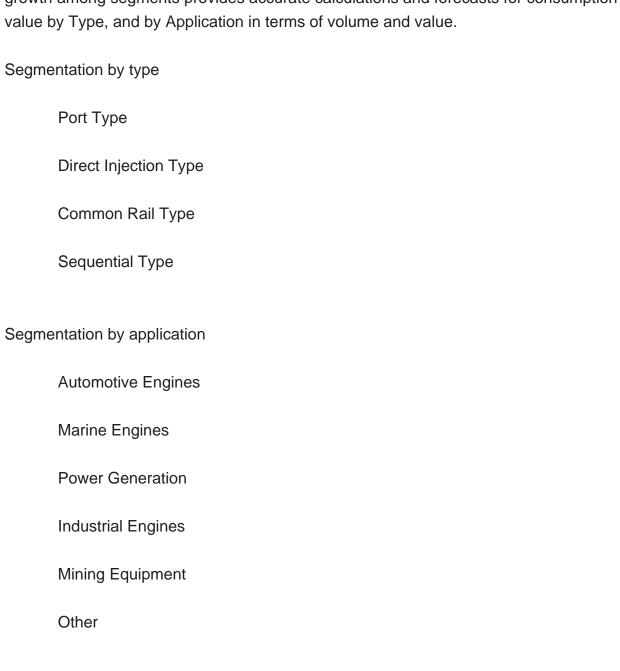
Market Forecasts and Future Outlook: Based on the analysis conducted, the research report provide market forecasts and outlook for the Bifuel injectors industry. This includes projections of market size, growth rates, regional trends, and predictions on technological advancements and policy developments.

Recommendations and Opportunities: The report conclude with recommendations for industry stakeholders, policymakers, and investors. It highlights potential opportunities for market players to capitalize on emerging trends, overcome challenges, and contribute to the growth and development of the Bifuel injectors market.



Market Segmentation:

Bifuel injectors market is split by Type and by Application. For the period 2018-2029, the growth among segments provides accurate calculations and forecasts for consumption value by Type, and by Application in terms of volume and value.



This report also splits the market by region:

Americas

United States



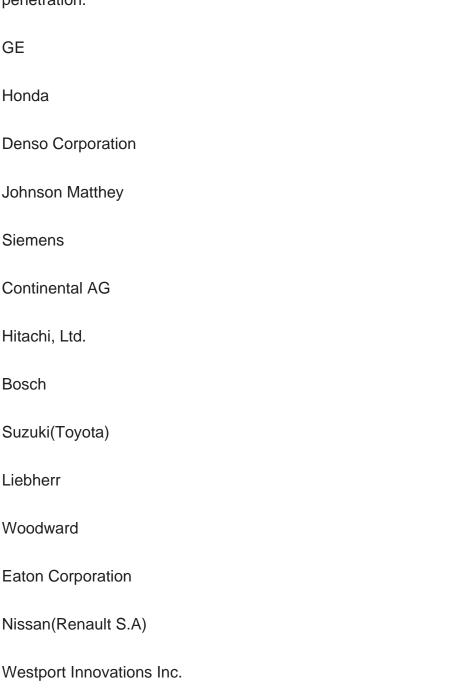
	Canada	
	Mexico	
	Brazil	
APAC		
	China	
	Japan	
	Korea	
	Southeast Asia	
	India	
	Australia	
Europe		
	Germany	
	France	
	UK	
	Italy	
	Russia	
Middle East & Africa		
	Egypt	
	South Africa	

Israel



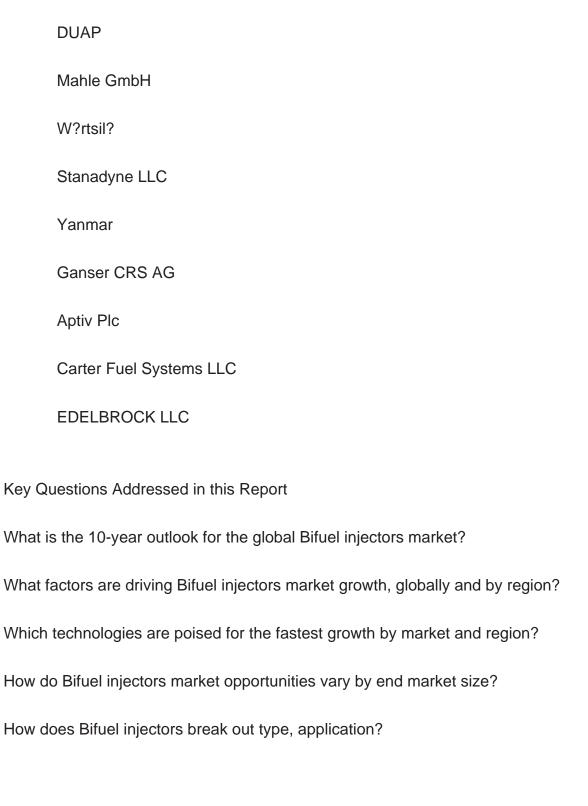
Turkey
GCC Countries

The below companies that are profiled have been selected based on inputs gathered from primary experts and analyzing the company's coverage, product portfolio, its market penetration.



Heinzmann GmbH & Co. KG







Contents

1 SCOPE OF THE REPORT

- 1.1 Market Introduction
- 1.2 Years Considered
- 1.3 Research Objectives
- 1.4 Market Research Methodology
- 1.5 Research Process and Data Source
- 1.6 Economic Indicators
- 1.7 Currency Considered
- 1.8 Market Estimation Caveats

2 EXECUTIVE SUMMARY

- 2.1 World Market Overview
 - 2.1.1 Global Bifuel injectors Annual Sales 2018-2029
- 2.1.2 World Current & Future Analysis for Bifuel injectors by Geographic Region, 2018, 2022 & 2029
- 2.1.3 World Current & Future Analysis for Bifuel injectors by Country/Region, 2018, 2022 & 2029
- 2.2 Bifuel injectors Segment by Type
 - 2.2.1 Port Type
 - 2.2.2 Direct Injection Type
 - 2.2.3 Common Rail Type
 - 2.2.4 Sequential Type
- 2.3 Bifuel injectors Sales by Type
 - 2.3.1 Global Bifuel injectors Sales Market Share by Type (2018-2023)
 - 2.3.2 Global Bifuel injectors Revenue and Market Share by Type (2018-2023)
 - 2.3.3 Global Bifuel injectors Sale Price by Type (2018-2023)
- 2.4 Bifuel injectors Segment by Application
 - 2.4.1 Automotive Engines
 - 2.4.2 Marine Engines
 - 2.4.3 Power Generation
 - 2.4.4 Industrial Engines
 - 2.4.5 Mining Equipment
 - 2.4.6 Other
- 2.5 Bifuel injectors Sales by Application
 - 2.5.1 Global Bifuel injectors Sale Market Share by Application (2018-2023)



- 2.5.2 Global Bifuel injectors Revenue and Market Share by Application (2018-2023)
- 2.5.3 Global Bifuel injectors Sale Price by Application (2018-2023)

3 GLOBAL BIFUEL INJECTORS BY COMPANY

- 3.1 Global Bifuel injectors Breakdown Data by Company
 - 3.1.1 Global Bifuel injectors Annual Sales by Company (2018-2023)
 - 3.1.2 Global Bifuel injectors Sales Market Share by Company (2018-2023)
- 3.2 Global Bifuel injectors Annual Revenue by Company (2018-2023)
 - 3.2.1 Global Bifuel injectors Revenue by Company (2018-2023)
 - 3.2.2 Global Bifuel injectors Revenue Market Share by Company (2018-2023)
- 3.3 Global Bifuel injectors Sale Price by Company
- 3.4 Key Manufacturers Bifuel injectors Producing Area Distribution, Sales Area, Product Type
 - 3.4.1 Key Manufacturers Bifuel injectors Product Location Distribution
 - 3.4.2 Players Bifuel injectors Products Offered
- 3.5 Market Concentration Rate Analysis
 - 3.5.1 Competition Landscape Analysis
 - 3.5.2 Concentration Ratio (CR3, CR5 and CR10) & (2018-2023)
- 3.6 New Products and Potential Entrants
- 3.7 Mergers & Acquisitions, Expansion

4 WORLD HISTORIC REVIEW FOR BIFUEL INJECTORS BY GEOGRAPHIC REGION

- 4.1 World Historic Bifuel injectors Market Size by Geographic Region (2018-2023)
 - 4.1.1 Global Bifuel injectors Annual Sales by Geographic Region (2018-2023)
 - 4.1.2 Global Bifuel injectors Annual Revenue by Geographic Region (2018-2023)
- 4.2 World Historic Bifuel injectors Market Size by Country/Region (2018-2023)
 - 4.2.1 Global Bifuel injectors Annual Sales by Country/Region (2018-2023)
- 4.2.2 Global Bifuel injectors Annual Revenue by Country/Region (2018-2023)
- 4.3 Americas Bifuel injectors Sales Growth
- 4.4 APAC Bifuel injectors Sales Growth
- 4.5 Europe Bifuel injectors Sales Growth
- 4.6 Middle East & Africa Bifuel injectors Sales Growth

5 AMERICAS

5.1 Americas Bifuel injectors Sales by Country



- 5.1.1 Americas Bifuel injectors Sales by Country (2018-2023)
- 5.1.2 Americas Bifuel injectors Revenue by Country (2018-2023)
- 5.2 Americas Bifuel injectors Sales by Type
- 5.3 Americas Bifuel injectors Sales by Application
- 5.4 United States
- 5.5 Canada
- 5.6 Mexico
- 5.7 Brazil

6 APAC

- 6.1 APAC Bifuel injectors Sales by Region
 - 6.1.1 APAC Bifuel injectors Sales by Region (2018-2023)
 - 6.1.2 APAC Bifuel injectors Revenue by Region (2018-2023)
- 6.2 APAC Bifuel injectors Sales by Type
- 6.3 APAC Bifuel injectors Sales by Application
- 6.4 China
- 6.5 Japan
- 6.6 South Korea
- 6.7 Southeast Asia
- 6.8 India
- 6.9 Australia
- 6.10 China Taiwan

7 EUROPE

- 7.1 Europe Bifuel injectors by Country
 - 7.1.1 Europe Bifuel injectors Sales by Country (2018-2023)
 - 7.1.2 Europe Bifuel injectors Revenue by Country (2018-2023)
- 7.2 Europe Bifuel injectors Sales by Type
- 7.3 Europe Bifuel injectors Sales by Application
- 7.4 Germany
- 7.5 France
- 7.6 UK
- 7.7 Italy
- 7.8 Russia

8 MIDDLE EAST & AFRICA



- 8.1 Middle East & Africa Bifuel injectors by Country
 - 8.1.1 Middle East & Africa Bifuel injectors Sales by Country (2018-2023)
 - 8.1.2 Middle East & Africa Bifuel injectors Revenue by Country (2018-2023)
- 8.2 Middle East & Africa Bifuel injectors Sales by Type
- 8.3 Middle East & Africa Bifuel injectors Sales by Application
- 8.4 Egypt
- 8.5 South Africa
- 8.6 Israel
- 8.7 Turkey
- 8.8 GCC Countries

9 MARKET DRIVERS, CHALLENGES AND TRENDS

- 9.1 Market Drivers & Growth Opportunities
- 9.2 Market Challenges & Risks
- 9.3 Industry Trends

10 MANUFACTURING COST STRUCTURE ANALYSIS

- 10.1 Raw Material and Suppliers
- 10.2 Manufacturing Cost Structure Analysis of Bifuel injectors
- 10.3 Manufacturing Process Analysis of Bifuel injectors
- 10.4 Industry Chain Structure of Bifuel injectors

11 MARKETING, DISTRIBUTORS AND CUSTOMER

- 11.1 Sales Channel
 - 11.1.1 Direct Channels
 - 11.1.2 Indirect Channels
- 11.2 Bifuel injectors Distributors
- 11.3 Bifuel injectors Customer

12 WORLD FORECAST REVIEW FOR BIFUEL INJECTORS BY GEOGRAPHIC REGION

- 12.1 Global Bifuel injectors Market Size Forecast by Region
 - 12.1.1 Global Bifuel injectors Forecast by Region (2024-2029)
- 12.1.2 Global Bifuel injectors Annual Revenue Forecast by Region (2024-2029)
- 12.2 Americas Forecast by Country



- 12.3 APAC Forecast by Region
- 12.4 Europe Forecast by Country
- 12.5 Middle East & Africa Forecast by Country
- 12.6 Global Bifuel injectors Forecast by Type
- 12.7 Global Bifuel injectors Forecast by Application

13 KEY PLAYERS ANALYSIS

- 13.1 GE
 - 13.1.1 GE Company Information
 - 13.1.2 GE Bifuel injectors Product Portfolios and Specifications
- 13.1.3 GE Bifuel injectors Sales, Revenue, Price and Gross Margin (2018-2023)
- 13.1.4 GE Main Business Overview
- 13.1.5 GE Latest Developments
- 13.2 Honda
 - 13.2.1 Honda Company Information
 - 13.2.2 Honda Bifuel injectors Product Portfolios and Specifications
 - 13.2.3 Honda Bifuel injectors Sales, Revenue, Price and Gross Margin (2018-2023)
 - 13.2.4 Honda Main Business Overview
 - 13.2.5 Honda Latest Developments
- 13.3 Denso Corporation
 - 13.3.1 Denso Corporation Company Information
 - 13.3.2 Denso Corporation Bifuel injectors Product Portfolios and Specifications
- 13.3.3 Denso Corporation Bifuel injectors Sales, Revenue, Price and Gross Margin (2018-2023)
 - 13.3.4 Denso Corporation Main Business Overview
 - 13.3.5 Denso Corporation Latest Developments
- 13.4 Johnson Matthey
- 13.4.1 Johnson Matthey Company Information
- 13.4.2 Johnson Matthey Bifuel injectors Product Portfolios and Specifications
- 13.4.3 Johnson Matthey Bifuel injectors Sales, Revenue, Price and Gross Margin (2018-2023)
 - 13.4.4 Johnson Matthey Main Business Overview
 - 13.4.5 Johnson Matthey Latest Developments
- 13.5 Siemens
 - 13.5.1 Siemens Company Information
 - 13.5.2 Siemens Bifuel injectors Product Portfolios and Specifications
 - 13.5.3 Siemens Bifuel injectors Sales, Revenue, Price and Gross Margin (2018-2023)
 - 13.5.4 Siemens Main Business Overview



- 13.5.5 Siemens Latest Developments
- 13.6 Continental AG
- 13.6.1 Continental AG Company Information
- 13.6.2 Continental AG Bifuel injectors Product Portfolios and Specifications
- 13.6.3 Continental AG Bifuel injectors Sales, Revenue, Price and Gross Margin (2018-2023)
 - 13.6.4 Continental AG Main Business Overview
 - 13.6.5 Continental AG Latest Developments
- 13.7 Hitachi, Ltd.
 - 13.7.1 Hitachi, Ltd. Company Information
 - 13.7.2 Hitachi, Ltd. Bifuel injectors Product Portfolios and Specifications
- 13.7.3 Hitachi, Ltd. Bifuel injectors Sales, Revenue, Price and Gross Margin (2018-2023)
 - 13.7.4 Hitachi, Ltd. Main Business Overview
 - 13.7.5 Hitachi, Ltd. Latest Developments
- 13.8 Bosch
 - 13.8.1 Bosch Company Information
 - 13.8.2 Bosch Bifuel injectors Product Portfolios and Specifications
 - 13.8.3 Bosch Bifuel injectors Sales, Revenue, Price and Gross Margin (2018-2023)
 - 13.8.4 Bosch Main Business Overview
 - 13.8.5 Bosch Latest Developments
- 13.9 Suzuki(Toyota)
 - 13.9.1 Suzuki(Toyota) Company Information
 - 13.9.2 Suzuki(Toyota) Bifuel injectors Product Portfolios and Specifications
- 13.9.3 Suzuki(Toyota) Bifuel injectors Sales, Revenue, Price and Gross Margin (2018-2023)
 - 13.9.4 Suzuki(Toyota) Main Business Overview
 - 13.9.5 Suzuki(Toyota) Latest Developments
- 13.10 Liebherr
 - 13.10.1 Liebherr Company Information
 - 13.10.2 Liebherr Bifuel injectors Product Portfolios and Specifications
 - 13.10.3 Liebherr Bifuel injectors Sales, Revenue, Price and Gross Margin (2018-2023)
 - 13.10.4 Liebherr Main Business Overview
 - 13.10.5 Liebherr Latest Developments
- 13.11 Woodward
 - 13.11.1 Woodward Company Information
 - 13.11.2 Woodward Bifuel injectors Product Portfolios and Specifications
- 13.11.3 Woodward Bifuel injectors Sales, Revenue, Price and Gross Margin (2018-2023)



- 13.11.4 Woodward Main Business Overview
- 13.11.5 Woodward Latest Developments
- 13.12 Eaton Corporation
 - 13.12.1 Eaton Corporation Company Information
 - 13.12.2 Eaton Corporation Bifuel injectors Product Portfolios and Specifications
- 13.12.3 Eaton Corporation Bifuel injectors Sales, Revenue, Price and Gross Margin (2018-2023)
 - 13.12.4 Eaton Corporation Main Business Overview
 - 13.12.5 Eaton Corporation Latest Developments
- 13.13 Nissan(Renault S.A)
 - 13.13.1 Nissan(Renault S.A) Company Information
 - 13.13.2 Nissan(Renault S.A) Bifuel injectors Product Portfolios and Specifications
- 13.13.3 Nissan(Renault S.A) Bifuel injectors Sales, Revenue, Price and Gross Margin (2018-2023)
 - 13.13.4 Nissan(Renault S.A) Main Business Overview
 - 13.13.5 Nissan(Renault S.A) Latest Developments
- 13.14 Westport Innovations Inc.
 - 13.14.1 Westport Innovations Inc. Company Information
 - 13.14.2 Westport Innovations Inc. Bifuel injectors Product Portfolios and Specifications
- 13.14.3 Westport Innovations Inc. Bifuel injectors Sales, Revenue, Price and Gross Margin (2018-2023)
 - 13.14.4 Westport Innovations Inc. Main Business Overview
 - 13.14.5 Westport Innovations Inc. Latest Developments
- 13.15 Heinzmann GmbH & Co. KG
 - 13.15.1 Heinzmann GmbH & Co. KG Company Information
- 13.15.2 Heinzmann GmbH & Co. KG Bifuel injectors Product Portfolios and Specifications
- 13.15.3 Heinzmann GmbH & Co. KG Bifuel injectors Sales, Revenue, Price and Gross Margin (2018-2023)
 - 13.15.4 Heinzmann GmbH & Co. KG Main Business Overview
 - 13.15.5 Heinzmann GmbH & Co. KG Latest Developments
- 13.16 DUAP
- 13.16.1 DUAP Company Information
- 13.16.2 DUAP Bifuel injectors Product Portfolios and Specifications
- 13.16.3 DUAP Bifuel injectors Sales, Revenue, Price and Gross Margin (2018-2023)
- 13.16.4 DUAP Main Business Overview
- 13.16.5 DUAP Latest Developments
- 13.17 Mahle GmbH
 - 13.17.1 Mahle GmbH Company Information



- 13.17.2 Mahle GmbH Bifuel injectors Product Portfolios and Specifications
- 13.17.3 Mahle GmbH Bifuel injectors Sales, Revenue, Price and Gross Margin (2018-2023)
 - 13.17.4 Mahle GmbH Main Business Overview
 - 13.17.5 Mahle GmbH Latest Developments
- 13.18 W?rtsil?
 - 13.18.1 W?rtsil? Company Information
 - 13.18.2 W?rtsil? Bifuel injectors Product Portfolios and Specifications
- 13.18.3 W?rtsil? Bifuel injectors Sales, Revenue, Price and Gross Margin (2018-2023)
- 13.18.4 W?rtsil? Main Business Overview
- 13.18.5 W?rtsil? Latest Developments
- 13.19 Stanadyne LLC
- 13.19.1 Stanadyne LLC Company Information
- 13.19.2 Stanadyne LLC Bifuel injectors Product Portfolios and Specifications
- 13.19.3 Stanadyne LLC Bifuel injectors Sales, Revenue, Price and Gross Margin (2018-2023)
 - 13.19.4 Stanadyne LLC Main Business Overview
 - 13.19.5 Stanadyne LLC Latest Developments
- 13.20 Yanmar
 - 13.20.1 Yanmar Company Information
 - 13.20.2 Yanmar Bifuel injectors Product Portfolios and Specifications
 - 13.20.3 Yanmar Bifuel injectors Sales, Revenue, Price and Gross Margin (2018-2023)
 - 13.20.4 Yanmar Main Business Overview
- 13.20.5 Yanmar Latest Developments
- 13.21 Ganser CRS AG
 - 13.21.1 Ganser CRS AG Company Information
 - 13.21.2 Ganser CRS AG Bifuel injectors Product Portfolios and Specifications
- 13.21.3 Ganser CRS AG Bifuel injectors Sales, Revenue, Price and Gross Margin (2018-2023)
- 13.21.4 Ganser CRS AG Main Business Overview
- 13.21.5 Ganser CRS AG Latest Developments
- 13.22 Aptiv Plc
 - 13.22.1 Aptiv Plc Company Information
 - 13.22.2 Aptiv Plc Bifuel injectors Product Portfolios and Specifications
 - 13.22.3 Aptiv Plc Bifuel injectors Sales, Revenue, Price and Gross Margin (2018-2023)
 - 13.22.4 Aptiv Plc Main Business Overview
 - 13.22.5 Aptiv Plc Latest Developments
- 13.23 Carter Fuel Systems LLC
- 13.23.1 Carter Fuel Systems LLC Company Information



- 13.23.2 Carter Fuel Systems LLC Bifuel injectors Product Portfolios and Specifications
- 13.23.3 Carter Fuel Systems LLC Bifuel injectors Sales, Revenue, Price and Gross Margin (2018-2023)
 - 13.23.4 Carter Fuel Systems LLC Main Business Overview
 - 13.23.5 Carter Fuel Systems LLC Latest Developments
- 13.24 EDELBROCK LLC
 - 13.24.1 EDELBROCK LLC Company Information
 - 13.24.2 EDELBROCK LLC Bifuel injectors Product Portfolios and Specifications
- 13.24.3 EDELBROCK LLC Bifuel injectors Sales, Revenue, Price and Gross Margin (2018-2023)
 - 13.24.4 EDELBROCK LLC Main Business Overview
 - 13.24.5 EDELBROCK LLC Latest Developments

14 RESEARCH FINDINGS AND CONCLUSION



List Of Tables

LIST OF TABLES

- Table 1. Bifuel injectors Annual Sales CAGR by Geographic Region (2018, 2022 &
- 2029) & (\$ millions)
- Table 2. Bifuel injectors Annual Sales CAGR by Country/Region (2018, 2022 & 2029) & (\$ millions)
- Table 3. Major Players of Port Type
- Table 4. Major Players of Direct Injection Type
- Table 5. Major Players of Common Rail Type
- Table 6. Major Players of Sequential Type
- Table 7. Global Bifuel injectors Sales by Type (2018-2023) & (K Units)
- Table 8. Global Bifuel injectors Sales Market Share by Type (2018-2023)
- Table 9. Global Bifuel injectors Revenue by Type (2018-2023) & (\$ million)
- Table 10. Global Bifuel injectors Revenue Market Share by Type (2018-2023)
- Table 11. Global Bifuel injectors Sale Price by Type (2018-2023) & (US\$/Unit)
- Table 12. Global Bifuel injectors Sales by Application (2018-2023) & (K Units)
- Table 13. Global Bifuel injectors Sales Market Share by Application (2018-2023)
- Table 14. Global Bifuel injectors Revenue by Application (2018-2023)
- Table 15. Global Bifuel injectors Revenue Market Share by Application (2018-2023)
- Table 16. Global Bifuel injectors Sale Price by Application (2018-2023) & (US\$/Unit)
- Table 17. Global Bifuel injectors Sales by Company (2018-2023) & (K Units)
- Table 18. Global Bifuel injectors Sales Market Share by Company (2018-2023)
- Table 19. Global Bifuel injectors Revenue by Company (2018-2023) (\$ Millions)
- Table 20. Global Bifuel injectors Revenue Market Share by Company (2018-2023)
- Table 21. Global Bifuel injectors Sale Price by Company (2018-2023) & (US\$/Unit)
- Table 22. Key Manufacturers Bifuel injectors Producing Area Distribution and Sales Area
- Table 23. Players Bifuel injectors Products Offered
- Table 24. Bifuel injectors Concentration Ratio (CR3, CR5 and CR10) & (2018-2023)
- Table 25. New Products and Potential Entrants
- Table 26. Mergers & Acquisitions, Expansion
- Table 27. Global Bifuel injectors Sales by Geographic Region (2018-2023) & (K Units)
- Table 28. Global Bifuel injectors Sales Market Share Geographic Region (2018-2023)
- Table 29. Global Bifuel injectors Revenue by Geographic Region (2018-2023) & (\$ millions)
- Table 30. Global Bifuel injectors Revenue Market Share by Geographic Region (2018-2023)



- Table 31. Global Bifuel injectors Sales by Country/Region (2018-2023) & (K Units)
- Table 32. Global Bifuel injectors Sales Market Share by Country/Region (2018-2023)
- Table 33. Global Bifuel injectors Revenue by Country/Region (2018-2023) & (\$ millions)
- Table 34. Global Bifuel injectors Revenue Market Share by Country/Region (2018-2023)
- Table 35. Americas Bifuel injectors Sales by Country (2018-2023) & (K Units)
- Table 36. Americas Bifuel injectors Sales Market Share by Country (2018-2023)
- Table 37. Americas Bifuel injectors Revenue by Country (2018-2023) & (\$ Millions)
- Table 38. Americas Bifuel injectors Revenue Market Share by Country (2018-2023)
- Table 39. Americas Bifuel injectors Sales by Type (2018-2023) & (K Units)
- Table 40. Americas Bifuel injectors Sales by Application (2018-2023) & (K Units)
- Table 41. APAC Bifuel injectors Sales by Region (2018-2023) & (K Units)
- Table 42. APAC Bifuel injectors Sales Market Share by Region (2018-2023)
- Table 43. APAC Bifuel injectors Revenue by Region (2018-2023) & (\$ Millions)
- Table 44. APAC Bifuel injectors Revenue Market Share by Region (2018-2023)
- Table 45. APAC Bifuel injectors Sales by Type (2018-2023) & (K Units)
- Table 46. APAC Bifuel injectors Sales by Application (2018-2023) & (K Units)
- Table 47. Europe Bifuel injectors Sales by Country (2018-2023) & (K Units)
- Table 48. Europe Bifuel injectors Sales Market Share by Country (2018-2023)
- Table 49. Europe Bifuel injectors Revenue by Country (2018-2023) & (\$ Millions)
- Table 50. Europe Bifuel injectors Revenue Market Share by Country (2018-2023)
- Table 51. Europe Bifuel injectors Sales by Type (2018-2023) & (K Units)
- Table 52. Europe Bifuel injectors Sales by Application (2018-2023) & (K Units)
- Table 53. Middle East & Africa Bifuel injectors Sales by Country (2018-2023) & (K Units)
- Table 54. Middle East & Africa Bifuel injectors Sales Market Share by Country (2018-2023)
- Table 55. Middle East & Africa Bifuel injectors Revenue by Country (2018-2023) & (\$ Millions)
- Table 56. Middle East & Africa Bifuel injectors Revenue Market Share by Country (2018-2023)
- Table 57. Middle East & Africa Bifuel injectors Sales by Type (2018-2023) & (K Units)
- Table 58. Middle East & Africa Bifuel injectors Sales by Application (2018-2023) & (K Units)
- Table 59. Key Market Drivers & Growth Opportunities of Bifuel injectors
- Table 60. Key Market Challenges & Risks of Bifuel injectors
- Table 61. Key Industry Trends of Bifuel injectors
- Table 62. Bifuel injectors Raw Material
- Table 63. Key Suppliers of Raw Materials
- Table 64. Bifuel injectors Distributors List
- Table 65. Bifuel injectors Customer List



- Table 66. Global Bifuel injectors Sales Forecast by Region (2024-2029) & (K Units)
- Table 67. Global Bifuel injectors Revenue Forecast by Region (2024-2029) & (\$ millions)
- Table 68. Americas Bifuel injectors Sales Forecast by Country (2024-2029) & (K Units)
- Table 69. Americas Bifuel injectors Revenue Forecast by Country (2024-2029) & (\$ millions)
- Table 70. APAC Bifuel injectors Sales Forecast by Region (2024-2029) & (K Units)
- Table 71. APAC Bifuel injectors Revenue Forecast by Region (2024-2029) & (\$ millions)
- Table 72. Europe Bifuel injectors Sales Forecast by Country (2024-2029) & (K Units)
- Table 73. Europe Bifuel injectors Revenue Forecast by Country (2024-2029) & (\$ millions)
- Table 74. Middle East & Africa Bifuel injectors Sales Forecast by Country (2024-2029) & (K Units)
- Table 75. Middle East & Africa Bifuel injectors Revenue Forecast by Country (2024-2029) & (\$ millions)
- Table 76. Global Bifuel injectors Sales Forecast by Type (2024-2029) & (K Units)
- Table 77. Global Bifuel injectors Revenue Forecast by Type (2024-2029) & (\$ Millions)
- Table 78. Global Bifuel injectors Sales Forecast by Application (2024-2029) & (K Units)
- Table 79. Global Bifuel injectors Revenue Forecast by Application (2024-2029) & (\$ Millions)
- Table 80. GE Basic Information, Bifuel injectors Manufacturing Base, Sales Area and Its Competitors
- Table 81. GE Bifuel injectors Product Portfolios and Specifications
- Table 82. GE Bifuel injectors Sales (K Units), Revenue (\$ Million), Price (US\$/Unit) and Gross Margin (2018-2023)
- Table 83. GE Main Business
- Table 84. GE Latest Developments
- Table 85. Honda Basic Information, Bifuel injectors Manufacturing Base, Sales Area and Its Competitors
- Table 86. Honda Bifuel injectors Product Portfolios and Specifications
- Table 87. Honda Bifuel injectors Sales (K Units), Revenue (\$ Million), Price (US\$/Unit) and Gross Margin (2018-2023)
- Table 88. Honda Main Business
- Table 89. Honda Latest Developments
- Table 90. Denso Corporation Basic Information, Bifuel injectors Manufacturing Base, Sales Area and Its Competitors
- Table 91. Denso Corporation Bifuel injectors Product Portfolios and Specifications
- Table 92. Denso Corporation Bifuel injectors Sales (K Units), Revenue (\$ Million), Price (US\$/Unit) and Gross Margin (2018-2023)



- Table 93. Denso Corporation Main Business
- Table 94. Denso Corporation Latest Developments
- Table 95. Johnson Matthey Basic Information, Bifuel injectors Manufacturing Base,
- Sales Area and Its Competitors
- Table 96. Johnson Matthey Bifuel injectors Product Portfolios and Specifications
- Table 97. Johnson Matthey Bifuel injectors Sales (K Units), Revenue (\$ Million), Price (US\$/Unit) and Gross Margin (2018-2023)
- Table 98. Johnson Matthey Main Business
- Table 99. Johnson Matthey Latest Developments
- Table 100. Siemens Basic Information, Bifuel injectors Manufacturing Base, Sales Area and Its Competitors
- Table 101. Siemens Bifuel injectors Product Portfolios and Specifications
- Table 102. Siemens Bifuel injectors Sales (K Units), Revenue (\$ Million), Price
- (US\$/Unit) and Gross Margin (2018-2023)
- Table 103. Siemens Main Business
- Table 104. Siemens Latest Developments
- Table 105. Continental AG Basic Information, Bifuel injectors Manufacturing Base,
- Sales Area and Its Competitors
- Table 106. Continental AG Bifuel injectors Product Portfolios and Specifications
- Table 107. Continental AG Bifuel injectors Sales (K Units), Revenue (\$ Million), Price
- (US\$/Unit) and Gross Margin (2018-2023)
- Table 108. Continental AG Main Business
- Table 109. Continental AG Latest Developments
- Table 110. Hitachi, Ltd. Basic Information, Bifuel injectors Manufacturing Base, Sales Area and Its Competitors
- Table 111. Hitachi, Ltd. Bifuel injectors Product Portfolios and Specifications
- Table 112. Hitachi, Ltd. Bifuel injectors Sales (K Units), Revenue (\$ Million), Price
- (US\$/Unit) and Gross Margin (2018-2023)
- Table 113. Hitachi, Ltd. Main Business
- Table 114. Hitachi, Ltd. Latest Developments
- Table 115. Bosch Basic Information, Bifuel injectors Manufacturing Base, Sales Area and Its Competitors
- Table 116. Bosch Bifuel injectors Product Portfolios and Specifications
- Table 117. Bosch Bifuel injectors Sales (K Units), Revenue (\$ Million), Price (US\$/Unit) and Gross Margin (2018-2023)
- Table 118. Bosch Main Business
- Table 119. Bosch Latest Developments
- Table 120. Suzuki(Toyota) Basic Information, Bifuel injectors Manufacturing Base,
- Sales Area and Its Competitors



Table 121. Suzuki(Toyota) Bifuel injectors Product Portfolios and Specifications

Table 122. Suzuki(Toyota) Bifuel injectors Sales (K Units), Revenue (\$ Million), Price

(US\$/Unit) and Gross Margin (2018-2023)

Table 123. Suzuki(Toyota) Main Business

Table 124. Suzuki(Toyota) Latest Developments

Table 125. Liebherr Basic Information, Bifuel injectors Manufacturing Base, Sales Area and Its Competitors

Table 126. Liebherr Bifuel injectors Product Portfolios and Specifications

Table 127. Liebherr Bifuel injectors Sales (K Units), Revenue (\$ Million), Price

(US\$/Unit) and Gross Margin (2018-2023)

Table 128. Liebherr Main Business

Table 129. Liebherr Latest Developments

Table 130. Woodward Basic Information, Bifuel injectors Manufacturing Base, Sales Area and Its Competitors

Table 131. Woodward Bifuel injectors Product Portfolios and Specifications

Table 132. Woodward Bifuel injectors Sales (K Units), Revenue (\$ Million), Price

(US\$/Unit) and Gross Margin (2018-2023)

Table 133. Woodward Main Business

Table 134. Woodward Latest Developments

Table 135. Eaton Corporation Basic Information, Bifuel injectors Manufacturing Base,

Sales Area and Its Competitors

Table 136. Eaton Corporation Bifuel injectors Product Portfolios and Specifications

Table 137. Eaton Corporation Bifuel injectors Sales (K Units), Revenue (\$ Million), Price

(US\$/Unit) and Gross Margin (2018-2023)

Table 138. Eaton Corporation Main Business

Table 139. Eaton Corporation Latest Developments

Table 140. Nissan(Renault S.A) Basic Information, Bifuel injectors Manufacturing Base,

Sales Area and Its Competitors

Table 141. Nissan(Renault S.A) Bifuel injectors Product Portfolios and Specifications

Table 142. Nissan(Renault S.A) Bifuel injectors Sales (K Units), Revenue (\$ Million),

Price (US\$/Unit) and Gross Margin (2018-2023)

Table 143. Nissan(Renault S.A) Main Business

Table 144. Nissan(Renault S.A) Latest Developments

Table 145. Westport Innovations Inc. Basic Information, Bifuel injectors Manufacturing

Base, Sales Area and Its Competitors

Table 146. Westport Innovations Inc. Bifuel injectors Product Portfolios and

Specifications

Table 147. Westport Innovations Inc. Bifuel injectors Sales (K Units), Revenue (\$

Million), Price (US\$/Unit) and Gross Margin (2018-2023)



Table 148. Westport Innovations Inc. Main Business

Table 149. Westport Innovations Inc. Latest Developments

Table 150. Heinzmann GmbH & Co. KG Basic Information, Bifuel injectors

Manufacturing Base, Sales Area and Its Competitors

Table 151. Heinzmann GmbH & Co. KG Bifuel injectors Product Portfolios and Specifications

Table 152. Heinzmann GmbH & Co. KG Bifuel injectors Sales (K Units), Revenue (\$

Million), Price (US\$/Unit) and Gross Margin (2018-2023)

Table 153. Heinzmann GmbH & Co. KG Main Business

Table 154. Heinzmann GmbH & Co. KG Latest Developments

Table 155. DUAP Basic Information, Bifuel injectors Manufacturing Base, Sales Area and Its Competitors

Table 156. DUAP Bifuel injectors Product Portfolios and Specifications

Table 157. DUAP Bifuel injectors Sales (K Units), Revenue (\$ Million), Price (US\$/Unit) and Gross Margin (2018-2023)

Table 158. DUAP Main Business

Table 159. DUAP Latest Developments

Table 160. Mahle GmbH Basic Information, Bifuel injectors Manufacturing Base, Sales Area and Its Competitors

Table 161. Mahle GmbH Bifuel injectors Product Portfolios and Specifications

Table 162. Mahle GmbH Bifuel injectors Sales (K Units), Revenue (\$ Million), Price

(US\$/Unit) and Gross Margin (2018-2023)

Table 163. Mahle GmbH Main Business

Table 164. Mahle GmbH Latest Developments

Table 165. W?rtsil? Basic Information, Bifuel injectors Manufacturing Base, Sales Area and Its Competitors

Table 166. W?rtsil? Bifuel injectors Product Portfolios and Specifications

Table 167. W?rtsil? Bifuel injectors Sales (K Units), Revenue (\$ Million), Price

(US\$/Unit) and Gross Margin (2018-2023)

Table 168. W?rtsil? Main Business

Table 169. W?rtsil? Latest Developments

Table 170. Stanadyne LLC Basic Information, Bifuel injectors Manufacturing Base,

Sales Area and Its Competitors

Table 171. Stanadyne LLC Bifuel injectors Product Portfolios and Specifications

Table 172. Stanadyne LLC Bifuel injectors Sales (K Units), Revenue (\$ Million), Price

(US\$/Unit) and Gross Margin (2018-2023)

Table 173. Stanadyne LLC Main Business

Table 174. Stanadyne LLC Latest Developments

Table 175. Yanmar Basic Information, Bifuel injectors Manufacturing Base, Sales Area



and Its Competitors

Table 176. Yanmar Bifuel injectors Product Portfolios and Specifications

Table 177. Yanmar Bifuel injectors Sales (K Units), Revenue (\$ Million), Price

(US\$/Unit) and Gross Margin (2018-2023)

Table 178. Yanmar Main Business

Table 179. Yanmar Latest Developments

Table 180. Ganser CRS AG Basic Information, Bifuel injectors Manufacturing Base,

Sales Area and Its Competitors

Table 181. Ganser CRS AG Bifuel injectors Product Portfolios and Specifications

Table 182. Ganser CRS AG Bifuel injectors Sales (K Units), Revenue (\$ Million), Price

(US\$/Unit) and Gross Margin (2018-2023)

Table 183. Ganser CRS AG Main Business

Table 184. Ganser CRS AG Latest Developments

Table 185. Aptiv Plc Basic Information, Bifuel injectors Manufacturing Base, Sales Area and Its Competitors

Table 186. Aptiv Plc Bifuel injectors Product Portfolios and Specifications

Table 187. Aptiv Plc Bifuel injectors Sales (K Units), Revenue (\$ Million), Price

(US\$/Unit) and Gross Margin (2018-2023)

Table 188. Aptiv Plc Main Business

Table 189. Aptiv Plc Latest Developments

Table 190. Carter Fuel Systems LLC Basic Information, Bifuel injectors Manufacturing

Base, Sales Area and Its Competitors

Table 191. Carter Fuel Systems LLC Bifuel injectors Product Portfolios and

Specifications

Table 192. Carter Fuel Systems LLC Bifuel injectors Sales (K Units), Revenue (\$

Million), Price (US\$/Unit) and Gross Margin (2018-2023)

Table 193. Carter Fuel Systems LLC Main Business

Table 194. Carter Fuel Systems LLC Latest Developments

Table 195. EDELBROCK LLC Basic Information, Bifuel injectors Manufacturing Base,

Sales Area and Its Competitors

Table 196. EDELBROCK LLC Bifuel injectors Product Portfolios and Specifications

Table 197. EDELBROCK LLC Bifuel injectors Sales (K Units), Revenue (\$ Million),

Price (US\$/Unit) and Gross Margin (2018-2023)

Table 198. EDELBROCK LLC Main Business

Table 199. EDELBROCK LLC Latest Developments



List Of Figures

LIST OF FIGURES

- Figure 1. Picture of Bifuel injectors
- Figure 2. Bifuel injectors Report Years Considered
- Figure 3. Research Objectives
- Figure 4. Research Methodology
- Figure 5. Research Process and Data Source
- Figure 6. Global Bifuel injectors Sales Growth Rate 2018-2029 (K Units)
- Figure 7. Global Bifuel injectors Revenue Growth Rate 2018-2029 (\$ Millions)
- Figure 8. Bifuel injectors Sales by Region (2018, 2022 & 2029) & (\$ Millions)
- Figure 9. Product Picture of Port Type
- Figure 10. Product Picture of Direct Injection Type
- Figure 11. Product Picture of Common Rail Type
- Figure 12. Product Picture of Sequential Type
- Figure 13. Global Bifuel injectors Sales Market Share by Type in 2022
- Figure 14. Global Bifuel injectors Revenue Market Share by Type (2018-2023)
- Figure 15. Bifuel injectors Consumed in Automotive Engines
- Figure 16. Global Bifuel injectors Market: Automotive Engines (2018-2023) & (K Units)
- Figure 17. Bifuel injectors Consumed in Marine Engines
- Figure 18. Global Bifuel injectors Market: Marine Engines (2018-2023) & (K Units)
- Figure 19. Bifuel injectors Consumed in Power Generation
- Figure 20. Global Bifuel injectors Market: Power Generation (2018-2023) & (K Units)
- Figure 21. Bifuel injectors Consumed in Industrial Engines
- Figure 22. Global Bifuel injectors Market: Industrial Engines (2018-2023) & (K Units)
- Figure 23. Bifuel injectors Consumed in Mining Equipment
- Figure 24. Global Bifuel injectors Market: Mining Equipment (2018-2023) & (K Units)
- Figure 25. Bifuel injectors Consumed in Other
- Figure 26. Global Bifuel injectors Market: Other (2018-2023) & (K Units)
- Figure 27. Global Bifuel injectors Sales Market Share by Application (2022)
- Figure 28. Global Bifuel injectors Revenue Market Share by Application in 2022
- Figure 29. Bifuel injectors Sales Market by Company in 2022 (K Units)
- Figure 30. Global Bifuel injectors Sales Market Share by Company in 2022
- Figure 31. Bifuel injectors Revenue Market by Company in 2022 (\$ Million)
- Figure 32. Global Bifuel injectors Revenue Market Share by Company in 2022
- Figure 33. Global Bifuel injectors Sales Market Share by Geographic Region (2018-2023)
- Figure 34. Global Bifuel injectors Revenue Market Share by Geographic Region in 2022



- Figure 35. Americas Bifuel injectors Sales 2018-2023 (K Units)
- Figure 36. Americas Bifuel injectors Revenue 2018-2023 (\$ Millions)
- Figure 37. APAC Bifuel injectors Sales 2018-2023 (K Units)
- Figure 38. APAC Bifuel injectors Revenue 2018-2023 (\$ Millions)
- Figure 39. Europe Bifuel injectors Sales 2018-2023 (K Units)
- Figure 40. Europe Bifuel injectors Revenue 2018-2023 (\$ Millions)
- Figure 41. Middle East & Africa Bifuel injectors Sales 2018-2023 (K Units)
- Figure 42. Middle East & Africa Bifuel injectors Revenue 2018-2023 (\$ Millions)
- Figure 43. Americas Bifuel injectors Sales Market Share by Country in 2022
- Figure 44. Americas Bifuel injectors Revenue Market Share by Country in 2022
- Figure 45. Americas Bifuel injectors Sales Market Share by Type (2018-2023)
- Figure 46. Americas Bifuel injectors Sales Market Share by Application (2018-2023)
- Figure 47. United States Bifuel injectors Revenue Growth 2018-2023 (\$ Millions)
- Figure 48. Canada Bifuel injectors Revenue Growth 2018-2023 (\$ Millions)
- Figure 49. Mexico Bifuel injectors Revenue Growth 2018-2023 (\$ Millions)
- Figure 50. Brazil Bifuel injectors Revenue Growth 2018-2023 (\$ Millions)
- Figure 51. APAC Bifuel injectors Sales Market Share by Region in 2022
- Figure 52. APAC Bifuel injectors Revenue Market Share by Regions in 2022
- Figure 53. APAC Bifuel injectors Sales Market Share by Type (2018-2023)
- Figure 54. APAC Bifuel injectors Sales Market Share by Application (2018-2023)
- Figure 55. China Bifuel injectors Revenue Growth 2018-2023 (\$ Millions)
- Figure 56. Japan Bifuel injectors Revenue Growth 2018-2023 (\$ Millions)
- Figure 57. South Korea Bifuel injectors Revenue Growth 2018-2023 (\$ Millions)
- Figure 58. Southeast Asia Bifuel injectors Revenue Growth 2018-2023 (\$ Millions)
- Figure 59. India Bifuel injectors Revenue Growth 2018-2023 (\$ Millions)
- Figure 60. Australia Bifuel injectors Revenue Growth 2018-2023 (\$ Millions)
- Figure 61. China Taiwan Bifuel injectors Revenue Growth 2018-2023 (\$ Millions)
- Figure 62. Europe Bifuel injectors Sales Market Share by Country in 2022
- Figure 63. Europe Bifuel injectors Revenue Market Share by Country in 2022
- Figure 64. Europe Bifuel injectors Sales Market Share by Type (2018-2023)
- Figure 65. Europe Bifuel injectors Sales Market Share by Application (2018-2023)
- Figure 66. Germany Bifuel injectors Revenue Growth 2018-2023 (\$ Millions)
- Figure 67. France Bifuel injectors Revenue Growth 2018-2023 (\$ Millions)
- Figure 68. UK Bifuel injectors Revenue Growth 2018-2023 (\$ Millions)
- Figure 69. Italy Bifuel injectors Revenue Growth 2018-2023 (\$ Millions)
- Figure 70. Russia Bifuel injectors Revenue Growth 2018-2023 (\$ Millions)
- Figure 71. Middle East & Africa Bifuel injectors Sales Market Share by Country in 2022
- Figure 72. Middle East & Africa Bifuel injectors Revenue Market Share by Country in 2022



Figure 73. Middle East & Africa Bifuel injectors Sales Market Share by Type (2018-2023)

Figure 74. Middle East & Africa Bifuel injectors Sales Market Share by Application (2018-2023)

Figure 75. Egypt Bifuel injectors Revenue Growth 2018-2023 (\$ Millions)

Figure 76. South Africa Bifuel injectors Revenue Growth 2018-2023 (\$ Millions)

Figure 77. Israel Bifuel injectors Revenue Growth 2018-2023 (\$ Millions)

Figure 78. Turkey Bifuel injectors Revenue Growth 2018-2023 (\$ Millions)

Figure 79. GCC Country Bifuel injectors Revenue Growth 2018-2023 (\$ Millions)

Figure 80. Manufacturing Cost Structure Analysis of Bifuel injectors in 2022

Figure 81. Manufacturing Process Analysis of Bifuel injectors

Figure 82. Industry Chain Structure of Bifuel injectors

Figure 83. Channels of Distribution

Figure 84. Global Bifuel injectors Sales Market Forecast by Region (2024-2029)

Figure 85. Global Bifuel injectors Revenue Market Share Forecast by Region (2024-2029)

Figure 86. Global Bifuel injectors Sales Market Share Forecast by Type (2024-2029)

Figure 87. Global Bifuel injectors Revenue Market Share Forecast by Type (2024-2029)

Figure 88. Global Bifuel injectors Sales Market Share Forecast by Application (2024-2029)

Figure 89. Global Bifuel injectors Revenue Market Share Forecast by Application (2024-2029)



I would like to order

Product name: Global Bifuel injectors Market Growth 2023-2029

Product link: https://marketpublishers.com/r/G707E232C71EEN.html

Price: US\$ 3,660.00 (Single User License / Electronic Delivery)

If you want to order Corporate License or Hard Copy, please, contact our Customer

Service:

info@marketpublishers.com

Payment

First name:

To pay by Credit Card (Visa, MasterCard, American Express, PayPal), please, click button on product page https://marketpublishers.com/r/G707E232C71EEN.html

To pay by Wire Transfer, please, fill in your contact details in the form below:

Last name:	
Email:	
Company:	
Address:	
City:	
Zip code:	
Country:	
Tel:	
Fax:	
Your message:	
	**All fields are required
	Custumer signature

Please, note that by ordering from marketpublishers.com you are agreeing to our Terms & Conditions at https://marketpublishers.com/docs/terms.html

To place an order via fax simply print this form, fill in the information below and fax the completed form to +44 20 7900 3970