

Global Bidirectional Zero-Leakage Triple Offset Frictionless Valve Market Growth 2024-2030

https://marketpublishers.com/r/GF759D4A93D2EN.html

Date: July 2024

Pages: 129

Price: US\$ 3,660.00 (Single User License)

ID: GF759D4A93D2EN

Abstracts

The report requires updating with new data and is sent in 48 hours after order is placed.

The bidirectional zero-leakage triple offset frictionless valve is a high-performance butterfly valve in which the shaft center of the valve stem deviates from the center of the disc and the center of the body at the same time, and the axis of rotation of the valve seat and the axis of the valve body channel have a certain angle. With this design, the valve can achieve zero leakage in both directions, with higher durability and cost-effectiveness.

The global Bidirectional Zero-Leakage Triple Offset Frictionless Valve market size is projected to grow from US\$ million in 2024 to US\$ million in 2030; it is expected to grow at a CAGR of %from 2024 to 2030.

LP Information, Inc. (LPI) 'newest research report, the "Bidirectional Zero-Leakage Triple Offset Frictionless Valve Industry Forecast" looks at past sales and reviews total world Bidirectional Zero-Leakage Triple Offset Frictionless Valve sales in 2023, providing a comprehensive analysis by region and market sector of projected Bidirectional Zero-Leakage Triple Offset Frictionless Valve sales for 2024 through 2030. With Bidirectional Zero-Leakage Triple Offset Frictionless Valve sales broken down by region, market sector and sub-sector, this report provides a detailed analysis in US\$ millions of the world Bidirectional Zero-Leakage Triple Offset Frictionless Valve industry.

This Insight Report provides a comprehensive analysis of the global Bidirectional Zero-Leakage Triple Offset Frictionless Valve landscape and highlights key trends related to product segmentation, company formation, revenue, and market share, latest development, and M&A activity. This report also analyzes the strategies of leading



global companies with a focus on Bidirectional Zero-Leakage Triple Offset Frictionless Valve portfolios and capabilities, market entry strategies, market positions, and geographic footprints, to better understand these firms' unique position in an accelerating global Bidirectional Zero-Leakage Triple Offset Frictionless Valve market.

This Insight Report evaluates the key market trends, drivers, and affecting factors shaping the global outlook for Bidirectional Zero-Leakage Triple Offset Frictionless Valve and breaks down the forecast by Type, by Application, geography, and market size to highlight emerging pockets of opportunity. With a transparent methodology based on hundreds of bottom-up qualitative and quantitative market inputs, this study forecast offers a highly nuanced view of the current state and future trajectory in the global Bidirectional Zero-Leakage Triple Offset Frictionless Valve.

United States market for Bidirectional Zero-Leakage Triple Offset Frictionless Valve is estimated to increase from US\$ million in 2023 to US\$ million by 2030, at a CAGR of % from 2024 through 2030.

China market for Bidirectional Zero-Leakage Triple Offset Frictionless Valve is estimated to increase from US\$ million in 2023 to US\$ million by 2030, at a CAGR of % from 2024 through 2030.

Europe market for Bidirectional Zero-Leakage Triple Offset Frictionless Valve is estimated to increase from US\$ million in 2023 to US\$ million by 2030, at a CAGR of % from 2024 through 2030.

Global key Bidirectional Zero-Leakage Triple Offset Frictionless Valve players cover ADAMS Armaturen GmbH, Cameron, Emerson, L&T Valves, Zwick, etc. In terms of revenue, the global two largest companies occupied for a share nearly

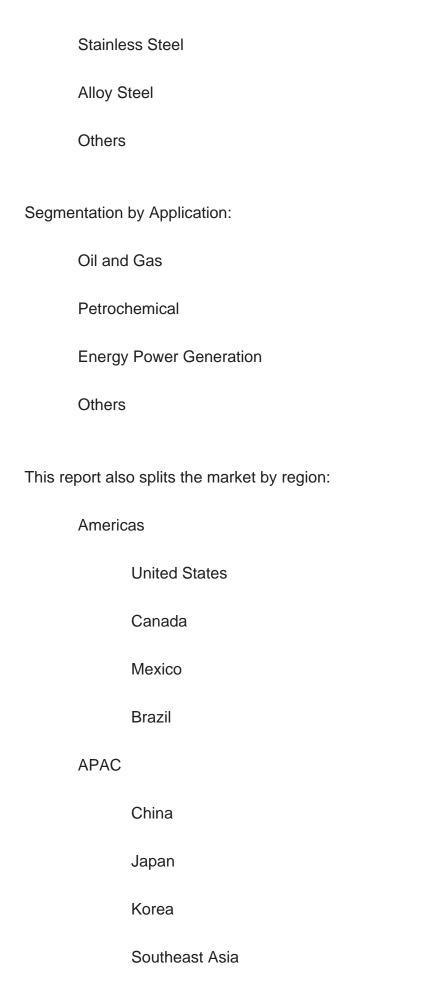
% in 2023.

This report presents a comprehensive overview, market shares, and growth opportunities of Bidirectional Zero-Leakage Triple Offset Frictionless Valve market by product type, application, key manufacturers and key regions and countries.

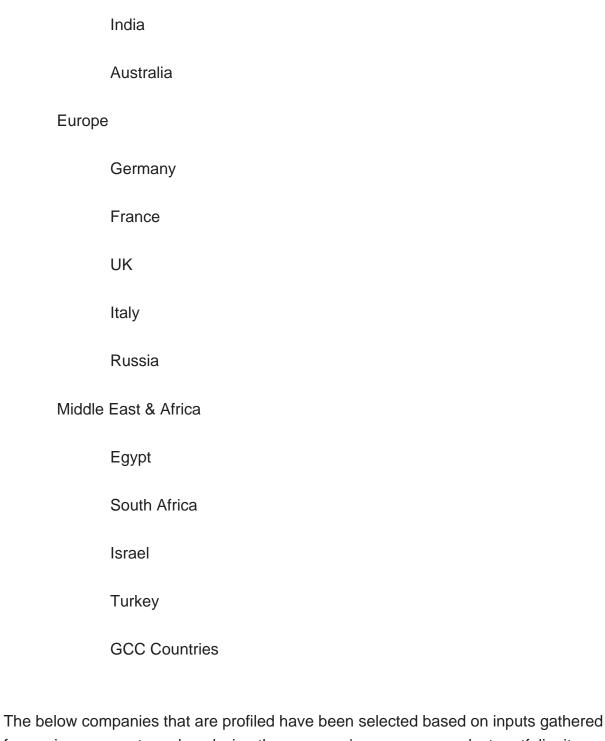
Segmentation by Type:

Carbon Steel









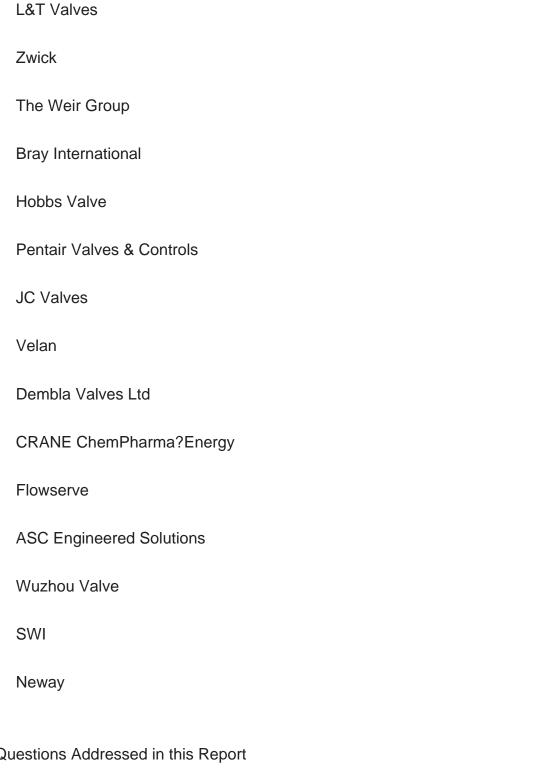
The below companies that are profiled have been selected based on inputs gathered from primary experts and analysing the company's coverage, product portfolio, its market penetration.

ADAMS Armaturen GmbH

Cameron

Emerson





Key Questions Addressed in this Report

What is the 10-year outlook for the global Bidirectional Zero-Leakage Triple Offset Frictionless Valve market?

What factors are driving Bidirectional Zero-Leakage Triple Offset Frictionless Valve market growth, globally and by region?



Which technologies are poised for the fastest growth by market and region?

How do Bidirectional Zero-Leakage Triple Offset Frictionless Valve market opportunities vary by end market size?

How does Bidirectional Zero-Leakage Triple Offset Frictionless Valve break out by Type, by Application?



Contents

1 SCOPE OF THE REPORT

- 1.1 Market Introduction
- 1.2 Years Considered
- 1.3 Research Objectives
- 1.4 Market Research Methodology
- 1.5 Research Process and Data Source
- 1.6 Economic Indicators
- 1.7 Currency Considered
- 1.8 Market Estimation Caveats

2 EXECUTIVE SUMMARY

- 2.1 World Market Overview
- 2.1.1 Global Bidirectional Zero-Leakage Triple Offset Frictionless Valve Annual Sales 2019-2030
- 2.1.2 World Current & Future Analysis for Bidirectional Zero-Leakage Triple Offset Frictionless Valve by Geographic Region, 2019, 2023 & 2030
- 2.1.3 World Current & Future Analysis for Bidirectional Zero-Leakage Triple Offset Frictionless Valve by Country/Region, 2019, 2023 & 2030
- 2.2 Bidirectional Zero-Leakage Triple Offset Frictionless Valve Segment by Type
 - 2.2.1 Carbon Steel
 - 2.2.2 Stainless Steel
 - 2.2.3 Alloy Steel
 - 2.2.4 Others
- 2.3 Bidirectional Zero-Leakage Triple Offset Frictionless Valve Sales by Type
- 2.3.1 Global Bidirectional Zero-Leakage Triple Offset Frictionless Valve Sales Market Share by Type (2019-2024)
- 2.3.2 Global Bidirectional Zero-Leakage Triple Offset Frictionless Valve Revenue and Market Share by Type (2019-2024)
- 2.3.3 Global Bidirectional Zero-Leakage Triple Offset Frictionless Valve Sale Price by Type (2019-2024)
- 2.4 Bidirectional Zero-Leakage Triple Offset Frictionless Valve Segment by Application
 - 2.4.1 Oil and Gas
 - 2.4.2 Petrochemical
 - 2.4.3 Energy Power Generation
 - 2.4.4 Others



- 2.5 Bidirectional Zero-Leakage Triple Offset Frictionless Valve Sales by Application
- 2.5.1 Global Bidirectional Zero-Leakage Triple Offset Frictionless Valve Sale Market Share by Application (2019-2024)
- 2.5.2 Global Bidirectional Zero-Leakage Triple Offset Frictionless Valve Revenue and Market Share by Application (2019-2024)
- 2.5.3 Global Bidirectional Zero-Leakage Triple Offset Frictionless Valve Sale Price by Application (2019-2024)

3 GLOBAL BY COMPANY

- 3.1 Global Bidirectional Zero-Leakage Triple Offset Frictionless Valve Breakdown Data by Company
- 3.1.1 Global Bidirectional Zero-Leakage Triple Offset Frictionless Valve Annual Sales by Company (2019-2024)
- 3.1.2 Global Bidirectional Zero-Leakage Triple Offset Frictionless Valve Sales Market Share by Company (2019-2024)
- 3.2 Global Bidirectional Zero-Leakage Triple Offset Frictionless Valve Annual Revenue by Company (2019-2024)
- 3.2.1 Global Bidirectional Zero-Leakage Triple Offset Frictionless Valve Revenue by Company (2019-2024)
- 3.2.2 Global Bidirectional Zero-Leakage Triple Offset Frictionless Valve Revenue Market Share by Company (2019-2024)
- 3.3 Global Bidirectional Zero-Leakage Triple Offset Frictionless Valve Sale Price by Company
- 3.4 Key Manufacturers Bidirectional Zero-Leakage Triple Offset Frictionless Valve Producing Area Distribution, Sales Area, Product Type
- 3.4.1 Key Manufacturers Bidirectional Zero-Leakage Triple Offset Frictionless Valve Product Location Distribution
- 3.4.2 Players Bidirectional Zero-Leakage Triple Offset Frictionless Valve Products Offered
- 3.5 Market Concentration Rate Analysis
 - 3.5.1 Competition Landscape Analysis
 - 3.5.2 Concentration Ratio (CR3, CR5 and CR10) & (2019-2024)
- 3.6 New Products and Potential Entrants
- 3.7 Market M&A Activity & Strategy

4 WORLD HISTORIC REVIEW FOR BIDIRECTIONAL ZERO-LEAKAGE TRIPLE OFFSET FRICTIONLESS VALVE BY GEOGRAPHIC REGION



- 4.1 World Historic Bidirectional Zero-Leakage Triple Offset Frictionless Valve Market Size by Geographic Region (2019-2024)
- 4.1.1 Global Bidirectional Zero-Leakage Triple Offset Frictionless Valve Annual Sales by Geographic Region (2019-2024)
- 4.1.2 Global Bidirectional Zero-Leakage Triple Offset Frictionless Valve Annual Revenue by Geographic Region (2019-2024)
- 4.2 World Historic Bidirectional Zero-Leakage Triple Offset Frictionless Valve Market Size by Country/Region (2019-2024)
- 4.2.1 Global Bidirectional Zero-Leakage Triple Offset Frictionless Valve Annual Sales by Country/Region (2019-2024)
- 4.2.2 Global Bidirectional Zero-Leakage Triple Offset Frictionless Valve Annual Revenue by Country/Region (2019-2024)
- 4.3 Americas Bidirectional Zero-Leakage Triple Offset Frictionless Valve Sales Growth
- 4.4 APAC Bidirectional Zero-Leakage Triple Offset Frictionless Valve Sales Growth
- 4.5 Europe Bidirectional Zero-Leakage Triple Offset Frictionless Valve Sales Growth
- 4.6 Middle East & Africa Bidirectional Zero-Leakage Triple Offset Frictionless Valve Sales Growth

5 AMERICAS

- 5.1 Americas Bidirectional Zero-Leakage Triple Offset Frictionless Valve Sales by Country
- 5.1.1 Americas Bidirectional Zero-Leakage Triple Offset Frictionless Valve Sales by Country (2019-2024)
- 5.1.2 Americas Bidirectional Zero-Leakage Triple Offset Frictionless Valve Revenue by Country (2019-2024)
- 5.2 Americas Bidirectional Zero-Leakage Triple Offset Frictionless Valve Sales by Type (2019-2024)
- 5.3 Americas Bidirectional Zero-Leakage Triple Offset Frictionless Valve Sales by Application (2019-2024)
- 5.4 United States
- 5.5 Canada
- 5.6 Mexico
- 5.7 Brazil

6 APAC

6.1 APAC Bidirectional Zero-Leakage Triple Offset Frictionless Valve Sales by Region6.1.1 APAC Bidirectional Zero-Leakage Triple Offset Frictionless Valve Sales by



Region (2019-2024)

- 6.1.2 APAC Bidirectional Zero-Leakage Triple Offset Frictionless Valve Revenue by Region (2019-2024)
- 6.2 APAC Bidirectional Zero-Leakage Triple Offset Frictionless Valve Sales by Type (2019-2024)
- 6.3 APAC Bidirectional Zero-Leakage Triple Offset Frictionless Valve Sales by Application (2019-2024)
- 6.4 China
- 6.5 Japan
- 6.6 South Korea
- 6.7 Southeast Asia
- 6.8 India
- 6.9 Australia
- 6.10 China Taiwan

7 EUROPE

- 7.1 Europe Bidirectional Zero-Leakage Triple Offset Frictionless Valve by Country
- 7.1.1 Europe Bidirectional Zero-Leakage Triple Offset Frictionless Valve Sales by Country (2019-2024)
- 7.1.2 Europe Bidirectional Zero-Leakage Triple Offset Frictionless Valve Revenue by Country (2019-2024)
- 7.2 Europe Bidirectional Zero-Leakage Triple Offset Frictionless Valve Sales by Type (2019-2024)
- 7.3 Europe Bidirectional Zero-Leakage Triple Offset Frictionless Valve Sales by Application (2019-2024)
- 7.4 Germany
- 7.5 France
- 7.6 UK
- 7.7 Italy
- 7.8 Russia

8 MIDDLE EAST & AFRICA

- 8.1 Middle East & Africa Bidirectional Zero-Leakage Triple Offset Frictionless Valve by Country
- 8.1.1 Middle East & Africa Bidirectional Zero-Leakage Triple Offset Frictionless Valve Sales by Country (2019-2024)
- 8.1.2 Middle East & Africa Bidirectional Zero-Leakage Triple Offset Frictionless Valve



Revenue by Country (2019-2024)

- 8.2 Middle East & Africa Bidirectional Zero-Leakage Triple Offset Frictionless Valve Sales by Type (2019-2024)
- 8.3 Middle East & Africa Bidirectional Zero-Leakage Triple Offset Frictionless Valve Sales by Application (2019-2024)
- 8.4 Egypt
- 8.5 South Africa
- 8.6 Israel
- 8.7 Turkey
- 8.8 GCC Countries

9 MARKET DRIVERS, CHALLENGES AND TRENDS

- 9.1 Market Drivers & Growth Opportunities
- 9.2 Market Challenges & Risks
- 9.3 Industry Trends

10 MANUFACTURING COST STRUCTURE ANALYSIS

- 10.1 Raw Material and Suppliers
- 10.2 Manufacturing Cost Structure Analysis of Bidirectional Zero-Leakage Triple Offset Frictionless Valve
- 10.3 Manufacturing Process Analysis of Bidirectional Zero-Leakage Triple Offset Frictionless Valve
- 10.4 Industry Chain Structure of Bidirectional Zero-Leakage Triple Offset Frictionless Valve

11 MARKETING, DISTRIBUTORS AND CUSTOMER

- 11.1 Sales Channel
 - 11.1.1 Direct Channels
 - 11.1.2 Indirect Channels
- 11.2 Bidirectional Zero-Leakage Triple Offset Frictionless Valve Distributors
- 11.3 Bidirectional Zero-Leakage Triple Offset Frictionless Valve Customer

12 WORLD FORECAST REVIEW FOR BIDIRECTIONAL ZERO-LEAKAGE TRIPLE OFFSET FRICTIONLESS VALVE BY GEOGRAPHIC REGION

12.1 Global Bidirectional Zero-Leakage Triple Offset Frictionless Valve Market Size



Forecast by Region

- 12.1.1 Global Bidirectional Zero-Leakage Triple Offset Frictionless Valve Forecast by Region (2025-2030)
- 12.1.2 Global Bidirectional Zero-Leakage Triple Offset Frictionless Valve Annual Revenue Forecast by Region (2025-2030)
- 12.2 Americas Forecast by Country (2025-2030)
- 12.3 APAC Forecast by Region (2025-2030)
- 12.4 Europe Forecast by Country (2025-2030)
- 12.5 Middle East & Africa Forecast by Country (2025-2030)
- 12.6 Global Bidirectional Zero-Leakage Triple Offset Frictionless Valve Forecast by Type (2025-2030)
- 12.7 Global Bidirectional Zero-Leakage Triple Offset Frictionless Valve Forecast by Application (2025-2030)

13 KEY PLAYERS ANALYSIS

- 13.1 ADAMS Armaturen GmbH
 - 13.1.1 ADAMS Armaturen GmbH Company Information
- 13.1.2 ADAMS Armaturen GmbH Bidirectional Zero-Leakage Triple Offset Frictionless Valve Product Portfolios and Specifications
- 13.1.3 ADAMS Armaturen GmbH Bidirectional Zero-Leakage Triple Offset Frictionless Valve Sales, Revenue, Price and Gross Margin (2019-2024)
 - 13.1.4 ADAMS Armaturen GmbH Main Business Overview
 - 13.1.5 ADAMS Armaturen GmbH Latest Developments
- 13.2 Cameron
 - 13.2.1 Cameron Company Information
- 13.2.2 Cameron Bidirectional Zero-Leakage Triple Offset Frictionless Valve Product Portfolios and Specifications
- 13.2.3 Cameron Bidirectional Zero-Leakage Triple Offset Frictionless Valve Sales, Revenue, Price and Gross Margin (2019-2024)
 - 13.2.4 Cameron Main Business Overview
 - 13.2.5 Cameron Latest Developments
- 13.3 Emerson
 - 13.3.1 Emerson Company Information
- 13.3.2 Emerson Bidirectional Zero-Leakage Triple Offset Frictionless Valve Product Portfolios and Specifications
- 13.3.3 Emerson Bidirectional Zero-Leakage Triple Offset Frictionless Valve Sales, Revenue, Price and Gross Margin (2019-2024)
 - 13.3.4 Emerson Main Business Overview



13.3.5 Emerson Latest Developments

13.4 L&T Valves

13.4.1 L&T Valves Company Information

13.4.2 L&T Valves Bidirectional Zero-Leakage Triple Offset Frictionless Valve Product Portfolios and Specifications

13.4.3 L&T Valves Bidirectional Zero-Leakage Triple Offset Frictionless Valve Sales, Revenue, Price and Gross Margin (2019-2024)

13.4.4 L&T Valves Main Business Overview

13.4.5 L&T Valves Latest Developments

13.5 Zwick

13.5.1 Zwick Company Information

13.5.2 Zwick Bidirectional Zero-Leakage Triple Offset Frictionless Valve Product Portfolios and Specifications

13.5.3 Zwick Bidirectional Zero-Leakage Triple Offset Frictionless Valve Sales, Revenue, Price and Gross Margin (2019-2024)

13.5.4 Zwick Main Business Overview

13.5.5 Zwick Latest Developments

13.6 The Weir Group

13.6.1 The Weir Group Company Information

13.6.2 The Weir Group Bidirectional Zero-Leakage Triple Offset Frictionless Valve Product Portfolios and Specifications

13.6.3 The Weir Group Bidirectional Zero-Leakage Triple Offset Frictionless Valve Sales, Revenue, Price and Gross Margin (2019-2024)

13.6.4 The Weir Group Main Business Overview

13.6.5 The Weir Group Latest Developments

13.7 Bray International

13.7.1 Bray International Company Information

13.7.2 Bray International Bidirectional Zero-Leakage Triple Offset Frictionless Valve Product Portfolios and Specifications

13.7.3 Bray International Bidirectional Zero-Leakage Triple Offset Frictionless Valve Sales, Revenue, Price and Gross Margin (2019-2024)

13.7.4 Bray International Main Business Overview

13.7.5 Bray International Latest Developments

13.8 Hobbs Valve

13.8.1 Hobbs Valve Company Information

13.8.2 Hobbs Valve Bidirectional Zero-Leakage Triple Offset Frictionless Valve

Product Portfolios and Specifications

13.8.3 Hobbs Valve Bidirectional Zero-Leakage Triple Offset Frictionless Valve Sales, Revenue, Price and Gross Margin (2019-2024)



- 13.8.4 Hobbs Valve Main Business Overview
- 13.8.5 Hobbs Valve Latest Developments
- 13.9 Pentair Valves & Controls
 - 13.9.1 Pentair Valves & Controls Company Information
- 13.9.2 Pentair Valves & Controls Bidirectional Zero-Leakage Triple Offset Frictionless
- Valve Product Portfolios and Specifications
- 13.9.3 Pentair Valves & Controls Bidirectional Zero-Leakage Triple Offset Frictionless
- Valve Sales, Revenue, Price and Gross Margin (2019-2024)
 - 13.9.4 Pentair Valves & Controls Main Business Overview
 - 13.9.5 Pentair Valves & Controls Latest Developments
- 13.10 JC Valves
 - 13.10.1 JC Valves Company Information
- 13.10.2 JC Valves Bidirectional Zero-Leakage Triple Offset Frictionless Valve Product Portfolios and Specifications
- 13.10.3 JC Valves Bidirectional Zero-Leakage Triple Offset Frictionless Valve Sales,
- Revenue, Price and Gross Margin (2019-2024)
 - 13.10.4 JC Valves Main Business Overview
 - 13.10.5 JC Valves Latest Developments
- 13.11 Velan
 - 13.11.1 Velan Company Information
- 13.11.2 Velan Bidirectional Zero-Leakage Triple Offset Frictionless Valve Product Portfolios and Specifications
 - 13.11.3 Velan Bidirectional Zero-Leakage Triple Offset Frictionless Valve Sales,
- Revenue, Price and Gross Margin (2019-2024)
 - 13.11.4 Velan Main Business Overview
 - 13.11.5 Velan Latest Developments
- 13.12 Dembla Valves Ltd
 - 13.12.1 Dembla Valves Ltd Company Information
- 13.12.2 Dembla Valves Ltd Bidirectional Zero-Leakage Triple Offset Frictionless Valve Product Portfolios and Specifications
- 13.12.3 Dembla Valves Ltd Bidirectional Zero-Leakage Triple Offset Frictionless Valve Sales, Revenue, Price and Gross Margin (2019-2024)
 - 13.12.4 Dembla Valves Ltd Main Business Overview
 - 13.12.5 Dembla Valves Ltd Latest Developments
- 13.13 CRANE ChemPharma? Energy
 - 13.13.1 CRANE ChemPharma? Energy Company Information
- 13.13.2 CRANE ChemPharma? Energy Bidirectional Zero-Leakage Triple Offset
- Frictionless Valve Product Portfolios and Specifications
 - 13.13.3 CRANE ChemPharma? Energy Bidirectional Zero-Leakage Triple Offset



Frictionless Valve Sales, Revenue, Price and Gross Margin (2019-2024)

13.13.4 CRANE ChemPharma? Energy Main Business Overview

13.13.5 CRANE ChemPharma? Energy Latest Developments

13.14 Flowserve

13.14.1 Flowserve Company Information

13.14.2 Flowserve Bidirectional Zero-Leakage Triple Offset Frictionless Valve Product Portfolios and Specifications

13.14.3 Flowserve Bidirectional Zero-Leakage Triple Offset Frictionless Valve Sales,

Revenue, Price and Gross Margin (2019-2024)

13.14.4 Flowserve Main Business Overview

13.14.5 Flowserve Latest Developments

13.15 ASC Engineered Solutions

13.15.1 ASC Engineered Solutions Company Information

13.15.2 ASC Engineered Solutions Bidirectional Zero-Leakage Triple Offset

Frictionless Valve Product Portfolios and Specifications

13.15.3 ASC Engineered Solutions Bidirectional Zero-Leakage Triple Offset

Frictionless Valve Sales, Revenue, Price and Gross Margin (2019-2024)

13.15.4 ASC Engineered Solutions Main Business Overview

13.15.5 ASC Engineered Solutions Latest Developments

13.16 Wuzhou Valve

13.16.1 Wuzhou Valve Company Information

13.16.2 Wuzhou Valve Bidirectional Zero-Leakage Triple Offset Frictionless Valve Product Portfolios and Specifications

13.16.3 Wuzhou Valve Bidirectional Zero-Leakage Triple Offset Frictionless Valve Sales, Revenue, Price and Gross Margin (2019-2024)

13.16.4 Wuzhou Valve Main Business Overview

13.16.5 Wuzhou Valve Latest Developments

13.17 SWI

13.17.1 SWI Company Information

13.17.2 SWI Bidirectional Zero-Leakage Triple Offset Frictionless Valve Product Portfolios and Specifications

13.17.3 SWI Bidirectional Zero-Leakage Triple Offset Frictionless Valve Sales,

Revenue, Price and Gross Margin (2019-2024)

13.17.4 SWI Main Business Overview

13.17.5 SWI Latest Developments

13.18 Neway

13.18.1 Neway Company Information

13.18.2 Neway Bidirectional Zero-Leakage Triple Offset Frictionless Valve Product Portfolios and Specifications



13.18.3 Neway Bidirectional Zero-Leakage Triple Offset Frictionless Valve Sales, Revenue, Price and Gross Margin (2019-2024)

13.18.4 Neway Main Business Overview

13.18.5 Neway Latest Developments

14 RESEARCH FINDINGS AND CONCLUSION



List Of Tables

LIST OF TABLES

Table 1. Bidirectional Zero-Leakage Triple Offset Frictionless Valve Annual Sales CAGR by Geographic Region (2019, 2023 & 2030) & (\$ millions)

Table 2. Bidirectional Zero-Leakage Triple Offset Frictionless Valve Annual Sales CAGR by Country/Region (2019, 2023 & 2030) & (\$ millions)

Table 3. Major Players of Carbon Steel

Table 4. Major Players of Stainless Steel

Table 5. Major Players of Alloy Steel

Table 6. Major Players of Others

Table 7. Global Bidirectional Zero-Leakage Triple Offset Frictionless Valve Sales by Type (2019-2024) & (K Units)

Table 8. Global Bidirectional Zero-Leakage Triple Offset Frictionless Valve Sales Market Share by Type (2019-2024)

Table 9. Global Bidirectional Zero-Leakage Triple Offset Frictionless Valve Revenue by Type (2019-2024) & (\$ million)

Table 10. Global Bidirectional Zero-Leakage Triple Offset Frictionless Valve Revenue Market Share by Type (2019-2024)

Table 11. Global Bidirectional Zero-Leakage Triple Offset Frictionless Valve Sale Price by Type (2019-2024) & (US\$/Unit)

Table 12. Global Bidirectional Zero-Leakage Triple Offset Frictionless Valve Sale by Application (2019-2024) & (K Units)

Table 13. Global Bidirectional Zero-Leakage Triple Offset Frictionless Valve Sale Market Share by Application (2019-2024)

Table 14. Global Bidirectional Zero-Leakage Triple Offset Frictionless Valve Revenue by Application (2019-2024) & (\$ million)

Table 15. Global Bidirectional Zero-Leakage Triple Offset Frictionless Valve Revenue Market Share by Application (2019-2024)

Table 16. Global Bidirectional Zero-Leakage Triple Offset Frictionless Valve Sale Price by Application (2019-2024) & (US\$/Unit)

Table 17. Global Bidirectional Zero-Leakage Triple Offset Frictionless Valve Sales by Company (2019-2024) & (K Units)

Table 18. Global Bidirectional Zero-Leakage Triple Offset Frictionless Valve Sales Market Share by Company (2019-2024)

Table 19. Global Bidirectional Zero-Leakage Triple Offset Frictionless Valve Revenue by Company (2019-2024) & (\$ millions)

Table 20. Global Bidirectional Zero-Leakage Triple Offset Frictionless Valve Revenue



Market Share by Company (2019-2024)

Table 21. Global Bidirectional Zero-Leakage Triple Offset Frictionless Valve Sale Price by Company (2019-2024) & (US\$/Unit)

Table 22. Key Manufacturers Bidirectional Zero-Leakage Triple Offset Frictionless Valve Producing Area Distribution and Sales Area

Table 23. Players Bidirectional Zero-Leakage Triple Offset Frictionless Valve Products Offered

Table 24. Bidirectional Zero-Leakage Triple Offset Frictionless Valve Concentration Ratio (CR3, CR5 and CR10) & (2019-2024)

Table 25. New Products and Potential Entrants

Table 26. Market M&A Activity & Strategy

Table 27. Global Bidirectional Zero-Leakage Triple Offset Frictionless Valve Sales by Geographic Region (2019-2024) & (K Units)

Table 28. Global Bidirectional Zero-Leakage Triple Offset Frictionless Valve Sales Market Share Geographic Region (2019-2024)

Table 29. Global Bidirectional Zero-Leakage Triple Offset Frictionless Valve Revenue by Geographic Region (2019-2024) & (\$ millions)

Table 30. Global Bidirectional Zero-Leakage Triple Offset Frictionless Valve Revenue Market Share by Geographic Region (2019-2024)

Table 31. Global Bidirectional Zero-Leakage Triple Offset Frictionless Valve Sales by Country/Region (2019-2024) & (K Units)

Table 32. Global Bidirectional Zero-Leakage Triple Offset Frictionless Valve Sales Market Share by Country/Region (2019-2024)

Table 33. Global Bidirectional Zero-Leakage Triple Offset Frictionless Valve Revenue by Country/Region (2019-2024) & (\$ millions)

Table 34. Global Bidirectional Zero-Leakage Triple Offset Frictionless Valve Revenue Market Share by Country/Region (2019-2024)

Table 35. Americas Bidirectional Zero-Leakage Triple Offset Frictionless Valve Sales by Country (2019-2024) & (K Units)

Table 36. Americas Bidirectional Zero-Leakage Triple Offset Frictionless Valve Sales Market Share by Country (2019-2024)

Table 37. Americas Bidirectional Zero-Leakage Triple Offset Frictionless Valve Revenue by Country (2019-2024) & (\$ millions)

Table 38. Americas Bidirectional Zero-Leakage Triple Offset Frictionless Valve Sales by Type (2019-2024) & (K Units)

Table 39. Americas Bidirectional Zero-Leakage Triple Offset Frictionless Valve Sales by Application (2019-2024) & (K Units)

Table 40. APAC Bidirectional Zero-Leakage Triple Offset Frictionless Valve Sales by Region (2019-2024) & (K Units)



- Table 41. APAC Bidirectional Zero-Leakage Triple Offset Frictionless Valve Sales Market Share by Region (2019-2024)
- Table 42. APAC Bidirectional Zero-Leakage Triple Offset Frictionless Valve Revenue by Region (2019-2024) & (\$ millions)
- Table 43. APAC Bidirectional Zero-Leakage Triple Offset Frictionless Valve Sales by Type (2019-2024) & (K Units)
- Table 44. APAC Bidirectional Zero-Leakage Triple Offset Frictionless Valve Sales by Application (2019-2024) & (K Units)
- Table 45. Europe Bidirectional Zero-Leakage Triple Offset Frictionless Valve Sales by Country (2019-2024) & (K Units)
- Table 46. Europe Bidirectional Zero-Leakage Triple Offset Frictionless Valve Revenue by Country (2019-2024) & (\$ millions)
- Table 47. Europe Bidirectional Zero-Leakage Triple Offset Frictionless Valve Sales by Type (2019-2024) & (K Units)
- Table 48. Europe Bidirectional Zero-Leakage Triple Offset Frictionless Valve Sales by Application (2019-2024) & (K Units)
- Table 49. Middle East & Africa Bidirectional Zero-Leakage Triple Offset Frictionless Valve Sales by Country (2019-2024) & (K Units)
- Table 50. Middle East & Africa Bidirectional Zero-Leakage Triple Offset Frictionless Valve Revenue Market Share by Country (2019-2024)
- Table 51. Middle East & Africa Bidirectional Zero-Leakage Triple Offset Frictionless Valve Sales by Type (2019-2024) & (K Units)
- Table 52. Middle East & Africa Bidirectional Zero-Leakage Triple Offset Frictionless Valve Sales by Application (2019-2024) & (K Units)
- Table 53. Key Market Drivers & Growth Opportunities of Bidirectional Zero-Leakage Triple Offset Frictionless Valve
- Table 54. Key Market Challenges & Risks of Bidirectional Zero-Leakage Triple Offset Frictionless Valve
- Table 55. Key Industry Trends of Bidirectional Zero-Leakage Triple Offset Frictionless Valve
- Table 56. Bidirectional Zero-Leakage Triple Offset Frictionless Valve Raw Material
- Table 57. Key Suppliers of Raw Materials
- Table 58. Bidirectional Zero-Leakage Triple Offset Frictionless Valve Distributors List
- Table 59. Bidirectional Zero-Leakage Triple Offset Frictionless Valve Customer List
- Table 60. Global Bidirectional Zero-Leakage Triple Offset Frictionless Valve Sales Forecast by Region (2025-2030) & (K Units)
- Table 61. Global Bidirectional Zero-Leakage Triple Offset Frictionless Valve Revenue Forecast by Region (2025-2030) & (\$ millions)
- Table 62. Americas Bidirectional Zero-Leakage Triple Offset Frictionless Valve Sales



Forecast by Country (2025-2030) & (K Units)

Table 63. Americas Bidirectional Zero-Leakage Triple Offset Frictionless Valve Annual Revenue Forecast by Country (2025-2030) & (\$ millions)

Table 64. APAC Bidirectional Zero-Leakage Triple Offset Frictionless Valve Sales Forecast by Region (2025-2030) & (K Units)

Table 65. APAC Bidirectional Zero-Leakage Triple Offset Frictionless Valve Annual Revenue Forecast by Region (2025-2030) & (\$ millions)

Table 66. Europe Bidirectional Zero-Leakage Triple Offset Frictionless Valve Sales Forecast by Country (2025-2030) & (K Units)

Table 67. Europe Bidirectional Zero-Leakage Triple Offset Frictionless Valve Revenue Forecast by Country (2025-2030) & (\$ millions)

Table 68. Middle East & Africa Bidirectional Zero-Leakage Triple Offset Frictionless Valve Sales Forecast by Country (2025-2030) & (K Units)

Table 69. Middle East & Africa Bidirectional Zero-Leakage Triple Offset Frictionless Valve Revenue Forecast by Country (2025-2030) & (\$ millions)

Table 70. Global Bidirectional Zero-Leakage Triple Offset Frictionless Valve Sales Forecast by Type (2025-2030) & (K Units)

Table 71. Global Bidirectional Zero-Leakage Triple Offset Frictionless Valve Revenue Forecast by Type (2025-2030) & (\$ millions)

Table 72. Global Bidirectional Zero-Leakage Triple Offset Frictionless Valve Sales Forecast by Application (2025-2030) & (K Units)

Table 73. Global Bidirectional Zero-Leakage Triple Offset Frictionless Valve Revenue Forecast by Application (2025-2030) & (\$ millions)

Table 74. ADAMS Armaturen GmbH Basic Information, Bidirectional Zero-Leakage Triple Offset Frictionless Valve Manufacturing Base, Sales Area and Its Competitors Table 75. ADAMS Armaturen GmbH Bidirectional Zero-Leakage Triple Offset Frictionless Valve Product Portfolios and Specifications

Table 76. ADAMS Armaturen GmbH Bidirectional Zero-Leakage Triple Offset Frictionless Valve Sales (K Units), Revenue (\$ Million), Price (US\$/Unit) and Gross Margin (2019-2024)

Table 77. ADAMS Armaturen GmbH Main Business

Table 78. ADAMS Armaturen GmbH Latest Developments

Table 79. Cameron Basic Information, Bidirectional Zero-Leakage Triple Offset Frictionless Valve Manufacturing Base, Sales Area and Its Competitors

Table 80. Cameron Bidirectional Zero-Leakage Triple Offset Frictionless Valve Product Portfolios and Specifications

Table 81. Cameron Bidirectional Zero-Leakage Triple Offset Frictionless Valve Sales (K Units), Revenue (\$ Million), Price (US\$/Unit) and Gross Margin (2019-2024)

Table 82. Cameron Main Business



Table 83. Cameron Latest Developments

Table 84. Emerson Basic Information, Bidirectional Zero-Leakage Triple Offset

Frictionless Valve Manufacturing Base, Sales Area and Its Competitors

Table 85. Emerson Bidirectional Zero-Leakage Triple Offset Frictionless Valve Product Portfolios and Specifications

Table 86. Emerson Bidirectional Zero-Leakage Triple Offset Frictionless Valve Sales (K

Units), Revenue (\$ Million), Price (US\$/Unit) and Gross Margin (2019-2024)

Table 87. Emerson Main Business

Table 88. Emerson Latest Developments

Table 89. L&T Valves Basic Information, Bidirectional Zero-Leakage Triple Offset

Frictionless Valve Manufacturing Base, Sales Area and Its Competitors

Table 90. L&T Valves Bidirectional Zero-Leakage Triple Offset Frictionless Valve

Product Portfolios and Specifications

Table 91. L&T Valves Bidirectional Zero-Leakage Triple Offset Frictionless Valve Sales

(K Units), Revenue (\$ Million), Price (US\$/Unit) and Gross Margin (2019-2024)

Table 92. L&T Valves Main Business

Table 93. L&T Valves Latest Developments

Table 94. Zwick Basic Information, Bidirectional Zero-Leakage Triple Offset Frictionless

Valve Manufacturing Base, Sales Area and Its Competitors

Table 95. Zwick Bidirectional Zero-Leakage Triple Offset Frictionless Valve Product

Portfolios and Specifications

Table 96. Zwick Bidirectional Zero-Leakage Triple Offset Frictionless Valve Sales (K

Units), Revenue (\$ Million), Price (US\$/Unit) and Gross Margin (2019-2024)

Table 97. Zwick Main Business

Table 98. Zwick Latest Developments

Table 99. The Weir Group Basic Information, Bidirectional Zero-Leakage Triple Offset

Frictionless Valve Manufacturing Base, Sales Area and Its Competitors

Table 100. The Weir Group Bidirectional Zero-Leakage Triple Offset Frictionless Valve

Product Portfolios and Specifications

Table 101. The Weir Group Bidirectional Zero-Leakage Triple Offset Frictionless Valve

Sales (K Units), Revenue (\$ Million), Price (US\$/Unit) and Gross Margin (2019-2024)

Table 102. The Weir Group Main Business

Table 103. The Weir Group Latest Developments

Table 104. Bray International Basic Information, Bidirectional Zero-Leakage Triple

Offset Frictionless Valve Manufacturing Base, Sales Area and Its Competitors

Table 105. Bray International Bidirectional Zero-Leakage Triple Offset Frictionless Valve

Product Portfolios and Specifications

Table 106. Bray International Bidirectional Zero-Leakage Triple Offset Frictionless Valve

Sales (K Units), Revenue (\$ Million), Price (US\$/Unit) and Gross Margin (2019-2024)



Table 107. Bray International Main Business

Table 108. Bray International Latest Developments

Table 109. Hobbs Valve Basic Information, Bidirectional Zero-Leakage Triple Offset

Frictionless Valve Manufacturing Base, Sales Area and Its Competitors

Table 110. Hobbs Valve Bidirectional Zero-Leakage Triple Offset Frictionless Valve Product Portfolios and Specifications

Table 111. Hobbs Valve Bidirectional Zero-Leakage Triple Offset Frictionless Valve

Sales (K Units), Revenue (\$ Million), Price (US\$/Unit) and Gross Margin (2019-2024)

Table 112. Hobbs Valve Main Business

Table 113. Hobbs Valve Latest Developments

Table 114. Pentair Valves & Controls Basic Information, Bidirectional Zero-Leakage

Triple Offset Frictionless Valve Manufacturing Base, Sales Area and Its Competitors

Table 115. Pentair Valves & Controls Bidirectional Zero-Leakage Triple Offset

Frictionless Valve Product Portfolios and Specifications

Table 116. Pentair Valves & Controls Bidirectional Zero-Leakage Triple Offset Frictionless Valve Sales (K Units), Revenue (\$ Million), Price (US\$/Unit) and Gross Margin (2019-2024)

Table 117. Pentair Valves & Controls Main Business

Table 118. Pentair Valves & Controls Latest Developments

Table 119. JC Valves Basic Information, Bidirectional Zero-Leakage Triple Offset

Frictionless Valve Manufacturing Base, Sales Area and Its Competitors

Table 120. JC Valves Bidirectional Zero-Leakage Triple Offset Frictionless Valve

Product Portfolios and Specifications

Table 121. JC Valves Bidirectional Zero-Leakage Triple Offset Frictionless Valve Sales

(K Units), Revenue (\$ Million), Price (US\$/Unit) and Gross Margin (2019-2024)

Table 122. JC Valves Main Business

Table 123. JC Valves Latest Developments

Table 124. Velan Basic Information, Bidirectional Zero-Leakage Triple Offset

Frictionless Valve Manufacturing Base, Sales Area and Its Competitors

Table 125. Velan Bidirectional Zero-Leakage Triple Offset Frictionless Valve Product Portfolios and Specifications

Table 126. Velan Bidirectional Zero-Leakage Triple Offset Frictionless Valve Sales (K

Units), Revenue (\$ Million), Price (US\$/Unit) and Gross Margin (2019-2024)

Table 127. Velan Main Business

Table 128. Velan Latest Developments

Table 129. Dembla Valves Ltd Basic Information, Bidirectional Zero-Leakage Triple

Offset Frictionless Valve Manufacturing Base, Sales Area and Its Competitors

Table 130. Dembla Valves Ltd Bidirectional Zero-Leakage Triple Offset Frictionless

Valve Product Portfolios and Specifications



Table 131. Dembla Valves Ltd Bidirectional Zero-Leakage Triple Offset Frictionless Valve Sales (K Units), Revenue (\$ Million), Price (US\$/Unit) and Gross Margin (2019-2024)

Table 132. Dembla Valves Ltd Main Business

Table 133. Dembla Valves Ltd Latest Developments

Table 134. CRANE ChemPharma? Energy Basic Information, Bidirectional Zero-Leakage Triple Offset Frictionless Valve Manufacturing Base, Sales Area and Its Competitors

Table 135. CRANE ChemPharma? Energy Bidirectional Zero-Leakage Triple Offset Frictionless Valve Product Portfolios and Specifications

Table 136. CRANE ChemPharma? Energy Bidirectional Zero-Leakage Triple Offset Frictionless Valve Sales (K Units), Revenue (\$ Million), Price (US\$/Unit) and Gross Margin (2019-2024)

Table 137. CRANE ChemPharma? Energy Main Business

Table 138. CRANE ChemPharma? Energy Latest Developments

Table 139. Flowserve Basic Information, Bidirectional Zero-Leakage Triple Offset Frictionless Valve Manufacturing Base, Sales Area and Its Competitors

Table 140. Flowserve Bidirectional Zero-Leakage Triple Offset Frictionless Valve Product Portfolios and Specifications

Table 141. Flowserve Bidirectional Zero-Leakage Triple Offset Frictionless Valve Sales (K Units), Revenue (\$ Million), Price (US\$/Unit) and Gross Margin (2019-2024)

Table 142. Flowserve Main Business

Table 143. Flowserve Latest Developments

Table 144. ASC Engineered Solutions Basic Information, Bidirectional Zero-Leakage Triple Offset Frictionless Valve Manufacturing Base, Sales Area and Its Competitors Table 145. ASC Engineered Solutions Bidirectional Zero-Leakage Triple Offset Frictionless Valve Product Portfolios and Specifications

Table 146. ASC Engineered Solutions Bidirectional Zero-Leakage Triple Offset Frictionless Valve Sales (K Units), Revenue (\$ Million), Price (US\$/Unit) and Gross Margin (2019-2024)

Table 147. ASC Engineered Solutions Main Business

Table 148. ASC Engineered Solutions Latest Developments

Table 149. Wuzhou Valve Basic Information, Bidirectional Zero-Leakage Triple Offset Frictionless Valve Manufacturing Base, Sales Area and Its Competitors

Table 150. Wuzhou Valve Bidirectional Zero-Leakage Triple Offset Frictionless Valve Product Portfolios and Specifications

Table 151. Wuzhou Valve Bidirectional Zero-Leakage Triple Offset Frictionless Valve Sales (K Units), Revenue (\$ Million), Price (US\$/Unit) and Gross Margin (2019-2024) Table 152. Wuzhou Valve Main Business



Table 153. Wuzhou Valve Latest Developments

Table 154. SWI Basic Information, Bidirectional Zero-Leakage Triple Offset Frictionless Valve Manufacturing Base, Sales Area and Its Competitors

Table 155. SWI Bidirectional Zero-Leakage Triple Offset Frictionless Valve Product Portfolios and Specifications

Table 156. SWI Bidirectional Zero-Leakage Triple Offset Frictionless Valve Sales (K

Units), Revenue (\$ Million), Price (US\$/Unit) and Gross Margin (2019-2024)

Table 157. SWI Main Business

Table 158. SWI Latest Developments

Table 159. Neway Basic Information, Bidirectional Zero-Leakage Triple Offset

Frictionless Valve Manufacturing Base, Sales Area and Its Competitors

Table 160. Neway Bidirectional Zero-Leakage Triple Offset Frictionless Valve Product Portfolios and Specifications

Table 161. Neway Bidirectional Zero-Leakage Triple Offset Frictionless Valve Sales (K

Units), Revenue (\$ Million), Price (US\$/Unit) and Gross Margin (2019-2024)

Table 162. Neway Main Business

Table 163. Neway Latest Developments



List Of Figures

LIST OF FIGURES

- Figure 1. Picture of Bidirectional Zero-Leakage Triple Offset Frictionless Valve
- Figure 2. Bidirectional Zero-Leakage Triple Offset Frictionless Valve Report Years Considered
- Figure 3. Research Objectives
- Figure 4. Research Methodology
- Figure 5. Research Process and Data Source
- Figure 6. Global Bidirectional Zero-Leakage Triple Offset Frictionless Valve Sales Growth Rate 2019-2030 (K Units)
- Figure 7. Global Bidirectional Zero-Leakage Triple Offset Frictionless Valve Revenue Growth Rate 2019-2030 (\$ millions)
- Figure 8. Bidirectional Zero-Leakage Triple Offset Frictionless Valve Sales by Geographic Region (2019, 2023 & 2030) & (\$ millions)
- Figure 9. Bidirectional Zero-Leakage Triple Offset Frictionless Valve Sales Market Share by Country/Region (2023)
- Figure 10. Bidirectional Zero-Leakage Triple Offset Frictionless Valve Sales Market Share by Country/Region (2019, 2023 & 2030)
- Figure 11. Product Picture of Carbon Steel
- Figure 12. Product Picture of Stainless Steel
- Figure 13. Product Picture of Alloy Steel
- Figure 14. Product Picture of Others
- Figure 15. Global Bidirectional Zero-Leakage Triple Offset Frictionless Valve Sales Market Share by Type in 2023
- Figure 16. Global Bidirectional Zero-Leakage Triple Offset Frictionless Valve Revenue Market Share by Type (2019-2024)
- Figure 17. Bidirectional Zero-Leakage Triple Offset Frictionless Valve Consumed in Oil and Gas
- Figure 18. Global Bidirectional Zero-Leakage Triple Offset Frictionless Valve Market: Oil and Gas (2019-2024) & (K Units)
- Figure 19. Bidirectional Zero-Leakage Triple Offset Frictionless Valve Consumed in Petrochemical
- Figure 20. Global Bidirectional Zero-Leakage Triple Offset Frictionless Valve Market: Petrochemical (2019-2024) & (K Units)
- Figure 21. Bidirectional Zero-Leakage Triple Offset Frictionless Valve Consumed in Energy Power Generation
- Figure 22. Global Bidirectional Zero-Leakage Triple Offset Frictionless Valve Market:



Energy Power Generation (2019-2024) & (K Units)

Figure 23. Bidirectional Zero-Leakage Triple Offset Frictionless Valve Consumed in Others

Figure 24. Global Bidirectional Zero-Leakage Triple Offset Frictionless Valve Market: Others (2019-2024) & (K Units)

Figure 25. Global Bidirectional Zero-Leakage Triple Offset Frictionless Valve Sale Market Share by Application (2023)

Figure 26. Global Bidirectional Zero-Leakage Triple Offset Frictionless Valve Revenue Market Share by Application in 2023

Figure 27. Bidirectional Zero-Leakage Triple Offset Frictionless Valve Sales by Company in 2023 (K Units)

Figure 28. Global Bidirectional Zero-Leakage Triple Offset Frictionless Valve Sales Market Share by Company in 2023

Figure 29. Bidirectional Zero-Leakage Triple Offset Frictionless Valve Revenue by Company in 2023 (\$ millions)

Figure 30. Global Bidirectional Zero-Leakage Triple Offset Frictionless Valve Revenue Market Share by Company in 2023

Figure 31. Global Bidirectional Zero-Leakage Triple Offset Frictionless Valve Sales Market Share by Geographic Region (2019-2024)

Figure 32. Global Bidirectional Zero-Leakage Triple Offset Frictionless Valve Revenue Market Share by Geographic Region in 2023

Figure 33. Americas Bidirectional Zero-Leakage Triple Offset Frictionless Valve Sales 2019-2024 (K Units)

Figure 34. Americas Bidirectional Zero-Leakage Triple Offset Frictionless Valve Revenue 2019-2024 (\$ millions)

Figure 35. APAC Bidirectional Zero-Leakage Triple Offset Frictionless Valve Sales 2019-2024 (K Units)

Figure 36. APAC Bidirectional Zero-Leakage Triple Offset Frictionless Valve Revenue 2019-2024 (\$ millions)

Figure 37. Europe Bidirectional Zero-Leakage Triple Offset Frictionless Valve Sales 2019-2024 (K Units)

Figure 38. Europe Bidirectional Zero-Leakage Triple Offset Frictionless Valve Revenue 2019-2024 (\$ millions)

Figure 39. Middle East & Africa Bidirectional Zero-Leakage Triple Offset Frictionless Valve Sales 2019-2024 (K Units)

Figure 40. Middle East & Africa Bidirectional Zero-Leakage Triple Offset Frictionless Valve Revenue 2019-2024 (\$ millions)

Figure 41. Americas Bidirectional Zero-Leakage Triple Offset Frictionless Valve Sales Market Share by Country in 2023



Figure 42. Americas Bidirectional Zero-Leakage Triple Offset Frictionless Valve Revenue Market Share by Country (2019-2024)

Figure 43. Americas Bidirectional Zero-Leakage Triple Offset Frictionless Valve Sales Market Share by Type (2019-2024)

Figure 44. Americas Bidirectional Zero-Leakage Triple Offset Frictionless Valve Sales Market Share by Application (2019-2024)

Figure 45. United States Bidirectional Zero-Leakage Triple Offset Frictionless Valve Revenue Growth 2019-2024 (\$ millions)

Figure 46. Canada Bidirectional Zero-Leakage Triple Offset Frictionless Valve Revenue Growth 2019-2024 (\$ millions)

Figure 47. Mexico Bidirectional Zero-Leakage Triple Offset Frictionless Valve Revenue Growth 2019-2024 (\$ millions)

Figure 48. Brazil Bidirectional Zero-Leakage Triple Offset Frictionless Valve Revenue Growth 2019-2024 (\$ millions)

Figure 49. APAC Bidirectional Zero-Leakage Triple Offset Frictionless Valve Sales Market Share by Region in 2023

Figure 50. APAC Bidirectional Zero-Leakage Triple Offset Frictionless Valve Revenue Market Share by Region (2019-2024)

Figure 51. APAC Bidirectional Zero-Leakage Triple Offset Frictionless Valve Sales Market Share by Type (2019-2024)

Figure 52. APAC Bidirectional Zero-Leakage Triple Offset Frictionless Valve Sales Market Share by Application (2019-2024)

Figure 53. China Bidirectional Zero-Leakage Triple Offset Frictionless Valve Revenue Growth 2019-2024 (\$ millions)

Figure 54. Japan Bidirectional Zero-Leakage Triple Offset Frictionless Valve Revenue Growth 2019-2024 (\$ millions)

Figure 55. South Korea Bidirectional Zero-Leakage Triple Offset Frictionless Valve Revenue Growth 2019-2024 (\$ millions)

Figure 56. Southeast Asia Bidirectional Zero-Leakage Triple Offset Frictionless Valve Revenue Growth 2019-2024 (\$ millions)

Figure 57. India Bidirectional Zero-Leakage Triple Offset Frictionless Valve Revenue Growth 2019-2024 (\$ millions)

Figure 58. Australia Bidirectional Zero-Leakage Triple Offset Frictionless Valve Revenue Growth 2019-2024 (\$ millions)

Figure 59. China Taiwan Bidirectional Zero-Leakage Triple Offset Frictionless Valve Revenue Growth 2019-2024 (\$ millions)

Figure 60. Europe Bidirectional Zero-Leakage Triple Offset Frictionless Valve Sales Market Share by Country in 2023

Figure 61. Europe Bidirectional Zero-Leakage Triple Offset Frictionless Valve Revenue



Market Share by Country (2019-2024)

Figure 62. Europe Bidirectional Zero-Leakage Triple Offset Frictionless Valve Sales Market Share by Type (2019-2024)

Figure 63. Europe Bidirectional Zero-Leakage Triple Offset Frictionless Valve Sales Market Share by Application (2019-2024)

Figure 64. Germany Bidirectional Zero-Leakage Triple Offset Frictionless Valve Revenue Growth 2019-2024 (\$ millions)

Figure 65. France Bidirectional Zero-Leakage Triple Offset Frictionless Valve Revenue Growth 2019-2024 (\$ millions)

Figure 66. UK Bidirectional Zero-Leakage Triple Offset Frictionless Valve Revenue Growth 2019-2024 (\$ millions)

Figure 67. Italy Bidirectional Zero-Leakage Triple Offset Frictionless Valve Revenue Growth 2019-2024 (\$ millions)

Figure 68. Russia Bidirectional Zero-Leakage Triple Offset Frictionless Valve Revenue Growth 2019-2024 (\$ millions)

Figure 69. Middle East & Africa Bidirectional Zero-Leakage Triple Offset Frictionless Valve Sales Market Share by Country (2019-2024)

Figure 70. Middle East & Africa Bidirectional Zero-Leakage Triple Offset Frictionless Valve Sales Market Share by Type (2019-2024)

Figure 71. Middle East & Africa Bidirectional Zero-Leakage Triple Offset Frictionless Valve Sales Market Share by Application (2019-2024)

Figure 72. Egypt Bidirectional Zero-Leakage Triple Offset Frictionless Valve Revenue Growth 2019-2024 (\$ millions)

Figure 73. South Africa Bidirectional Zero-Leakage Triple Offset Frictionless Valve Revenue Growth 2019-2024 (\$ millions)

Figure 74. Israel Bidirectional Zero-Leakage Triple Offset Frictionless Valve Revenue Growth 2019-2024 (\$ millions)

Figure 75. Turkey Bidirectional Zero-Leakage Triple Offset Frictionless Valve Revenue Growth 2019-2024 (\$ millions)

Figure 76. GCC Countries Bidirectional Zero-Leakage Triple Offset Frictionless Valve Revenue Growth 2019-2024 (\$ millions)

Figure 77. Manufacturing Cost Structure Analysis of Bidirectional Zero-Leakage Triple Offset Frictionless Valve in 2023

Figure 78. Manufacturing Process Analysis of Bidirectional Zero-Leakage Triple Offset Frictionless Valve

Figure 79. Industry Chain Structure of Bidirectional Zero-Leakage Triple Offset Frictionless Valve

Figure 80. Channels of Distribution

Figure 81. Global Bidirectional Zero-Leakage Triple Offset Frictionless Valve Sales



Market Forecast by Region (2025-2030)

Figure 82. Global Bidirectional Zero-Leakage Triple Offset Frictionless Valve Revenue Market Share Forecast by Region (2025-2030)

Figure 83. Global Bidirectional Zero-Leakage Triple Offset Frictionless Valve Sales Market Share Forecast by Type (2025-2030)

Figure 84. Global Bidirectional Zero-Leakage Triple Offset Frictionless Valve Revenue Market Share Forecast by Type (2025-2030)

Figure 85. Global Bidirectional Zero-Leakage Triple Offset Frictionless Valve Sales Market Share Forecast by Application (2025-2030)

Figure 86. Global Bidirectional Zero-Leakage Triple Offset Frictionless Valve Revenue Market Share Forecast by Application (2025-2030)



I would like to order

Product name: Global Bidirectional Zero-Leakage Triple Offset Frictionless Valve Market Growth

2024-2030

Product link: https://marketpublishers.com/r/GF759D4A93D2EN.html

Price: US\$ 3,660.00 (Single User License / Electronic Delivery)

If you want to order Corporate License or Hard Copy, please, contact our Customer

Service:

info@marketpublishers.com

Payment

First name:

To pay by Credit Card (Visa, MasterCard, American Express, PayPal), please, click button on product page https://marketpublishers.com/r/GF759D4A93D2EN.html

To pay by Wire Transfer, please, fill in your contact details in the form below:

Last name:	
Email:	
Company:	
Address:	
City:	
Zip code:	
Country:	
Tel:	
Fax:	
Your message:	
	**All fields are required
	Custumer signature

Please, note that by ordering from marketpublishers.com you are agreeing to our Terms & Conditions at https://marketpublishers.com/docs/terms.html

To place an order via fax simply print this form, fill in the information below and fax the completed form to +44 20 7900 3970



