

# Global BGO Crystals for PET Detector Market Growth 2023-2029

https://marketpublishers.com/r/G0C5E9BE5227EN.html

Date: November 2023

Pages: 101

Price: US\$ 3,660.00 (Single User License)

ID: G0C5E9BE5227EN

# **Abstracts**

The report requires updating with new data and is sent in 48 hours after order is placed.

According to our LPI (LP Information) latest study, the global BGO Crystals for PET Detector market size was valued at US\$ million in 2022. With growing demand in downstream market, the BGO Crystals for PET Detector is forecast to a readjusted size of US\$ million by 2029 with a CAGR of % during review period.

The research report highlights the growth potential of the global BGO Crystals for PET Detector market. BGO Crystals for PET Detector are expected to show stable growth in the future market. However, product differentiation, reducing costs, and supply chain optimization remain crucial for the widespread adoption of BGO Crystals for PET Detector. Market players need to invest in research and development, forge strategic partnerships, and align their offerings with evolving consumer preferences to capitalize on the immense opportunities presented by the BGO Crystals for PET Detector market.

### Key Features:

The report on BGO Crystals for PET Detector market reflects various aspects and provide valuable insights into the industry.

Market Size and Growth: The research report provide an overview of the current size and growth of the BGO Crystals for PET Detector market. It may include historical data, market segmentation by Type (e.g., Czochralski Method, Bridgman Method), and regional breakdowns.

Market Drivers and Challenges: The report can identify and analyse the factors driving



the growth of the BGO Crystals for PET Detector market, such as government regulations, environmental concerns, technological advancements, and changing consumer preferences. It can also highlight the challenges faced by the industry, including infrastructure limitations, range anxiety, and high upfront costs.

Competitive Landscape: The research report provides analysis of the competitive landscape within the BGO Crystals for PET Detector market. It includes profiles of key players, their market share, strategies, and product offerings. The report can also highlight emerging players and their potential impact on the market.

Technological Developments: The research report can delve into the latest technological developments in the BGO Crystals for PET Detector industry. This include advancements in BGO Crystals for PET Detector technology, BGO Crystals for PET Detector new entrants, BGO Crystals for PET Detector new investment, and other innovations that are shaping the future of BGO Crystals for PET Detector.

Downstream Procumbent Preference: The report can shed light on customer procumbent behaviour and adoption trends in the BGO Crystals for PET Detector market. It includes factors influencing customer ' purchasing decisions, preferences for BGO Crystals for PET Detector product.

Government Policies and Incentives: The research report analyse the impact of government policies and incentives on the BGO Crystals for PET Detector market. This may include an assessment of regulatory frameworks, subsidies, tax incentives, and other measures aimed at promoting BGO Crystals for PET Detector market. The report also evaluates the effectiveness of these policies in driving market growth.

Environmental Impact and Sustainability: The research report assess the environmental impact and sustainability aspects of the BGO Crystals for PET Detector market.

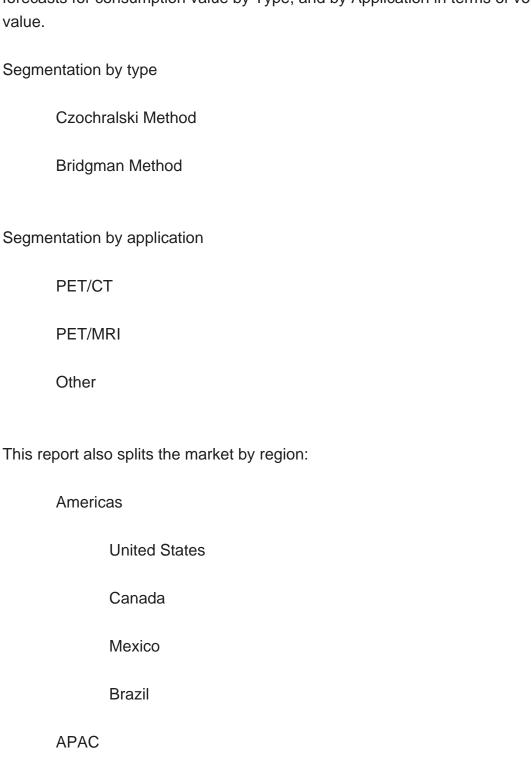
Market Forecasts and Future Outlook: Based on the analysis conducted, the research report provide market forecasts and outlook for the BGO Crystals for PET Detector industry. This includes projections of market size, growth rates, regional trends, and predictions on technological advancements and policy developments.

Recommendations and Opportunities: The report conclude with recommendations for industry stakeholders, policymakers, and investors. It highlights potential opportunities for market players to capitalize on emerging trends, overcome challenges, and contribute to the growth and development of the BGO Crystals for PET Detector market.



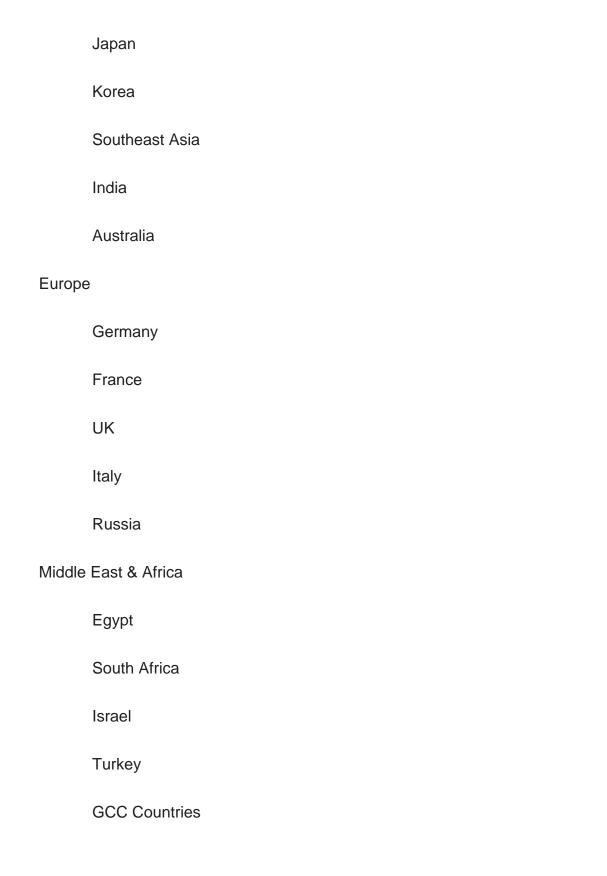
# Market Segmentation:

BGO Crystals for PET Detector market is split by Type and by Application. For the period 2018-2029, the growth among segments provides accurate calculations and forecasts for consumption value by Type, and by Application in terms of volume and value.



China





The below companies that are profiled have been selected based on inputs gathered from primary experts and analyzing the company's coverage, product portfolio, its market penetration.



Luxium Solutions
Crytur
Dynasil (Hilger Crystals)
Rexon Components
Amcrys
Shanghai SICCAS
Meishan Boya Advanced Materials
Epic Crystal
Key Questions Addressed in this Report
What is the 10-year outlook for the global BGO Crystals for PET Detector market?
What factors are driving BGO Crystals for PET Detector market growth, globally and by region?
Which technologies are poised for the fastest growth by market and region?
How do BGO Crystals for PET Detector market opportunities vary by end market size?
How does BGO Crystals for PET Detector break out type, application?



# **Contents**

The report requires updating with new data and is sent in 48 hours after order is placed.

According to our LPI (LP Information) latest study, the global BGO Crystals for PET Detector market size was valued at US\$ million in 2022. With growing demand in downstream market, the BGO Crystals for PET Detector is forecast to a readjusted size of US\$ million by 2029 with a CAGR of % during review period.

The research report highlights the growth potential of the global BGO Crystals for PET Detector market. BGO Crystals for PET Detector are expected to show stable growth in the future market. However, product differentiation, reducing costs, and supply chain optimization remain crucial for the widespread adoption of BGO Crystals for PET Detector. Market players need to invest in research and development, forge strategic partnerships, and align their offerings with evolving consumer preferences to capitalize on the immense opportunities presented by the BGO Crystals for PET Detector market.

## Key Features:

The report on BGO Crystals for PET Detector market reflects various aspects and provide valuable insights into the industry.

Market Size and Growth: The research report provide an overview of the current size and growth of the BGO Crystals for PET Detector market. It may include historical data, market segmentation by Type (e.g., Czochralski Method, Bridgman Method), and regional breakdowns.

Market Drivers and Challenges: The report can identify and analyse the factors driving the growth of the BGO Crystals for PET Detector market, such as government regulations, environmental concerns, technological advancements, and changing consumer preferences. It can also highlight the challenges faced by the industry, including infrastructure limitations, range anxiety, and high upfront costs.

Competitive Landscape: The research report provides analysis of the competitive landscape within the BGO Crystals for PET Detector market. It includes profiles of key players, their market share, strategies, and product offerings. The report can also highlight emerging players and their potential impact on the market.



Technological Developments: The research report can delve into the latest technological developments in the BGO Crystals for PET Detector industry. This include advancements in BGO Crystals for PET Detector technology, BGO Crystals for PET Detector new entrants, BGO Crystals for PET Detector new investment, and other innovations that are shaping the future of BGO Crystals for PET Detector.

Downstream Procumbent Preference: The report can shed light on customer procumbent behaviour and adoption trends in the BGO Crystals for PET Detector market. It includes factors influencing customer ' purchasing decisions, preferences for BGO Crystals for PET Detector product.

Government Policies and Incentives: The research report analyse the impact of government policies and incentives on the BGO Crystals for PET Detector market. This may include an assessment of regulatory frameworks, subsidies, tax incentives, and other measures aimed at promoting BGO Crystals for PET Detector market. The report also evaluates the effectiveness of these policies in driving market growth.

Environmental Impact and Sustainability: The research report assess the environmental impact and sustainability aspects of the BGO Crystals for PET Detector market.

Market Forecasts and Future Outlook: Based on the analysis conducted, the research report provide market forecasts and outlook for the BGO Crystals for PET Detector industry. This includes projections of market size, growth rates, regional trends, and predictions on technological advancements and policy developments.

Recommendations and Opportunities: The report conclude with recommendations for industry stakeholders, policymakers, and investors. It highlights potential opportunities for market players to capitalize on emerging trends, overcome challenges, and contribute to the growth and development of the BGO Crystals for PET Detector market.

#### Market Segmentation:

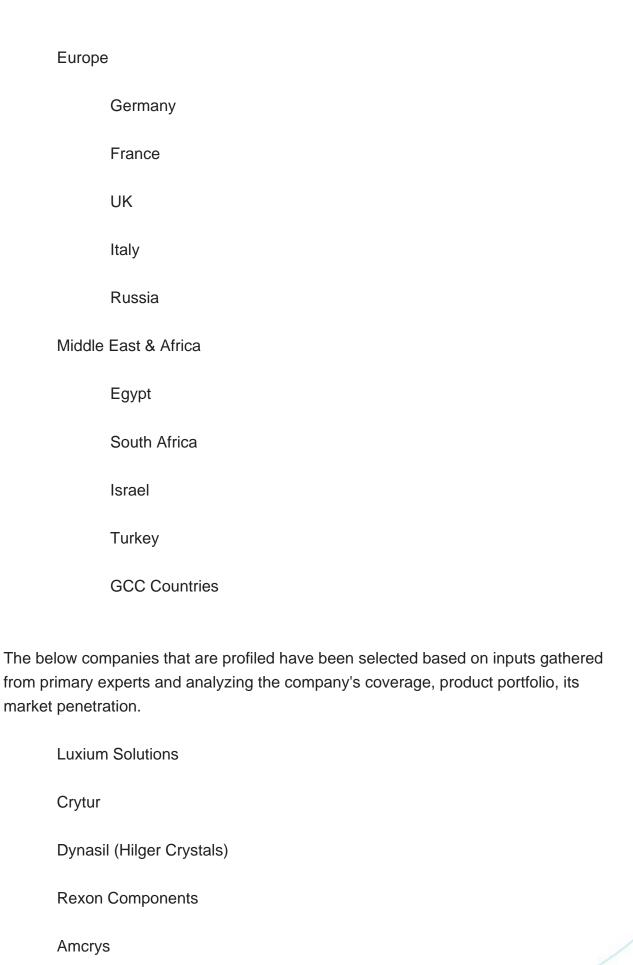
BGO Crystals for PET Detector market is split by Type and by Application. For the period 2018-2029, the growth among segments provides accurate calculations and forecasts for consumption value by Type, and by Application in terms of volume and value.

Segmentation by type



Czochi	ralski Method
Bridgm	an Method
Segmentation	by application
PET/C	Т
PET/M	RI
Other	
This report als	o splits the market by region:
Americ	eas
	United States
	Canada
	Mexico
	Brazil
APAC	
	China
	Japan
	Korea
	Southeast Asia
	India
	Australia







Shanghai SICCAS

Meishan Boya Advanced Materials

**Epic Crystal** 

Key Questions Addressed in this Report

What is the 10-year outlook for the global BGO Crystals for PET Detector market?

What factors are driving BGO Crystals for PET Detector market growth, globally and by region?

Which technologies are poised for the fastest growth by market and region?

How do BGO Crystals for PET Detector market opportunities vary by end market size?

How does BGO Crystals for PET Detector break out type, application?



# **List Of Tables**

#### LIST OF TABLES

- Table 1. BGO Crystals for PET Detector Annual Sales CAGR by Geographic Region (2018, 2022 & 2029) & (\$ millions)
- Table 2. BGO Crystals for PET Detector Annual Sales CAGR by Country/Region (2018, 2022 & 2029) & (\$ millions)
- Table 3. Major Players of Czochralski Method
- Table 4. Major Players of Bridgman Method
- Table 5. Global BGO Crystals for PET Detector Sales by Type (2018-2023) & (Tons)
- Table 6. Global BGO Crystals for PET Detector Sales Market Share by Type (2018-2023)
- Table 7. Global BGO Crystals for PET Detector Revenue by Type (2018-2023) & (\$million)
- Table 8. Global BGO Crystals for PET Detector Revenue Market Share by Type (2018-2023)
- Table 9. Global BGO Crystals for PET Detector Sale Price by Type (2018-2023) & (US\$/Ton)
- Table 10. Global BGO Crystals for PET Detector Sales by Application (2018-2023) & (Tons)
- Table 11. Global BGO Crystals for PET Detector Sales Market Share by Application (2018-2023)
- Table 12. Global BGO Crystals for PET Detector Revenue by Application (2018-2023)
- Table 13. Global BGO Crystals for PET Detector Revenue Market Share by Application (2018-2023)
- Table 14. Global BGO Crystals for PET Detector Sale Price by Application (2018-2023) & (US\$/Ton)
- Table 15. Global BGO Crystals for PET Detector Sales by Company (2018-2023) & (Tons)
- Table 16. Global BGO Crystals for PET Detector Sales Market Share by Company (2018-2023)
- Table 17. Global BGO Crystals for PET Detector Revenue by Company (2018-2023) (\$ Millions)
- Table 18. Global BGO Crystals for PET Detector Revenue Market Share by Company (2018-2023)
- Table 19. Global BGO Crystals for PET Detector Sale Price by Company (2018-2023) & (US\$/Ton)
- Table 20. Key Manufacturers BGO Crystals for PET Detector Producing Area



Distribution and Sales Area

Table 21. Players BGO Crystals for PET Detector Products Offered

Table 22. BGO Crystals for PET Detector Concentration Ratio (CR3, CR5 and CR10) & (2018-2023)

Table 23. New Products and Potential Entrants

Table 24. Mergers & Acquisitions, Expansion

Table 25. Global BGO Crystals for PET Detector Sales by Geographic Region (2018-2023) & (Tons)

Table 26. Global BGO Crystals for PET Detector Sales Market Share Geographic Region (2018-2023)

Table 27. Global BGO Crystals for PET Detector Revenue by Geographic Region (2018-2023) & (\$ millions)

Table 28. Global BGO Crystals for PET Detector Revenue Market Share by Geographic Region (2018-2023)

Table 29. Global BGO Crystals for PET Detector Sales by Country/Region (2018-2023) & (Tons)

Table 30. Global BGO Crystals for PET Detector Sales Market Share by Country/Region (2018-2023)

Table 31. Global BGO Crystals for PET Detector Revenue by Country/Region (2018-2023) & (\$ millions)

Table 32. Global BGO Crystals for PET Detector Revenue Market Share by Country/Region (2018-2023)

Table 33. Americas BGO Crystals for PET Detector Sales by Country (2018-2023) & (Tons)

Table 34. Americas BGO Crystals for PET Detector Sales Market Share by Country (2018-2023)

Table 35. Americas BGO Crystals for PET Detector Revenue by Country (2018-2023) & (\$ Millions)

Table 36. Americas BGO Crystals for PET Detector Revenue Market Share by Country (2018-2023)

Table 37. Americas BGO Crystals for PET Detector Sales by Type (2018-2023) & (Tons)

Table 38. Americas BGO Crystals for PET Detector Sales by Application (2018-2023) & (Tons)

Table 39. APAC BGO Crystals for PET Detector Sales by Region (2018-2023) & (Tons)

Table 40. APAC BGO Crystals for PET Detector Sales Market Share by Region (2018-2023)

Table 41. APAC BGO Crystals for PET Detector Revenue by Region (2018-2023) & (\$ Millions)



- Table 42. APAC BGO Crystals for PET Detector Revenue Market Share by Region (2018-2023)
- Table 43. APAC BGO Crystals for PET Detector Sales by Type (2018-2023) & (Tons)
- Table 44. APAC BGO Crystals for PET Detector Sales by Application (2018-2023) & (Tons)
- Table 45. Europe BGO Crystals for PET Detector Sales by Country (2018-2023) & (Tons)
- Table 46. Europe BGO Crystals for PET Detector Sales Market Share by Country (2018-2023)
- Table 47. Europe BGO Crystals for PET Detector Revenue by Country (2018-2023) & (\$ Millions)
- Table 48. Europe BGO Crystals for PET Detector Revenue Market Share by Country (2018-2023)
- Table 49. Europe BGO Crystals for PET Detector Sales by Type (2018-2023) & (Tons)
- Table 50. Europe BGO Crystals for PET Detector Sales by Application (2018-2023) & (Tons)
- Table 51. Middle East & Africa BGO Crystals for PET Detector Sales by Country (2018-2023) & (Tons)
- Table 52. Middle East & Africa BGO Crystals for PET Detector Sales Market Share by Country (2018-2023)
- Table 53. Middle East & Africa BGO Crystals for PET Detector Revenue by Country (2018-2023) & (\$ Millions)
- Table 54. Middle East & Africa BGO Crystals for PET Detector Revenue Market Share by Country (2018-2023)
- Table 55. Middle East & Africa BGO Crystals for PET Detector Sales by Type (2018-2023) & (Tons)
- Table 56. Middle East & Africa BGO Crystals for PET Detector Sales by Application (2018-2023) & (Tons)
- Table 57. Key Market Drivers & Growth Opportunities of BGO Crystals for PET Detector
- Table 58. Key Market Challenges & Risks of BGO Crystals for PET Detector
- Table 59. Key Industry Trends of BGO Crystals for PET Detector
- Table 60. BGO Crystals for PET Detector Raw Material
- Table 61. Key Suppliers of Raw Materials
- Table 62. BGO Crystals for PET Detector Distributors List
- Table 63. BGO Crystals for PET Detector Customer List
- Table 64. Global BGO Crystals for PET Detector Sales Forecast by Region (2024-2029) & (Tons)
- Table 65. Global BGO Crystals for PET Detector Revenue Forecast by Region (2024-2029) & (\$ millions)



Table 66. Americas BGO Crystals for PET Detector Sales Forecast by Country (2024-2029) & (Tons)

Table 67. Americas BGO Crystals for PET Detector Revenue Forecast by Country (2024-2029) & (\$ millions)

Table 68. APAC BGO Crystals for PET Detector Sales Forecast by Region (2024-2029) & (Tons)

Table 69. APAC BGO Crystals for PET Detector Revenue Forecast by Region (2024-2029) & (\$ millions)

Table 70. Europe BGO Crystals for PET Detector Sales Forecast by Country (2024-2029) & (Tons)

Table 71. Europe BGO Crystals for PET Detector Revenue Forecast by Country (2024-2029) & (\$ millions)

Table 72. Middle East & Africa BGO Crystals for PET Detector Sales Forecast by Country (2024-2029) & (Tons)

Table 73. Middle East & Africa BGO Crystals for PET Detector Revenue Forecast by Country (2024-2029) & (\$ millions)

Table 74. Global BGO Crystals for PET Detector Sales Forecast by Type (2024-2029) & (Tons)

Table 75. Global BGO Crystals for PET Detector Revenue Forecast by Type (2024-2029) & (\$ Millions)

Table 76. Global BGO Crystals for PET Detector Sales Forecast by Application (2024-2029) & (Tons)

Table 77. Global BGO Crystals for PET Detector Revenue Forecast by Application (2024-2029) & (\$ Millions)

Table 78. Luxium Solutions Basic Information, BGO Crystals for PET Detector Manufacturing Base, Sales Area and Its Competitors

Table 79. Luxium Solutions BGO Crystals for PET Detector Product Portfolios and Specifications

Table 80. Luxium Solutions BGO Crystals for PET Detector Sales (Tons), Revenue (\$ Million), Price (US\$/Ton) and Gross Margin (2018-2023)

Table 81. Luxium Solutions Main Business

Table 82. Luxium Solutions Latest Developments

Table 83. Crytur Basic Information, BGO Crystals for PET Detector Manufacturing Base, Sales Area and Its Competitors

Table 84. Crytur BGO Crystals for PET Detector Product Portfolios and Specifications

Table 85. Crytur BGO Crystals for PET Detector Sales (Tons), Revenue (\$ Million),

Price (US\$/Ton) and Gross Margin (2018-2023)

Table 86. Crytur Main Business

Table 87. Crytur Latest Developments



Table 88. Dynasil (Hilger Crystals) Basic Information, BGO Crystals for PET Detector Manufacturing Base, Sales Area and Its Competitors

Table 89. Dynasil (Hilger Crystals) BGO Crystals for PET Detector Product Portfolios and Specifications

Table 90. Dynasil (Hilger Crystals) BGO Crystals for PET Detector Sales (Tons),

Revenue (\$ Million), Price (US\$/Ton) and Gross Margin (2018-2023)

Table 91. Dynasil (Hilger Crystals) Main Business

Table 92. Dynasil (Hilger Crystals) Latest Developments

Table 93. Rexon Components Basic Information, BGO Crystals for PET Detector Manufacturing Base, Sales Area and Its Competitors

Table 94. Rexon Components BGO Crystals for PET Detector Product Portfolios and Specifications

Table 95. Rexon Components BGO Crystals for PET Detector Sales (Tons), Revenue (\$ Million), Price (US\$/Ton) and Gross Margin (2018-2023)

Table 96. Rexon Components Main Business

Table 97. Rexon Components Latest Developments

Table 98. Amcrys Basic Information, BGO Crystals for PET Detector Manufacturing Base, Sales Area and Its Competitors

Table 99. Amcrys BGO Crystals for PET Detector Product Portfolios and Specifications

Table 100. Amcrys BGO Crystals for PET Detector Sales (Tons), Revenue (\$ Million),

Price (US\$/Ton) and Gross Margin (2018-2023)

Table 101. Amcrys Main Business

Table 102. Amcrys Latest Developments

Table 103. Shanghai SICCAS Basic Information, BGO Crystals for PET Detector Manufacturing Base, Sales Area and Its Competitors

Table 104. Shanghai SICCAS BGO Crystals for PET Detector Product Portfolios and Specifications

Table 105. Shanghai SICCAS BGO Crystals for PET Detector Sales (Tons), Revenue (\$ Million), Price (US\$/Ton) and Gross Margin (2018-2023)

Table 106. Shanghai SICCAS Main Business

Table 107. Shanghai SICCAS Latest Developments

Table 108. Meishan Boya Advanced Materials Basic Information, BGO Crystals for PET Detector Manufacturing Base, Sales Area and Its Competitors

Table 109. Meishan Boya Advanced Materials BGO Crystals for PET Detector Product Portfolios and Specifications

Table 110. Meishan Boya Advanced Materials BGO Crystals for PET Detector Sales (Tons), Revenue (\$ Million), Price (US\$/Ton) and Gross Margin (2018-2023)

Table 111. Meishan Boya Advanced Materials Main Business

Table 112. Meishan Boya Advanced Materials Latest Developments



Table 113. Epic Crystal Basic Information, BGO Crystals for PET Detector Manufacturing Base, Sales Area and Its Competitors

Table 114. Epic Crystal BGO Crystals for PET Detector Product Portfolios and Specifications

Table 115. Epic Crystal BGO Crystals for PET Detector Sales (Tons), Revenue (\$ Million), Price (US\$/Ton) and Gross Margin (2018-2023)

Table 116. Epic Crystal Main Business

Table 117. Epic Crystal Latest Developments



# **List Of Figures**

#### LIST OF FIGURES

- Figure 1. Picture of BGO Crystals for PET Detector
- Figure 2. BGO Crystals for PET Detector Report Years Considered
- Figure 3. Research Objectives
- Figure 4. Research Methodology
- Figure 5. Research Process and Data Source
- Figure 6. Global BGO Crystals for PET Detector Sales Growth Rate 2018-2029 (Tons)
- Figure 7. Global BGO Crystals for PET Detector Revenue Growth Rate 2018-2029 (\$ Millions)
- Figure 8. BGO Crystals for PET Detector Sales by Region (2018, 2022 & 2029) & (\$ Millions)
- Figure 9. Product Picture of Czochralski Method
- Figure 10. Product Picture of Bridgman Method
- Figure 11. Global BGO Crystals for PET Detector Sales Market Share by Type in 2022
- Figure 12. Global BGO Crystals for PET Detector Revenue Market Share by Type (2018-2023)
- Figure 13. BGO Crystals for PET Detector Consumed in PET/CT
- Figure 14. Global BGO Crystals for PET Detector Market: PET/CT (2018-2023) & (Tons)
- Figure 15. BGO Crystals for PET Detector Consumed in PET/MRI
- Figure 16. Global BGO Crystals for PET Detector Market: PET/MRI (2018-2023) & (Tons)
- Figure 17. BGO Crystals for PET Detector Consumed in Other
- Figure 18. Global BGO Crystals for PET Detector Market: Other (2018-2023) & (Tons)
- Figure 19. Global BGO Crystals for PET Detector Sales Market Share by Application (2022)
- Figure 20. Global BGO Crystals for PET Detector Revenue Market Share by Application in 2022
- Figure 21. BGO Crystals for PET Detector Sales Market by Company in 2022 (Tons)
- Figure 22. Global BGO Crystals for PET Detector Sales Market Share by Company in 2022
- Figure 23. BGO Crystals for PET Detector Revenue Market by Company in 2022 (\$ Million)
- Figure 24. Global BGO Crystals for PET Detector Revenue Market Share by Company in 2022
- Figure 25. Global BGO Crystals for PET Detector Sales Market Share by Geographic



Region (2018-2023)

Figure 26. Global BGO Crystals for PET Detector Revenue Market Share by Geographic Region in 2022

Figure 27. Americas BGO Crystals for PET Detector Sales 2018-2023 (Tons)

Figure 28. Americas BGO Crystals for PET Detector Revenue 2018-2023 (\$ Millions)

Figure 29. APAC BGO Crystals for PET Detector Sales 2018-2023 (Tons)

Figure 30. APAC BGO Crystals for PET Detector Revenue 2018-2023 (\$ Millions)

Figure 31. Europe BGO Crystals for PET Detector Sales 2018-2023 (Tons)

Figure 32. Europe BGO Crystals for PET Detector Revenue 2018-2023 (\$ Millions)

Figure 33. Middle East & Africa BGO Crystals for PET Detector Sales 2018-2023 (Tons)

Figure 34. Middle East & Africa BGO Crystals for PET Detector Revenue 2018-2023 (\$ Millions)

Figure 35. Americas BGO Crystals for PET Detector Sales Market Share by Country in 2022

Figure 36. Americas BGO Crystals for PET Detector Revenue Market Share by Country in 2022

Figure 37. Americas BGO Crystals for PET Detector Sales Market Share by Type (2018-2023)

Figure 38. Americas BGO Crystals for PET Detector Sales Market Share by Application (2018-2023)

Figure 39. United States BGO Crystals for PET Detector Revenue Growth 2018-2023 (\$ Millions)

Figure 40. Canada BGO Crystals for PET Detector Revenue Growth 2018-2023 (\$ Millions)

Figure 41. Mexico BGO Crystals for PET Detector Revenue Growth 2018-2023 (\$ Millions)

Figure 42. Brazil BGO Crystals for PET Detector Revenue Growth 2018-2023 (\$ Millions)

Figure 43. APAC BGO Crystals for PET Detector Sales Market Share by Region in 2022

Figure 44. APAC BGO Crystals for PET Detector Revenue Market Share by Regions in 2022

Figure 45. APAC BGO Crystals for PET Detector Sales Market Share by Type (2018-2023)

Figure 46. APAC BGO Crystals for PET Detector Sales Market Share by Application (2018-2023)

Figure 47. China BGO Crystals for PET Detector Revenue Growth 2018-2023 (\$ Millions)

Figure 48. Japan BGO Crystals for PET Detector Revenue Growth 2018-2023 (\$



Millions)

Figure 49. South Korea BGO Crystals for PET Detector Revenue Growth 2018-2023 (\$ Millions)

Figure 50. Southeast Asia BGO Crystals for PET Detector Revenue Growth 2018-2023 (\$ Millions)

Figure 51. India BGO Crystals for PET Detector Revenue Growth 2018-2023 (\$ Millions)

Figure 52. Australia BGO Crystals for PET Detector Revenue Growth 2018-2023 (\$ Millions)

Figure 53. China Taiwan BGO Crystals for PET Detector Revenue Growth 2018-2023 (\$ Millions)

Figure 54. Europe BGO Crystals for PET Detector Sales Market Share by Country in 2022

Figure 55. Europe BGO Crystals for PET Detector Revenue Market Share by Country in 2022

Figure 56. Europe BGO Crystals for PET Detector Sales Market Share by Type (2018-2023)

Figure 57. Europe BGO Crystals for PET Detector Sales Market Share by Application (2018-2023)

Figure 58. Germany BGO Crystals for PET Detector Revenue Growth 2018-2023 (\$ Millions)

Figure 59. France BGO Crystals for PET Detector Revenue Growth 2018-2023 (\$ Millions)

Figure 60. UK BGO Crystals for PET Detector Revenue Growth 2018-2023 (\$ Millions)

Figure 61. Italy BGO Crystals for PET Detector Revenue Growth 2018-2023 (\$ Millions)

Figure 62. Russia BGO Crystals for PET Detector Revenue Growth 2018-2023 (\$ Millions)

Figure 63. Middle East & Africa BGO Crystals for PET Detector Sales Market Share by Country in 2022

Figure 64. Middle East & Africa BGO Crystals for PET Detector Revenue Market Share by Country in 2022

Figure 65. Middle East & Africa BGO Crystals for PET Detector Sales Market Share by Type (2018-2023)

Figure 66. Middle East & Africa BGO Crystals for PET Detector Sales Market Share by Application (2018-2023)

Figure 67. Egypt BGO Crystals for PET Detector Revenue Growth 2018-2023 (\$ Millions)

Figure 68. South Africa BGO Crystals for PET Detector Revenue Growth 2018-2023 (\$ Millions)



- Figure 69. Israel BGO Crystals for PET Detector Revenue Growth 2018-2023 (\$ Millions)
- Figure 70. Turkey BGO Crystals for PET Detector Revenue Growth 2018-2023 (\$ Millions)
- Figure 71. GCC Country BGO Crystals for PET Detector Revenue Growth 2018-2023 (\$ Millions)
- Figure 72. Manufacturing Cost Structure Analysis of BGO Crystals for PET Detector in 2022
- Figure 73. Manufacturing Process Analysis of BGO Crystals for PET Detector
- Figure 74. Industry Chain Structure of BGO Crystals for PET Detector
- Figure 75. Channels of Distribution
- Figure 76. Global BGO Crystals for PET Detector Sales Market Forecast by Region (2024-2029)
- Figure 77. Global BGO Crystals for PET Detector Revenue Market Share Forecast by Region (2024-2029)
- Figure 78. Global BGO Crystals for PET Detector Sales Market Share Forecast by Type (2024-2029)
- Figure 79. Global BGO Crystals for PET Detector Revenue Market Share Forecast by Type (2024-2029)
- Figure 80. Global BGO Crystals for PET Detector Sales Market Share Forecast by Application (2024-2029)
- Figure 81. Global BGO Crystals for PET Detector Revenue Market Share Forecast by Application (2024-2029)



### I would like to order

Product name: Global BGO Crystals for PET Detector Market Growth 2023-2029

Product link: <a href="https://marketpublishers.com/r/G0C5E9BE5227EN.html">https://marketpublishers.com/r/G0C5E9BE5227EN.html</a>

Price: US\$ 3,660.00 (Single User License / Electronic Delivery)

If you want to order Corporate License or Hard Copy, please, contact our Customer

Service:

info@marketpublishers.com

# **Payment**

Eirot nomo:

To pay by Credit Card (Visa, MasterCard, American Express, PayPal), please, click button on product page <a href="https://marketpublishers.com/r/G0C5E9BE5227EN.html">https://marketpublishers.com/r/G0C5E9BE5227EN.html</a>

To pay by Wire Transfer, please, fill in your contact details in the form below:

riist name.	
Last name:	
Email:	
Company:	
Address:	
City:	
Zip code:	
Country:	
Tel:	
Fax:	
Your message:	
	**All fields are required
	Custumer signature

Please, note that by ordering from marketpublishers.com you are agreeing to our Terms & Conditions at <a href="https://marketpublishers.com/docs/terms.html">https://marketpublishers.com/docs/terms.html</a>

To place an order via fax simply print this form, fill in the information below and fax the completed form to +44 20 7900 3970