

Global BGA Packaging Solder Ball Market Growth 2024-2030

https://marketpublishers.com/r/G96DA2D01B5CEN.html

Date: April 2024

Pages: 116

Price: US\$ 3,660.00 (Single User License)

ID: G96DA2D01B5CEN

Abstracts

The report requires updating with new data and is sent in 48 hours after order is placed.

BGA, or Ball Grid Array, packaging is a type of integrated circuit (IC) packaging used in electronics. In a BGA package, solder balls play a crucial role in connecting the integrated circuit to the printed circuit board (PCB).

The global BGA Packaging Solder Ball market size is projected to grow from US\$ 150.9 million in 2023 to US\$ 232.7 million in 2030; it is expected to grow at a CAGR of 6.4% from 2024 to 2030.

LP Information, Inc. (LPI) 'newest research report, the "BGA Packaging Solder Ball Industry Forecast" looks at past sales and reviews total world BGA Packaging Solder Ball sales in 2023, providing a comprehensive analysis by region and market sector of projected BGA Packaging Solder Ball sales for 2024 through 2030. With BGA Packaging Solder Ball sales broken down by region, market sector and sub-sector, this report provides a detailed analysis in US\$ millions of the world BGA Packaging Solder Ball industry.

This Insight Report provides a comprehensive analysis of the global BGA Packaging Solder Ball landscape and highlights key trends related to product segmentation, company formation, revenue, and market share, latest development, and M&A activity. This report also analyzes the strategies of leading global companies with a focus on BGA Packaging Solder Ball portfolios and capabilities, market entry strategies, market positions, and geographic footprints, to better understand these firms' unique position in an accelerating global BGA Packaging Solder Ball market.



This Insight Report evaluates the key market trends, drivers, and affecting factors shaping the global outlook for BGA Packaging Solder Ball and breaks down the forecast by Diameter, by Application, geography, and market size to highlight emerging pockets of opportunity. With a transparent methodology based on hundreds of bottom-up qualitative and quantitative market inputs, this study forecast offers a highly nuanced view of the current state and future trajectory in the global BGA Packaging Solder Ball.

Market Drivers: Miniaturization of Electronic Devices: The trend toward smaller and more compact electronic devices, such as smartphones, tablets, and wearables, drives the demand for BGA packaging with solder balls. BGA offers a high pin count in a smaller footprint, making it suitable for miniaturized electronics.

Increasing Demand for High-Performance Computing: Growing demand for high-performance computing, data centers, and graphics processing units (GPUs) fuels the adoption of advanced packaging solutions like BGA. Solder balls contribute to the reliability and thermal performance of these high-power components.

Advancements in Semiconductor Technology: Ongoing advancements in semiconductor manufacturing technologies, including finer pitch and higher pin counts, necessitate the development of solder balls with improved materials and manufacturing processes to meet the requirements of next-generation electronic devices.

Rise in Internet of Things (IoT) Devices: The proliferation of IoT devices, which require compact and efficient packaging solutions, boosts the demand for BGA packaging with solder balls. BGA technology supports the integration of sensors and processors in small form factors.

Consumer Electronics Industry Growth: The consumer electronics industry's continual growth, driven by innovations in smartphones, laptops, gaming consoles, and other electronic gadgets, contributes significantly to the demand for BGA packaging solder balls.

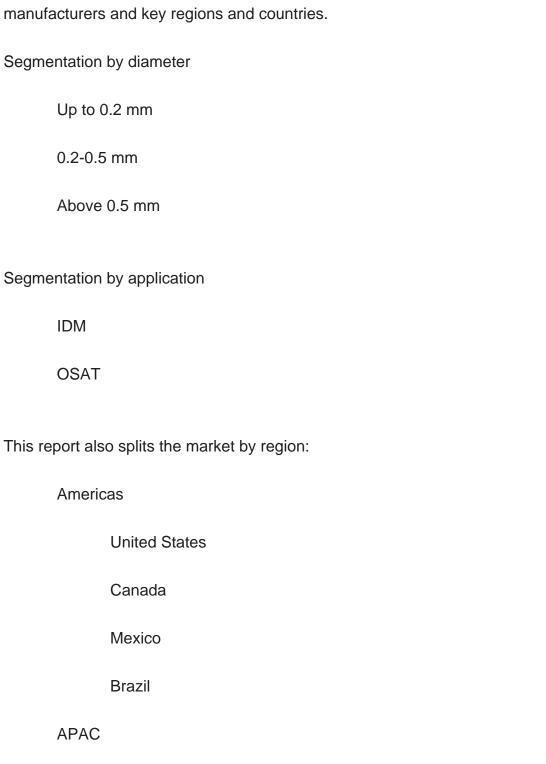
Market Restrictions: Cost and Complexity of Manufacturing: The manufacturing processes involved in producing BGA packaging with solder balls can be complex and may require advanced equipment. The associated costs, including material and manufacturing expenses, could be a limitation for some manufacturers or applications.

Stringent Quality and Compliance Standards: Industries such as aerospace and automotive have stringent quality and compliance standards. Meeting these standards,



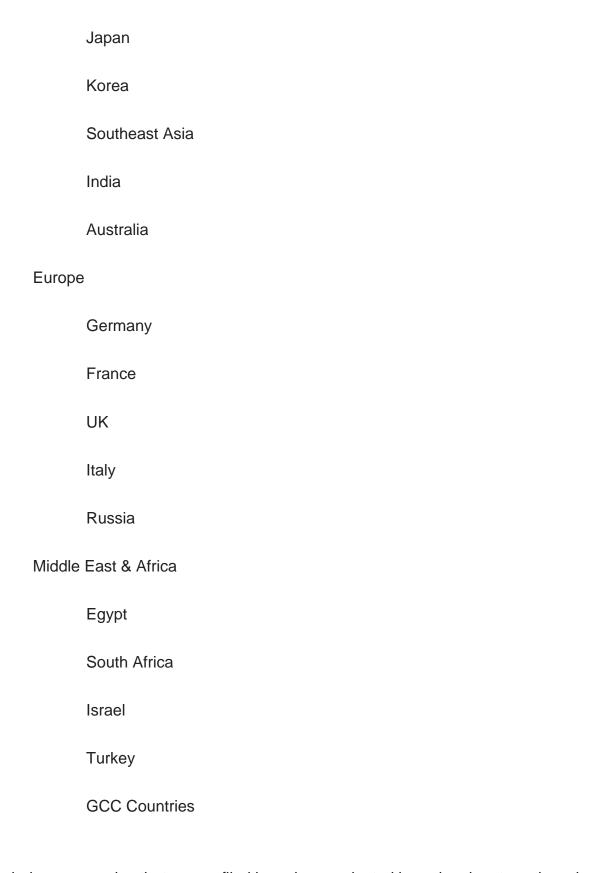
including requirements for high-reliability solder joints, can be challenging and may act as a restriction for certain applications.

This report presents a comprehensive overview, market shares, and growth opportunities of BGA Packaging Solder Ball market by product type, application, key manufacturers and key regions and countries.



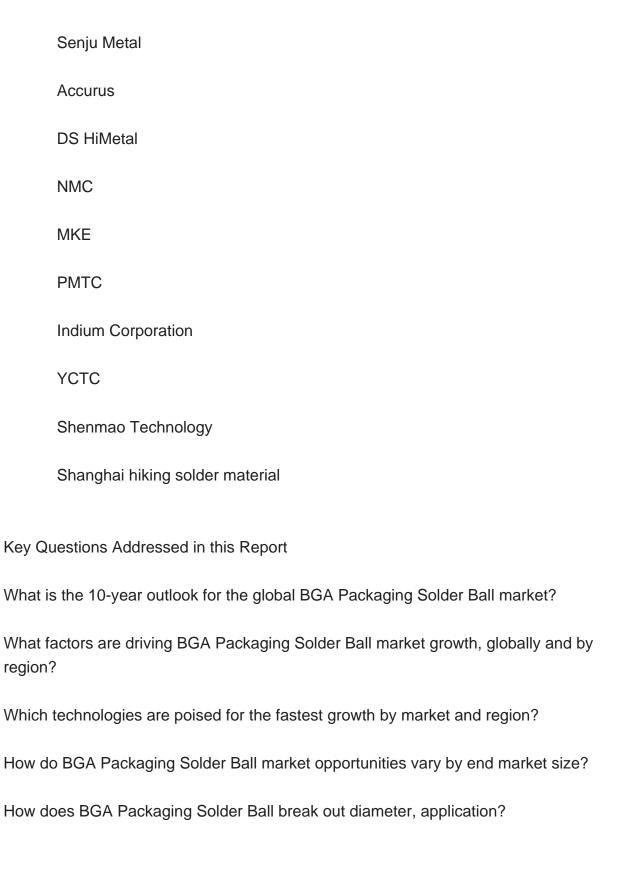
China





The below companies that are profiled have been selected based on inputs gathered from primary experts and analyzing the company's coverage, product portfolio, its market penetration.







Contents

1 SCOPE OF THE REPORT

- 1.1 Market Introduction
- 1.2 Years Considered
- 1.3 Research Objectives
- 1.4 Market Research Methodology
- 1.5 Research Process and Data Source
- 1.6 Economic Indicators
- 1.7 Currency Considered
- 1.8 Market Estimation Caveats

2 EXECUTIVE SUMMARY

- 2.1 World Market Overview
 - 2.1.1 Global BGA Packaging Solder Ball Annual Sales 2019-2030
- 2.1.2 World Current & Future Analysis for BGA Packaging Solder Ball by Geographic Region, 2019, 2023 & 2030
- 2.1.3 World Current & Future Analysis for BGA Packaging Solder Ball by Country/Region, 2019, 2023 & 2030
- 2.2 BGA Packaging Solder Ball Segment by Diameter
 - 2.2.1 Up to 0.2 mm
 - 2.2.2 0.2-0.5 mm
 - 2.2.3 Above 0.5 mm
- 2.3 BGA Packaging Solder Ball Sales by Diameter
 - 2.3.1 Global BGA Packaging Solder Ball Sales Market Share by Diameter (2019-2024)
- 2.3.2 Global BGA Packaging Solder Ball Revenue and Market Share by Diameter (2019-2024)
- 2.3.3 Global BGA Packaging Solder Ball Sale Price by Diameter (2019-2024)
- 2.4 BGA Packaging Solder Ball Segment by Application
 - 2.4.1 IDM
 - 2.4.2 OSAT
- 2.5 BGA Packaging Solder Ball Sales by Application
- 2.5.1 Global BGA Packaging Solder Ball Sale Market Share by Application (2019-2024)
- 2.5.2 Global BGA Packaging Solder Ball Revenue and Market Share by Application (2019-2024)
- 2.5.3 Global BGA Packaging Solder Ball Sale Price by Application (2019-2024)



3 GLOBAL BGA PACKAGING SOLDER BALL BY COMPANY

- 3.1 Global BGA Packaging Solder Ball Breakdown Data by Company
 - 3.1.1 Global BGA Packaging Solder Ball Annual Sales by Company (2019-2024)
- 3.1.2 Global BGA Packaging Solder Ball Sales Market Share by Company (2019-2024)
- 3.2 Global BGA Packaging Solder Ball Annual Revenue by Company (2019-2024)
 - 3.2.1 Global BGA Packaging Solder Ball Revenue by Company (2019-2024)
- 3.2.2 Global BGA Packaging Solder Ball Revenue Market Share by Company (2019-2024)
- 3.3 Global BGA Packaging Solder Ball Sale Price by Company
- 3.4 Key Manufacturers BGA Packaging Solder Ball Producing Area Distribution, Sales Area, Product Type
 - 3.4.1 Key Manufacturers BGA Packaging Solder Ball Product Location Distribution
- 3.4.2 Players BGA Packaging Solder Ball Products Offered
- 3.5 Market Concentration Rate Analysis
 - 3.5.1 Competition Landscape Analysis
 - 3.5.2 Concentration Ratio (CR3, CR5 and CR10) & (2019-2024)
- 3.6 New Products and Potential Entrants
- 3.7 Mergers & Acquisitions, Expansion

4 WORLD HISTORIC REVIEW FOR BGA PACKAGING SOLDER BALL BY GEOGRAPHIC REGION

- 4.1 World Historic BGA Packaging Solder Ball Market Size by Geographic Region (2019-2024)
- 4.1.1 Global BGA Packaging Solder Ball Annual Sales by Geographic Region (2019-2024)
- 4.1.2 Global BGA Packaging Solder Ball Annual Revenue by Geographic Region (2019-2024)
- 4.2 World Historic BGA Packaging Solder Ball Market Size by Country/Region (2019-2024)
- 4.2.1 Global BGA Packaging Solder Ball Annual Sales by Country/Region (2019-2024)
- 4.2.2 Global BGA Packaging Solder Ball Annual Revenue by Country/Region (2019-2024)
- 4.3 Americas BGA Packaging Solder Ball Sales Growth
- 4.4 APAC BGA Packaging Solder Ball Sales Growth
- 4.5 Europe BGA Packaging Solder Ball Sales Growth



4.6 Middle East & Africa BGA Packaging Solder Ball Sales Growth

5 AMERICAS

- 5.1 Americas BGA Packaging Solder Ball Sales by Country
 - 5.1.1 Americas BGA Packaging Solder Ball Sales by Country (2019-2024)
- 5.1.2 Americas BGA Packaging Solder Ball Revenue by Country (2019-2024)
- 5.2 Americas BGA Packaging Solder Ball Sales by Diameter
- 5.3 Americas BGA Packaging Solder Ball Sales by Application
- 5.4 United States
- 5.5 Canada
- 5.6 Mexico
- 5.7 Brazil

6 APAC

- 6.1 APAC BGA Packaging Solder Ball Sales by Region
 - 6.1.1 APAC BGA Packaging Solder Ball Sales by Region (2019-2024)
 - 6.1.2 APAC BGA Packaging Solder Ball Revenue by Region (2019-2024)
- 6.2 APAC BGA Packaging Solder Ball Sales by Diameter
- 6.3 APAC BGA Packaging Solder Ball Sales by Application
- 6.4 China
- 6.5 Japan
- 6.6 South Korea
- 6.7 Southeast Asia
- 6.8 India
- 6.9 Australia
- 6.10 China Taiwan

7 EUROPE

- 7.1 Europe BGA Packaging Solder Ball by Country
 - 7.1.1 Europe BGA Packaging Solder Ball Sales by Country (2019-2024)
 - 7.1.2 Europe BGA Packaging Solder Ball Revenue by Country (2019-2024)
- 7.2 Europe BGA Packaging Solder Ball Sales by Diameter
- 7.3 Europe BGA Packaging Solder Ball Sales by Application
- 7.4 Germany
- 7.5 France
- 7.6 UK



- 7.7 Italy
- 7.8 Russia

8 MIDDLE EAST & AFRICA

- 8.1 Middle East & Africa BGA Packaging Solder Ball by Country
 - 8.1.1 Middle East & Africa BGA Packaging Solder Ball Sales by Country (2019-2024)
- 8.1.2 Middle East & Africa BGA Packaging Solder Ball Revenue by Country (2019-2024)
- 8.2 Middle East & Africa BGA Packaging Solder Ball Sales by Diameter
- 8.3 Middle East & Africa BGA Packaging Solder Ball Sales by Application
- 8.4 Egypt
- 8.5 South Africa
- 8.6 Israel
- 8.7 Turkey
- 8.8 GCC Countries

9 MARKET DRIVERS, CHALLENGES AND TRENDS

- 9.1 Market Drivers & Growth Opportunities
- 9.2 Market Challenges & Risks
- 9.3 Industry Trends

10 MANUFACTURING COST STRUCTURE ANALYSIS

- 10.1 Raw Material and Suppliers
- 10.2 Manufacturing Cost Structure Analysis of BGA Packaging Solder Ball
- 10.3 Manufacturing Process Analysis of BGA Packaging Solder Ball
- 10.4 Industry Chain Structure of BGA Packaging Solder Ball

11 MARKETING, DISTRIBUTORS AND CUSTOMER

- 11.1 Sales Channel
 - 11.1.1 Direct Channels
 - 11.1.2 Indirect Channels
- 11.2 BGA Packaging Solder Ball Distributors
- 11.3 BGA Packaging Solder Ball Customer

12 WORLD FORECAST REVIEW FOR BGA PACKAGING SOLDER BALL BY



GEOGRAPHIC REGION

- 12.1 Global BGA Packaging Solder Ball Market Size Forecast by Region
 - 12.1.1 Global BGA Packaging Solder Ball Forecast by Region (2025-2030)
- 12.1.2 Global BGA Packaging Solder Ball Annual Revenue Forecast by Region (2025-2030)
- 12.2 Americas Forecast by Country
- 12.3 APAC Forecast by Region
- 12.4 Europe Forecast by Country
- 12.5 Middle East & Africa Forecast by Country
- 12.6 Global BGA Packaging Solder Ball Forecast by Diameter
- 12.7 Global BGA Packaging Solder Ball Forecast by Application

13 KEY PLAYERS ANALYSIS

- 13.1 Senju Metal
 - 13.1.1 Senju Metal Company Information
 - 13.1.2 Senju Metal BGA Packaging Solder Ball Product Portfolios and Specifications
- 13.1.3 Senju Metal BGA Packaging Solder Ball Sales, Revenue, Price and Gross Margin (2019-2024)
 - 13.1.4 Senju Metal Main Business Overview
 - 13.1.5 Senju Metal Latest Developments
- 13.2 Accurus
 - 13.2.1 Accurus Company Information
 - 13.2.2 Accurus BGA Packaging Solder Ball Product Portfolios and Specifications
- 13.2.3 Accurus BGA Packaging Solder Ball Sales, Revenue, Price and Gross Margin (2019-2024)
 - 13.2.4 Accurus Main Business Overview
 - 13.2.5 Accurus Latest Developments
- 13.3 DS HiMetal
 - 13.3.1 DS HiMetal Company Information
 - 13.3.2 DS HiMetal BGA Packaging Solder Ball Product Portfolios and Specifications
- 13.3.3 DS HiMetal BGA Packaging Solder Ball Sales, Revenue, Price and Gross Margin (2019-2024)
 - 13.3.4 DS HiMetal Main Business Overview
 - 13.3.5 DS HiMetal Latest Developments
- 13.4 NMC
 - 13.4.1 NMC Company Information
 - 13.4.2 NMC BGA Packaging Solder Ball Product Portfolios and Specifications



- 13.4.3 NMC BGA Packaging Solder Ball Sales, Revenue, Price and Gross Margin (2019-2024)
 - 13.4.4 NMC Main Business Overview
 - 13.4.5 NMC Latest Developments
- 13.5 MKE
 - 13.5.1 MKE Company Information
 - 13.5.2 MKE BGA Packaging Solder Ball Product Portfolios and Specifications
- 13.5.3 MKE BGA Packaging Solder Ball Sales, Revenue, Price and Gross Margin (2019-2024)
 - 13.5.4 MKE Main Business Overview
 - 13.5.5 MKE Latest Developments
- 13.6 PMTC
 - 13.6.1 PMTC Company Information
 - 13.6.2 PMTC BGA Packaging Solder Ball Product Portfolios and Specifications
- 13.6.3 PMTC BGA Packaging Solder Ball Sales, Revenue, Price and Gross Margin (2019-2024)
 - 13.6.4 PMTC Main Business Overview
 - 13.6.5 PMTC Latest Developments
- 13.7 Indium Corporation
 - 13.7.1 Indium Corporation Company Information
- 13.7.2 Indium Corporation BGA Packaging Solder Ball Product Portfolios and Specifications
- 13.7.3 Indium Corporation BGA Packaging Solder Ball Sales, Revenue, Price and Gross Margin (2019-2024)
 - 13.7.4 Indium Corporation Main Business Overview
 - 13.7.5 Indium Corporation Latest Developments
- 13.8 YCTC
- 13.8.1 YCTC Company Information
- 13.8.2 YCTC BGA Packaging Solder Ball Product Portfolios and Specifications
- 13.8.3 YCTC BGA Packaging Solder Ball Sales, Revenue, Price and Gross Margin (2019-2024)
 - 13.8.4 YCTC Main Business Overview
 - 13.8.5 YCTC Latest Developments
- 13.9 Shenmao Technology
 - 13.9.1 Shenmao Technology Company Information
- 13.9.2 Shenmao Technology BGA Packaging Solder Ball Product Portfolios and Specifications
- 13.9.3 Shenmao Technology BGA Packaging Solder Ball Sales, Revenue, Price and Gross Margin (2019-2024)



- 13.9.4 Shenmao Technology Main Business Overview
- 13.9.5 Shenmao Technology Latest Developments
- 13.10 Shanghai hiking solder material
 - 13.10.1 Shanghai hiking solder material Company Information
- 13.10.2 Shanghai hiking solder material BGA Packaging Solder Ball Product Portfolios and Specifications
- 13.10.3 Shanghai hiking solder material BGA Packaging Solder Ball Sales, Revenue, Price and Gross Margin (2019-2024)
 - 13.10.4 Shanghai hiking solder material Main Business Overview
 - 13.10.5 Shanghai hiking solder material Latest Developments

14 RESEARCH FINDINGS AND CONCLUSION



List Of Tables

LIST OF TABLES

Table 1. BGA Packaging Solder Ball Annual Sales CAGR by Geographic Region (2019, 2023 & 2030) & (\$ millions)

Table 2. BGA Packaging Solder Ball Annual Sales CAGR by Country/Region (2019, 2023 & 2030) & (\$ millions)

Table 3. Major Players of Up to 0.2 mm

Table 4. Major Players of 0.2-0.5 mm

Table 5. Major Players of Above 0.5 mm

Table 6. Global BGA Packaging Solder Ball Sales by Diameter (2019-2024) & (Million Units)

Table 7. Global BGA Packaging Solder Ball Sales Market Share by Diameter (2019-2024)

Table 8. Global BGA Packaging Solder Ball Revenue by Diameter (2019-2024) & (\$ million)

Table 9. Global BGA Packaging Solder Ball Revenue Market Share by Diameter (2019-2024)

Table 10. Global BGA Packaging Solder Ball Sale Price by Diameter (2019-2024) & (US\$/K Units)

Table 11. Global BGA Packaging Solder Ball Sales by Application (2019-2024) & (Million Units)

Table 12. Global BGA Packaging Solder Ball Sales Market Share by Application (2019-2024)

Table 13. Global BGA Packaging Solder Ball Revenue by Application (2019-2024)

Table 14. Global BGA Packaging Solder Ball Revenue Market Share by Application (2019-2024)

Table 15. Global BGA Packaging Solder Ball Sale Price by Application (2019-2024) & (US\$/K Units)

Table 16. Global BGA Packaging Solder Ball Sales by Company (2019-2024) & (Million Units)

Table 17. Global BGA Packaging Solder Ball Sales Market Share by Company (2019-2024)

Table 18. Global BGA Packaging Solder Ball Revenue by Company (2019-2024) (\$ Millions)

Table 19. Global BGA Packaging Solder Ball Revenue Market Share by Company (2019-2024)

Table 20. Global BGA Packaging Solder Ball Sale Price by Company (2019-2024) &



(US\$/K Units)

Table 21. Key Manufacturers BGA Packaging Solder Ball Producing Area Distribution and Sales Area

Table 22. Players BGA Packaging Solder Ball Products Offered

Table 23. BGA Packaging Solder Ball Concentration Ratio (CR3, CR5 and CR10) & (2019-2024)

Table 24. New Products and Potential Entrants

Table 25. Mergers & Acquisitions, Expansion

Table 26. Global BGA Packaging Solder Ball Sales by Geographic Region (2019-2024) & (Million Units)

Table 27. Global BGA Packaging Solder Ball Sales Market Share Geographic Region (2019-2024)

Table 28. Global BGA Packaging Solder Ball Revenue by Geographic Region (2019-2024) & (\$ millions)

Table 29. Global BGA Packaging Solder Ball Revenue Market Share by Geographic Region (2019-2024)

Table 30. Global BGA Packaging Solder Ball Sales by Country/Region (2019-2024) & (Million Units)

Table 31. Global BGA Packaging Solder Ball Sales Market Share by Country/Region (2019-2024)

Table 32. Global BGA Packaging Solder Ball Revenue by Country/Region (2019-2024) & (\$ millions)

Table 33. Global BGA Packaging Solder Ball Revenue Market Share by Country/Region (2019-2024)

Table 34. Americas BGA Packaging Solder Ball Sales by Country (2019-2024) & (Million Units)

Table 35. Americas BGA Packaging Solder Ball Sales Market Share by Country (2019-2024)

Table 36. Americas BGA Packaging Solder Ball Revenue by Country (2019-2024) & (\$ Millions)

Table 37. Americas BGA Packaging Solder Ball Revenue Market Share by Country (2019-2024)

Table 38. Americas BGA Packaging Solder Ball Sales by Type (2019-2024) & (Million Units)

Table 39. Americas BGA Packaging Solder Ball Sales by Application (2019-2024) & (Million Units)

Table 40. APAC BGA Packaging Solder Ball Sales by Region (2019-2024) & (Million Units)

Table 41. APAC BGA Packaging Solder Ball Sales Market Share by Region



(2019-2024)

Table 42. APAC BGA Packaging Solder Ball Revenue by Region (2019-2024) & (\$ Millions)

Table 43. APAC BGA Packaging Solder Ball Revenue Market Share by Region (2019-2024)

Table 44. APAC BGA Packaging Solder Ball Sales by Diameter (2019-2024) & (Million Units)

Table 45. APAC BGA Packaging Solder Ball Sales by Application (2019-2024) & (Million Units)

Table 46. Europe BGA Packaging Solder Ball Sales by Country (2019-2024) & (Million Units)

Table 47. Europe BGA Packaging Solder Ball Sales Market Share by Country (2019-2024)

Table 48. Europe BGA Packaging Solder Ball Revenue by Country (2019-2024) & (\$ Millions)

Table 49. Europe BGA Packaging Solder Ball Revenue Market Share by Country (2019-2024)

Table 50. Europe BGA Packaging Solder Ball Sales by Type (2019-2024) & (Million Units)

Table 51. Europe BGA Packaging Solder Ball Sales by Application (2019-2024) & (Million Units)

Table 52. Middle East & Africa BGA Packaging Solder Ball Sales by Country (2019-2024) & (Million Units)

Table 53. Middle East & Africa BGA Packaging Solder Ball Sales Market Share by Country (2019-2024)

Table 54. Middle East & Africa BGA Packaging Solder Ball Revenue by Country (2019-2024) & (\$ Millions)

Table 55. Middle East & Africa BGA Packaging Solder Ball Revenue Market Share by Country (2019-2024)

Table 56. Middle East & Africa BGA Packaging Solder Ball Sales by Diameter (2019-2024) & (Million Units)

Table 57. Middle East & Africa BGA Packaging Solder Ball Sales by Application (2019-2024) & (Million Units)

Table 58. Key Market Drivers & Growth Opportunities of BGA Packaging Solder Ball

Table 59. Key Market Challenges & Risks of BGA Packaging Solder Ball

Table 60. Key Industry Trends of BGA Packaging Solder Ball

Table 61. BGA Packaging Solder Ball Raw Material

Table 62. Key Suppliers of Raw Materials

Table 63. BGA Packaging Solder Ball Distributors List



Table 64. BGA Packaging Solder Ball Customer List

Table 65. Global BGA Packaging Solder Ball Sales Forecast by Region (2025-2030) & (Million Units)

Table 66. Global BGA Packaging Solder Ball Revenue Forecast by Region (2025-2030) & (\$ millions)

Table 67. Americas BGA Packaging Solder Ball Sales Forecast by Country (2025-2030) & (Million Units)

Table 68. Americas BGA Packaging Solder Ball Revenue Forecast by Country (2025-2030) & (\$ millions)

Table 69. APAC BGA Packaging Solder Ball Sales Forecast by Region (2025-2030) & (Million Units)

Table 70. APAC BGA Packaging Solder Ball Revenue Forecast by Region (2025-2030) & (\$ millions)

Table 71. Europe BGA Packaging Solder Ball Sales Forecast by Country (2025-2030) & (Million Units)

Table 72. Europe BGA Packaging Solder Ball Revenue Forecast by Country (2025-2030) & (\$ millions)

Table 73. Middle East & Africa BGA Packaging Solder Ball Sales Forecast by Country (2025-2030) & (Million Units)

Table 74. Middle East & Africa BGA Packaging Solder Ball Revenue Forecast by Country (2025-2030) & (\$ millions)

Table 75. Global BGA Packaging Solder Ball Sales Forecast by Diameter (2025-2030) & (Million Units)

Table 76. Global BGA Packaging Solder Ball Revenue Forecast by Diameter (2025-2030) & (\$ Millions)

Table 77. Global BGA Packaging Solder Ball Sales Forecast by Application (2025-2030) & (Million Units)

Table 78. Global BGA Packaging Solder Ball Revenue Forecast by Application (2025-2030) & (\$ Millions)

Table 79. Senju Metal Basic Information, BGA Packaging Solder Ball Manufacturing Base, Sales Area and Its Competitors

Table 80. Senju Metal BGA Packaging Solder Ball Product Portfolios and Specifications

Table 81. Senju Metal BGA Packaging Solder Ball Sales (Million Units), Revenue (\$ Million), Price (US\$/K Units) and Gross Margin (2019-2024)

Table 82. Senju Metal Main Business

Table 83. Senju Metal Latest Developments

Table 84. Accurus Basic Information, BGA Packaging Solder Ball Manufacturing Base, Sales Area and Its Competitors

Table 85. Accurus BGA Packaging Solder Ball Product Portfolios and Specifications



Table 86. Accurus BGA Packaging Solder Ball Sales (Million Units), Revenue (\$

Million), Price (US\$/K Units) and Gross Margin (2019-2024)

Table 87. Accurus Main Business

Table 88. Accurus Latest Developments

Table 89. DS HiMetal Basic Information, BGA Packaging Solder Ball Manufacturing

Base, Sales Area and Its Competitors

Table 90. DS HiMetal BGA Packaging Solder Ball Product Portfolios and Specifications

Table 91. DS HiMetal BGA Packaging Solder Ball Sales (Million Units), Revenue (\$

Million), Price (US\$/K Units) and Gross Margin (2019-2024)

Table 92. DS HiMetal Main Business

Table 93. DS HiMetal Latest Developments

Table 94. NMC Basic Information, BGA Packaging Solder Ball Manufacturing Base,

Sales Area and Its Competitors

Table 95. NMC BGA Packaging Solder Ball Product Portfolios and Specifications

Table 96. NMC BGA Packaging Solder Ball Sales (Million Units), Revenue (\$ Million),

Price (US\$/K Units) and Gross Margin (2019-2024)

Table 97. NMC Main Business

Table 98. NMC Latest Developments

Table 99. MKE Basic Information, BGA Packaging Solder Ball Manufacturing Base,

Sales Area and Its Competitors

Table 100. MKE BGA Packaging Solder Ball Product Portfolios and Specifications

Table 101. MKE BGA Packaging Solder Ball Sales (Million Units), Revenue (\$ Million),

Price (US\$/K Units) and Gross Margin (2019-2024)

Table 102. MKE Main Business

Table 103. MKE Latest Developments

Table 104. PMTC Basic Information, BGA Packaging Solder Ball Manufacturing Base,

Sales Area and Its Competitors

Table 105. PMTC BGA Packaging Solder Ball Product Portfolios and Specifications

Table 106. PMTC BGA Packaging Solder Ball Sales (Million Units), Revenue (\$ Million),

Price (US\$/K Units) and Gross Margin (2019-2024)

Table 107. PMTC Main Business

Table 108. PMTC Latest Developments

Table 109. Indium Corporation Basic Information, BGA Packaging Solder Ball

Manufacturing Base, Sales Area and Its Competitors

Table 110. Indium Corporation BGA Packaging Solder Ball Product Portfolios and Specifications

Table 111. Indium Corporation BGA Packaging Solder Ball Sales (Million Units),

Revenue (\$ Million), Price (US\$/K Units) and Gross Margin (2019-2024)

Table 112. Indium Corporation Main Business



Table 113. Indium Corporation Latest Developments

Table 114. YCTC Basic Information, BGA Packaging Solder Ball Manufacturing Base, Sales Area and Its Competitors

Table 115. YCTC BGA Packaging Solder Ball Product Portfolios and Specifications

Table 116. YCTC BGA Packaging Solder Ball Sales (Million Units), Revenue (\$ Million),

Price (US\$/K Units) and Gross Margin (2019-2024)

Table 117. YCTC Main Business

Table 118. YCTC Latest Developments

Table 119. Shenmao Technology Basic Information, BGA Packaging Solder Ball Manufacturing Base, Sales Area and Its Competitors

Table 120. Shenmao Technology BGA Packaging Solder Ball Product Portfolios and Specifications

Table 121. Shenmao Technology BGA Packaging Solder Ball Sales (Million Units),

Revenue (\$ Million), Price (US\$/K Units) and Gross Margin (2019-2024)

Table 122. Shenmao Technology Main Business

Table 123. Shenmao Technology Latest Developments

Table 124. Shanghai hiking solder material Basic Information, BGA Packaging Solder Ball Manufacturing Base, Sales Area and Its Competitors

Table 125. Shanghai hiking solder material BGA Packaging Solder Ball Product Portfolios and Specifications

Table 126. Shanghai hiking solder material BGA Packaging Solder Ball Sales (Million

Units), Revenue (\$ Million), Price (US\$/K Units) and Gross Margin (2019-2024)

Table 127. Shanghai hiking solder material Main Business

Table 128. Shanghai hiking solder material Latest Developments



List Of Figures

LIST OF FIGURES

- Figure 1. Picture of BGA Packaging Solder Ball
- Figure 2. BGA Packaging Solder Ball Report Years Considered
- Figure 3. Research Objectives
- Figure 4. Research Methodology
- Figure 5. Research Process and Data Source
- Figure 6. Global BGA Packaging Solder Ball Sales Growth Rate 2019-2030 (Million Units)
- Figure 7. Global BGA Packaging Solder Ball Revenue Growth Rate 2019-2030 (\$ Millions)
- Figure 8. BGA Packaging Solder Ball Sales by Region (2019, 2023 & 2030) & (\$ Millions)
- Figure 9. Product Picture of Up to 0.2 mm
- Figure 10. Product Picture of 0.2-0.5 mm
- Figure 11. Product Picture of Above 0.5 mm
- Figure 12. Global BGA Packaging Solder Ball Sales Market Share by Diameter in 2023
- Figure 13. Global BGA Packaging Solder Ball Revenue Market Share by Diameter (2019-2024)
- Figure 14. BGA Packaging Solder Ball Consumed in IDM
- Figure 15. Global BGA Packaging Solder Ball Market: IDM (2019-2024) & (Million Units)
- Figure 16. BGA Packaging Solder Ball Consumed in OSAT
- Figure 17. Global BGA Packaging Solder Ball Market: OSAT (2019-2024) & (Million Units)
- Figure 18. Global BGA Packaging Solder Ball Sales Market Share by Application (2023)
- Figure 19. Global BGA Packaging Solder Ball Revenue Market Share by Application in 2023
- Figure 20. BGA Packaging Solder Ball Sales Market by Company in 2023 (Million Units)
- Figure 21. Global BGA Packaging Solder Ball Sales Market Share by Company in 2023
- Figure 22. BGA Packaging Solder Ball Revenue Market by Company in 2023 (\$ Million)
- Figure 23. Global BGA Packaging Solder Ball Revenue Market Share by Company in 2023
- Figure 24. Global BGA Packaging Solder Ball Sales Market Share by Geographic Region (2019-2024)
- Figure 25. Global BGA Packaging Solder Ball Revenue Market Share by Geographic Region in 2023
- Figure 26. Americas BGA Packaging Solder Ball Sales 2019-2024 (Million Units)



- Figure 27. Americas BGA Packaging Solder Ball Revenue 2019-2024 (\$ Millions)
- Figure 28. APAC BGA Packaging Solder Ball Sales 2019-2024 (Million Units)
- Figure 29. APAC BGA Packaging Solder Ball Revenue 2019-2024 (\$ Millions)
- Figure 30. Europe BGA Packaging Solder Ball Sales 2019-2024 (Million Units)
- Figure 31. Europe BGA Packaging Solder Ball Revenue 2019-2024 (\$ Millions)
- Figure 32. Middle East & Africa BGA Packaging Solder Ball Sales 2019-2024 (Million Units)
- Figure 33. Middle East & Africa BGA Packaging Solder Ball Revenue 2019-2024 (\$ Millions)
- Figure 34. Americas BGA Packaging Solder Ball Sales Market Share by Country in 2023
- Figure 35. Americas BGA Packaging Solder Ball Revenue Market Share by Country in 2023
- Figure 36. Americas BGA Packaging Solder Ball Sales Market Share by Diameter (2019-2024)
- Figure 37. Americas BGA Packaging Solder Ball Sales Market Share by Application (2019-2024)
- Figure 38. United States BGA Packaging Solder Ball Revenue Growth 2019-2024 (\$ Millions)
- Figure 39. Canada BGA Packaging Solder Ball Revenue Growth 2019-2024 (\$ Millions)
- Figure 40. Mexico BGA Packaging Solder Ball Revenue Growth 2019-2024 (\$ Millions)
- Figure 41. Brazil BGA Packaging Solder Ball Revenue Growth 2019-2024 (\$ Millions)
- Figure 42. APAC BGA Packaging Solder Ball Sales Market Share by Region in 2023
- Figure 43. APAC BGA Packaging Solder Ball Revenue Market Share by Regions in 2023
- Figure 44. APAC BGA Packaging Solder Ball Sales Market Share by Diameter (2019-2024)
- Figure 45. APAC BGA Packaging Solder Ball Sales Market Share by Application (2019-2024)
- Figure 46. China BGA Packaging Solder Ball Revenue Growth 2019-2024 (\$ Millions)
- Figure 47. Japan BGA Packaging Solder Ball Revenue Growth 2019-2024 (\$ Millions)
- Figure 48. South Korea BGA Packaging Solder Ball Revenue Growth 2019-2024 (\$ Millions)
- Figure 49. Southeast Asia BGA Packaging Solder Ball Revenue Growth 2019-2024 (\$ Millions)
- Figure 50. India BGA Packaging Solder Ball Revenue Growth 2019-2024 (\$ Millions)
- Figure 51. Australia BGA Packaging Solder Ball Revenue Growth 2019-2024 (\$ Millions)
- Figure 52. China Taiwan BGA Packaging Solder Ball Revenue Growth 2019-2024 (\$



Millions)

- Figure 53. Europe BGA Packaging Solder Ball Sales Market Share by Country in 2023
- Figure 54. Europe BGA Packaging Solder Ball Revenue Market Share by Country in 2023
- Figure 55. Europe BGA Packaging Solder Ball Sales Market Share by Diameter (2019-2024)
- Figure 56. Europe BGA Packaging Solder Ball Sales Market Share by Application (2019-2024)
- Figure 57. Germany BGA Packaging Solder Ball Revenue Growth 2019-2024 (\$ Millions)
- Figure 58. France BGA Packaging Solder Ball Revenue Growth 2019-2024 (\$ Millions)
- Figure 59. UK BGA Packaging Solder Ball Revenue Growth 2019-2024 (\$ Millions)
- Figure 60. Italy BGA Packaging Solder Ball Revenue Growth 2019-2024 (\$ Millions)
- Figure 61. Russia BGA Packaging Solder Ball Revenue Growth 2019-2024 (\$ Millions)
- Figure 62. Middle East & Africa BGA Packaging Solder Ball Sales Market Share by Country in 2023
- Figure 63. Middle East & Africa BGA Packaging Solder Ball Revenue Market Share by Country in 2023
- Figure 64. Middle East & Africa BGA Packaging Solder Ball Sales Market Share by Diameter (2019-2024)
- Figure 65. Middle East & Africa BGA Packaging Solder Ball Sales Market Share by Application (2019-2024)
- Figure 66. Egypt BGA Packaging Solder Ball Revenue Growth 2019-2024 (\$ Millions)
- Figure 67. South Africa BGA Packaging Solder Ball Revenue Growth 2019-2024 (\$ Millions)
- Figure 68. Israel BGA Packaging Solder Ball Revenue Growth 2019-2024 (\$ Millions)
- Figure 69. Turkey BGA Packaging Solder Ball Revenue Growth 2019-2024 (\$ Millions)
- Figure 70. GCC Country BGA Packaging Solder Ball Revenue Growth 2019-2024 (\$ Millions)
- Figure 71. Manufacturing Cost Structure Analysis of BGA Packaging Solder Ball in 2023
- Figure 72. Manufacturing Process Analysis of BGA Packaging Solder Ball
- Figure 73. Industry Chain Structure of BGA Packaging Solder Ball
- Figure 74. Channels of Distribution
- Figure 75. Global BGA Packaging Solder Ball Sales Market Forecast by Region (2025-2030)
- Figure 76. Global BGA Packaging Solder Ball Revenue Market Share Forecast by Region (2025-2030)
- Figure 77. Global BGA Packaging Solder Ball Sales Market Share Forecast by Diameter (2025-2030)



Figure 78. Global BGA Packaging Solder Ball Revenue Market Share Forecast by Diameter (2025-2030)

Figure 79. Global BGA Packaging Solder Ball Sales Market Share Forecast by Application (2025-2030)

Figure 80. Global BGA Packaging Solder Ball Revenue Market Share Forecast by Application (2025-2030)



I would like to order

Product name: Global BGA Packaging Solder Ball Market Growth 2024-2030

Product link: https://marketpublishers.com/r/G96DA2D01B5CEN.html

Price: US\$ 3,660.00 (Single User License / Electronic Delivery)

If you want to order Corporate License or Hard Copy, please, contact our Customer

Service:

info@marketpublishers.com

Payment

First name:

To pay by Credit Card (Visa, MasterCard, American Express, PayPal), please, click button on product page https://marketpublishers.com/r/G96DA2D01B5CEN.html

To pay by Wire Transfer, please, fill in your contact details in the form below:

Last name:	
Email:	
Company:	
Address:	
City:	
Zip code:	
Country:	
Tel:	
Fax:	
Your message:	
	**All fields are required
	Custumer signature

Please, note that by ordering from marketpublishers.com you are agreeing to our Terms & Conditions at https://marketpublishers.com/docs/terms.html

To place an order via fax simply print this form, fill in the information below and fax the completed form to +44 20 7900 3970