

Global Best Kitchen Trash Cans Market Growth 2024-2030

https://marketpublishers.com/r/G3265AB9826EN.html

Date: February 2024

Pages: 109

Price: US\$ 3,660.00 (Single User License)

ID: G3265AB9826EN

Abstracts

The report requires updating with new data and is sent in 48 hours after order is placed.

According to our LPI (LP Information) latest study, the global Best Kitchen Trash Cans market size was valued at US\$ million in 2023. With growing demand in downstream market, the Best Kitchen Trash Cans is forecast to a readjusted size of US\$ million by 2030 with a CAGR of % during review period.

The research report highlights the growth potential of the global Best Kitchen Trash Cans market. Best Kitchen Trash Cans are expected to show stable growth in the future market. However, product differentiation, reducing costs, and supply chain optimization remain crucial for the widespread adoption of Best Kitchen Trash Cans. Market players need to invest in research and development, forge strategic partnerships, and align their offerings with evolving consumer preferences to capitalize on the immense opportunities presented by the Best Kitchen Trash Cans market.

Key Features:

The report on Best Kitchen Trash Cans market reflects various aspects and provide valuable insights into the industry.

Market Size and Growth: The research report provide an overview of the current size and growth of the Best Kitchen Trash Cans market. It may include historical data, market segmentation by Materials (e.g., Metal Trash Cans, Plastic Trash Cans), and regional breakdowns.

Market Drivers and Challenges: The report can identify and analyse the factors driving



the growth of the Best Kitchen Trash Cans market, such as government regulations, environmental concerns, technological advancements, and changing consumer preferences. It can also highlight the challenges faced by the industry, including infrastructure limitations, range anxiety, and high upfront costs.

Competitive Landscape: The research report provides analysis of the competitive landscape within the Best Kitchen Trash Cans market. It includes profiles of key players, their market share, strategies, and product offerings. The report can also highlight emerging players and their potential impact on the market.

Technological Developments: The research report can delve into the latest technological developments in the Best Kitchen Trash Cans industry. This include advancements in Best Kitchen Trash Cans technology, Best Kitchen Trash Cans new entrants, Best Kitchen Trash Cans new investment, and other innovations that are shaping the future of Best Kitchen Trash Cans.

Downstream Procumbent Preference: The report can shed light on customer procumbent behaviour and adoption trends in the Best Kitchen Trash Cans market. It includes factors influencing customer 'purchasing decisions, preferences for Best Kitchen Trash Cans product.

Government Policies and Incentives: The research report analyse the impact of government policies and incentives on the Best Kitchen Trash Cans market. This may include an assessment of regulatory frameworks, subsidies, tax incentives, and other measures aimed at promoting Best Kitchen Trash Cans market. The report also evaluates the effectiveness of these policies in driving market growth.

Environmental Impact and Sustainability: The research report assess the environmental impact and sustainability aspects of the Best Kitchen Trash Cans market.

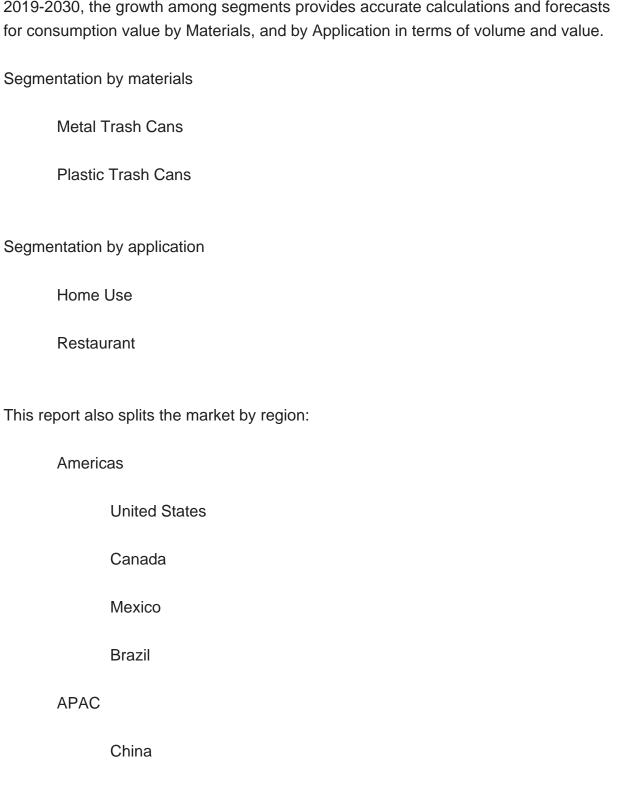
Market Forecasts and Future Outlook: Based on the analysis conducted, the research report provide market forecasts and outlook for the Best Kitchen Trash Cans industry. This includes projections of market size, growth rates, regional trends, and predictions on technological advancements and policy developments.

Recommendations and Opportunities: The report conclude with recommendations for industry stakeholders, policymakers, and investors. It highlights potential opportunities for market players to capitalize on emerging trends, overcome challenges, and contribute to the growth and development of the Best Kitchen Trash Cans market.



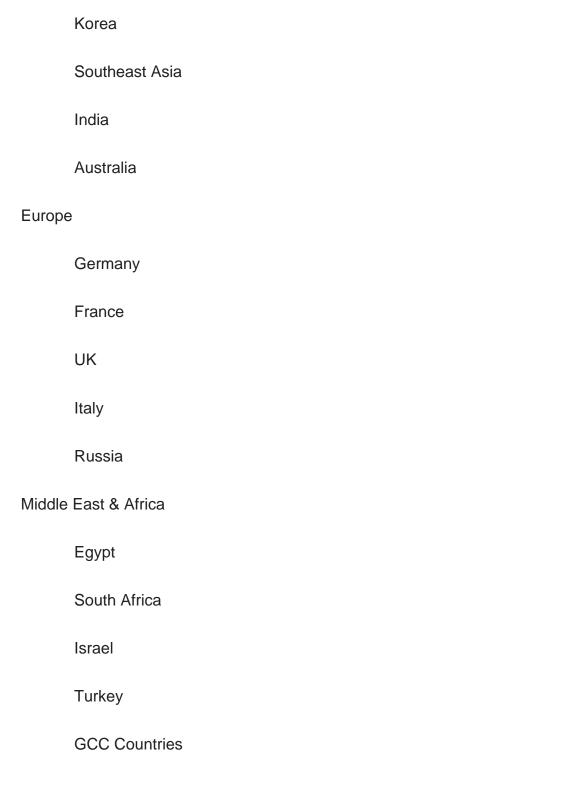
Market Segmentation:

Best Kitchen Trash Cans market is split by Materials and by Application. For the period 2019-2030, the growth among segments provides accurate calculations and forecasts



Japan

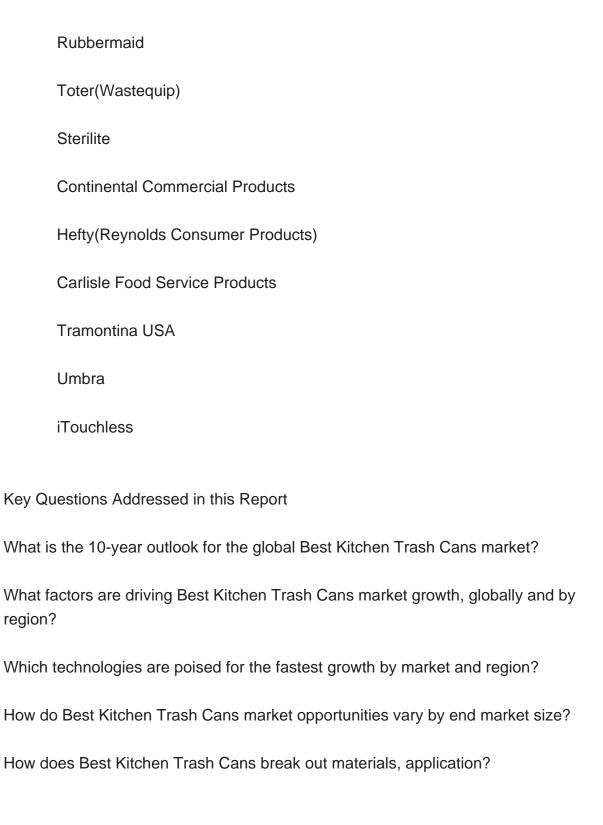




The below companies that are profiled have been selected based on inputs gathered from primary experts and analyzing the company's coverage, product portfolio, its market penetration.

Simplehuman







Contents

1 SCOPE OF THE REPORT

- 1.1 Market Introduction
- 1.2 Years Considered
- 1.3 Research Objectives
- 1.4 Market Research Methodology
- 1.5 Research Process and Data Source
- 1.6 Economic Indicators
- 1.7 Currency Considered
- 1.8 Market Estimation Caveats

2 EXECUTIVE SUMMARY

- 2.1 World Market Overview
 - 2.1.1 Global Best Kitchen Trash Cans Annual Sales 2019-2030
- 2.1.2 World Current & Future Analysis for Best Kitchen Trash Cans by Geographic Region, 2019, 2023 & 2030
- 2.1.3 World Current & Future Analysis for Best Kitchen Trash Cans by Country/Region, 2019, 2023 & 2030
- 2.2 Best Kitchen Trash Cans Segment by Materials
 - 2.2.1 Metal Trash Cans
 - 2.2.2 Plastic Trash Cans
- 2.3 Best Kitchen Trash Cans Sales by Materials
 - 2.3.1 Global Best Kitchen Trash Cans Sales Market Share by Materials (2019-2024)
- 2.3.2 Global Best Kitchen Trash Cans Revenue and Market Share by Materials (2019-2024)
- 2.3.3 Global Best Kitchen Trash Cans Sale Price by Materials (2019-2024)
- 2.4 Best Kitchen Trash Cans Segment by Application
 - 2.4.1 Home Use
 - 2.4.2 Restaurant
- 2.5 Best Kitchen Trash Cans Sales by Application
 - 2.5.1 Global Best Kitchen Trash Cans Sale Market Share by Application (2019-2024)
- 2.5.2 Global Best Kitchen Trash Cans Revenue and Market Share by Application (2019-2024)
 - 2.5.3 Global Best Kitchen Trash Cans Sale Price by Application (2019-2024)

3 GLOBAL BEST KITCHEN TRASH CANS BY COMPANY



- 3.1 Global Best Kitchen Trash Cans Breakdown Data by Company
 - 3.1.1 Global Best Kitchen Trash Cans Annual Sales by Company (2019-2024)
 - 3.1.2 Global Best Kitchen Trash Cans Sales Market Share by Company (2019-2024)
- 3.2 Global Best Kitchen Trash Cans Annual Revenue by Company (2019-2024)
 - 3.2.1 Global Best Kitchen Trash Cans Revenue by Company (2019-2024)
- 3.2.2 Global Best Kitchen Trash Cans Revenue Market Share by Company (2019-2024)
- 3.3 Global Best Kitchen Trash Cans Sale Price by Company
- 3.4 Key Manufacturers Best Kitchen Trash Cans Producing Area Distribution, Sales Area, Product Type
 - 3.4.1 Key Manufacturers Best Kitchen Trash Cans Product Location Distribution
 - 3.4.2 Players Best Kitchen Trash Cans Products Offered
- 3.5 Market Concentration Rate Analysis
 - 3.5.1 Competition Landscape Analysis
 - 3.5.2 Concentration Ratio (CR3, CR5 and CR10) & (2019-2024)
- 3.6 New Products and Potential Entrants
- 3.7 Mergers & Acquisitions, Expansion

4 WORLD HISTORIC REVIEW FOR BEST KITCHEN TRASH CANS BY GEOGRAPHIC REGION

- 4.1 World Historic Best Kitchen Trash Cans Market Size by Geographic Region (2019-2024)
- 4.1.1 Global Best Kitchen Trash Cans Annual Sales by Geographic Region (2019-2024)
- 4.1.2 Global Best Kitchen Trash Cans Annual Revenue by Geographic Region (2019-2024)
- 4.2 World Historic Best Kitchen Trash Cans Market Size by Country/Region (2019-2024)
 - 4.2.1 Global Best Kitchen Trash Cans Annual Sales by Country/Region (2019-2024)
- 4.2.2 Global Best Kitchen Trash Cans Annual Revenue by Country/Region (2019-2024)
- 4.3 Americas Best Kitchen Trash Cans Sales Growth
- 4.4 APAC Best Kitchen Trash Cans Sales Growth
- 4.5 Europe Best Kitchen Trash Cans Sales Growth
- 4.6 Middle East & Africa Best Kitchen Trash Cans Sales Growth

5 AMERICAS



- 5.1 Americas Best Kitchen Trash Cans Sales by Country
 - 5.1.1 Americas Best Kitchen Trash Cans Sales by Country (2019-2024)
 - 5.1.2 Americas Best Kitchen Trash Cans Revenue by Country (2019-2024)
- 5.2 Americas Best Kitchen Trash Cans Sales by Materials
- 5.3 Americas Best Kitchen Trash Cans Sales by Application
- 5.4 United States
- 5.5 Canada
- 5.6 Mexico
- 5.7 Brazil

6 APAC

- 6.1 APAC Best Kitchen Trash Cans Sales by Region
 - 6.1.1 APAC Best Kitchen Trash Cans Sales by Region (2019-2024)
- 6.1.2 APAC Best Kitchen Trash Cans Revenue by Region (2019-2024)
- 6.2 APAC Best Kitchen Trash Cans Sales by Materials
- 6.3 APAC Best Kitchen Trash Cans Sales by Application
- 6.4 China
- 6.5 Japan
- 6.6 South Korea
- 6.7 Southeast Asia
- 6.8 India
- 6.9 Australia
- 6.10 China Taiwan

7 EUROPE

- 7.1 Europe Best Kitchen Trash Cans by Country
 - 7.1.1 Europe Best Kitchen Trash Cans Sales by Country (2019-2024)
 - 7.1.2 Europe Best Kitchen Trash Cans Revenue by Country (2019-2024)
- 7.2 Europe Best Kitchen Trash Cans Sales by Materials
- 7.3 Europe Best Kitchen Trash Cans Sales by Application
- 7.4 Germany
- 7.5 France
- 7.6 UK
- 7.7 Italy
- 7.8 Russia



8 MIDDLE EAST & AFRICA

- 8.1 Middle East & Africa Best Kitchen Trash Cans by Country
 - 8.1.1 Middle East & Africa Best Kitchen Trash Cans Sales by Country (2019-2024)
 - 8.1.2 Middle East & Africa Best Kitchen Trash Cans Revenue by Country (2019-2024)
- 8.2 Middle East & Africa Best Kitchen Trash Cans Sales by Materials
- 8.3 Middle East & Africa Best Kitchen Trash Cans Sales by Application
- 8.4 Egypt
- 8.5 South Africa
- 8.6 Israel
- 8.7 Turkey
- 8.8 GCC Countries

9 MARKET DRIVERS, CHALLENGES AND TRENDS

- 9.1 Market Drivers & Growth Opportunities
- 9.2 Market Challenges & Risks
- 9.3 Industry Trends

10 MANUFACTURING COST STRUCTURE ANALYSIS

- 10.1 Raw Material and Suppliers
- 10.2 Manufacturing Cost Structure Analysis of Best Kitchen Trash Cans
- 10.3 Manufacturing Process Analysis of Best Kitchen Trash Cans
- 10.4 Industry Chain Structure of Best Kitchen Trash Cans

11 MARKETING, DISTRIBUTORS AND CUSTOMER

- 11.1 Sales Channel
 - 11.1.1 Direct Channels
 - 11.1.2 Indirect Channels
- 11.2 Best Kitchen Trash Cans Distributors
- 11.3 Best Kitchen Trash Cans Customer

12 WORLD FORECAST REVIEW FOR BEST KITCHEN TRASH CANS BY GEOGRAPHIC REGION

- 12.1 Global Best Kitchen Trash Cans Market Size Forecast by Region
- 12.1.1 Global Best Kitchen Trash Cans Forecast by Region (2025-2030)



- 12.1.2 Global Best Kitchen Trash Cans Annual Revenue Forecast by Region (2025-2030)
- 12.2 Americas Forecast by Country
- 12.3 APAC Forecast by Region
- 12.4 Europe Forecast by Country
- 12.5 Middle East & Africa Forecast by Country
- 12.6 Global Best Kitchen Trash Cans Forecast by Materials
- 12.7 Global Best Kitchen Trash Cans Forecast by Application

13 KEY PLAYERS ANALYSIS

- 13.1 Simplehuman
 - 13.1.1 Simplehuman Company Information
 - 13.1.2 Simplehuman Best Kitchen Trash Cans Product Portfolios and Specifications
- 13.1.3 Simplehuman Best Kitchen Trash Cans Sales, Revenue, Price and Gross Margin (2019-2024)
 - 13.1.4 Simplehuman Main Business Overview
 - 13.1.5 Simplehuman Latest Developments
- 13.2 Rubbermaid
 - 13.2.1 Rubbermaid Company Information
 - 13.2.2 Rubbermaid Best Kitchen Trash Cans Product Portfolios and Specifications
- 13.2.3 Rubbermaid Best Kitchen Trash Cans Sales, Revenue, Price and Gross Margin (2019-2024)
 - 13.2.4 Rubbermaid Main Business Overview
 - 13.2.5 Rubbermaid Latest Developments
- 13.3 Toter(Wastequip)
 - 13.3.1 Toter(Wastequip) Company Information
 - 13.3.2 Toter(Wastequip) Best Kitchen Trash Cans Product Portfolios and

Specifications

- 13.3.3 Toter(Wastequip) Best Kitchen Trash Cans Sales, Revenue, Price and Gross Margin (2019-2024)
 - 13.3.4 Toter(Wastequip) Main Business Overview
 - 13.3.5 Toter(Wastequip) Latest Developments
- 13.4 Sterilite
 - 13.4.1 Sterilite Company Information
 - 13.4.2 Sterilite Best Kitchen Trash Cans Product Portfolios and Specifications
- 13.4.3 Sterilite Best Kitchen Trash Cans Sales, Revenue, Price and Gross Margin (2019-2024)
- 13.4.4 Sterilite Main Business Overview



- 13.4.5 Sterilite Latest Developments
- 13.5 Continental Commercial Products
 - 13.5.1 Continental Commercial Products Company Information
- 13.5.2 Continental Commercial Products Best Kitchen Trash Cans Product Portfolios and Specifications
- 13.5.3 Continental Commercial Products Best Kitchen Trash Cans Sales, Revenue, Price and Gross Margin (2019-2024)
 - 13.5.4 Continental Commercial Products Main Business Overview
- 13.5.5 Continental Commercial Products Latest Developments
- 13.6 Hefty(Reynolds Consumer Products)
 - 13.6.1 Hefty(Reynolds Consumer Products) Company Information
- 13.6.2 Hefty(Reynolds Consumer Products) Best Kitchen Trash Cans Product Portfolios and Specifications
- 13.6.3 Hefty(Reynolds Consumer Products) Best Kitchen Trash Cans Sales, Revenue, Price and Gross Margin (2019-2024)
 - 13.6.4 Hefty(Reynolds Consumer Products) Main Business Overview
 - 13.6.5 Hefty(Reynolds Consumer Products) Latest Developments
- 13.7 Carlisle Food Service Products
 - 13.7.1 Carlisle Food Service Products Company Information
- 13.7.2 Carlisle Food Service Products Best Kitchen Trash Cans Product Portfolios and Specifications
- 13.7.3 Carlisle Food Service Products Best Kitchen Trash Cans Sales, Revenue, Price and Gross Margin (2019-2024)
 - 13.7.4 Carlisle Food Service Products Main Business Overview
 - 13.7.5 Carlisle Food Service Products Latest Developments
- 13.8 Tramontina USA
 - 13.8.1 Tramontina USA Company Information
 - 13.8.2 Tramontina USA Best Kitchen Trash Cans Product Portfolios and Specifications
- 13.8.3 Tramontina USA Best Kitchen Trash Cans Sales, Revenue, Price and Gross Margin (2019-2024)
 - 13.8.4 Tramontina USA Main Business Overview
 - 13.8.5 Tramontina USA Latest Developments
- 13.9 Umbra
 - 13.9.1 Umbra Company Information
 - 13.9.2 Umbra Best Kitchen Trash Cans Product Portfolios and Specifications
- 13.9.3 Umbra Best Kitchen Trash Cans Sales, Revenue, Price and Gross Margin (2019-2024)
 - 13.9.4 Umbra Main Business Overview
 - 13.9.5 Umbra Latest Developments



13.10 iTouchless

- 13.10.1 iTouchless Company Information
- 13.10.2 iTouchless Best Kitchen Trash Cans Product Portfolios and Specifications
- 13.10.3 iTouchless Best Kitchen Trash Cans Sales, Revenue, Price and Gross Margin (2019-2024)
 - 13.10.4 iTouchless Main Business Overview
 - 13.10.5 iTouchless Latest Developments

14 RESEARCH FINDINGS AND CONCLUSION



List Of Tables

LIST OF TABLES

- Table 1. Best Kitchen Trash Cans Annual Sales CAGR by Geographic Region (2019, 2023 & 2030) & (\$ millions)
- Table 2. Best Kitchen Trash Cans Annual Sales CAGR by Country/Region (2019, 2023 & 2030) & (\$ millions)
- Table 3. Major Players of Metal Trash Cans
- Table 4. Major Players of Plastic Trash Cans
- Table 5. Global Best Kitchen Trash Cans Sales by Materials (2019-2024) & (K Units)
- Table 6. Global Best Kitchen Trash Cans Sales Market Share by Materials (2019-2024)
- Table 7. Global Best Kitchen Trash Cans Revenue by Materials (2019-2024) & (\$ million)
- Table 8. Global Best Kitchen Trash Cans Revenue Market Share by Materials (2019-2024)
- Table 9. Global Best Kitchen Trash Cans Sale Price by Materials (2019-2024) & (USD/Unit)
- Table 10. Global Best Kitchen Trash Cans Sales by Application (2019-2024) & (K Units)
- Table 11. Global Best Kitchen Trash Cans Sales Market Share by Application (2019-2024)
- Table 12. Global Best Kitchen Trash Cans Revenue by Application (2019-2024)
- Table 13. Global Best Kitchen Trash Cans Revenue Market Share by Application (2019-2024)
- Table 14. Global Best Kitchen Trash Cans Sale Price by Application (2019-2024) & (USD/Unit)
- Table 15. Global Best Kitchen Trash Cans Sales by Company (2019-2024) & (K Units)
- Table 16. Global Best Kitchen Trash Cans Sales Market Share by Company (2019-2024)
- Table 17. Global Best Kitchen Trash Cans Revenue by Company (2019-2024) (\$ Millions)
- Table 18. Global Best Kitchen Trash Cans Revenue Market Share by Company (2019-2024)
- Table 19. Global Best Kitchen Trash Cans Sale Price by Company (2019-2024) & (USD/Unit)
- Table 20. Key Manufacturers Best Kitchen Trash Cans Producing Area Distribution and Sales Area
- Table 21. Players Best Kitchen Trash Cans Products Offered
- Table 22. Best Kitchen Trash Cans Concentration Ratio (CR3, CR5 and CR10) &



- (2019-2024)
- Table 23. New Products and Potential Entrants
- Table 24. Mergers & Acquisitions, Expansion
- Table 25. Global Best Kitchen Trash Cans Sales by Geographic Region (2019-2024) & (K Units)
- Table 26. Global Best Kitchen Trash Cans Sales Market Share Geographic Region (2019-2024)
- Table 27. Global Best Kitchen Trash Cans Revenue by Geographic Region (2019-2024) & (\$ millions)
- Table 28. Global Best Kitchen Trash Cans Revenue Market Share by Geographic Region (2019-2024)
- Table 29. Global Best Kitchen Trash Cans Sales by Country/Region (2019-2024) & (K Units)
- Table 30. Global Best Kitchen Trash Cans Sales Market Share by Country/Region (2019-2024)
- Table 31. Global Best Kitchen Trash Cans Revenue by Country/Region (2019-2024) & (\$ millions)
- Table 32. Global Best Kitchen Trash Cans Revenue Market Share by Country/Region (2019-2024)
- Table 33. Americas Best Kitchen Trash Cans Sales by Country (2019-2024) & (K Units)
- Table 34. Americas Best Kitchen Trash Cans Sales Market Share by Country (2019-2024)
- Table 35. Americas Best Kitchen Trash Cans Revenue by Country (2019-2024) & (\$ Millions)
- Table 36. Americas Best Kitchen Trash Cans Revenue Market Share by Country (2019-2024)
- Table 37. Americas Best Kitchen Trash Cans Sales by Type (2019-2024) & (K Units)
- Table 38. Americas Best Kitchen Trash Cans Sales by Application (2019-2024) & (K Units)
- Table 39. APAC Best Kitchen Trash Cans Sales by Region (2019-2024) & (K Units)
- Table 40. APAC Best Kitchen Trash Cans Sales Market Share by Region (2019-2024)
- Table 41. APAC Best Kitchen Trash Cans Revenue by Region (2019-2024) & (\$ Millions)
- Table 42. APAC Best Kitchen Trash Cans Revenue Market Share by Region (2019-2024)
- Table 43. APAC Best Kitchen Trash Cans Sales by Materials (2019-2024) & (K Units)
- Table 44. APAC Best Kitchen Trash Cans Sales by Application (2019-2024) & (K Units)
- Table 45. Europe Best Kitchen Trash Cans Sales by Country (2019-2024) & (K Units)
- Table 46. Europe Best Kitchen Trash Cans Sales Market Share by Country (2019-2024)



Table 47. Europe Best Kitchen Trash Cans Revenue by Country (2019-2024) & (\$ Millions)

Table 48. Europe Best Kitchen Trash Cans Revenue Market Share by Country (2019-2024)

Table 49. Europe Best Kitchen Trash Cans Sales by Type (2019-2024) & (K Units)

Table 50. Europe Best Kitchen Trash Cans Sales by Application (2019-2024) & (K Units)

Table 51. Middle East & Africa Best Kitchen Trash Cans Sales by Country (2019-2024) & (K Units)

Table 52. Middle East & Africa Best Kitchen Trash Cans Sales Market Share by Country (2019-2024)

Table 53. Middle East & Africa Best Kitchen Trash Cans Revenue by Country (2019-2024) & (\$ Millions)

Table 54. Middle East & Africa Best Kitchen Trash Cans Revenue Market Share by Country (2019-2024)

Table 55. Middle East & Africa Best Kitchen Trash Cans Sales by Materials (2019-2024) & (K Units)

Table 56. Middle East & Africa Best Kitchen Trash Cans Sales by Application (2019-2024) & (K Units)

Table 57. Key Market Drivers & Growth Opportunities of Best Kitchen Trash Cans

Table 58. Key Market Challenges & Risks of Best Kitchen Trash Cans

Table 59. Key Industry Trends of Best Kitchen Trash Cans

Table 60. Best Kitchen Trash Cans Raw Material

Table 61. Key Suppliers of Raw Materials

Table 62. Best Kitchen Trash Cans Distributors List

Table 63. Best Kitchen Trash Cans Customer List

Table 64. Global Best Kitchen Trash Cans Sales Forecast by Region (2025-2030) & (K Units)

Table 65. Global Best Kitchen Trash Cans Revenue Forecast by Region (2025-2030) & (\$ millions)

Table 66. Americas Best Kitchen Trash Cans Sales Forecast by Country (2025-2030) & (K Units)

Table 67. Americas Best Kitchen Trash Cans Revenue Forecast by Country (2025-2030) & (\$ millions)

Table 68. APAC Best Kitchen Trash Cans Sales Forecast by Region (2025-2030) & (K Units)

Table 69. APAC Best Kitchen Trash Cans Revenue Forecast by Region (2025-2030) & (\$ millions)

Table 70. Europe Best Kitchen Trash Cans Sales Forecast by Country (2025-2030) &



(K Units)

Table 71. Europe Best Kitchen Trash Cans Revenue Forecast by Country (2025-2030) & (\$ millions)

Table 72. Middle East & Africa Best Kitchen Trash Cans Sales Forecast by Country (2025-2030) & (K Units)

Table 73. Middle East & Africa Best Kitchen Trash Cans Revenue Forecast by Country (2025-2030) & (\$ millions)

Table 74. Global Best Kitchen Trash Cans Sales Forecast by Materials (2025-2030) & (K Units)

Table 75. Global Best Kitchen Trash Cans Revenue Forecast by Materials (2025-2030) & (\$ Millions)

Table 76. Global Best Kitchen Trash Cans Sales Forecast by Application (2025-2030) & (K Units)

Table 77. Global Best Kitchen Trash Cans Revenue Forecast by Application (2025-2030) & (\$ Millions)

Table 78. Simplehuman Basic Information, Best Kitchen Trash Cans Manufacturing Base, Sales Area and Its Competitors

Table 79. Simplehuman Best Kitchen Trash Cans Product Portfolios and Specifications

Table 80. Simplehuman Best Kitchen Trash Cans Sales (K Units), Revenue (\$ Million),

Price (USD/Unit) and Gross Margin (2019-2024)

Table 81. Simplehuman Main Business

Table 82. Simplehuman Latest Developments

Table 83. Rubbermaid Basic Information, Best Kitchen Trash Cans Manufacturing Base, Sales Area and Its Competitors

Table 84. Rubbermaid Best Kitchen Trash Cans Product Portfolios and Specifications

Table 85. Rubbermaid Best Kitchen Trash Cans Sales (K Units), Revenue (\$ Million),

Price (USD/Unit) and Gross Margin (2019-2024)

Table 86. Rubbermaid Main Business

Table 87. Rubbermaid Latest Developments

Table 88. Toter(Wastequip) Basic Information, Best Kitchen Trash Cans Manufacturing Base, Sales Area and Its Competitors

Table 89. Toter(Wastequip) Best Kitchen Trash Cans Product Portfolios and Specifications

Table 90. Toter(Wastequip) Best Kitchen Trash Cans Sales (K Units), Revenue (\$ Million), Price (USD/Unit) and Gross Margin (2019-2024)

Table 91. Toter(Wastequip) Main Business

Table 92. Toter(Wastequip) Latest Developments

Table 93. Sterilite Basic Information, Best Kitchen Trash Cans Manufacturing Base, Sales Area and Its Competitors



Table 94. Sterilite Best Kitchen Trash Cans Product Portfolios and Specifications

Table 95. Sterilite Best Kitchen Trash Cans Sales (K Units), Revenue (\$ Million), Price (USD/Unit) and Gross Margin (2019-2024)

Table 96. Sterilite Main Business

Table 97. Sterilite Latest Developments

Table 98. Continental Commercial Products Basic Information, Best Kitchen Trash Cans Manufacturing Base, Sales Area and Its Competitors

Table 99. Continental Commercial Products Best Kitchen Trash Cans Product Portfolios and Specifications

Table 100. Continental Commercial Products Best Kitchen Trash Cans Sales (K Units),

Revenue (\$ Million), Price (USD/Unit) and Gross Margin (2019-2024)

Table 101. Continental Commercial Products Main Business

Table 102. Continental Commercial Products Latest Developments

Table 103. Hefty(Reynolds Consumer Products) Basic Information, Best Kitchen Trash Cans Manufacturing Base, Sales Area and Its Competitors

Table 104. Hefty(Reynolds Consumer Products) Best Kitchen Trash Cans Product Portfolios and Specifications

Table 105. Hefty(Reynolds Consumer Products) Best Kitchen Trash Cans Sales (K

Units), Revenue (\$ Million), Price (USD/Unit) and Gross Margin (2019-2024)

Table 106. Hefty(Reynolds Consumer Products) Main Business

Table 107. Hefty(Reynolds Consumer Products) Latest Developments

Table 108. Carlisle Food Service Products Basic Information, Best Kitchen Trash Cans Manufacturing Base, Sales Area and Its Competitors

Table 109. Carlisle Food Service Products Best Kitchen Trash Cans Product Portfolios and Specifications

Table 110. Carlisle Food Service Products Best Kitchen Trash Cans Sales (K Units),

Revenue (\$ Million), Price (USD/Unit) and Gross Margin (2019-2024)

Table 111. Carlisle Food Service Products Main Business

Table 112. Carlisle Food Service Products Latest Developments

Table 113. Tramontina USA Basic Information, Best Kitchen Trash Cans Manufacturing Base, Sales Area and Its Competitors

Table 114. Tramontina USA Best Kitchen Trash Cans Product Portfolios and Specifications

Table 115. Tramontina USA Best Kitchen Trash Cans Sales (K Units), Revenue (\$ Million), Price (USD/Unit) and Gross Margin (2019-2024)

Table 116. Tramontina USA Main Business

Table 117. Tramontina USA Latest Developments

Table 118. Umbra Basic Information, Best Kitchen Trash Cans Manufacturing Base, Sales Area and Its Competitors



Table 119. Umbra Best Kitchen Trash Cans Product Portfolios and Specifications

Table 120. Umbra Best Kitchen Trash Cans Sales (K Units), Revenue (\$ Million), Price (USD/Unit) and Gross Margin (2019-2024)

Table 121. Umbra Main Business

Table 122. Umbra Latest Developments

Table 123. iTouchless Basic Information, Best Kitchen Trash Cans Manufacturing Base, Sales Area and Its Competitors

Table 124. iTouchless Best Kitchen Trash Cans Product Portfolios and Specifications

Table 125. iTouchless Best Kitchen Trash Cans Sales (K Units), Revenue (\$ Million),

Price (USD/Unit) and Gross Margin (2019-2024)

Table 126. iTouchless Main Business

Table 127. iTouchless Latest Developments



List Of Figures

LIST OF FIGURES

- Figure 1. Picture of Best Kitchen Trash Cans
- Figure 2. Best Kitchen Trash Cans Report Years Considered
- Figure 3. Research Objectives
- Figure 4. Research Methodology
- Figure 5. Research Process and Data Source
- Figure 6. Global Best Kitchen Trash Cans Sales Growth Rate 2019-2030 (K Units)
- Figure 7. Global Best Kitchen Trash Cans Revenue Growth Rate 2019-2030 (\$ Millions)
- Figure 8. Best Kitchen Trash Cans Sales by Region (2019, 2023 & 2030) & (\$ Millions)
- Figure 9. Product Picture of Metal Trash Cans
- Figure 10. Product Picture of Plastic Trash Cans
- Figure 11. Global Best Kitchen Trash Cans Sales Market Share by Materials in 2023
- Figure 12. Global Best Kitchen Trash Cans Revenue Market Share by Materials (2019-2024)
- Figure 13. Best Kitchen Trash Cans Consumed in Home Use
- Figure 14. Global Best Kitchen Trash Cans Market: Home Use (2019-2024) & (K Units)
- Figure 15. Best Kitchen Trash Cans Consumed in Restaurant
- Figure 16. Global Best Kitchen Trash Cans Market: Restaurant (2019-2024) & (K Units)
- Figure 17. Global Best Kitchen Trash Cans Sales Market Share by Application (2023)
- Figure 18. Global Best Kitchen Trash Cans Revenue Market Share by Application in 2023
- Figure 19. Best Kitchen Trash Cans Sales Market by Company in 2023 (K Units)
- Figure 20. Global Best Kitchen Trash Cans Sales Market Share by Company in 2023
- Figure 21. Best Kitchen Trash Cans Revenue Market by Company in 2023 (\$ Million)
- Figure 22. Global Best Kitchen Trash Cans Revenue Market Share by Company in 2023
- Figure 23. Global Best Kitchen Trash Cans Sales Market Share by Geographic Region (2019-2024)
- Figure 24. Global Best Kitchen Trash Cans Revenue Market Share by Geographic Region in 2023
- Figure 25. Americas Best Kitchen Trash Cans Sales 2019-2024 (K Units)
- Figure 26. Americas Best Kitchen Trash Cans Revenue 2019-2024 (\$ Millions)
- Figure 27. APAC Best Kitchen Trash Cans Sales 2019-2024 (K Units)
- Figure 28. APAC Best Kitchen Trash Cans Revenue 2019-2024 (\$ Millions)
- Figure 29. Europe Best Kitchen Trash Cans Sales 2019-2024 (K Units)
- Figure 30. Europe Best Kitchen Trash Cans Revenue 2019-2024 (\$ Millions)



- Figure 31. Middle East & Africa Best Kitchen Trash Cans Sales 2019-2024 (K Units)
- Figure 32. Middle East & Africa Best Kitchen Trash Cans Revenue 2019-2024 (\$ Millions)
- Figure 33. Americas Best Kitchen Trash Cans Sales Market Share by Country in 2023
- Figure 34. Americas Best Kitchen Trash Cans Revenue Market Share by Country in 2023
- Figure 35. Americas Best Kitchen Trash Cans Sales Market Share by Materials (2019-2024)
- Figure 36. Americas Best Kitchen Trash Cans Sales Market Share by Application (2019-2024)
- Figure 37. United States Best Kitchen Trash Cans Revenue Growth 2019-2024 (\$ Millions)
- Figure 38. Canada Best Kitchen Trash Cans Revenue Growth 2019-2024 (\$ Millions)
- Figure 39. Mexico Best Kitchen Trash Cans Revenue Growth 2019-2024 (\$ Millions)
- Figure 40. Brazil Best Kitchen Trash Cans Revenue Growth 2019-2024 (\$ Millions)
- Figure 41. APAC Best Kitchen Trash Cans Sales Market Share by Region in 2023
- Figure 42. APAC Best Kitchen Trash Cans Revenue Market Share by Regions in 2023
- Figure 43. APAC Best Kitchen Trash Cans Sales Market Share by Materials (2019-2024)
- Figure 44. APAC Best Kitchen Trash Cans Sales Market Share by Application (2019-2024)
- Figure 45. China Best Kitchen Trash Cans Revenue Growth 2019-2024 (\$ Millions)
- Figure 46. Japan Best Kitchen Trash Cans Revenue Growth 2019-2024 (\$ Millions)
- Figure 47. South Korea Best Kitchen Trash Cans Revenue Growth 2019-2024 (\$ Millions)
- Figure 48. Southeast Asia Best Kitchen Trash Cans Revenue Growth 2019-2024 (\$ Millions)
- Figure 49. India Best Kitchen Trash Cans Revenue Growth 2019-2024 (\$ Millions)
- Figure 50. Australia Best Kitchen Trash Cans Revenue Growth 2019-2024 (\$ Millions)
- Figure 51. China Taiwan Best Kitchen Trash Cans Revenue Growth 2019-2024 (\$ Millions)
- Figure 52. Europe Best Kitchen Trash Cans Sales Market Share by Country in 2023
- Figure 53. Europe Best Kitchen Trash Cans Revenue Market Share by Country in 2023
- Figure 54. Europe Best Kitchen Trash Cans Sales Market Share by Materials (2019-2024)
- Figure 55. Europe Best Kitchen Trash Cans Sales Market Share by Application (2019-2024)
- Figure 56. Germany Best Kitchen Trash Cans Revenue Growth 2019-2024 (\$ Millions)
- Figure 57. France Best Kitchen Trash Cans Revenue Growth 2019-2024 (\$ Millions)



- Figure 58. UK Best Kitchen Trash Cans Revenue Growth 2019-2024 (\$ Millions)
- Figure 59. Italy Best Kitchen Trash Cans Revenue Growth 2019-2024 (\$ Millions)
- Figure 60. Russia Best Kitchen Trash Cans Revenue Growth 2019-2024 (\$ Millions)
- Figure 61. Middle East & Africa Best Kitchen Trash Cans Sales Market Share by Country in 2023
- Figure 62. Middle East & Africa Best Kitchen Trash Cans Revenue Market Share by Country in 2023
- Figure 63. Middle East & Africa Best Kitchen Trash Cans Sales Market Share by Materials (2019-2024)
- Figure 64. Middle East & Africa Best Kitchen Trash Cans Sales Market Share by Application (2019-2024)
- Figure 65. Egypt Best Kitchen Trash Cans Revenue Growth 2019-2024 (\$ Millions)
- Figure 66. South Africa Best Kitchen Trash Cans Revenue Growth 2019-2024 (\$ Millions)
- Figure 67. Israel Best Kitchen Trash Cans Revenue Growth 2019-2024 (\$ Millions)
- Figure 68. Turkey Best Kitchen Trash Cans Revenue Growth 2019-2024 (\$ Millions)
- Figure 69. GCC Country Best Kitchen Trash Cans Revenue Growth 2019-2024 (\$ Millions)
- Figure 70. Manufacturing Cost Structure Analysis of Best Kitchen Trash Cans in 2023
- Figure 71. Manufacturing Process Analysis of Best Kitchen Trash Cans
- Figure 72. Industry Chain Structure of Best Kitchen Trash Cans
- Figure 73. Channels of Distribution
- Figure 74. Global Best Kitchen Trash Cans Sales Market Forecast by Region (2025-2030)
- Figure 75. Global Best Kitchen Trash Cans Revenue Market Share Forecast by Region (2025-2030)
- Figure 76. Global Best Kitchen Trash Cans Sales Market Share Forecast by Materials (2025-2030)
- Figure 77. Global Best Kitchen Trash Cans Revenue Market Share Forecast by Materials (2025-2030)
- Figure 78. Global Best Kitchen Trash Cans Sales Market Share Forecast by Application (2025-2030)
- Figure 79. Global Best Kitchen Trash Cans Revenue Market Share Forecast by Application (2025-2030)



I would like to order

Product name: Global Best Kitchen Trash Cans Market Growth 2024-2030

Product link: https://marketpublishers.com/r/G3265AB9826EN.html

Price: US\$ 3,660.00 (Single User License / Electronic Delivery)

If you want to order Corporate License or Hard Copy, please, contact our Customer

Service:

info@marketpublishers.com

Payment

To pay by Credit Card (Visa, MasterCard, American Express, PayPal), please, click button on product page https://marketpublishers.com/r/G3265AB9826EN.html

To pay by Wire Transfer, please, fill in your contact details in the form below:

| First name: | |
|---------------|---------------------------|
| Last name: | |
| Email: | |
| Company: | |
| Address: | |
| City: | |
| Zip code: | |
| Country: | |
| Tel: | |
| Fax: | |
| Your message: | |
| | |
| | |
| | |
| | **All fields are required |
| | Custumer signature |
| | |
| | |

Please, note that by ordering from marketpublishers.com you are agreeing to our Terms & Conditions at https://marketpublishers.com/docs/terms.html

To place an order via fax simply print this form, fill in the information below and fax the completed form to +44 20 7900 3970