

### Global Below Ground Structural Waterproofing System Market Growth 2024-2030

https://marketpublishers.com/r/G4667A5FBCC9EN.html

Date: November 2024

Pages: 137

Price: US\$ 3,660.00 (Single User License)

ID: G4667A5FBCC9EN

#### **Abstracts**

The report requires updating with new data and is sent in 48 hours after order is placed.

Below ground structural waterproofing systems are designed to protect buildings from water ingress and dampness, particularly in areas that are below ground level such as basements, parking garages, and underground structures.

The global Below Ground Structural Waterproofing System market size is projected to grow from US\$ 2533 million in 2024 to US\$ 3301 million in 2030; it is expected to grow at a CAGR of 4.5% from 2024 to 2030.

LP Information, Inc. (LPI) 'newest research report, the "Below Ground Structural Waterproofing System Industry Forecast" looks at past sales and reviews total world Below Ground Structural Waterproofing System sales in 2023, providing a comprehensive analysis by region and market sector of projected Below Ground Structural Waterproofing System sales for 2024 through 2030. With Below Ground Structural Waterproofing System sales broken down by region, market sector and subsector, this report provides a detailed analysis in US\$ millions of the world Below Ground Structural Waterproofing System industry.

This Insight Report provides a comprehensive analysis of the global Below Ground Structural Waterproofing System landscape and highlights key trends related to product segmentation, company formation, revenue, and market share, latest development, and M&A activity. This report also analyzes the strategies of leading global companies with a focus on Below Ground Structural Waterproofing System portfolios and capabilities, market entry strategies, market positions, and geographic footprints, to better understand these firms' unique position in an accelerating global Below Ground



#### Structural Waterproofing System market.

This Insight Report evaluates the key market trends, drivers, and affecting factors shaping the global outlook for Below Ground Structural Waterproofing System and breaks down the forecast by Type, by Application, geography, and market size to highlight emerging pockets of opportunity. With a transparent methodology based on hundreds of bottom-up qualitative and quantitative market inputs, this study forecast offers a highly nuanced view of the current state and future trajectory in the global Below Ground Structural Waterproofing System.

United States market for Below Ground Structural Waterproofing System is estimated to increase from US\$ million in 2023 to US\$ million by 2030, at a CAGR of % from 2024 through 2030.

China market for Below Ground Structural Waterproofing System is estimated to increase from US\$ million in 2023 to US\$ million by 2030, at a CAGR of % from 2024 through 2030.

Europe market for Below Ground Structural Waterproofing System is estimated to increase from US\$ million in 2023 to US\$ million by 2030, at a CAGR of % from 2024 through 2030.

Global key Below Ground Structural Waterproofing System players cover Sika Waterproofing, Delta Membranes, Newton Waterproofing, Visqueen, Timberwise, etc. In terms of revenue, the global two largest companies occupied for a share nearly

% in 2023.

This report presents a comprehensive overview, market shares, and growth opportunities of Below Ground Structural Waterproofing System market by product type, application, key manufacturers and key regions and countries.

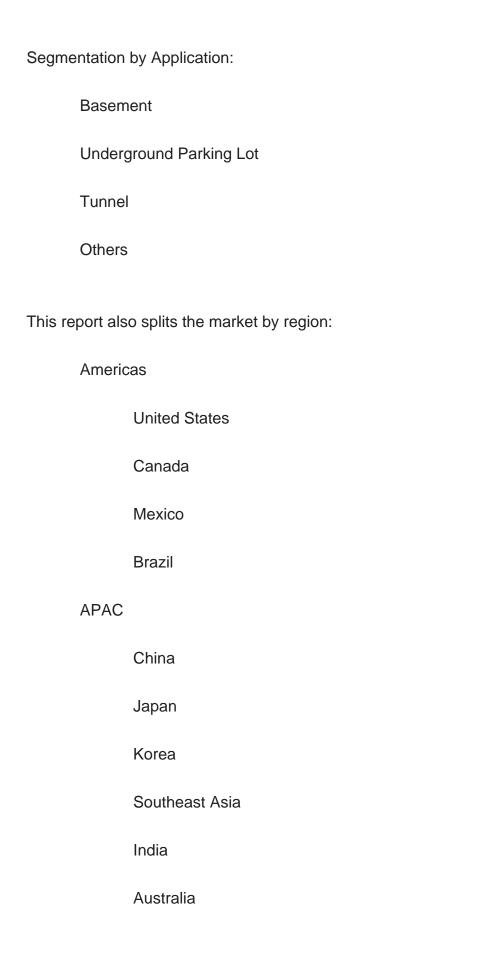
Segmentation by Type:

Type A Waterproofing System

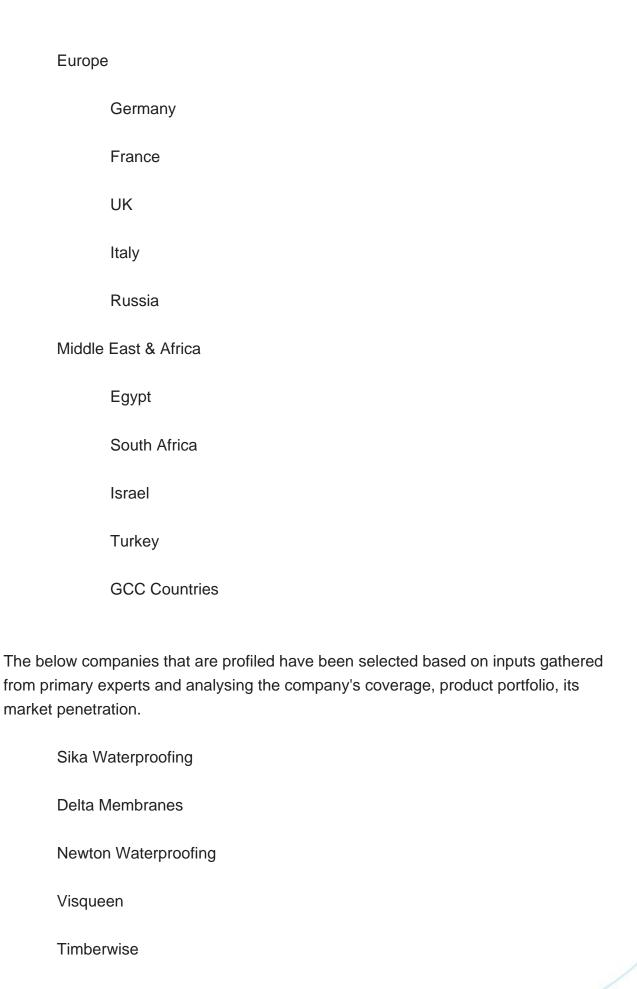
Type B Waterproofing System

Type C Waterproofing System

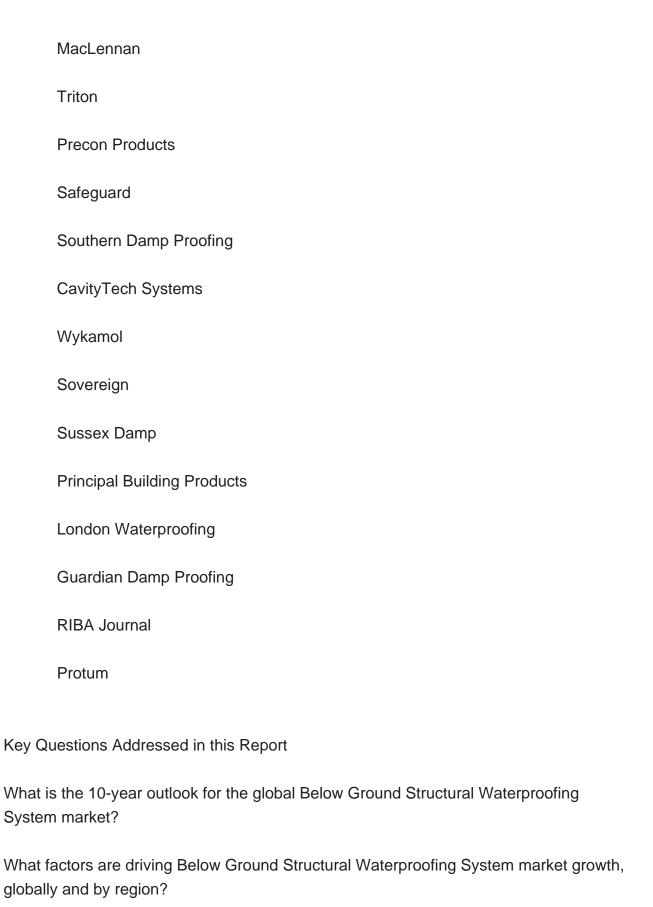












Which technologies are poised for the fastest growth by market and region?



How do Below Ground Structural Waterproofing System market opportunities vary by end market size?

How does Below Ground Structural Waterproofing System break out by Type, by Application?



#### **Contents**

#### 1 SCOPE OF THE REPORT

- 1.1 Market Introduction
- 1.2 Years Considered
- 1.3 Research Objectives
- 1.4 Market Research Methodology
- 1.5 Research Process and Data Source
- 1.6 Economic Indicators
- 1.7 Currency Considered
- 1.8 Market Estimation Caveats

#### **2 EXECUTIVE SUMMARY**

- 2.1 World Market Overview
  - 2.1.1 Global Below Ground Structural Waterproofing System Annual Sales 2019-2030
- 2.1.2 World Current & Future Analysis for Below Ground Structural Waterproofing System by Geographic Region, 2019, 2023 & 2030
- 2.1.3 World Current & Future Analysis for Below Ground Structural Waterproofing System by Country/Region, 2019, 2023 & 2030
- 2.2 Below Ground Structural Waterproofing System Segment by Type
  - 2.2.1 Type A Waterproofing System
  - 2.2.2 Type B Waterproofing System
  - 2.2.3 Type C Waterproofing System
- 2.3 Below Ground Structural Waterproofing System Sales by Type
- 2.3.1 Global Below Ground Structural Waterproofing System Sales Market Share by Type (2019-2024)
- 2.3.2 Global Below Ground Structural Waterproofing System Revenue and Market Share by Type (2019-2024)
- 2.3.3 Global Below Ground Structural Waterproofing System Sale Price by Type (2019-2024)
- 2.4 Below Ground Structural Waterproofing System Segment by Application
  - 2.4.1 Basement
  - 2.4.2 Underground Parking Lot
  - 2.4.3 Tunnel
  - 2.4.4 Others
- 2.5 Below Ground Structural Waterproofing System Sales by Application
  - 2.5.1 Global Below Ground Structural Waterproofing System Sale Market Share by



Application (2019-2024)

- 2.5.2 Global Below Ground Structural Waterproofing System Revenue and Market Share by Application (2019-2024)
- 2.5.3 Global Below Ground Structural Waterproofing System Sale Price by Application (2019-2024)

#### **3 GLOBAL BY COMPANY**

- 3.1 Global Below Ground Structural Waterproofing System Breakdown Data by Company
- 3.1.1 Global Below Ground Structural Waterproofing System Annual Sales by Company (2019-2024)
- 3.1.2 Global Below Ground Structural Waterproofing System Sales Market Share by Company (2019-2024)
- 3.2 Global Below Ground Structural Waterproofing System Annual Revenue by Company (2019-2024)
- 3.2.1 Global Below Ground Structural Waterproofing System Revenue by Company (2019-2024)
- 3.2.2 Global Below Ground Structural Waterproofing System Revenue Market Share by Company (2019-2024)
- 3.3 Global Below Ground Structural Waterproofing System Sale Price by Company
- 3.4 Key Manufacturers Below Ground Structural Waterproofing System Producing Area Distribution, Sales Area, Product Type
- 3.4.1 Key Manufacturers Below Ground Structural Waterproofing System Product Location Distribution
- 3.4.2 Players Below Ground Structural Waterproofing System Products Offered
- 3.5 Market Concentration Rate Analysis
  - 3.5.1 Competition Landscape Analysis
  - 3.5.2 Concentration Ratio (CR3, CR5 and CR10) & (2019-2024)
- 3.6 New Products and Potential Entrants
- 3.7 Market M&A Activity & Strategy

# 4 WORLD HISTORIC REVIEW FOR BELOW GROUND STRUCTURAL WATERPROOFING SYSTEM BY GEOGRAPHIC REGION

- 4.1 World Historic Below Ground Structural Waterproofing System Market Size by Geographic Region (2019-2024)
- 4.1.1 Global Below Ground Structural Waterproofing System Annual Sales by Geographic Region (2019-2024)



- 4.1.2 Global Below Ground Structural Waterproofing System Annual Revenue by Geographic Region (2019-2024)
- 4.2 World Historic Below Ground Structural Waterproofing System Market Size by Country/Region (2019-2024)
- 4.2.1 Global Below Ground Structural Waterproofing System Annual Sales by Country/Region (2019-2024)
- 4.2.2 Global Below Ground Structural Waterproofing System Annual Revenue by Country/Region (2019-2024)
- 4.3 Americas Below Ground Structural Waterproofing System Sales Growth
- 4.4 APAC Below Ground Structural Waterproofing System Sales Growth
- 4.5 Europe Below Ground Structural Waterproofing System Sales Growth
- 4.6 Middle East & Africa Below Ground Structural Waterproofing System Sales Growth

#### **5 AMERICAS**

- 5.1 Americas Below Ground Structural Waterproofing System Sales by Country
- 5.1.1 Americas Below Ground Structural Waterproofing System Sales by Country (2019-2024)
- 5.1.2 Americas Below Ground Structural Waterproofing System Revenue by Country (2019-2024)
- 5.2 Americas Below Ground Structural Waterproofing System Sales by Type (2019-2024)
- 5.3 Americas Below Ground Structural Waterproofing System Sales by Application (2019-2024)
- 5.4 United States
- 5.5 Canada
- 5.6 Mexico
- 5.7 Brazil

#### 6 APAC

- 6.1 APAC Below Ground Structural Waterproofing System Sales by Region
- 6.1.1 APAC Below Ground Structural Waterproofing System Sales by Region (2019-2024)
- 6.1.2 APAC Below Ground Structural Waterproofing System Revenue by Region (2019-2024)
- 6.2 APAC Below Ground Structural Waterproofing System Sales by Type (2019-2024)
- 6.3 APAC Below Ground Structural Waterproofing System Sales by Application (2019-2024)



- 6.4 China
- 6.5 Japan
- 6.6 South Korea
- 6.7 Southeast Asia
- 6.8 India
- 6.9 Australia
- 6.10 China Taiwan

#### **7 EUROPE**

- 7.1 Europe Below Ground Structural Waterproofing System by Country
- 7.1.1 Europe Below Ground Structural Waterproofing System Sales by Country (2019-2024)
- 7.1.2 Europe Below Ground Structural Waterproofing System Revenue by Country (2019-2024)
- 7.2 Europe Below Ground Structural Waterproofing System Sales by Type (2019-2024)
- 7.3 Europe Below Ground Structural Waterproofing System Sales by Application (2019-2024)
- 7.4 Germany
- 7.5 France
- 7.6 UK
- 7.7 Italy
- 7.8 Russia

#### **8 MIDDLE EAST & AFRICA**

- 8.1 Middle East & Africa Below Ground Structural Waterproofing System by Country
- 8.1.1 Middle East & Africa Below Ground Structural Waterproofing System Sales by Country (2019-2024)
- 8.1.2 Middle East & Africa Below Ground Structural Waterproofing System Revenue by Country (2019-2024)
- 8.2 Middle East & Africa Below Ground Structural Waterproofing System Sales by Type (2019-2024)
- 8.3 Middle East & Africa Below Ground Structural Waterproofing System Sales by Application (2019-2024)
- 8.4 Egypt
- 8.5 South Africa
- 8.6 Israel
- 8.7 Turkey



#### 8.8 GCC Countries

#### 9 MARKET DRIVERS, CHALLENGES AND TRENDS

- 9.1 Market Drivers & Growth Opportunities
- 9.2 Market Challenges & Risks
- 9.3 Industry Trends

#### 10 MANUFACTURING COST STRUCTURE ANALYSIS

- 10.1 Raw Material and Suppliers
- 10.2 Manufacturing Cost Structure Analysis of Below Ground Structural Waterproofing System
- 10.3 Manufacturing Process Analysis of Below Ground Structural Waterproofing System
- 10.4 Industry Chain Structure of Below Ground Structural Waterproofing System

#### 11 MARKETING, DISTRIBUTORS AND CUSTOMER

- 11.1 Sales Channel
  - 11.1.1 Direct Channels
  - 11.1.2 Indirect Channels
- 11.2 Below Ground Structural Waterproofing System Distributors
- 11.3 Below Ground Structural Waterproofing System Customer

# 12 WORLD FORECAST REVIEW FOR BELOW GROUND STRUCTURAL WATERPROOFING SYSTEM BY GEOGRAPHIC REGION

- 12.1 Global Below Ground Structural Waterproofing System Market Size Forecast by Region
- 12.1.1 Global Below Ground Structural Waterproofing System Forecast by Region (2025-2030)
- 12.1.2 Global Below Ground Structural Waterproofing System Annual Revenue Forecast by Region (2025-2030)
- 12.2 Americas Forecast by Country (2025-2030)
- 12.3 APAC Forecast by Region (2025-2030)
- 12.4 Europe Forecast by Country (2025-2030)
- 12.5 Middle East & Africa Forecast by Country (2025-2030)
- 12.6 Global Below Ground Structural Waterproofing System Forecast by Type (2025-2030)



12.7 Global Below Ground Structural Waterproofing System Forecast by Application (2025-2030)

#### 13 KEY PLAYERS ANALYSIS

- 13.1 Sika Waterproofing
  - 13.1.1 Sika Waterproofing Company Information
- 13.1.2 Sika Waterproofing Below Ground Structural Waterproofing System Product Portfolios and Specifications
- 13.1.3 Sika Waterproofing Below Ground Structural Waterproofing System Sales, Revenue, Price and Gross Margin (2019-2024)
  - 13.1.4 Sika Waterproofing Main Business Overview
  - 13.1.5 Sika Waterproofing Latest Developments
- 13.2 Delta Membranes
  - 13.2.1 Delta Membranes Company Information
- 13.2.2 Delta Membranes Below Ground Structural Waterproofing System Product Portfolios and Specifications
- 13.2.3 Delta Membranes Below Ground Structural Waterproofing System Sales, Revenue, Price and Gross Margin (2019-2024)
  - 13.2.4 Delta Membranes Main Business Overview
  - 13.2.5 Delta Membranes Latest Developments
- 13.3 Newton Waterproofing
  - 13.3.1 Newton Waterproofing Company Information
- 13.3.2 Newton Waterproofing Below Ground Structural Waterproofing System Product Portfolios and Specifications
- 13.3.3 Newton Waterproofing Below Ground Structural Waterproofing System Sales, Revenue, Price and Gross Margin (2019-2024)
  - 13.3.4 Newton Waterproofing Main Business Overview
  - 13.3.5 Newton Waterproofing Latest Developments
- 13.4 Visqueen
  - 13.4.1 Visqueen Company Information
- 13.4.2 Visqueen Below Ground Structural Waterproofing System Product Portfolios and Specifications
- 13.4.3 Visqueen Below Ground Structural Waterproofing System Sales, Revenue, Price and Gross Margin (2019-2024)
  - 13.4.4 Visqueen Main Business Overview
  - 13.4.5 Visqueen Latest Developments
- 13.5 Timberwise
- 13.5.1 Timberwise Company Information



- 13.5.2 Timberwise Below Ground Structural Waterproofing System Product Portfolios and Specifications
- 13.5.3 Timberwise Below Ground Structural Waterproofing System Sales, Revenue, Price and Gross Margin (2019-2024)
  - 13.5.4 Timberwise Main Business Overview
  - 13.5.5 Timberwise Latest Developments
- 13.6 MacLennan
  - 13.6.1 MacLennan Company Information
- 13.6.2 MacLennan Below Ground Structural Waterproofing System Product Portfolios and Specifications
- 13.6.3 MacLennan Below Ground Structural Waterproofing System Sales, Revenue, Price and Gross Margin (2019-2024)
  - 13.6.4 MacLennan Main Business Overview
  - 13.6.5 MacLennan Latest Developments
- 13.7 Triton
  - 13.7.1 Triton Company Information
- 13.7.2 Triton Below Ground Structural Waterproofing System Product Portfolios and Specifications
- 13.7.3 Triton Below Ground Structural Waterproofing System Sales, Revenue, Price and Gross Margin (2019-2024)
  - 13.7.4 Triton Main Business Overview
  - 13.7.5 Triton Latest Developments
- 13.8 Precon Products
  - 13.8.1 Precon Products Company Information
- 13.8.2 Precon Products Below Ground Structural Waterproofing System Product Portfolios and Specifications
- 13.8.3 Precon Products Below Ground Structural Waterproofing System Sales, Revenue, Price and Gross Margin (2019-2024)
  - 13.8.4 Precon Products Main Business Overview
  - 13.8.5 Precon Products Latest Developments
- 13.9 Safeguard
  - 13.9.1 Safeguard Company Information
- 13.9.2 Safeguard Below Ground Structural Waterproofing System Product Portfolios and Specifications
- 13.9.3 Safeguard Below Ground Structural Waterproofing System Sales, Revenue, Price and Gross Margin (2019-2024)
  - 13.9.4 Safeguard Main Business Overview
  - 13.9.5 Safeguard Latest Developments
- 13.10 Southern Damp Proofing



- 13.10.1 Southern Damp Proofing Company Information
- 13.10.2 Southern Damp Proofing Below Ground Structural Waterproofing System Product Portfolios and Specifications
- 13.10.3 Southern Damp Proofing Below Ground Structural Waterproofing System Sales, Revenue, Price and Gross Margin (2019-2024)
- 13.10.4 Southern Damp Proofing Main Business Overview
- 13.10.5 Southern Damp Proofing Latest Developments
- 13.11 CavityTech Systems
  - 13.11.1 CavityTech Systems Company Information
- 13.11.2 CavityTech Systems Below Ground Structural Waterproofing System Product Portfolios and Specifications
- 13.11.3 CavityTech Systems Below Ground Structural Waterproofing System Sales, Revenue, Price and Gross Margin (2019-2024)
  - 13.11.4 CavityTech Systems Main Business Overview
- 13.11.5 CavityTech Systems Latest Developments
- 13.12 Wykamol
  - 13.12.1 Wykamol Company Information
- 13.12.2 Wykamol Below Ground Structural Waterproofing System Product Portfolios and Specifications
- 13.12.3 Wykamol Below Ground Structural Waterproofing System Sales, Revenue, Price and Gross Margin (2019-2024)
  - 13.12.4 Wykamol Main Business Overview
  - 13.12.5 Wykamol Latest Developments
- 13.13 Sovereign
  - 13.13.1 Sovereign Company Information
- 13.13.2 Sovereign Below Ground Structural Waterproofing System Product Portfolios and Specifications
- 13.13.3 Sovereign Below Ground Structural Waterproofing System Sales, Revenue, Price and Gross Margin (2019-2024)
  - 13.13.4 Sovereign Main Business Overview
  - 13.13.5 Sovereign Latest Developments
- 13.14 Sussex Damp
- 13.14.1 Sussex Damp Company Information
- 13.14.2 Sussex Damp Below Ground Structural Waterproofing System Product Portfolios and Specifications
  - 13.14.3 Sussex Damp Below Ground Structural Waterproofing System Sales,
- Revenue, Price and Gross Margin (2019-2024)
  - 13.14.4 Sussex Damp Main Business Overview
- 13.14.5 Sussex Damp Latest Developments



- 13.15 Principal Building Products
  - 13.15.1 Principal Building Products Company Information
- 13.15.2 Principal Building Products Below Ground Structural Waterproofing System Product Portfolios and Specifications
- 13.15.3 Principal Building Products Below Ground Structural Waterproofing System Sales, Revenue, Price and Gross Margin (2019-2024)
  - 13.15.4 Principal Building Products Main Business Overview
  - 13.15.5 Principal Building Products Latest Developments
- 13.16 London Waterproofing
- 13.16.1 London Waterproofing Company Information
- 13.16.2 London Waterproofing Below Ground Structural Waterproofing System

Product Portfolios and Specifications

13.16.3 London Waterproofing Below Ground Structural Waterproofing System Sales,

Revenue, Price and Gross Margin (2019-2024)

- 13.16.4 London Waterproofing Main Business Overview
- 13.16.5 London Waterproofing Latest Developments
- 13.17 Guardian Damp Proofing
  - 13.17.1 Guardian Damp Proofing Company Information
- 13.17.2 Guardian Damp Proofing Below Ground Structural Waterproofing System Product Portfolios and Specifications
- 13.17.3 Guardian Damp Proofing Below Ground Structural Waterproofing System Sales, Revenue, Price and Gross Margin (2019-2024)
  - 13.17.4 Guardian Damp Proofing Main Business Overview
  - 13.17.5 Guardian Damp Proofing Latest Developments
- 13.18 RIBA Journal
  - 13.18.1 RIBA Journal Company Information
- 13.18.2 RIBA Journal Below Ground Structural Waterproofing System Product Portfolios and Specifications
  - 13.18.3 RIBA Journal Below Ground Structural Waterproofing System Sales,

Revenue, Price and Gross Margin (2019-2024)

- 13.18.4 RIBA Journal Main Business Overview
- 13.18.5 RIBA Journal Latest Developments
- 13.19 Protum
  - 13.19.1 Protum Company Information
- 13.19.2 Protum Below Ground Structural Waterproofing System Product Portfolios and Specifications
- 13.19.3 Protum Below Ground Structural Waterproofing System Sales, Revenue, Price and Gross Margin (2019-2024)
  - 13.19.4 Protum Main Business Overview



#### 13.19.5 Protum Latest Developments

#### 14 RESEARCH FINDINGS AND CONCLUSION

#### LIST OFTABLES

- Table 1. Below Ground Structural Waterproofing System Annual Sales CAGR by Geographic Region (2019, 2023 & 2030) & (\$ millions)
- Table 2. Below Ground Structural Waterproofing System Annual Sales CAGR by Country/Region (2019, 2023 & 2030) & (\$ millions)
- Table 3. Major Players of Type A Waterproofing System
- Table 4. Major Players of Type B Waterproofing System
- Table 5. Major Players of Type C Waterproofing System
- Table 6. Global Below Ground Structural Waterproofing System Sales byType (2019-2024) & (Kilotons)
- Table 7. Global Below Ground Structural Waterproofing System Sales Market Share byType (2019-2024)
- Table 8. Global Below Ground Structural Waterproofing System Revenue byType (2019-2024) & (\$ million)
- Table 9. Global Below Ground Structural Waterproofing System Revenue Market Share byType (2019-2024)
- Table 10. Global Below Ground Structural Waterproofing System Sale Price byType (2019-2024) & (US\$/Ton)
- Table 11. Global Below Ground Structural Waterproofing System Sale by Application (2019-2024) & (Kilotons)
- Table 12. Global Below Ground Structural Waterproofing System Sale Market Share by Application (2019-2024)
- Table 13. Global Below Ground Structural Waterproofing System Revenue by Application (2019-2024) & (\$ million)
- Table 14. Global Below Ground Structural Waterproofing System Revenue Market Share by Application (2019-2024)
- Table 15. Global Below Ground Structural Waterproofing System Sale Price by Application (2019-2024) & (US\$/Ton)
- Table 16. Global Below Ground Structural Waterproofing System Sales by Company (2019-2024) & (Kilotons)
- Table 17. Global Below Ground Structural Waterproofing System Sales Market Share by Company (2019-2024)
- Table 18. Global Below Ground Structural Waterproofing System Revenue by Company



(2019-2024) & (\$ millions)

Table 19. Global Below Ground Structural Waterproofing System Revenue Market Share by Company (2019-2024)

Table 20. Global Below Ground Structural Waterproofing System Sale Price by Company (2019-2024) & (US\$/Ton)

Table 21. Key Manufacturers Below Ground Structural Waterproofing System Producing Area Distribution and Sales Area

Table 22. Players Below Ground Structural Waterproofing System Products Offered

Table 23. Below Ground Structural Waterproofing System Concentration Ratio (CR3, CR5 and CR10) & (2019-2024)

Table 24. New Products and Potential Entrants

Table 25. Market M&A Activity & Strategy

Table 26. Global Below Ground Structural Waterproofing System Sales by Geographic Region (2019-2024) & (Kilotons)

Table 27. Global Below Ground Structural Waterproofing System Sales Market Share Geographic Region (2019-2024)

Table 28. Global Below Ground Structural Waterproofing System Revenue by Geographic Region (2019-2024) & (\$ millions)

Table 29. Global Below Ground Structural Waterproofing System Revenue Market Share by Geographic Region (2019-2024)

Table 30. Global Below Ground Structural Waterproofing System Sales by Country/Region (2019-2024) & (Kilotons)

Table 31. Global Below Ground Structural Waterproofing System Sales Market Share by Country/Region (2019-2024)

Table 32. Global Below Ground Structural Waterproofing System Revenue by Country/Region (2019-2024) & (\$ millions)

Table 33. Global Below Ground Structural Waterproofing System Revenue Market Share by Country/Region (2019-2024)

Table 34. Americas Below Ground Structural Waterproofing System Sales by Country (2019-2024) & (Kilotons)

Table 35. Americas Below Ground Structural Waterproofing System Sales Market Share by Country (2019-2024)

Table 36. Americas Below Ground Structural Waterproofing System Revenue by Country (2019-2024) & (\$ millions)

Table 37. Americas Below Ground Structural Waterproofing System Sales byType (2019-2024) & (Kilotons)

Table 38. Americas Below Ground Structural Waterproofing System Sales by Application (2019-2024) & (Kilotons)

Table 39. APAC Below Ground Structural Waterproofing System Sales by Region



(2019-2024) & (Kilotons)

Table 40. APAC Below Ground Structural Waterproofing System Sales Market Share by Region (2019-2024)

Table 41. APAC Below Ground Structural Waterproofing System Revenue by Region (2019-2024) & (\$ millions)

Table 42. APAC Below Ground Structural Waterproofing System Sales byType (2019-2024) & (Kilotons)

Table 43. APAC Below Ground Structural Waterproofing System Sales by Application (2019-2024) & (Kilotons)

Table 44. Europe Below Ground Structural Waterproofing System Sales by Country (2019-2024) & (Kilotons)

Table 45. Europe Below Ground Structural Waterproofing System Revenue by Country (2019-2024) & (\$ millions)

Table 46. Europe Below Ground Structural Waterproofing System Sales byType (2019-2024) & (Kilotons)

Table 47. Europe Below Ground Structural Waterproofing System Sales by Application (2019-2024) & (Kilotons)

Table 48. Middle East & Africa Below Ground Structural Waterproofing System Sales by Country (2019-2024) & (Kilotons)

Table 49. Middle East & Africa Below Ground Structural Waterproofing System Revenue Market Share by Country (2019-2024)

Table 50. Middle East & Africa Below Ground Structural Waterproofing System Sales byType (2019-2024) & (Kilotons)

Table 51. Middle East & Africa Below Ground Structural Waterproofing System Sales by Application (2019-2024) & (Kilotons)

Table 52. Key Market Drivers & Growth Opportunities of Below Ground Structural Waterproofing System

Table 53. Key Market Challenges & Risks of Below Ground Structural Waterproofing System

Table 54. Key IndustryTrends of Below Ground Structural Waterproofing System

Table 55. Below Ground Structural Waterproofing System Raw Material

Table 56. Key Suppliers of Raw Materials

Table 57. Below Ground Structural Waterproofing System Distributors List

Table 58. Below Ground Structural Waterproofing System Customer List

Table 59. Global Below Ground Structural Waterproofing System SalesForecast by Region (2025-2030) & (Kilotons)

Table 60. Global Below Ground Structural Waterproofing System RevenueForecast by Region (2025-2030) & (\$ millions)

Table 61. Americas Below Ground Structural Waterproofing System SalesForecast by



Country (2025-2030) & (Kilotons)

Table 62. Americas Below Ground Structural Waterproofing System Annual RevenueForecast by Country (2025-2030) & (\$ millions)

Table 63. APAC Below Ground Structural Waterproofing System SalesForecast by Region (2025-2030) & (Kilotons)

Table 64. APAC Below Ground Structural Waterproofing System Annual RevenueForecast by Region (2025-2030) & (\$ millions)

Table 65. Europe Below Ground Structural Waterproofing System SalesForecast by Country (2025-2030) & (Kilotons)

Table 66. Europe Below Ground Structural Waterproofing System RevenueForecast by Country (2025-2030) & (\$ millions)

Table 67. Middle East & Africa Below Ground Structural Waterproofing System SalesForecast by Country (2025-2030) & (Kilotons)

Table 68. Middle East & Africa Below Ground Structural Waterproofing System RevenueForecast by Country (2025-2030) & (\$ millions)

Table 69. Global Below Ground Structural Waterproofing System SalesForecast byType (2025-2030) & (Kilotons)

Table 70. Global Below Ground Structural Waterproofing System RevenueForecast byType (2025-2030) & (\$ millions)

Table 71. Global Below Ground Structural Waterproofing System SalesForecast by Application (2025-2030) & (Kilotons)

Table 72. Global Below Ground Structural Waterproofing System RevenueForecast by Application (2025-2030) & (\$ millions)

Table 73. Sika Waterproofing Basic Information, Below Ground Structural Waterproofing System Manufacturing Base, Sales Area and Its Competitors

Table 74. Sika Waterproofing Below Ground Structural Waterproofing System Product Portfolios and Specifications

Table 75. Sika Waterproofing Below Ground Structural Waterproofing System Sales (Kilotons), Revenue (\$ Million), Price (US\$/Ton) and Gross Margin (2019-2024)

Table 76. Sika Waterproofing Main Business

Table 77. Sika Waterproofing Latest Developments

Table 78. Delta Membranes Basic Information, Below Ground Structural Waterproofing System Manufacturing Base, Sales Area and Its Competitors

Table 79. Delta Membranes Below Ground Structural Waterproofing System Product Portfolios and Specifications

Table 80. Delta Membranes Below Ground Structural Waterproofing System Sales (Kilotons), Revenue (\$ Million), Price (US\$/Ton) and Gross Margin (2019-2024)

Table 81. Delta Membranes Main Business

Table 82. Delta Membranes Latest Developments



Table 83. Newton Waterproofing Basic Information, Below Ground Structural

Waterproofing System Manufacturing Base, Sales Area and Its Competitors

Table 84. Newton Waterproofing Below Ground Structural Waterproofing System

Product Portfolios and Specifications

Table 85. Newton Waterproofing Below Ground Structural Waterproofing System Sales

(Kilotons), Revenue (\$ Million), Price (US\$/Ton) and Gross Margin (2019-2024)

Table 86. Newton Waterproofing Main Business

Table 87. Newton Waterproofing Latest Developments

Table 88. Visqueen Basic Information, Below Ground Structural Waterproofing System

Manufacturing Base, Sales Area and Its Competitors

Table 89. Visqueen Below Ground Structural Waterproofing System Product Portfolios

and Specifications

Table 90. Visqueen Below Ground Structural Waterproofing System Sales (Kilotons),

Revenue (\$ Million), Price (US\$/Ton) and Gross Margin (2019-2024)

Table 91. Visqueen Main Business

Table 92. Visqueen Latest Developments

Table 93. Timberwise Basic Information, Below Ground Structural Waterproofing System

Manufacturing Base, Sales Area and Its Competitors

Table 94. Timberwise Below Ground Structural Waterproofing System Product Portfolios

and Specifications

Table 95. Timberwise Below Ground Structural Waterproofing System Sales (Kilotons),

Revenue (\$ Million), Price (US\$/Ton) and Gross Margin (2019-2024)

Table 96. Timberwise Main Business

Table 97. Timberwise Latest Developments

Table 98. MacLennan Basic Information, Below Ground Structural Waterproofing

System Manufacturing Base, Sales Area and Its Competitors

Table 99. MacLennan Below Ground Structural Waterproofing System Product

Portfolios and Specifications

Table 100. MacLennan Below Ground Structural Waterproofing System Sales

(Kilotons), Revenue (\$ Million), Price (US\$/Ton) and Gross Margin (2019-2024)

Table 101. MacLennan Main Business

Table 102. MacLennan Latest Developments

Table 103. Triton Basic Information, Below Ground Structural Waterproofing System

Manufacturing Base, Sales Area and Its Competitors

Table 104.Triton Below Ground Structural Waterproofing System Product Portfolios and

Specifications

Table 105. Triton Below Ground Structural Waterproofing System Sales (Kilotons),

Revenue (\$ Million), Price (US\$/Ton) and Gross Margin (2019-2024)

Table 106. Triton Main Business



Table 107. Triton Latest Developments

Table 108. Precon Products Basic Information, Below Ground Structural Waterproofing System Manufacturing Base, Sales Area and Its Competitors

Table 109. Precon Products Below Ground Structural Waterproofing System Product Portfolios and Specifications

Table 110. Precon Products Below Ground Structural Waterproofing System Sales

(Kilotons), Revenue (\$ Million), Price (US\$/Ton) and Gross Margin (2019-2024)

Table 111. Precon Products Main Business

Table 112. Precon Products Latest Developments

Table 113. Safeguard Basic Information, Below Ground Structural Waterproofing

System Manufacturing Base, Sales Area and Its Competitors

Table 114. Safeguard Below Ground Structural Waterproofing System Product Portfolios and Specifications

Table 115. Safeguard Below Ground Structural Waterproofing System Sales (Kilotons),

Revenue (\$ Million), Price (US\$/Ton) and Gross Margin (2019-2024)

Table 116. Safeguard Main Business

Table 117. Safeguard Latest Developments

Table 118. Southern Damp Proofing Basic Information, Below Ground Structural

Waterproofing System Manufacturing Base, Sales Area and Its Competitors

Table 119. Southern Damp Proofing Below Ground Structural Waterproofing System Product Portfolios and Specifications

Table 120. Southern Damp Proofing Below Ground Structural Waterproofing System

Sales (Kilotons), Revenue (\$ Million), Price (US\$/Ton) and Gross Margin (2019-2024)

Table 121. Southern Damp Proofing Main Business

Table 122. Southern Damp Proofing Latest Developments

Table 123. CavityTech Systems Basic Information, Below Ground Structural

Waterproofing System Manufacturing Base, Sales Area and Its Competitors

Table 124. CavityTech Systems Below Ground Structural Waterproofing System

**Product Portfolios and Specifications** 

Table 125. CavityTech Systems Below Ground Structural Waterproofing System Sales

(Kilotons), Revenue (\$ Million), Price (US\$/Ton) and Gross Margin (2019-2024)

Table 126. CavityTech Systems Main Business

Table 127. CavityTech Systems Latest Developments

Table 128. Wykamol Basic Information, Below Ground Structural Waterproofing System Manufacturing Base, Sales Area and Its Competitors

Table 129. Wykamol Below Ground Structural Waterproofing System Product Portfolios and Specifications

Table 130. Wykamol Below Ground Structural Waterproofing System Sales (Kilotons), Revenue (\$ Million), Price (US\$/Ton) and Gross Margin (2019-2024)



Table 131. Wykamol Main Business

Table 132. Wykamol Latest Developments

Table 133. Sovereign Basic Information, Below Ground Structural Waterproofing

System Manufacturing Base, Sales Area and Its Competitors

Table 134. Sovereign Below Ground Structural Waterproofing System Product

Portfolios and Specifications

Table 135. Sovereign Below Ground Structural Waterproofing System Sales (Kilotons),

Revenue (\$ Million), Price (US\$/Ton) and Gross Margin (2019-2024)

Table 136. Sovereign Main Business

Table 137. Sovereign Latest Developments

Table 138. Sussex Damp Basic Information, Below Ground Structural Waterproofing

System Manufacturing Base, Sales Area and Its Competitors

Table 139. Sussex Damp Below Ground Structural Waterproofing System Product

Portfolios and Specifications

Table 140. Sussex Damp Below Ground Structural Waterproofing System Sales

(Kilotons), Revenue (\$ Million), Price (US\$/Ton) and Gross Margin (2019-2024)

Table 141. Sussex Damp Main Business

Table 142. Sussex Damp Latest Developments

Table 143. Principal Building Products Basic Information, Below Ground Structural

Waterproofing System Manufacturing Base, Sales Area and Its Competitors

Table 144. Principal Building Products Below Ground Structural Waterproofing System

Product Portfolios and Specifications

Table 145. Principal Building Products Below Ground Structural Waterproofing System

Sales (Kilotons), Revenue (\$ Million), Price (US\$/Ton) and Gross Margin (2019-2024)

Table 146. Principal Building Products Main Business

Table 147. Principal Building Products Latest Developments

Table 148. London Waterproofing Basic Information, Below Ground Structural

Waterproofing System Manufacturing Base, Sales Area and Its Competitors

Table 149. London Waterproofing Below Ground Structural Waterproofing System

Product Portfolios and Specifications

Table 150. London Waterproofing Below Ground Structural Waterproofing System

Sales (Kilotons), Revenue (\$ Million), Price (US\$/Ton) and Gross Margin (2019-2024)

Table 151. London Waterproofing Main Business

Table 152. London Waterproofing Latest Developments

Table 153. Guardian Damp Proofing Basic Information, Below Ground Structural

Waterproofing System Manufacturing Base, Sales Area and Its Competitors

Table 154. Guardian Damp Proofing Below Ground Structural Waterproofing System

**Product Portfolios and Specifications** 

Table 155. Guardian Damp Proofing Below Ground Structural Waterproofing System



Sales (Kilotons), Revenue (\$ Million), Price (US\$/Ton) and Gross Margin (2019-2024)

Table 156. Guardian Damp Proofing Main Business

Table 157. Guardian Damp Proofing Latest Developments

Table 158. RIBA Journal Basic Information, Below Ground Structural Waterproofing

System Manufacturing Base, Sales Area and Its Competitors

Table 159. RIBA Journal Below Ground Structural Waterproofing System Product Portfolios and Specifications

Table 160. RIBA Journal Below Ground Structural Waterproofing System Sales

(Kilotons), Revenue (\$ Million), Price (US\$/Ton) and Gross Margin (2019-2024)

Table 161. RIBA Journal Main Business

Table 162. RIBA Journal Latest Developments

Table 163. Protum Basic Information, Below Ground Structural Waterproofing System Manufacturing Base, Sales Area and Its Competitors

Table 164. Protum Below Ground Structural Waterproofing System Product Portfolios and Specifications

Table 165. Protum Below Ground Structural Waterproofing System Sales (Kilotons),

Revenue (\$ Million), Price (US\$/Ton) and Gross Margin (2019-2024)

Table 166. Protum Main Business

Table 167. Protum Latest Developments

#### LIST OFFIGURES

- Figure 1. Picture of Below Ground Structural Waterproofing System
- Figure 2. Below Ground Structural Waterproofing System Report Years Considered
- Figure 3. Research Objectives
- Figure 4. Research Methodology
- Figure 5. Research Process and Data Source
- Figure 6. Global Below Ground Structural Waterproofing System Sales Growth Rate 2019-2030 (Kilotons)
- Figure 7. Global Below Ground Structural Waterproofing System Revenue Growth Rate 2019-2030 (\$ millions)
- Figure 8. Below Ground Structural Waterproofing System Sales by Geographic Region (2019, 2023 & 2030) & (\$ millions)
- Figure 9. Below Ground Structural Waterproofing System Sales Market Share by Country/Region (2023)
- Figure 10. Below Ground Structural Waterproofing System Sales Market Share by Country/Region (2019, 2023 & 2030)



- Figure 11. Product Picture of Type A Waterproofing System
- Figure 12. Product Picture of Type B Waterproofing System
- Figure 13. Product Picture of Type C Waterproofing System
- Figure 14. Global Below Ground Structural Waterproofing System Sales Market Share byType in 2023
- Figure 15. Global Below Ground Structural Waterproofing System Revenue Market Share byType (2019-2024)
- Figure 16. Below Ground Structural Waterproofing System Consumed in Basement
- Figure 17. Global Below Ground Structural Waterproofing System Market: Basement (2019-2024) & (Kilotons)
- Figure 18. Below Ground Structural Waterproofing System Consumed in Underground Parking Lot
- Figure 19. Global Below Ground Structural Waterproofing System Market: Underground Parking Lot (2019-2024) & (Kilotons)
- Figure 20. Below Ground Structural Waterproofing System Consumed inTunnel
- Figure 21. Global Below Ground Structural Waterproofing System Market:Tunnel (2019-2024) & (Kilotons)
- Figure 22. Below Ground Structural Waterproofing System Consumed in Others
- Figure 23. Global Below Ground Structural Waterproofing System Market: Others (2019-2024) & (Kilotons)
- Figure 24. Global Below Ground Structural Waterproofing System Sale Market Share by Application (2023)
- Figure 25. Global Below Ground Structural Waterproofing System Revenue Market Share by Application in 2023
- Figure 26. Below Ground Structural Waterproofing System Sales by Company in 2023 (Kilotons)
- Figure 27. Global Below Ground Structural Waterproofing System Sales Market Share by Company in 2023
- Figure 28. Below Ground Structural Waterproofing System Revenue by Company in 2023 (\$ millions)
- Figure 29. Global Below Ground Structural Waterproofing System Revenue Market Share by Company in 2023
- Figure 30. Global Below Ground Structural Waterproofing System Sales Market Share by Geographic Region (2019-2024)
- Figure 31. Global Below Ground Structural Waterproofing System Revenue Market Share by Geographic Region in 2023
- Figure 32. Americas Below Ground Structural Waterproofing System Sales 2019-2024 (Kilotons)
- Figure 33. Americas Below Ground Structural Waterproofing System Revenue



2019-2024 (\$ millions)

Figure 34. APAC Below Ground Structural Waterproofing System Sales 2019-2024 (Kilotons)

Figure 35. APAC Below Ground Structural Waterproofing System Revenue 2019-2024 (\$ millions)

Figure 36. Europe Below Ground Structural Waterproofing System Sales 2019-2024 (Kilotons)

Figure 37. Europe Below Ground Structural Waterproofing System Revenue 2019-2024 (\$ millions)

Figure 38. Middle East & Africa Below Ground Structural Waterproofing System Sales 2019-2024 (Kilotons)

Figure 39. Middle East & Africa Below Ground Structural Waterproofing System Revenue 2019-2024 (\$ millions)

Figure 40. Americas Below Ground Structural Waterproofing System Sales Market Share by Country in 2023

Figure 41. Americas Below Ground Structural Waterproofing System Revenue Market Share by Country (2019-2024)

Figure 42. Americas Below Ground Structural Waterproofing System Sales Market Share byType (2019-2024)

Figure 43. Americas Below Ground Structural Waterproofing System Sales Market Share by Application (2019-2024)

Figure 44. United States Below Ground Structural Waterproofing System Revenue Growth 2019-2024 (\$ millions)

Figure 45. Canada Below Ground Structural Waterproofing System Revenue Growth 2019-2024 (\$ millions)

Figure 46. Mexico Below Ground Structural Waterproofing System Revenue Growth 2019-2024 (\$ millions)

Figure 47. Brazil Below Ground Structural Waterproofing System Revenue Growth 2019-2024 (\$ millions)

Figure 48. APAC Below Ground Structural Waterproofing System Sales Market Share by Region in 2023

Figure 49. APAC Below Ground Structural Waterproofing System Revenue Market Share by Region (2019-2024)

Figure 50. APAC Below Ground Structural Waterproofing System Sales Market Share byType (2019-2024)

Figure 51. APAC Below Ground Structural Waterproofing System Sales Market Share by Application (2019-2024)

Figure 52. China Below Ground Structural Waterproofing System Revenue Growth 2019-2024 (\$ millions)



Figure 53. Japan Below Ground Structural Waterproofing System Revenue Growth 2019-2024 (\$ millions)

Figure 54. South Korea Below Ground Structural Waterproofing System Revenue Growth 2019-2024 (\$ millions)

Figure 55. Southeast Asia Below Ground Structural Waterproofing System Revenue Growth 2019-2024 (\$ millions)

Figure 56. India Below Ground Structural Waterproofing System Revenue Growth 2019-2024 (\$ millions)

Figure 57. Australia Below Ground Structural Waterproofing System Revenue Growth 2019-2024 (\$ millions)

Figure 58. ChinaTaiwan Below Ground Structural Waterproofing System Revenue Growth 2019-2024 (\$ millions)

Figure 59. Europe Below Ground Structural Waterproofing System Sales Market Share by Country in 2023

Figure 60. Europe Below Ground Structural Waterproofing System Revenue Market Share by Country (2019-2024)

Figure 61. Europe Below Ground Structural Waterproofing System Sales Market Share byType (2019-2024)

Figure 62. Europe Below Ground Structural Waterproofing System Sales Market Share by Application (2019-2024)

Figure 63. Germany Below Ground Structural Waterproofing System Revenue Growth 2019-2024 (\$ millions)

Figure 64.France Below Ground Structural Waterproofing System Revenue Growth 2019-2024 (\$ millions)

Figure 65. UK Below Ground Structural Waterproofing System Revenue Growth 2019-2024 (\$ millions)

Figure 66. Italy Below Ground Structural Waterproofing System Revenue Growth 2019-2024 (\$ millions)

Figure 67. Russia Below Ground Structural Waterproofing System Revenue Growth 2019-2024 (\$ millions)

Figure 68. Middle East & Africa Below Ground Structural Waterproofing System Sales Market Share by Country (2019-2024)

Figure 69. Middle East & Africa Below Ground Structural Waterproofing System Sales Market Share byType (2019-2024)

Figure 70. Middle East & Africa Below Ground Structural Waterproofing System Sales Market Share by Application (2019-2024)

Figure 71. Egypt Below Ground Structural Waterproofing System Revenue Growth 2019-2024 (\$ millions)

Figure 72. South Africa Below Ground Structural Waterproofing System Revenue



Growth 2019-2024 (\$ millions)

Figure 73. Israel Below Ground Structural Waterproofing System Revenue Growth 2019-2024 (\$ millions)

Figure 74.Turkey Below Ground Structural Waterproofing System Revenue Growth 2019-2024 (\$ millions)

Figure 75. GCC Countries Below Ground Structural Waterproofing System Revenue Growth 2019-2024 (\$ millions)

Figure 76. Manufacturing Cost Structure Analysis of Below Ground Structural Waterproofing System in 2023

Figure 77. Manufacturing Process Analysis of Below Ground Structural Waterproofing System

Figure 78. Industry Chain Structure of Below Ground Structural Waterproofing System

Figure 79. Channels of Distribution

Figure 80. Global Below Ground Structural Waterproofing System Sales

MarketForecast by Region (2025-2030)

Figure 81. Global Below Ground Structural Waterproofing System Revenue Market ShareForecast by Region (2025-2030)

Figure 82. Global Below Ground Structural Waterproofing System Sales Market ShareForecast byType (2025-2030)

Figure 83. Global Below Ground Structural Waterproofing System Revenue Market ShareForecast byType (2025-2030)

Figure 84. Global Below Ground Structural Waterproofing System Sales Market ShareForecast by Application (2025-2030)

Figure 85. Global Below Ground Structural Waterproofing System Revenue Market ShareForecast by Application (2025-2030)



#### I would like to order

Product name: Global Below Ground Structural Waterproofing System Market Growth 2024-2030

Product link: https://marketpublishers.com/r/G4667A5FBCC9EN.html

Price: US\$ 3,660.00 (Single User License / Electronic Delivery)

If you want to order Corporate License or Hard Copy, please, contact our Customer

Service:

info@marketpublishers.com

### **Payment**

To pay by Credit Card (Visa, MasterCard, American Express, PayPal), please, click button on product page <a href="https://marketpublishers.com/r/G4667A5FBCC9EN.html">https://marketpublishers.com/r/G4667A5FBCC9EN.html</a>

To pay by Wire Transfer, please, fill in your contact details in the form below:

First name:	
Last name:	
Email:	
Company:	
Address:	
City:	
Zip code:	
Country:	
Tel:	
Fax:	
Your message:	
	**All fields are required
	Custumer signature

Please, note that by ordering from marketpublishers.com you are agreeing to our Terms & Conditions at <a href="https://marketpublishers.com/docs/terms.html">https://marketpublishers.com/docs/terms.html</a>

To place an order via fax simply print this form, fill in the information below and fax the completed form to +44 20 7900 3970