

# **Global Beet Pulp Market Growth 2024-2030**

https://marketpublishers.com/r/G08F18C5F461EN.html

Date: March 2024

Pages: 117

Price: US\$ 3,660.00 (Single User License)

ID: G08F18C5F461EN

## **Abstracts**

The report requires updating with new data and is sent in 48 hours after order is placed.

According to our LPI (LP Information) latest study, the global Beet Pulp market size was valued at US\$ million in 2023. With growing demand in downstream market, the Beet Pulp is forecast to a readjusted size of US\$ million by 2030 with a CAGR of % during review period.

The research report highlights the growth potential of the global Beet Pulp market. Beet Pulp are expected to show stable growth in the future market. However, product differentiation, reducing costs, and supply chain optimization remain crucial for the widespread adoption of Beet Pulp. Market players need to invest in research and development, forge strategic partnerships, and align their offerings with evolving consumer preferences to capitalize on the immense opportunities presented by the Beet Pulp market.

Beet pulp is a byproduct from the processing of sugar beet which is used as fodder for horses and other livestock. Beet pulp is the fibrous material left over after the sugar is extracted from sugar beets.

## Key Features:

The report on Beet Pulp market reflects various aspects and provide valuable insights into the industry.

Market Size and Growth: The research report provide an overview of the current size and growth of the Beet Pulp market. It may include historical data, market segmentation by Type (e.g., Organic, Conventional), and regional breakdowns.



Market Drivers and Challenges: The report can identify and analyse the factors driving the growth of the Beet Pulp market, such as government regulations, environmental concerns, technological advancements, and changing consumer preferences. It can also highlight the challenges faced by the industry, including infrastructure limitations, range anxiety, and high upfront costs.

Competitive Landscape: The research report provides analysis of the competitive landscape within the Beet Pulp market. It includes profiles of key players, their market share, strategies, and product offerings. The report can also highlight emerging players and their potential impact on the market.

Technological Developments: The research report can delve into the latest technological developments in the Beet Pulp industry. This include advancements in Beet Pulp technology, Beet Pulp new entrants, Beet Pulp new investment, and other innovations that are shaping the future of Beet Pulp.

Downstream Procumbent Preference: The report can shed light on customer procumbent behaviour and adoption trends in the Beet Pulp market. It includes factors influencing customer ' purchasing decisions, preferences for Beet Pulp product.

Government Policies and Incentives: The research report analyse the impact of government policies and incentives on the Beet Pulp market. This may include an assessment of regulatory frameworks, subsidies, tax incentives, and other measures aimed at promoting Beet Pulp market. The report also evaluates the effectiveness of these policies in driving market growth.

Environmental Impact and Sustainability: The research report assess the environmental impact and sustainability aspects of the Beet Pulp market.

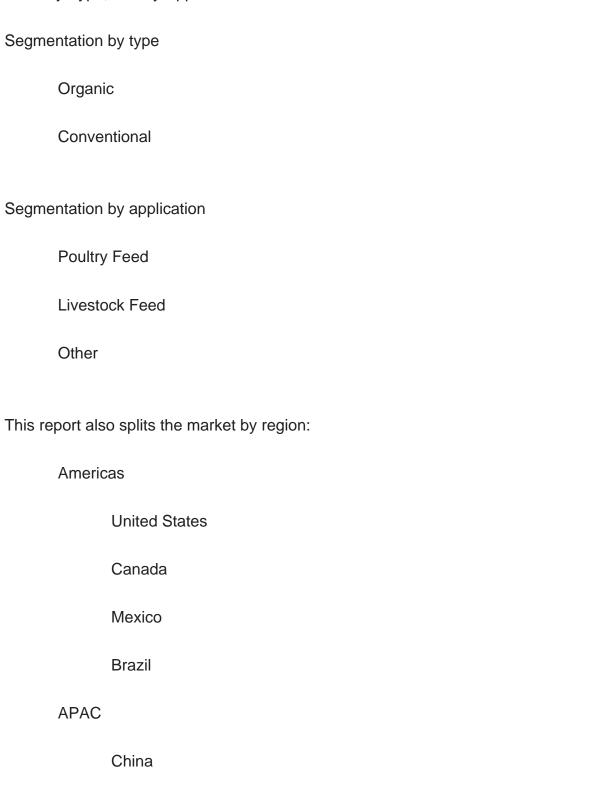
Market Forecasts and Future Outlook: Based on the analysis conducted, the research report provide market forecasts and outlook for the Beet Pulp industry. This includes projections of market size, growth rates, regional trends, and predictions on technological advancements and policy developments.

Recommendations and Opportunities: The report conclude with recommendations for industry stakeholders, policymakers, and investors. It highlights potential opportunities for market players to capitalize on emerging trends, overcome challenges, and contribute to the growth and development of the Beet Pulp market.



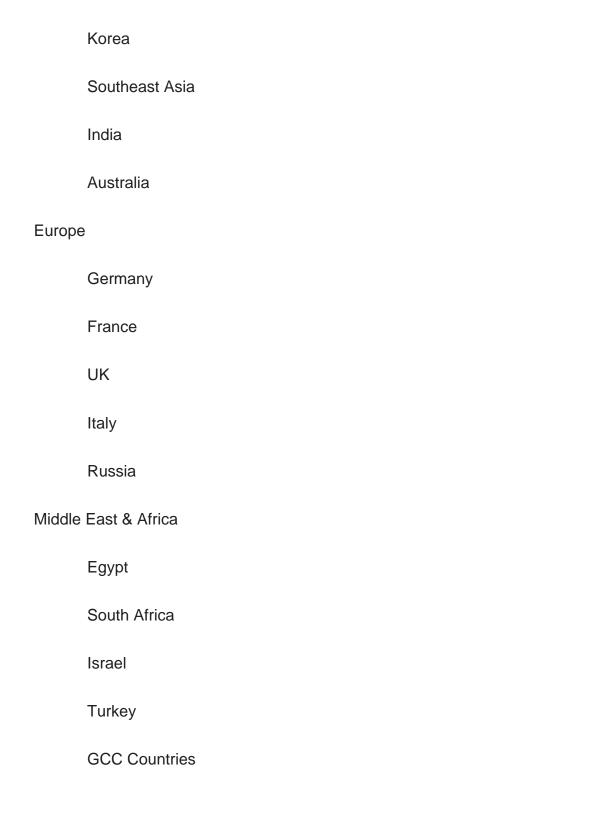
## Market Segmentation:

Beet Pulp market is split by Type and by Application. For the period 2019-2030, the growth among segments provides accurate calculations and forecasts for consumption value by Type, and by Application in terms of volume and value.



Japan

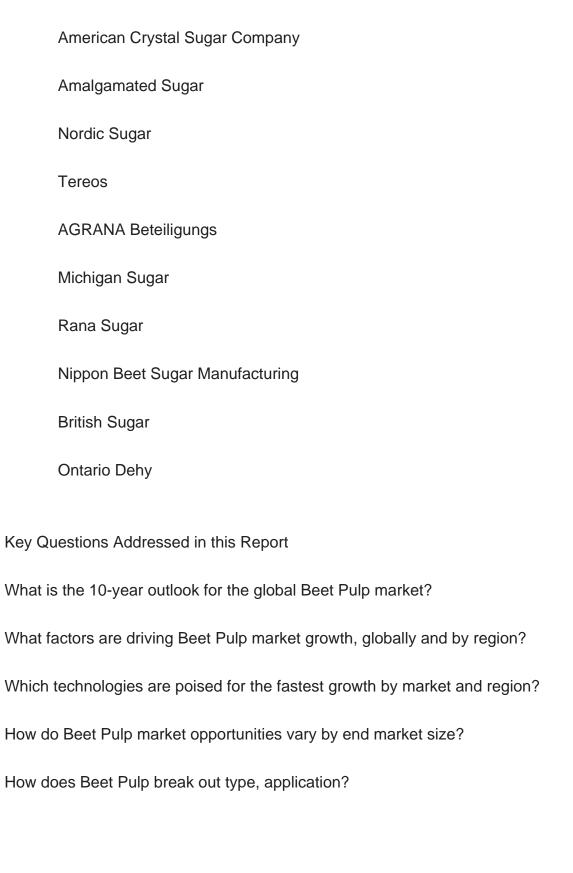




The below companies that are profiled have been selected based on inputs gathered from primary experts and analyzing the company's coverage, product portfolio, its market penetration.

Delta Sugar Company







## **Contents**

## 1 SCOPE OF THE REPORT

- 1.1 Market Introduction
- 1.2 Years Considered
- 1.3 Research Objectives
- 1.4 Market Research Methodology
- 1.5 Research Process and Data Source
- 1.6 Economic Indicators
- 1.7 Currency Considered
- 1.8 Market Estimation Caveats

#### 2 EXECUTIVE SUMMARY

- 2.1 World Market Overview
  - 2.1.1 Global Beet Pulp Annual Sales 2019-2030
- 2.1.2 World Current & Future Analysis for Beet Pulp by Geographic Region, 2019, 2023 & 2030
- 2.1.3 World Current & Future Analysis for Beet Pulp by Country/Region, 2019, 2023 & 2030
- 2.2 Beet Pulp Segment by Type
  - 2.2.1 Organic
  - 2.2.2 Conventional
- 2.3 Beet Pulp Sales by Type
- 2.3.1 Global Beet Pulp Sales Market Share by Type (2019-2024)
- 2.3.2 Global Beet Pulp Revenue and Market Share by Type (2019-2024)
- 2.3.3 Global Beet Pulp Sale Price by Type (2019-2024)
- 2.4 Beet Pulp Segment by Application
  - 2.4.1 Poultry Feed
  - 2.4.2 Livestock Feed
  - 2.4.3 Other
- 2.5 Beet Pulp Sales by Application
  - 2.5.1 Global Beet Pulp Sale Market Share by Application (2019-2024)
  - 2.5.2 Global Beet Pulp Revenue and Market Share by Application (2019-2024)
  - 2.5.3 Global Beet Pulp Sale Price by Application (2019-2024)

#### 3 GLOBAL BEET PULP BY COMPANY



- 3.1 Global Beet Pulp Breakdown Data by Company
  - 3.1.1 Global Beet Pulp Annual Sales by Company (2019-2024)
  - 3.1.2 Global Beet Pulp Sales Market Share by Company (2019-2024)
- 3.2 Global Beet Pulp Annual Revenue by Company (2019-2024)
  - 3.2.1 Global Beet Pulp Revenue by Company (2019-2024)
  - 3.2.2 Global Beet Pulp Revenue Market Share by Company (2019-2024)
- 3.3 Global Beet Pulp Sale Price by Company
- 3.4 Key Manufacturers Beet Pulp Producing Area Distribution, Sales Area, Product Type
  - 3.4.1 Key Manufacturers Beet Pulp Product Location Distribution
  - 3.4.2 Players Beet Pulp Products Offered
- 3.5 Market Concentration Rate Analysis
  - 3.5.1 Competition Landscape Analysis
  - 3.5.2 Concentration Ratio (CR3, CR5 and CR10) & (2019-2024)
- 3.6 New Products and Potential Entrants
- 3.7 Mergers & Acquisitions, Expansion

## 4 WORLD HISTORIC REVIEW FOR BEET PULP BY GEOGRAPHIC REGION

- 4.1 World Historic Beet Pulp Market Size by Geographic Region (2019-2024)
  - 4.1.1 Global Beet Pulp Annual Sales by Geographic Region (2019-2024)
  - 4.1.2 Global Beet Pulp Annual Revenue by Geographic Region (2019-2024)
- 4.2 World Historic Beet Pulp Market Size by Country/Region (2019-2024)
- 4.2.1 Global Beet Pulp Annual Sales by Country/Region (2019-2024)
- 4.2.2 Global Beet Pulp Annual Revenue by Country/Region (2019-2024)
- 4.3 Americas Beet Pulp Sales Growth
- 4.4 APAC Beet Pulp Sales Growth
- 4.5 Europe Beet Pulp Sales Growth
- 4.6 Middle East & Africa Beet Pulp Sales Growth

#### **5 AMERICAS**

- 5.1 Americas Beet Pulp Sales by Country
  - 5.1.1 Americas Beet Pulp Sales by Country (2019-2024)
  - 5.1.2 Americas Beet Pulp Revenue by Country (2019-2024)
- 5.2 Americas Beet Pulp Sales by Type
- 5.3 Americas Beet Pulp Sales by Application
- 5.4 United States
- 5.5 Canada



- 5.6 Mexico
- 5.7 Brazil

#### 6 APAC

- 6.1 APAC Beet Pulp Sales by Region
  - 6.1.1 APAC Beet Pulp Sales by Region (2019-2024)
  - 6.1.2 APAC Beet Pulp Revenue by Region (2019-2024)
- 6.2 APAC Beet Pulp Sales by Type
- 6.3 APAC Beet Pulp Sales by Application
- 6.4 China
- 6.5 Japan
- 6.6 South Korea
- 6.7 Southeast Asia
- 6.8 India
- 6.9 Australia
- 6.10 China Taiwan

#### **7 EUROPE**

- 7.1 Europe Beet Pulp by Country
  - 7.1.1 Europe Beet Pulp Sales by Country (2019-2024)
  - 7.1.2 Europe Beet Pulp Revenue by Country (2019-2024)
- 7.2 Europe Beet Pulp Sales by Type
- 7.3 Europe Beet Pulp Sales by Application
- 7.4 Germany
- 7.5 France
- 7.6 UK
- 7.7 Italy
- 7.8 Russia

#### **8 MIDDLE EAST & AFRICA**

- 8.1 Middle East & Africa Beet Pulp by Country
  - 8.1.1 Middle East & Africa Beet Pulp Sales by Country (2019-2024)
  - 8.1.2 Middle East & Africa Beet Pulp Revenue by Country (2019-2024)
- 8.2 Middle East & Africa Beet Pulp Sales by Type
- 8.3 Middle East & Africa Beet Pulp Sales by Application
- 8.4 Egypt



- 8.5 South Africa
- 8.6 Israel
- 8.7 Turkey
- 8.8 GCC Countries

## 9 MARKET DRIVERS, CHALLENGES AND TRENDS

- 9.1 Market Drivers & Growth Opportunities
- 9.2 Market Challenges & Risks
- 9.3 Industry Trends

#### 10 MANUFACTURING COST STRUCTURE ANALYSIS

- 10.1 Raw Material and Suppliers
- 10.2 Manufacturing Cost Structure Analysis of Beet Pulp
- 10.3 Manufacturing Process Analysis of Beet Pulp
- 10.4 Industry Chain Structure of Beet Pulp

## 11 MARKETING, DISTRIBUTORS AND CUSTOMER

- 11.1 Sales Channel
  - 11.1.1 Direct Channels
  - 11.1.2 Indirect Channels
- 11.2 Beet Pulp Distributors
- 11.3 Beet Pulp Customer

## 12 WORLD FORECAST REVIEW FOR BEET PULP BY GEOGRAPHIC REGION

- 12.1 Global Beet Pulp Market Size Forecast by Region
  - 12.1.1 Global Beet Pulp Forecast by Region (2025-2030)
  - 12.1.2 Global Beet Pulp Annual Revenue Forecast by Region (2025-2030)
- 12.2 Americas Forecast by Country
- 12.3 APAC Forecast by Region
- 12.4 Europe Forecast by Country
- 12.5 Middle East & Africa Forecast by Country
- 12.6 Global Beet Pulp Forecast by Type
- 12.7 Global Beet Pulp Forecast by Application

#### 13 KEY PLAYERS ANALYSIS



- 13.1 Delta Sugar Company
  - 13.1.1 Delta Sugar Company Company Information
  - 13.1.2 Delta Sugar Company Beet Pulp Product Portfolios and Specifications
- 13.1.3 Delta Sugar Company Beet Pulp Sales, Revenue, Price and Gross Margin (2019-2024)
  - 13.1.4 Delta Sugar Company Main Business Overview
  - 13.1.5 Delta Sugar Company Latest Developments
- 13.2 American Crystal Sugar Company
  - 13.2.1 American Crystal Sugar Company Company Information
- 13.2.2 American Crystal Sugar Company Beet Pulp Product Portfolios and Specifications
- 13.2.3 American Crystal Sugar Company Beet Pulp Sales, Revenue, Price and Gross Margin (2019-2024)
  - 13.2.4 American Crystal Sugar Company Main Business Overview
  - 13.2.5 American Crystal Sugar Company Latest Developments
- 13.3 Amalgamated Sugar
- 13.3.1 Amalgamated Sugar Company Information
- 13.3.2 Amalgamated Sugar Beet Pulp Product Portfolios and Specifications
- 13.3.3 Amalgamated Sugar Beet Pulp Sales, Revenue, Price and Gross Margin (2019-2024)
  - 13.3.4 Amalgamated Sugar Main Business Overview
  - 13.3.5 Amalgamated Sugar Latest Developments
- 13.4 Nordic Sugar
  - 13.4.1 Nordic Sugar Company Information
  - 13.4.2 Nordic Sugar Beet Pulp Product Portfolios and Specifications
  - 13.4.3 Nordic Sugar Beet Pulp Sales, Revenue, Price and Gross Margin (2019-2024)
  - 13.4.4 Nordic Sugar Main Business Overview
  - 13.4.5 Nordic Sugar Latest Developments
- 13.5 Tereos
  - 13.5.1 Tereos Company Information
  - 13.5.2 Tereos Beet Pulp Product Portfolios and Specifications
  - 13.5.3 Tereos Beet Pulp Sales, Revenue, Price and Gross Margin (2019-2024)
  - 13.5.4 Tereos Main Business Overview
  - 13.5.5 Tereos Latest Developments
- 13.6 AGRANA Beteiligungs
  - 13.6.1 AGRANA Beteiligungs Company Information
- 13.6.2 AGRANA Beteiligungs Beet Pulp Product Portfolios and Specifications
- 13.6.3 AGRANA Beteiligungs Beet Pulp Sales, Revenue, Price and Gross Margin



## (2019-2024)

- 13.6.4 AGRANA Beteiligungs Main Business Overview
- 13.6.5 AGRANA Beteiligungs Latest Developments
- 13.7 Michigan Sugar
- 13.7.1 Michigan Sugar Company Information
- 13.7.2 Michigan Sugar Beet Pulp Product Portfolios and Specifications
- 13.7.3 Michigan Sugar Beet Pulp Sales, Revenue, Price and Gross Margin (2019-2024)
  - 13.7.4 Michigan Sugar Main Business Overview
  - 13.7.5 Michigan Sugar Latest Developments
- 13.8 Rana Sugar
  - 13.8.1 Rana Sugar Company Information
- 13.8.2 Rana Sugar Beet Pulp Product Portfolios and Specifications
- 13.8.3 Rana Sugar Beet Pulp Sales, Revenue, Price and Gross Margin (2019-2024)
- 13.8.4 Rana Sugar Main Business Overview
- 13.8.5 Rana Sugar Latest Developments
- 13.9 Nippon Beet Sugar Manufacturing
  - 13.9.1 Nippon Beet Sugar Manufacturing Company Information
  - 13.9.2 Nippon Beet Sugar Manufacturing Beet Pulp Product Portfolios and

## **Specifications**

- 13.9.3 Nippon Beet Sugar Manufacturing Beet Pulp Sales, Revenue, Price and Gross Margin (2019-2024)
  - 13.9.4 Nippon Beet Sugar Manufacturing Main Business Overview
  - 13.9.5 Nippon Beet Sugar Manufacturing Latest Developments
- 13.10 British Sugar
  - 13.10.1 British Sugar Company Information
  - 13.10.2 British Sugar Beet Pulp Product Portfolios and Specifications
  - 13.10.3 British Sugar Beet Pulp Sales, Revenue, Price and Gross Margin (2019-2024)
  - 13.10.4 British Sugar Main Business Overview
  - 13.10.5 British Sugar Latest Developments
- 13.11 Ontario Dehy
  - 13.11.1 Ontario Dehy Company Information
  - 13.11.2 Ontario Dehy Beet Pulp Product Portfolios and Specifications
  - 13.11.3 Ontario Dehy Beet Pulp Sales, Revenue, Price and Gross Margin (2019-2024)
  - 13.11.4 Ontario Dehy Main Business Overview
  - 13.11.5 Ontario Dehy Latest Developments

#### 14 RESEARCH FINDINGS AND CONCLUSION







## **List Of Tables**

## LIST OF TABLES

- Table 1. Beet Pulp Annual Sales CAGR by Geographic Region (2019, 2023 & 2030) & (\$ millions)
- Table 2. Beet Pulp Annual Sales CAGR by Country/Region (2019, 2023 & 2030) & (\$ millions)
- Table 3. Major Players of Organic
- Table 4. Major Players of Conventional
- Table 5. Global Beet Pulp Sales by Type (2019-2024) & (K MT)
- Table 6. Global Beet Pulp Sales Market Share by Type (2019-2024)
- Table 7. Global Beet Pulp Revenue by Type (2019-2024) & (\$ million)
- Table 8. Global Beet Pulp Revenue Market Share by Type (2019-2024)
- Table 9. Global Beet Pulp Sale Price by Type (2019-2024) & (USD/MT)
- Table 10. Global Beet Pulp Sales by Application (2019-2024) & (K MT)
- Table 11. Global Beet Pulp Sales Market Share by Application (2019-2024)
- Table 12. Global Beet Pulp Revenue by Application (2019-2024)
- Table 13. Global Beet Pulp Revenue Market Share by Application (2019-2024)
- Table 14. Global Beet Pulp Sale Price by Application (2019-2024) & (USD/MT)
- Table 15. Global Beet Pulp Sales by Company (2019-2024) & (K MT)
- Table 16. Global Beet Pulp Sales Market Share by Company (2019-2024)
- Table 17. Global Beet Pulp Revenue by Company (2019-2024) (\$ Millions)
- Table 18. Global Beet Pulp Revenue Market Share by Company (2019-2024)
- Table 19. Global Beet Pulp Sale Price by Company (2019-2024) & (USD/MT)
- Table 20. Key Manufacturers Beet Pulp Producing Area Distribution and Sales Area
- Table 21. Players Beet Pulp Products Offered
- Table 22. Beet Pulp Concentration Ratio (CR3, CR5 and CR10) & (2019-2024)
- Table 23. New Products and Potential Entrants
- Table 24. Mergers & Acquisitions, Expansion
- Table 25. Global Beet Pulp Sales by Geographic Region (2019-2024) & (K MT)
- Table 26. Global Beet Pulp Sales Market Share Geographic Region (2019-2024)
- Table 27. Global Beet Pulp Revenue by Geographic Region (2019-2024) & (\$ millions)
- Table 28. Global Beet Pulp Revenue Market Share by Geographic Region (2019-2024)
- Table 29. Global Beet Pulp Sales by Country/Region (2019-2024) & (K MT)
- Table 30. Global Beet Pulp Sales Market Share by Country/Region (2019-2024)
- Table 31. Global Beet Pulp Revenue by Country/Region (2019-2024) & (\$ millions)
- Table 32. Global Beet Pulp Revenue Market Share by Country/Region (2019-2024)
- Table 33. Americas Beet Pulp Sales by Country (2019-2024) & (K MT)



- Table 34. Americas Beet Pulp Sales Market Share by Country (2019-2024)
- Table 35. Americas Beet Pulp Revenue by Country (2019-2024) & (\$ Millions)
- Table 36. Americas Beet Pulp Revenue Market Share by Country (2019-2024)
- Table 37. Americas Beet Pulp Sales by Type (2019-2024) & (K MT)
- Table 38. Americas Beet Pulp Sales by Application (2019-2024) & (K MT)
- Table 39. APAC Beet Pulp Sales by Region (2019-2024) & (K MT)
- Table 40. APAC Beet Pulp Sales Market Share by Region (2019-2024)
- Table 41. APAC Beet Pulp Revenue by Region (2019-2024) & (\$ Millions)
- Table 42. APAC Beet Pulp Revenue Market Share by Region (2019-2024)
- Table 43. APAC Beet Pulp Sales by Type (2019-2024) & (K MT)
- Table 44. APAC Beet Pulp Sales by Application (2019-2024) & (K MT)
- Table 45. Europe Beet Pulp Sales by Country (2019-2024) & (K MT)
- Table 46. Europe Beet Pulp Sales Market Share by Country (2019-2024)
- Table 47. Europe Beet Pulp Revenue by Country (2019-2024) & (\$ Millions)
- Table 48. Europe Beet Pulp Revenue Market Share by Country (2019-2024)
- Table 49. Europe Beet Pulp Sales by Type (2019-2024) & (K MT)
- Table 50. Europe Beet Pulp Sales by Application (2019-2024) & (K MT)
- Table 51. Middle East & Africa Beet Pulp Sales by Country (2019-2024) & (K MT)
- Table 52. Middle East & Africa Beet Pulp Sales Market Share by Country (2019-2024)
- Table 53. Middle East & Africa Beet Pulp Revenue by Country (2019-2024) & (\$ Millions)
- Table 54. Middle East & Africa Beet Pulp Revenue Market Share by Country (2019-2024)
- Table 55. Middle East & Africa Beet Pulp Sales by Type (2019-2024) & (K MT)
- Table 56. Middle East & Africa Beet Pulp Sales by Application (2019-2024) & (K MT)
- Table 57. Key Market Drivers & Growth Opportunities of Beet Pulp
- Table 58. Key Market Challenges & Risks of Beet Pulp
- Table 59. Key Industry Trends of Beet Pulp
- Table 60. Beet Pulp Raw Material
- Table 61. Key Suppliers of Raw Materials
- Table 62. Beet Pulp Distributors List
- Table 63. Beet Pulp Customer List
- Table 64. Global Beet Pulp Sales Forecast by Region (2025-2030) & (K MT)
- Table 65. Global Beet Pulp Revenue Forecast by Region (2025-2030) & (\$ millions)
- Table 66. Americas Beet Pulp Sales Forecast by Country (2025-2030) & (K MT)
- Table 67. Americas Beet Pulp Revenue Forecast by Country (2025-2030) & (\$ millions)
- Table 68. APAC Beet Pulp Sales Forecast by Region (2025-2030) & (K MT)
- Table 69. APAC Beet Pulp Revenue Forecast by Region (2025-2030) & (\$ millions)
- Table 70. Europe Beet Pulp Sales Forecast by Country (2025-2030) & (K MT)



- Table 71. Europe Beet Pulp Revenue Forecast by Country (2025-2030) & (\$ millions)
- Table 72. Middle East & Africa Beet Pulp Sales Forecast by Country (2025-2030) & (K MT)
- Table 73. Middle East & Africa Beet Pulp Revenue Forecast by Country (2025-2030) & (\$ millions)
- Table 74. Global Beet Pulp Sales Forecast by Type (2025-2030) & (K MT)
- Table 75. Global Beet Pulp Revenue Forecast by Type (2025-2030) & (\$ Millions)
- Table 76. Global Beet Pulp Sales Forecast by Application (2025-2030) & (K MT)
- Table 77. Global Beet Pulp Revenue Forecast by Application (2025-2030) & (\$ Millions)
- Table 78. Delta Sugar Company Basic Information, Beet Pulp Manufacturing Base, Sales Area and Its Competitors
- Sales Area and its Competitors
- Table 79. Delta Sugar Company Beet Pulp Product Portfolios and Specifications
- Table 80. Delta Sugar Company Beet Pulp Sales (K MT), Revenue (\$ Million), Price (USD/MT) and Gross Margin (2019-2024)
- Table 81. Delta Sugar Company Main Business
- Table 82. Delta Sugar Company Latest Developments
- Table 83. American Crystal Sugar Company Basic Information, Beet Pulp
- Manufacturing Base, Sales Area and Its Competitors
- Table 84. American Crystal Sugar Company Beet Pulp Product Portfolios and Specifications
- Table 85. American Crystal Sugar Company Beet Pulp Sales (K MT), Revenue (\$
- Million), Price (USD/MT) and Gross Margin (2019-2024)
- Table 86. American Crystal Sugar Company Main Business
- Table 87. American Crystal Sugar Company Latest Developments
- Table 88. Amalgamated Sugar Basic Information, Beet Pulp Manufacturing Base, Sales Area and Its Competitors
- Table 89. Amalgamated Sugar Beet Pulp Product Portfolios and Specifications
- Table 90. Amalgamated Sugar Beet Pulp Sales (K MT), Revenue (\$ Million), Price (USD/MT) and Gross Margin (2019-2024)
- Table 91. Amalgamated Sugar Main Business
- Table 92. Amalgamated Sugar Latest Developments
- Table 93. Nordic Sugar Basic Information, Beet Pulp Manufacturing Base, Sales Area and Its Competitors
- Table 94. Nordic Sugar Beet Pulp Product Portfolios and Specifications
- Table 95. Nordic Sugar Beet Pulp Sales (K MT), Revenue (\$ Million), Price (USD/MT) and Gross Margin (2019-2024)
- Table 96. Nordic Sugar Main Business
- Table 97. Nordic Sugar Latest Developments
- Table 98. Tereos Basic Information, Beet Pulp Manufacturing Base, Sales Area and Its



## Competitors

Table 99. Tereos Beet Pulp Product Portfolios and Specifications

Table 100. Tereos Beet Pulp Sales (K MT), Revenue (\$ Million), Price (USD/MT) and Gross Margin (2019-2024)

Table 101. Tereos Main Business

Table 102. Tereos Latest Developments

Table 103. AGRANA Beteiligungs Basic Information, Beet Pulp Manufacturing Base,

Sales Area and Its Competitors

Table 104. AGRANA Beteiligungs Beet Pulp Product Portfolios and Specifications

Table 105. AGRANA Beteiligungs Beet Pulp Sales (K MT), Revenue (\$ Million), Price (USD/MT) and Gross Margin (2019-2024)

Table 106. AGRANA Beteiligungs Main Business

Table 107. AGRANA Beteiligungs Latest Developments

Table 108. Michigan Sugar Basic Information, Beet Pulp Manufacturing Base, Sales Area and Its Competitors

Table 109. Michigan Sugar Beet Pulp Product Portfolios and Specifications

Table 110. Michigan Sugar Beet Pulp Sales (K MT), Revenue (\$ Million), Price

(USD/MT) and Gross Margin (2019-2024)

Table 111. Michigan Sugar Main Business

Table 112. Michigan Sugar Latest Developments

Table 113. Rana Sugar Basic Information, Beet Pulp Manufacturing Base, Sales Area and Its Competitors

Table 114. Rana Sugar Beet Pulp Product Portfolios and Specifications

Table 115. Rana Sugar Beet Pulp Sales (K MT), Revenue (\$ Million), Price (USD/MT) and Gross Margin (2019-2024)

Table 116. Rana Sugar Main Business

Table 117. Rana Sugar Latest Developments

Table 118. Nippon Beet Sugar Manufacturing Basic Information, Beet Pulp

Manufacturing Base, Sales Area and Its Competitors

Table 119. Nippon Beet Sugar Manufacturing Beet Pulp Product Portfolios and Specifications

Table 120. Nippon Beet Sugar Manufacturing Beet Pulp Sales (K MT), Revenue (\$

Million), Price (USD/MT) and Gross Margin (2019-2024)

Table 121. Nippon Beet Sugar Manufacturing Main Business

Table 122. Nippon Beet Sugar Manufacturing Latest Developments

Table 123. British Sugar Basic Information, Beet Pulp Manufacturing Base, Sales Area and Its Competitors

Table 124. British Sugar Beet Pulp Product Portfolios and Specifications

Table 125. British Sugar Beet Pulp Sales (K MT), Revenue (\$ Million), Price (USD/MT)



and Gross Margin (2019-2024)

Table 126. British Sugar Main Business

Table 127. British Sugar Latest Developments

Table 128. Ontario Dehy Basic Information, Beet Pulp Manufacturing Base, Sales Area and Its Competitors

Table 129. Ontario Dehy Beet Pulp Product Portfolios and Specifications

Table 130. Ontario Dehy Beet Pulp Sales (K MT), Revenue (\$ Million), Price (USD/MT) and Gross Margin (2019-2024)

Table 131. Ontario Dehy Main Business

Table 132. Ontario Dehy Latest Developments



## **List Of Figures**

### LIST OF FIGURES

- Figure 1. Picture of Beet Pulp
- Figure 2. Beet Pulp Report Years Considered
- Figure 3. Research Objectives
- Figure 4. Research Methodology
- Figure 5. Research Process and Data Source
- Figure 6. Global Beet Pulp Sales Growth Rate 2019-2030 (K MT)
- Figure 7. Global Beet Pulp Revenue Growth Rate 2019-2030 (\$ Millions)
- Figure 8. Beet Pulp Sales by Region (2019, 2023 & 2030) & (\$ Millions)
- Figure 9. Product Picture of Organic
- Figure 10. Product Picture of Conventional
- Figure 11. Global Beet Pulp Sales Market Share by Type in 2023
- Figure 12. Global Beet Pulp Revenue Market Share by Type (2019-2024)
- Figure 13. Beet Pulp Consumed in Poultry Feed
- Figure 14. Global Beet Pulp Market: Poultry Feed (2019-2024) & (K MT)
- Figure 15. Beet Pulp Consumed in Livestock Feed
- Figure 16. Global Beet Pulp Market: Livestock Feed (2019-2024) & (K MT)
- Figure 17. Beet Pulp Consumed in Other
- Figure 18. Global Beet Pulp Market: Other (2019-2024) & (K MT)
- Figure 19. Global Beet Pulp Sales Market Share by Application (2023)
- Figure 20. Global Beet Pulp Revenue Market Share by Application in 2023
- Figure 21. Beet Pulp Sales Market by Company in 2023 (K MT)
- Figure 22. Global Beet Pulp Sales Market Share by Company in 2023
- Figure 23. Beet Pulp Revenue Market by Company in 2023 (\$ Million)
- Figure 24. Global Beet Pulp Revenue Market Share by Company in 2023
- Figure 25. Global Beet Pulp Sales Market Share by Geographic Region (2019-2024)
- Figure 26. Global Beet Pulp Revenue Market Share by Geographic Region in 2023
- Figure 27. Americas Beet Pulp Sales 2019-2024 (K MT)
- Figure 28. Americas Beet Pulp Revenue 2019-2024 (\$ Millions)
- Figure 29. APAC Beet Pulp Sales 2019-2024 (K MT)
- Figure 30. APAC Beet Pulp Revenue 2019-2024 (\$ Millions)
- Figure 31. Europe Beet Pulp Sales 2019-2024 (K MT)
- Figure 32. Europe Beet Pulp Revenue 2019-2024 (\$ Millions)
- Figure 33. Middle East & Africa Beet Pulp Sales 2019-2024 (K MT)
- Figure 34. Middle East & Africa Beet Pulp Revenue 2019-2024 (\$ Millions)
- Figure 35. Americas Beet Pulp Sales Market Share by Country in 2023



- Figure 36. Americas Beet Pulp Revenue Market Share by Country in 2023
- Figure 37. Americas Beet Pulp Sales Market Share by Type (2019-2024)
- Figure 38. Americas Beet Pulp Sales Market Share by Application (2019-2024)
- Figure 39. United States Beet Pulp Revenue Growth 2019-2024 (\$ Millions)
- Figure 40. Canada Beet Pulp Revenue Growth 2019-2024 (\$ Millions)
- Figure 41. Mexico Beet Pulp Revenue Growth 2019-2024 (\$ Millions)
- Figure 42. Brazil Beet Pulp Revenue Growth 2019-2024 (\$ Millions)
- Figure 43. APAC Beet Pulp Sales Market Share by Region in 2023
- Figure 44. APAC Beet Pulp Revenue Market Share by Regions in 2023
- Figure 45. APAC Beet Pulp Sales Market Share by Type (2019-2024)
- Figure 46. APAC Beet Pulp Sales Market Share by Application (2019-2024)
- Figure 47. China Beet Pulp Revenue Growth 2019-2024 (\$ Millions)
- Figure 48. Japan Beet Pulp Revenue Growth 2019-2024 (\$ Millions)
- Figure 49. South Korea Beet Pulp Revenue Growth 2019-2024 (\$ Millions)
- Figure 50. Southeast Asia Beet Pulp Revenue Growth 2019-2024 (\$ Millions)
- Figure 51. India Beet Pulp Revenue Growth 2019-2024 (\$ Millions)
- Figure 52. Australia Beet Pulp Revenue Growth 2019-2024 (\$ Millions)
- Figure 53. China Taiwan Beet Pulp Revenue Growth 2019-2024 (\$ Millions)
- Figure 54. Europe Beet Pulp Sales Market Share by Country in 2023
- Figure 55. Europe Beet Pulp Revenue Market Share by Country in 2023
- Figure 56. Europe Beet Pulp Sales Market Share by Type (2019-2024)
- Figure 57. Europe Beet Pulp Sales Market Share by Application (2019-2024)
- Figure 58. Germany Beet Pulp Revenue Growth 2019-2024 (\$ Millions)
- Figure 59. France Beet Pulp Revenue Growth 2019-2024 (\$ Millions)
- Figure 60. UK Beet Pulp Revenue Growth 2019-2024 (\$ Millions)
- Figure 61. Italy Beet Pulp Revenue Growth 2019-2024 (\$ Millions)
- Figure 62. Russia Beet Pulp Revenue Growth 2019-2024 (\$ Millions)
- Figure 63. Middle East & Africa Beet Pulp Sales Market Share by Country in 2023
- Figure 64. Middle East & Africa Beet Pulp Revenue Market Share by Country in 2023
- Figure 65. Middle East & Africa Beet Pulp Sales Market Share by Type (2019-2024)
- Figure 66. Middle East & Africa Beet Pulp Sales Market Share by Application (2019-2024)
- Figure 67. Egypt Beet Pulp Revenue Growth 2019-2024 (\$ Millions)
- Figure 68. South Africa Beet Pulp Revenue Growth 2019-2024 (\$ Millions)
- Figure 69. Israel Beet Pulp Revenue Growth 2019-2024 (\$ Millions)
- Figure 70. Turkey Beet Pulp Revenue Growth 2019-2024 (\$ Millions)
- Figure 71. GCC Country Beet Pulp Revenue Growth 2019-2024 (\$ Millions)
- Figure 72. Manufacturing Cost Structure Analysis of Beet Pulp in 2023
- Figure 73. Manufacturing Process Analysis of Beet Pulp



- Figure 74. Industry Chain Structure of Beet Pulp
- Figure 75. Channels of Distribution
- Figure 76. Global Beet Pulp Sales Market Forecast by Region (2025-2030)
- Figure 77. Global Beet Pulp Revenue Market Share Forecast by Region (2025-2030)
- Figure 78. Global Beet Pulp Sales Market Share Forecast by Type (2025-2030)
- Figure 79. Global Beet Pulp Revenue Market Share Forecast by Type (2025-2030)
- Figure 80. Global Beet Pulp Sales Market Share Forecast by Application (2025-2030)
- Figure 81. Global Beet Pulp Revenue Market Share Forecast by Application (2025-2030)



## I would like to order

Product name: Global Beet Pulp Market Growth 2024-2030

Product link: <a href="https://marketpublishers.com/r/G08F18C5F461EN.html">https://marketpublishers.com/r/G08F18C5F461EN.html</a>

Price: US\$ 3,660.00 (Single User License / Electronic Delivery)

If you want to order Corporate License or Hard Copy, please, contact our Customer

Service:

info@marketpublishers.com

## **Payment**

To pay by Credit Card (Visa, MasterCard, American Express, PayPal), please, click button on product page <a href="https://marketpublishers.com/r/G08F18C5F461EN.html">https://marketpublishers.com/r/G08F18C5F461EN.html</a>

To pay by Wire Transfer, please, fill in your contact details in the form below:

| First name:   |                           |
|---------------|---------------------------|
| Last name:    |                           |
| Email:        |                           |
| Company:      |                           |
| Address:      |                           |
| City:         |                           |
| Zip code:     |                           |
| Country:      |                           |
| Tel:          |                           |
| Fax:          |                           |
| Your message: |                           |
|               |                           |
|               |                           |
|               |                           |
|               | **All fields are required |
|               | Custumer signature        |
|               |                           |
|               |                           |

Please, note that by ordering from marketpublishers.com you are agreeing to our Terms & Conditions at <a href="https://marketpublishers.com/docs/terms.html">https://marketpublishers.com/docs/terms.html</a>

To place an order via fax simply print this form, fill in the information below and fax the completed form to +44 20 7900 3970