

Global Bath Mats and Accessories Market Growth 2024-2030

https://marketpublishers.com/r/G6BC649D1E51EN.html

Date: June 2024

Pages: 150

Price: US\$ 3,660.00 (Single User License)

ID: G6BC649D1E51EN

Abstracts

The report requires updating with new data and is sent in 48 hours after order is placed.

According to our LPI (LP Information) latest study, the global Bath Mats and Accessories market size was valued at US\$ 35 million in 2023. With growing demand in downstream market, the Bath Mats and Accessories is forecast to a readjusted size of US\$ 46 million by 2030 with a CAGR of 3.9% during review period.

The research report highlights the growth potential of the global Bath Mats and Accessories market. Bath Mats and Accessories are expected to show stable growth in the future market. However, product differentiation, reducing costs, and supply chain optimization remain crucial for the widespread adoption of Bath Mats and Accessories. Market players need to invest in research and development, forge strategic partnerships, and align their offerings with evolving consumer preferences to capitalize on the immense opportunities presented by the Bath Mats and Accessories market.

The bath mats and accessories market is anticipated to continue growing due to the increasing emphasis on personal hygiene, lifestyle changes, home improvement activities, and the convenience of online retail. Manufacturers that focus on product innovation, sustainability, and staying abreast of design trends are likely to thrive in this dynamic market.

Key Features:

The report on Bath Mats and Accessories market reflects various aspects and provide valuable insights into the industry.



Market Size and Growth: The research report provide an overview of the current size and growth of the Bath Mats and Accessories market. It may include historical data, market segmentation by Type (e.g., Bath Mats, Suction Cup Hooks), and regional breakdowns.

Market Drivers and Challenges: The report can identify and analyse the factors driving the growth of the Bath Mats and Accessories market, such as government regulations, environmental concerns, technological advancements, and changing consumer preferences. It can also highlight the challenges faced by the industry, including infrastructure limitations, range anxiety, and high upfront costs.

Competitive Landscape: The research report provides analysis of the competitive landscape within the Bath Mats and Accessories market. It includes profiles of key players, their market share, strategies, and product offerings. The report can also highlight emerging players and their potential impact on the market.

Technological Developments: The research report can delve into the latest technological developments in the Bath Mats and Accessories industry. This include advancements in Bath Mats and Accessories technology, Bath Mats and Accessories new entrants, Bath Mats and Accessories new investment, and other innovations that are shaping the future of Bath Mats and Accessories.

Downstream Procumbent Preference: The report can shed light on customer procumbent behaviour and adoption trends in the Bath Mats and Accessories market. It includes factors influencing customer 'purchasing decisions, preferences for Bath Mats and Accessories product.

Government Policies and Incentives: The research report analyse the impact of government policies and incentives on the Bath Mats and Accessories market. This may include an assessment of regulatory frameworks, subsidies, tax incentives, and other measures aimed at promoting Bath Mats and Accessories market. The report also evaluates the effectiveness of these policies in driving market growth.

Environmental Impact and Sustainability: The research report assess the environmental impact and sustainability aspects of the Bath Mats and Accessories market.

Market Forecasts and Future Outlook: Based on the analysis conducted, the research report provide market forecasts and outlook for the Bath Mats and Accessories industry. This includes projections of market size, growth rates, regional trends, and predictions

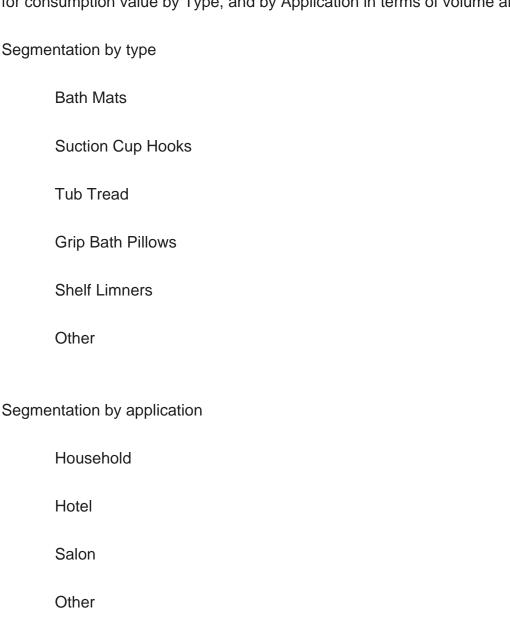


on technological advancements and policy developments.

Recommendations and Opportunities: The report conclude with recommendations for industry stakeholders, policymakers, and investors. It highlights potential opportunities for market players to capitalize on emerging trends, overcome challenges, and contribute to the growth and development of the Bath Mats and Accessories market.

Market Segmentation:

Bath Mats and Accessories market is split by Type and by Application. For the period 2019-2030, the growth among segments provides accurate calculations and forecasts for consumption value by Type, and by Application in terms of volume and value.



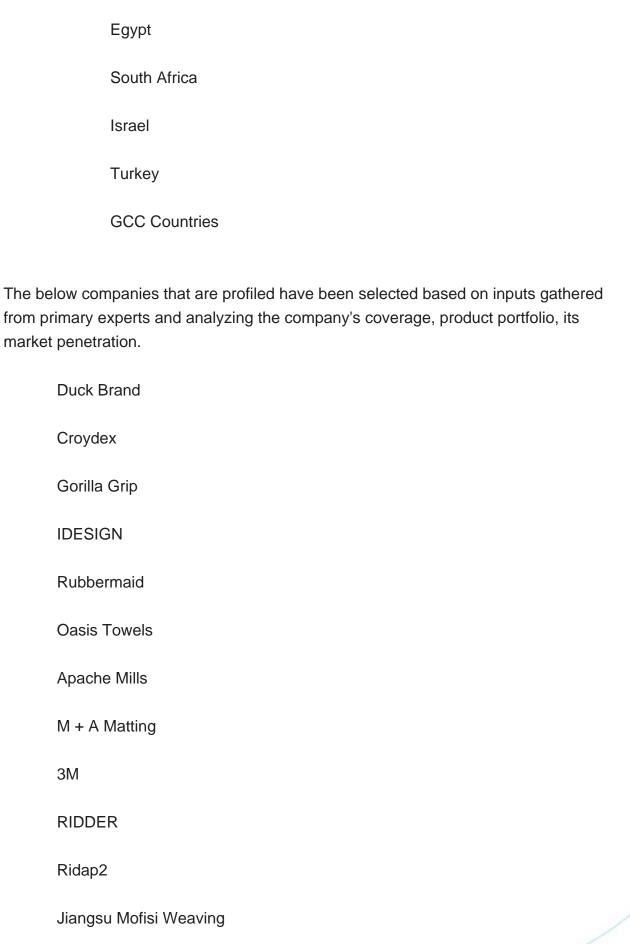


This report also splits the market by region:

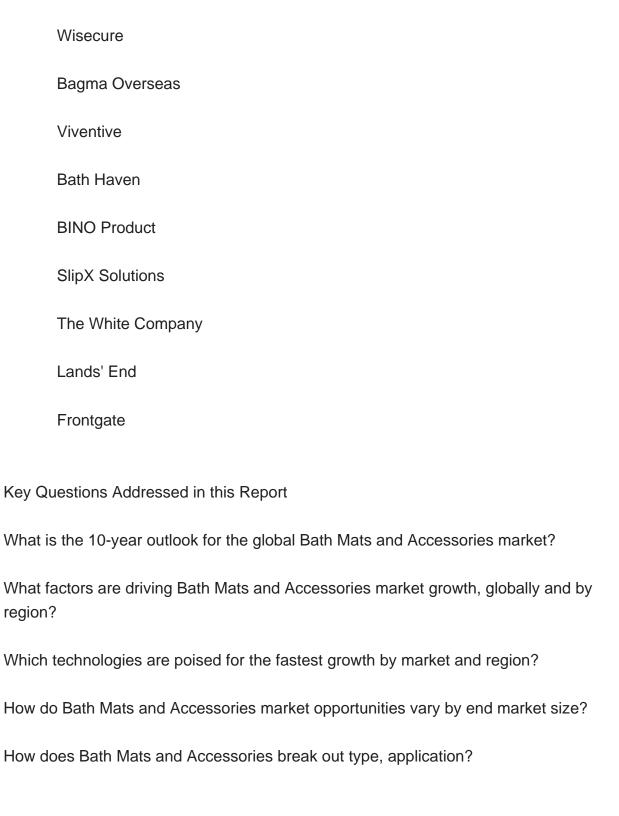
Americas		
	United States	
	Canada	
	Mexico	
	Brazil	
APAC		
	China	
	Japan	
	Korea	
	Southeast Asia	
	India	
	Australia	
Europe		
	Germany	
	France	
	UK	
	Italy	
	Russia	

Middle East & Africa











Contents

1 SCOPE OF THE REPORT

- 1.1 Market Introduction
- 1.2 Years Considered
- 1.3 Research Objectives
- 1.4 Market Research Methodology
- 1.5 Research Process and Data Source
- 1.6 Economic Indicators
- 1.7 Currency Considered
- 1.8 Market Estimation Caveats

2 EXECUTIVE SUMMARY

- 2.1 World Market Overview
 - 2.1.1 Global Bath Mats and Accessories Annual Sales 2019-2030
- 2.1.2 World Current & Future Analysis for Bath Mats and Accessories by Geographic Region, 2019, 2023 & 2030
- 2.1.3 World Current & Future Analysis for Bath Mats and Accessories by Country/Region, 2019, 2023 & 2030
- 2.2 Bath Mats and Accessories Segment by Type
 - 2.2.1 Bath Mats
 - 2.2.2 Suction Cup Hooks
 - 2.2.3 Tub Tread
 - 2.2.4 Grip Bath Pillows
 - 2.2.5 Shelf Limners
 - 2.2.6 Other
- 2.3 Bath Mats and Accessories Sales by Type
 - 2.3.1 Global Bath Mats and Accessories Sales Market Share by Type (2019-2024)
- 2.3.2 Global Bath Mats and Accessories Revenue and Market Share by Type (2019-2024)
 - 2.3.3 Global Bath Mats and Accessories Sale Price by Type (2019-2024)
- 2.4 Bath Mats and Accessories Segment by Application
 - 2.4.1 Household
 - 2.4.2 Hotel
 - 2.4.3 Salon
 - 2.4.4 Other
- 2.5 Bath Mats and Accessories Sales by Application



- 2.5.1 Global Bath Mats and Accessories Sale Market Share by Application (2019-2024)
- 2.5.2 Global Bath Mats and Accessories Revenue and Market Share by Application (2019-2024)
- 2.5.3 Global Bath Mats and Accessories Sale Price by Application (2019-2024)

3 GLOBAL BATH MATS AND ACCESSORIES BY COMPANY

- 3.1 Global Bath Mats and Accessories Breakdown Data by Company
 - 3.1.1 Global Bath Mats and Accessories Annual Sales by Company (2019-2024)
- 3.1.2 Global Bath Mats and Accessories Sales Market Share by Company (2019-2024)
- 3.2 Global Bath Mats and Accessories Annual Revenue by Company (2019-2024)
 - 3.2.1 Global Bath Mats and Accessories Revenue by Company (2019-2024)
- 3.2.2 Global Bath Mats and Accessories Revenue Market Share by Company (2019-2024)
- 3.3 Global Bath Mats and Accessories Sale Price by Company
- 3.4 Key Manufacturers Bath Mats and Accessories Producing Area Distribution, Sales Area, Product Type
 - 3.4.1 Key Manufacturers Bath Mats and Accessories Product Location Distribution
 - 3.4.2 Players Bath Mats and Accessories Products Offered
- 3.5 Market Concentration Rate Analysis
 - 3.5.1 Competition Landscape Analysis
- 3.5.2 Concentration Ratio (CR3, CR5 and CR10) & (2019-2024)
- 3.6 New Products and Potential Entrants
- 3.7 Mergers & Acquisitions, Expansion

4 WORLD HISTORIC REVIEW FOR BATH MATS AND ACCESSORIES BY GEOGRAPHIC REGION

- 4.1 World Historic Bath Mats and Accessories Market Size by Geographic Region (2019-2024)
- 4.1.1 Global Bath Mats and Accessories Annual Sales by Geographic Region (2019-2024)
- 4.1.2 Global Bath Mats and Accessories Annual Revenue by Geographic Region (2019-2024)
- 4.2 World Historic Bath Mats and Accessories Market Size by Country/Region (2019-2024)
- 4.2.1 Global Bath Mats and Accessories Annual Sales by Country/Region (2019-2024)



- 4.2.2 Global Bath Mats and Accessories Annual Revenue by Country/Region (2019-2024)
- 4.3 Americas Bath Mats and Accessories Sales Growth
- 4.4 APAC Bath Mats and Accessories Sales Growth
- 4.5 Europe Bath Mats and Accessories Sales Growth
- 4.6 Middle East & Africa Bath Mats and Accessories Sales Growth

5 AMERICAS

- 5.1 Americas Bath Mats and Accessories Sales by Country
- 5.1.1 Americas Bath Mats and Accessories Sales by Country (2019-2024)
- 5.1.2 Americas Bath Mats and Accessories Revenue by Country (2019-2024)
- 5.2 Americas Bath Mats and Accessories Sales by Type
- 5.3 Americas Bath Mats and Accessories Sales by Application
- 5.4 United States
- 5.5 Canada
- 5.6 Mexico
- 5.7 Brazil

6 APAC

- 6.1 APAC Bath Mats and Accessories Sales by Region
 - 6.1.1 APAC Bath Mats and Accessories Sales by Region (2019-2024)
- 6.1.2 APAC Bath Mats and Accessories Revenue by Region (2019-2024)
- 6.2 APAC Bath Mats and Accessories Sales by Type
- 6.3 APAC Bath Mats and Accessories Sales by Application
- 6.4 China
- 6.5 Japan
- 6.6 South Korea
- 6.7 Southeast Asia
- 6.8 India
- 6.9 Australia
- 6.10 China Taiwan

7 EUROPE

- 7.1 Europe Bath Mats and Accessories by Country
- 7.1.1 Europe Bath Mats and Accessories Sales by Country (2019-2024)
- 7.1.2 Europe Bath Mats and Accessories Revenue by Country (2019-2024)



- 7.2 Europe Bath Mats and Accessories Sales by Type
- 7.3 Europe Bath Mats and Accessories Sales by Application
- 7.4 Germany
- 7.5 France
- 7.6 UK
- 7.7 Italy
- 7.8 Russia

8 MIDDLE EAST & AFRICA

- 8.1 Middle East & Africa Bath Mats and Accessories by Country
 - 8.1.1 Middle East & Africa Bath Mats and Accessories Sales by Country (2019-2024)
- 8.1.2 Middle East & Africa Bath Mats and Accessories Revenue by Country (2019-2024)
- 8.2 Middle East & Africa Bath Mats and Accessories Sales by Type
- 8.3 Middle East & Africa Bath Mats and Accessories Sales by Application
- 8.4 Egypt
- 8.5 South Africa
- 8.6 Israel
- 8.7 Turkey
- 8.8 GCC Countries

9 MARKET DRIVERS, CHALLENGES AND TRENDS

- 9.1 Market Drivers & Growth Opportunities
- 9.2 Market Challenges & Risks
- 9.3 Industry Trends

10 MANUFACTURING COST STRUCTURE ANALYSIS

- 10.1 Raw Material and Suppliers
- 10.2 Manufacturing Cost Structure Analysis of Bath Mats and Accessories
- 10.3 Manufacturing Process Analysis of Bath Mats and Accessories
- 10.4 Industry Chain Structure of Bath Mats and Accessories

11 MARKETING, DISTRIBUTORS AND CUSTOMER

- 11.1 Sales Channel
 - 11.1.1 Direct Channels



- 11.1.2 Indirect Channels
- 11.2 Bath Mats and Accessories Distributors
- 11.3 Bath Mats and Accessories Customer

12 WORLD FORECAST REVIEW FOR BATH MATS AND ACCESSORIES BY GEOGRAPHIC REGION

- 12.1 Global Bath Mats and Accessories Market Size Forecast by Region
 - 12.1.1 Global Bath Mats and Accessories Forecast by Region (2025-2030)
- 12.1.2 Global Bath Mats and Accessories Annual Revenue Forecast by Region (2025-2030)
- 12.2 Americas Forecast by Country
- 12.3 APAC Forecast by Region
- 12.4 Europe Forecast by Country
- 12.5 Middle East & Africa Forecast by Country
- 12.6 Global Bath Mats and Accessories Forecast by Type
- 12.7 Global Bath Mats and Accessories Forecast by Application

13 KEY PLAYERS ANALYSIS

- 13.1 Duck Brand
 - 13.1.1 Duck Brand Company Information
- 13.1.2 Duck Brand Bath Mats and Accessories Product Portfolios and Specifications
- 13.1.3 Duck Brand Bath Mats and Accessories Sales, Revenue, Price and Gross Margin (2019-2024)
 - 13.1.4 Duck Brand Main Business Overview
 - 13.1.5 Duck Brand Latest Developments
- 13.2 Croydex
- 13.2.1 Croydex Company Information
- 13.2.2 Croydex Bath Mats and Accessories Product Portfolios and Specifications
- 13.2.3 Croydex Bath Mats and Accessories Sales, Revenue, Price and Gross Margin (2019-2024)
 - 13.2.4 Croydex Main Business Overview
 - 13.2.5 Croydex Latest Developments
- 13.3 Gorilla Grip
 - 13.3.1 Gorilla Grip Company Information
 - 13.3.2 Gorilla Grip Bath Mats and Accessories Product Portfolios and Specifications
- 13.3.3 Gorilla Grip Bath Mats and Accessories Sales, Revenue, Price and Gross Margin (2019-2024)



- 13.3.4 Gorilla Grip Main Business Overview
- 13.3.5 Gorilla Grip Latest Developments
- 13.4 IDESIGN
 - 13.4.1 IDESIGN Company Information
 - 13.4.2 IDESIGN Bath Mats and Accessories Product Portfolios and Specifications
- 13.4.3 IDESIGN Bath Mats and Accessories Sales, Revenue, Price and Gross Margin (2019-2024)
 - 13.4.4 IDESIGN Main Business Overview
 - 13.4.5 IDESIGN Latest Developments
- 13.5 Rubbermaid
 - 13.5.1 Rubbermaid Company Information
 - 13.5.2 Rubbermaid Bath Mats and Accessories Product Portfolios and Specifications
- 13.5.3 Rubbermaid Bath Mats and Accessories Sales, Revenue, Price and Gross Margin (2019-2024)
 - 13.5.4 Rubbermaid Main Business Overview
 - 13.5.5 Rubbermaid Latest Developments
- 13.6 Oasis Towels
 - 13.6.1 Oasis Towels Company Information
 - 13.6.2 Oasis Towels Bath Mats and Accessories Product Portfolios and Specifications
- 13.6.3 Oasis Towels Bath Mats and Accessories Sales, Revenue, Price and Gross Margin (2019-2024)
 - 13.6.4 Oasis Towels Main Business Overview
 - 13.6.5 Oasis Towels Latest Developments
- 13.7 Apache Mills
 - 13.7.1 Apache Mills Company Information
 - 13.7.2 Apache Mills Bath Mats and Accessories Product Portfolios and Specifications
- 13.7.3 Apache Mills Bath Mats and Accessories Sales, Revenue, Price and Gross Margin (2019-2024)
 - 13.7.4 Apache Mills Main Business Overview
 - 13.7.5 Apache Mills Latest Developments
- 13.8 M + A Matting
 - 13.8.1 M + A Matting Company Information
 - 13.8.2 M + A Matting Bath Mats and Accessories Product Portfolios and Specifications
- 13.8.3 M + A Matting Bath Mats and Accessories Sales, Revenue, Price and Gross Margin (2019-2024)
- viaigiii (2010 2021)
- 13.8.4 M + A Matting Main Business Overview
- 13.8.5 M + A Matting Latest Developments
- 13.9 3M
 - 13.9.1 3M Company Information



- 13.9.2 3M Bath Mats and Accessories Product Portfolios and Specifications
- 13.9.3 3M Bath Mats and Accessories Sales, Revenue, Price and Gross Margin (2019-2024)
 - 13.9.4 3M Main Business Overview
 - 13.9.5 3M Latest Developments
- **13.10 RIDDER**
 - 13.10.1 RIDDER Company Information
 - 13.10.2 RIDDER Bath Mats and Accessories Product Portfolios and Specifications
- 13.10.3 RIDDER Bath Mats and Accessories Sales, Revenue, Price and Gross Margin (2019-2024)
 - 13.10.4 RIDDER Main Business Overview
 - 13.10.5 RIDDER Latest Developments
- 13.11 Ridap2
 - 13.11.1 Ridap2 Company Information
 - 13.11.2 Ridap2 Bath Mats and Accessories Product Portfolios and Specifications
- 13.11.3 Ridap2 Bath Mats and Accessories Sales, Revenue, Price and Gross Margin (2019-2024)
 - 13.11.4 Ridap2 Main Business Overview
 - 13.11.5 Ridap2 Latest Developments
- 13.12 Jiangsu Mofisi Weaving
 - 13.12.1 Jiangsu Mofisi Weaving Company Information
- 13.12.2 Jiangsu Mofisi Weaving Bath Mats and Accessories Product Portfolios and Specifications
- 13.12.3 Jiangsu Mofisi Weaving Bath Mats and Accessories Sales, Revenue, Price and Gross Margin (2019-2024)
 - 13.12.4 Jiangsu Mofisi Weaving Main Business Overview
 - 13.12.5 Jiangsu Mofisi Weaving Latest Developments
- 13.13 Wisecure
 - 13.13.1 Wisecure Company Information
 - 13.13.2 Wisecure Bath Mats and Accessories Product Portfolios and Specifications
- 13.13.3 Wisecure Bath Mats and Accessories Sales, Revenue, Price and Gross Margin (2019-2024)
 - 13.13.4 Wisecure Main Business Overview
 - 13.13.5 Wisecure Latest Developments
- 13.14 Bagma Overseas
 - 13.14.1 Bagma Overseas Company Information
- 13.14.2 Bagma Overseas Bath Mats and Accessories Product Portfolios and Specifications
 - 13.14.3 Bagma Overseas Bath Mats and Accessories Sales, Revenue, Price and



Gross Margin (2019-2024)

- 13.14.4 Bagma Overseas Main Business Overview
- 13.14.5 Bagma Overseas Latest Developments
- 13.15 Viventive
 - 13.15.1 Viventive Company Information
 - 13.15.2 Viventive Bath Mats and Accessories Product Portfolios and Specifications
- 13.15.3 Viventive Bath Mats and Accessories Sales, Revenue, Price and Gross

Margin (2019-2024)

- 13.15.4 Viventive Main Business Overview
- 13.15.5 Viventive Latest Developments
- 13.16 Bath Haven
 - 13.16.1 Bath Haven Company Information
 - 13.16.2 Bath Haven Bath Mats and Accessories Product Portfolios and Specifications
- 13.16.3 Bath Haven Bath Mats and Accessories Sales, Revenue, Price and Gross Margin (2019-2024)
 - 13.16.4 Bath Haven Main Business Overview
 - 13.16.5 Bath Haven Latest Developments
- 13.17 BINO Product
 - 13.17.1 BINO Product Company Information
- 13.17.2 BINO Product Bath Mats and Accessories Product Portfolios and

Specifications

- 13.17.3 BINO Product Bath Mats and Accessories Sales, Revenue, Price and Gross Margin (2019-2024)
 - 13.17.4 BINO Product Main Business Overview
 - 13.17.5 BINO Product Latest Developments
- 13.18 SlipX Solutions
 - 13.18.1 SlipX Solutions Company Information
 - 13.18.2 SlipX Solutions Bath Mats and Accessories Product Portfolios and

Specifications

- 13.18.3 SlipX Solutions Bath Mats and Accessories Sales, Revenue, Price and Gross Margin (2019-2024)
 - 13.18.4 SlipX Solutions Main Business Overview
 - 13.18.5 SlipX Solutions Latest Developments
- 13.19 The White Company
 - 13.19.1 The White Company Company Information
- 13.19.2 The White Company Bath Mats and Accessories Product Portfolios and Specifications
- 13.19.3 The White Company Bath Mats and Accessories Sales, Revenue, Price and Gross Margin (2019-2024)



- 13.19.4 The White Company Main Business Overview
- 13.19.5 The White Company Latest Developments
- 13.20 Lands' End
 - 13.20.1 Lands' End Company Information
 - 13.20.2 Lands' End Bath Mats and Accessories Product Portfolios and Specifications
 - 13.20.3 Lands' End Bath Mats and Accessories Sales, Revenue, Price and Gross
- Margin (2019-2024)
 - 13.20.4 Lands' End Main Business Overview
 - 13.20.5 Lands' End Latest Developments
- 13.21 Frontgate
 - 13.21.1 Frontgate Company Information
 - 13.21.2 Frontgate Bath Mats and Accessories Product Portfolios and Specifications
- 13.21.3 Frontgate Bath Mats and Accessories Sales, Revenue, Price and Gross
- Margin (2019-2024)
 - 13.21.4 Frontgate Main Business Overview
 - 13.21.5 Frontgate Latest Developments

14 RESEARCH FINDINGS AND CONCLUSION



List Of Tables

LIST OF TABLES

Table 1. Bath Mats and Accessories Annual Sales CAGR by Geographic Region (2019, 2023 & 2030) & (\$ millions)

Table 2. Bath Mats and Accessories Annual Sales CAGR by Country/Region (2019, 2023 & 2030) & (\$ millions)

Table 3. Major Players of Bath Mats

Table 4. Major Players of Suction Cup Hooks

Table 5. Major Players of Tub Tread

Table 6. Major Players of Grip Bath Pillows

Table 7. Major Players of Shelf Limners

Table 8. Major Players of Other

Table 9. Global Bath Mats and Accessories Sales by Type (2019-2024) & (K Units)

Table 10. Global Bath Mats and Accessories Sales Market Share by Type (2019-2024)

Table 11. Global Bath Mats and Accessories Revenue by Type (2019-2024) & (\$ million)

Table 12. Global Bath Mats and Accessories Revenue Market Share by Type (2019-2024)

Table 13. Global Bath Mats and Accessories Sale Price by Type (2019-2024) & (US\$/Unit)

Table 14. Global Bath Mats and Accessories Sales by Application (2019-2024) & (K Units)

Table 15. Global Bath Mats and Accessories Sales Market Share by Application (2019-2024)

Table 16. Global Bath Mats and Accessories Revenue by Application (2019-2024)

Table 17. Global Bath Mats and Accessories Revenue Market Share by Application (2019-2024)

Table 18. Global Bath Mats and Accessories Sale Price by Application (2019-2024) & (US\$/Unit)

Table 19. Global Bath Mats and Accessories Sales by Company (2019-2024) & (K Units)

Table 20. Global Bath Mats and Accessories Sales Market Share by Company (2019-2024)

Table 21. Global Bath Mats and Accessories Revenue by Company (2019-2024) (\$ Millions)

Table 22. Global Bath Mats and Accessories Revenue Market Share by Company (2019-2024)



- Table 23. Global Bath Mats and Accessories Sale Price by Company (2019-2024) & (US\$/Unit)
- Table 24. Key Manufacturers Bath Mats and Accessories Producing Area Distribution and Sales Area
- Table 25. Players Bath Mats and Accessories Products Offered
- Table 26. Bath Mats and Accessories Concentration Ratio (CR3, CR5 and CR10) & (2019-2024)
- Table 27. New Products and Potential Entrants
- Table 28. Mergers & Acquisitions, Expansion
- Table 29. Global Bath Mats and Accessories Sales by Geographic Region (2019-2024) & (K Units)
- Table 30. Global Bath Mats and Accessories Sales Market Share Geographic Region (2019-2024)
- Table 31. Global Bath Mats and Accessories Revenue by Geographic Region (2019-2024) & (\$ millions)
- Table 32. Global Bath Mats and Accessories Revenue Market Share by Geographic Region (2019-2024)
- Table 33. Global Bath Mats and Accessories Sales by Country/Region (2019-2024) & (K Units)
- Table 34. Global Bath Mats and Accessories Sales Market Share by Country/Region (2019-2024)
- Table 35. Global Bath Mats and Accessories Revenue by Country/Region (2019-2024) & (\$ millions)
- Table 36. Global Bath Mats and Accessories Revenue Market Share by Country/Region (2019-2024)
- Table 37. Americas Bath Mats and Accessories Sales by Country (2019-2024) & (K Units)
- Table 38. Americas Bath Mats and Accessories Sales Market Share by Country (2019-2024)
- Table 39. Americas Bath Mats and Accessories Revenue by Country (2019-2024) & (\$ Millions)
- Table 40. Americas Bath Mats and Accessories Revenue Market Share by Country (2019-2024)
- Table 41. Americas Bath Mats and Accessories Sales by Type (2019-2024) & (K Units)
- Table 42. Americas Bath Mats and Accessories Sales by Application (2019-2024) & (K Units)
- Table 43. APAC Bath Mats and Accessories Sales by Region (2019-2024) & (K Units)
- Table 44. APAC Bath Mats and Accessories Sales Market Share by Region (2019-2024)



- Table 45. APAC Bath Mats and Accessories Revenue by Region (2019-2024) & (\$ Millions)
- Table 46. APAC Bath Mats and Accessories Revenue Market Share by Region (2019-2024)
- Table 47. APAC Bath Mats and Accessories Sales by Type (2019-2024) & (K Units)
- Table 48. APAC Bath Mats and Accessories Sales by Application (2019-2024) & (K Units)
- Table 49. Europe Bath Mats and Accessories Sales by Country (2019-2024) & (K Units)
- Table 50. Europe Bath Mats and Accessories Sales Market Share by Country (2019-2024)
- Table 51. Europe Bath Mats and Accessories Revenue by Country (2019-2024) & (\$ Millions)
- Table 52. Europe Bath Mats and Accessories Revenue Market Share by Country (2019-2024)
- Table 53. Europe Bath Mats and Accessories Sales by Type (2019-2024) & (K Units)
- Table 54. Europe Bath Mats and Accessories Sales by Application (2019-2024) & (K Units)
- Table 55. Middle East & Africa Bath Mats and Accessories Sales by Country (2019-2024) & (K Units)
- Table 56. Middle East & Africa Bath Mats and Accessories Sales Market Share by Country (2019-2024)
- Table 57. Middle East & Africa Bath Mats and Accessories Revenue by Country (2019-2024) & (\$ Millions)
- Table 58. Middle East & Africa Bath Mats and Accessories Revenue Market Share by Country (2019-2024)
- Table 59. Middle East & Africa Bath Mats and Accessories Sales by Type (2019-2024) & (K Units)
- Table 60. Middle East & Africa Bath Mats and Accessories Sales by Application (2019-2024) & (K Units)
- Table 61. Key Market Drivers & Growth Opportunities of Bath Mats and Accessories
- Table 62. Key Market Challenges & Risks of Bath Mats and Accessories
- Table 63. Key Industry Trends of Bath Mats and Accessories
- Table 64. Bath Mats and Accessories Raw Material
- Table 65. Key Suppliers of Raw Materials
- Table 66. Bath Mats and Accessories Distributors List
- Table 67. Bath Mats and Accessories Customer List
- Table 68. Global Bath Mats and Accessories Sales Forecast by Region (2025-2030) & (K Units)
- Table 69. Global Bath Mats and Accessories Revenue Forecast by Region (2025-2030)



& (\$ millions)

Table 70. Americas Bath Mats and Accessories Sales Forecast by Country (2025-2030) & (K Units)

Table 71. Americas Bath Mats and Accessories Revenue Forecast by Country (2025-2030) & (\$ millions)

Table 72. APAC Bath Mats and Accessories Sales Forecast by Region (2025-2030) & (K Units)

Table 73. APAC Bath Mats and Accessories Revenue Forecast by Region (2025-2030) & (\$ millions)

Table 74. Europe Bath Mats and Accessories Sales Forecast by Country (2025-2030) & (K Units)

Table 75. Europe Bath Mats and Accessories Revenue Forecast by Country (2025-2030) & (\$ millions)

Table 76. Middle East & Africa Bath Mats and Accessories Sales Forecast by Country (2025-2030) & (K Units)

Table 77. Middle East & Africa Bath Mats and Accessories Revenue Forecast by Country (2025-2030) & (\$ millions)

Table 78. Global Bath Mats and Accessories Sales Forecast by Type (2025-2030) & (K Units)

Table 79. Global Bath Mats and Accessories Revenue Forecast by Type (2025-2030) & (\$ Millions)

Table 80. Global Bath Mats and Accessories Sales Forecast by Application (2025-2030) & (K Units)

Table 81. Global Bath Mats and Accessories Revenue Forecast by Application (2025-2030) & (\$ Millions)

Table 82. Duck Brand Basic Information, Bath Mats and Accessories Manufacturing Base, Sales Area and Its Competitors

Table 83. Duck Brand Bath Mats and Accessories Product Portfolios and Specifications

Table 84. Duck Brand Bath Mats and Accessories Sales (K Units), Revenue (\$ Million),

Price (US\$/Unit) and Gross Margin (2019-2024)

Table 85. Duck Brand Main Business

Table 86. Duck Brand Latest Developments

Table 87. Croydex Basic Information, Bath Mats and Accessories Manufacturing Base, Sales Area and Its Competitors

Table 88. Croydex Bath Mats and Accessories Product Portfolios and Specifications

Table 89. Croydex Bath Mats and Accessories Sales (K Units), Revenue (\$ Million),

Price (US\$/Unit) and Gross Margin (2019-2024)

Table 90. Croydex Main Business

Table 91. Croydex Latest Developments



Table 92. Gorilla Grip Basic Information, Bath Mats and Accessories Manufacturing Base, Sales Area and Its Competitors

Table 93. Gorilla Grip Bath Mats and Accessories Product Portfolios and Specifications

Table 94. Gorilla Grip Bath Mats and Accessories Sales (K Units), Revenue (\$ Million),

Price (US\$/Unit) and Gross Margin (2019-2024)

Table 95. Gorilla Grip Main Business

Table 96. Gorilla Grip Latest Developments

Table 97. IDESIGN Basic Information, Bath Mats and Accessories Manufacturing Base,

Sales Area and Its Competitors

Table 98. IDESIGN Bath Mats and Accessories Product Portfolios and Specifications

Table 99. IDESIGN Bath Mats and Accessories Sales (K Units), Revenue (\$ Million),

Price (US\$/Unit) and Gross Margin (2019-2024)

Table 100. IDESIGN Main Business

Table 101. IDESIGN Latest Developments

Table 102. Rubbermaid Basic Information, Bath Mats and Accessories Manufacturing

Base, Sales Area and Its Competitors

Table 103. Rubbermaid Bath Mats and Accessories Product Portfolios and Specifications

Table 104. Rubbermaid Bath Mats and Accessories Sales (K Units), Revenue (\$

Million), Price (US\$/Unit) and Gross Margin (2019-2024)

Table 105. Rubbermaid Main Business

Table 106. Rubbermaid Latest Developments

Table 107. Oasis Towels Basic Information, Bath Mats and Accessories Manufacturing

Base, Sales Area and Its Competitors

Table 108. Oasis Towels Bath Mats and Accessories Product Portfolios and

Specifications

Table 109. Oasis Towels Bath Mats and Accessories Sales (K Units), Revenue (\$

Million), Price (US\$/Unit) and Gross Margin (2019-2024)

Table 110. Oasis Towels Main Business

Table 111. Oasis Towels Latest Developments

Table 112. Apache Mills Basic Information, Bath Mats and Accessories Manufacturing

Base, Sales Area and Its Competitors

Table 113. Apache Mills Bath Mats and Accessories Product Portfolios and

Specifications

Table 114. Apache Mills Bath Mats and Accessories Sales (K Units), Revenue (\$

Million), Price (US\$/Unit) and Gross Margin (2019-2024)

Table 115. Apache Mills Main Business

Table 116. Apache Mills Latest Developments

Table 117. M + A Matting Basic Information, Bath Mats and Accessories Manufacturing



Base, Sales Area and Its Competitors

Table 118. M + A Matting Bath Mats and Accessories Product Portfolios and Specifications

Table 119. M + A Matting Bath Mats and Accessories Sales (K Units), Revenue (\$ Million), Price (US\$/Unit) and Gross Margin (2019-2024)

Table 120. M + A Matting Main Business

Table 121. M + A Matting Latest Developments

Table 122. 3M Basic Information, Bath Mats and Accessories Manufacturing Base,

Sales Area and Its Competitors

Table 123. 3M Bath Mats and Accessories Product Portfolios and Specifications

Table 124. 3M Bath Mats and Accessories Sales (K Units), Revenue (\$ Million), Price (US\$/Unit) and Gross Margin (2019-2024)

Table 125. 3M Main Business

Table 126. 3M Latest Developments

Table 127. RIDDER Basic Information, Bath Mats and Accessories Manufacturing Base,

Sales Area and Its Competitors

Table 128. RIDDER Bath Mats and Accessories Product Portfolios and Specifications

Table 129. RIDDER Bath Mats and Accessories Sales (K Units), Revenue (\$ Million),

Price (US\$/Unit) and Gross Margin (2019-2024)

Table 130. RIDDER Main Business

Table 131. RIDDER Latest Developments

Table 132. Ridap2 Basic Information, Bath Mats and Accessories Manufacturing Base,

Sales Area and Its Competitors

Table 133. Ridap2 Bath Mats and Accessories Product Portfolios and Specifications

Table 134. Ridap2 Bath Mats and Accessories Sales (K Units), Revenue (\$ Million),

Price (US\$/Unit) and Gross Margin (2019-2024)

Table 135. Ridap2 Main Business

Table 136. Ridap2 Latest Developments

Table 137. Jiangsu Mofisi Weaving Basic Information, Bath Mats and Accessories

Manufacturing Base, Sales Area and Its Competitors

Table 138. Jiangsu Mofisi Weaving Bath Mats and Accessories Product Portfolios and Specifications

Table 139. Jiangsu Mofisi Weaving Bath Mats and Accessories Sales (K Units),

Revenue (\$ Million), Price (US\$/Unit) and Gross Margin (2019-2024)

Table 140. Jiangsu Mofisi Weaving Main Business

Table 141. Jiangsu Mofisi Weaving Latest Developments

Table 142. Wisecure Basic Information, Bath Mats and Accessories Manufacturing

Base, Sales Area and Its Competitors

Table 143. Wisecure Bath Mats and Accessories Product Portfolios and Specifications



Table 144. Wisecure Bath Mats and Accessories Sales (K Units), Revenue (\$ Million),

Price (US\$/Unit) and Gross Margin (2019-2024)

Table 145. Wisecure Main Business

Table 146. Wisecure Latest Developments

Table 147. Bagma Overseas Basic Information, Bath Mats and Accessories

Manufacturing Base, Sales Area and Its Competitors

Table 148. Bagma Overseas Bath Mats and Accessories Product Portfolios and

Specifications

Table 149. Bagma Overseas Bath Mats and Accessories Sales (K Units), Revenue (\$

Million), Price (US\$/Unit) and Gross Margin (2019-2024)

Table 150. Bagma Overseas Main Business

Table 151. Bagma Overseas Latest Developments

Table 152. Viventive Basic Information, Bath Mats and Accessories Manufacturing

Base, Sales Area and Its Competitors

Table 153. Viventive Bath Mats and Accessories Product Portfolios and Specifications

Table 154. Viventive Bath Mats and Accessories Sales (K Units), Revenue (\$ Million),

Price (US\$/Unit) and Gross Margin (2019-2024)

Table 155. Viventive Main Business

Table 156. Viventive Latest Developments

Table 157. Bath Haven Basic Information, Bath Mats and Accessories Manufacturing

Base, Sales Area and Its Competitors

Table 158. Bath Haven Bath Mats and Accessories Product Portfolios and

Specifications

Table 159. Bath Haven Bath Mats and Accessories Sales (K Units), Revenue (\$

Million), Price (US\$/Unit) and Gross Margin (2019-2024)

Table 160. Bath Haven Main Business

Table 161. Bath Haven Latest Developments

Table 162. BINO Product Basic Information, Bath Mats and Accessories Manufacturing

Base, Sales Area and Its Competitors

Table 163. BINO Product Bath Mats and Accessories Product Portfolios and

Specifications

Table 164. BINO Product Bath Mats and Accessories Sales (K Units), Revenue (\$

Million), Price (US\$/Unit) and Gross Margin (2019-2024)

Table 165. BINO Product Main Business

Table 166. BINO Product Latest Developments

Table 167. SlipX Solutions Basic Information, Bath Mats and Accessories

Manufacturing Base, Sales Area and Its Competitors

Table 168. SlipX Solutions Bath Mats and Accessories Product Portfolios and

Specifications



Table 169. SlipX Solutions Bath Mats and Accessories Sales (K Units), Revenue (\$ Million), Price (US\$/Unit) and Gross Margin (2019-2024)

Table 170. SlipX Solutions Main Business

Table 171. SlipX Solutions Latest Developments

Table 172. The White Company Basic Information, Bath Mats and Accessories Manufacturing Base, Sales Area and Its Competitors

Table 173. The White Company Bath Mats and Accessories Product Portfolios and Specifications

Table 174. The White Company Bath Mats and Accessories Sales (K Units), Revenue (\$ Million), Price (US\$/Unit) and Gross Margin (2019-2024)

Table 175. The White Company Main Business

Table 176. The White Company Latest Developments

Table 177. Lands' End Basic Information, Bath Mats and Accessories Manufacturing

Base, Sales Area and Its Competitors

Table 178. Lands' End Bath Mats and Accessories Product Portfolios and Specifications

Table 179. Lands' End Bath Mats and Accessories Sales (K Units), Revenue (\$ Million),

Price (US\$/Unit) and Gross Margin (2019-2024)

Table 180. Lands' End Main Business

Table 181. Lands' End Latest Developments

Table 182. Frontgate Basic Information, Bath Mats and Accessories Manufacturing

Base, Sales Area and Its Competitors

Table 183. Frontgate Bath Mats and Accessories Product Portfolios and Specifications

Table 184. Frontgate Bath Mats and Accessories Sales (K Units), Revenue (\$ Million),

Price (US\$/Unit) and Gross Margin (2019-2024)

Table 185. Frontgate Main Business

Table 186. Frontgate Latest Developments



List Of Figures

LIST OF FIGURES

- Figure 1. Picture of Bath Mats and Accessories
- Figure 2. Bath Mats and Accessories Report Years Considered
- Figure 3. Research Objectives
- Figure 4. Research Methodology
- Figure 5. Research Process and Data Source
- Figure 6. Global Bath Mats and Accessories Sales Growth Rate 2019-2030 (K Units)
- Figure 7. Global Bath Mats and Accessories Revenue Growth Rate 2019-2030 (\$

Millions)

- Figure 8. Bath Mats and Accessories Sales by Region (2019, 2023 & 2030) & (\$ Millions)
- Figure 9. Product Picture of Bath Mats
- Figure 10. Product Picture of Suction Cup Hooks
- Figure 11. Product Picture of Tub Tread
- Figure 12. Product Picture of Grip Bath Pillows
- Figure 13. Product Picture of Shelf Limners
- Figure 14. Product Picture of Other
- Figure 15. Global Bath Mats and Accessories Sales Market Share by Type in 2023
- Figure 16. Global Bath Mats and Accessories Revenue Market Share by Type (2019-2024)
- Figure 17. Bath Mats and Accessories Consumed in Household
- Figure 18. Global Bath Mats and Accessories Market: Household (2019-2024) & (K Units)
- Figure 19. Bath Mats and Accessories Consumed in Hotel
- Figure 20. Global Bath Mats and Accessories Market: Hotel (2019-2024) & (K Units)
- Figure 21. Bath Mats and Accessories Consumed in Salon
- Figure 22. Global Bath Mats and Accessories Market: Salon (2019-2024) & (K Units)
- Figure 23. Bath Mats and Accessories Consumed in Other
- Figure 24. Global Bath Mats and Accessories Market: Other (2019-2024) & (K Units)
- Figure 25. Global Bath Mats and Accessories Sales Market Share by Application (2023)
- Figure 26. Global Bath Mats and Accessories Revenue Market Share by Application in 2023
- Figure 27. Bath Mats and Accessories Sales Market by Company in 2023 (K Units)
- Figure 28. Global Bath Mats and Accessories Sales Market Share by Company in 2023
- Figure 29. Bath Mats and Accessories Revenue Market by Company in 2023 (\$ Million)
- Figure 30. Global Bath Mats and Accessories Revenue Market Share by Company in



2023

- Figure 31. Global Bath Mats and Accessories Sales Market Share by Geographic Region (2019-2024)
- Figure 32. Global Bath Mats and Accessories Revenue Market Share by Geographic Region in 2023
- Figure 33. Americas Bath Mats and Accessories Sales 2019-2024 (K Units)
- Figure 34. Americas Bath Mats and Accessories Revenue 2019-2024 (\$ Millions)
- Figure 35. APAC Bath Mats and Accessories Sales 2019-2024 (K Units)
- Figure 36. APAC Bath Mats and Accessories Revenue 2019-2024 (\$ Millions)
- Figure 37. Europe Bath Mats and Accessories Sales 2019-2024 (K Units)
- Figure 38. Europe Bath Mats and Accessories Revenue 2019-2024 (\$ Millions)
- Figure 39. Middle East & Africa Bath Mats and Accessories Sales 2019-2024 (K Units)
- Figure 40. Middle East & Africa Bath Mats and Accessories Revenue 2019-2024 (\$ Millions)
- Figure 41. Americas Bath Mats and Accessories Sales Market Share by Country in 2023
- Figure 42. Americas Bath Mats and Accessories Revenue Market Share by Country in 2023
- Figure 43. Americas Bath Mats and Accessories Sales Market Share by Type (2019-2024)
- Figure 44. Americas Bath Mats and Accessories Sales Market Share by Application (2019-2024)
- Figure 45. United States Bath Mats and Accessories Revenue Growth 2019-2024 (\$ Millions)
- Figure 46. Canada Bath Mats and Accessories Revenue Growth 2019-2024 (\$ Millions)
- Figure 47. Mexico Bath Mats and Accessories Revenue Growth 2019-2024 (\$ Millions)
- Figure 48. Brazil Bath Mats and Accessories Revenue Growth 2019-2024 (\$ Millions)
- Figure 49. APAC Bath Mats and Accessories Sales Market Share by Region in 2023
- Figure 50. APAC Bath Mats and Accessories Revenue Market Share by Regions in 2023
- Figure 51. APAC Bath Mats and Accessories Sales Market Share by Type (2019-2024)
- Figure 52. APAC Bath Mats and Accessories Sales Market Share by Application (2019-2024)
- Figure 53. China Bath Mats and Accessories Revenue Growth 2019-2024 (\$ Millions)
- Figure 54. Japan Bath Mats and Accessories Revenue Growth 2019-2024 (\$ Millions)
- Figure 55. South Korea Bath Mats and Accessories Revenue Growth 2019-2024 (\$ Millions)
- Figure 56. Southeast Asia Bath Mats and Accessories Revenue Growth 2019-2024 (\$ Millions)



- Figure 57. India Bath Mats and Accessories Revenue Growth 2019-2024 (\$ Millions)
- Figure 58. Australia Bath Mats and Accessories Revenue Growth 2019-2024 (\$ Millions)
- Figure 59. China Taiwan Bath Mats and Accessories Revenue Growth 2019-2024 (\$ Millions)
- Figure 60. Europe Bath Mats and Accessories Sales Market Share by Country in 2023
- Figure 61. Europe Bath Mats and Accessories Revenue Market Share by Country in 2023
- Figure 62. Europe Bath Mats and Accessories Sales Market Share by Type (2019-2024)
- Figure 63. Europe Bath Mats and Accessories Sales Market Share by Application (2019-2024)
- Figure 64. Germany Bath Mats and Accessories Revenue Growth 2019-2024 (\$ Millions)
- Figure 65. France Bath Mats and Accessories Revenue Growth 2019-2024 (\$ Millions)
- Figure 66. UK Bath Mats and Accessories Revenue Growth 2019-2024 (\$ Millions)
- Figure 67. Italy Bath Mats and Accessories Revenue Growth 2019-2024 (\$ Millions)
- Figure 68. Russia Bath Mats and Accessories Revenue Growth 2019-2024 (\$ Millions)
- Figure 69. Middle East & Africa Bath Mats and Accessories Sales Market Share by Country in 2023
- Figure 70. Middle East & Africa Bath Mats and Accessories Revenue Market Share by Country in 2023
- Figure 71. Middle East & Africa Bath Mats and Accessories Sales Market Share by Type (2019-2024)
- Figure 72. Middle East & Africa Bath Mats and Accessories Sales Market Share by Application (2019-2024)
- Figure 73. Egypt Bath Mats and Accessories Revenue Growth 2019-2024 (\$ Millions)
- Figure 74. South Africa Bath Mats and Accessories Revenue Growth 2019-2024 (\$ Millions)
- Figure 75. Israel Bath Mats and Accessories Revenue Growth 2019-2024 (\$ Millions)
- Figure 76. Turkey Bath Mats and Accessories Revenue Growth 2019-2024 (\$ Millions)
- Figure 77. GCC Country Bath Mats and Accessories Revenue Growth 2019-2024 (\$ Millions)
- Figure 78. Manufacturing Cost Structure Analysis of Bath Mats and Accessories in 2023
- Figure 79. Manufacturing Process Analysis of Bath Mats and Accessories
- Figure 80. Industry Chain Structure of Bath Mats and Accessories
- Figure 81. Channels of Distribution
- Figure 82. Global Bath Mats and Accessories Sales Market Forecast by Region (2025-2030)



Figure 83. Global Bath Mats and Accessories Revenue Market Share Forecast by Region (2025-2030)

Figure 84. Global Bath Mats and Accessories Sales Market Share Forecast by Type (2025-2030)

Figure 85. Global Bath Mats and Accessories Revenue Market Share Forecast by Type (2025-2030)

Figure 86. Global Bath Mats and Accessories Sales Market Share Forecast by Application (2025-2030)

Figure 87. Global Bath Mats and Accessories Revenue Market Share Forecast by Application (2025-2030)



I would like to order

Product name: Global Bath Mats and Accessories Market Growth 2024-2030

Product link: https://marketpublishers.com/r/G6BC649D1E51EN.html

Price: US\$ 3,660.00 (Single User License / Electronic Delivery)

If you want to order Corporate License or Hard Copy, please, contact our Customer

Service:

info@marketpublishers.com

Payment

First name:

To pay by Credit Card (Visa, MasterCard, American Express, PayPal), please, click button on product page https://marketpublishers.com/r/G6BC649D1E51EN.html

To pay by Wire Transfer, please, fill in your contact details in the form below:

Last name:	
Email:	
Company:	
Address:	
City:	
Zip code:	
Country:	
Tel:	
Fax:	
Your message:	
	**All fields are required
	Custumer signature

Please, note that by ordering from marketpublishers.com you are agreeing to our Terms & Conditions at https://marketpublishers.com/docs/terms.html

To place an order via fax simply print this form, fill in the information below and fax the completed form to +44 20 7900 3970